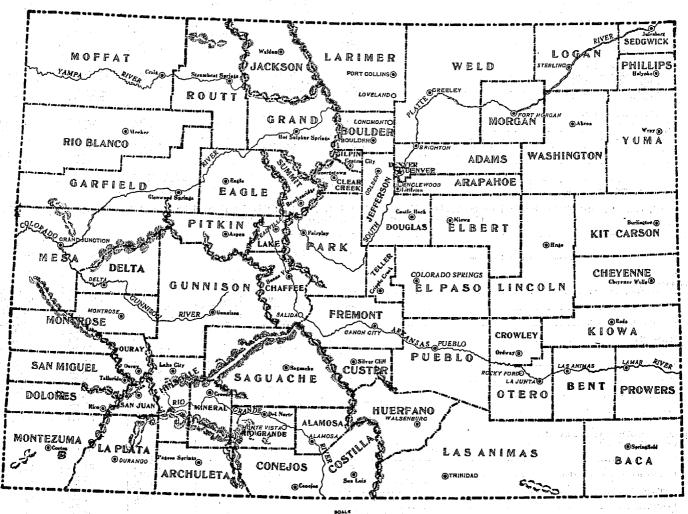
COLORADO

Counties, Principal Cities, Rivers, and Mountains



STATE TABLE 1.—FARMS AND FARM PROPERTY: 1930, 1925, 1920, 1910, AND 1900 [Figures not exactly comparable because of different dates of enumeration]

[1 ight of the cancer of the c	or dimerony date		.]		
(See definitions in Introduction)	1930	1925	1920	1910	1900
	(A pril 1)	(January 1)	(January 1)	(April 15)	(June 1)
Farms, totalnumber	59, 956	58, 020	59, 934	46, 170	24, 700
Owners number Full owners number Part owners number Managers number	38, 426	39, 517	45, 291	36, 993	18, 239
	26, 929	29, 292	35, 553	32, 474	15, 871
	11, 497	10, 225	9, 738	4, 519	2, 368
	838	585	880	787	880
Tenantsnumber_ Cash tenantsnumber_ Other tenantsnumber	20, 692	17, 918	13, 763	8, 390	5, 581
	4, 200	2, 889	1 3, 375	1 2, 211	1 2, 230
	16, 492	15, 029	10, 388	6, 179	3, 351
Approximate land area of Stateacres	66, 341, 120	66, 341, 120	66, 341, 120	66, 341, 120	66, 341, 120
Land in farms, totalacres_ In farms operated by—	28, 876, 171	24, 167, 270	24, 462, 014	13, 532, 113	9, 474, 588
Owners acres Full owners acres Part owners acres Managers acres	19, 540, 151	17, 386, 780	18, 621, 678	10, 134, 797	6, 156, 841
	7, 518, 660	8, 789, 276	10, 633, 109	(2)	3, 305, 379
	12, 021, 491	8, 597, 504	7, 988, 569	(2)	2, 851, 462
	2, 167, 191	1, 284, 724	1, 595, 853	1, 140, 446	1, 787, 515
Tenantsacres Cash tenantsacres Other tenantsacres	7, 168, 829	5, 495, 766	4, 244, 483	2, 256, 870	1, 530, 232
	1, 651, 536	997, 592	1 1, 259, 349	(²)	1 804, 968
	5, 517, 293	4, 498, 174	2, 985, 134	(²)	725, 264
Value of specified farm property: Land and buildings	629, 346, 675	592, 455, 108	866, 013, 660	408, 518, 861	106, 344, 035
	510, 954, 728	493, 973, 938	763, 722, 716	362, 822, 205	90, 341, 523
	118, 391, 947	98, 481, 170	102, 290, 944	45, 696, 656	16, 002, 512
	50, 241, 437	33, 472, 740	49, 804, 509	12, 791, 601	4, 746, 755
Specified kinds of livestock: Horsesnumber Mulesnumber Cattlenumber Milk cowsnumber Swinenumber Chickens *number	320, 344	365, 425	420, 704	294, 035	236, 546
	29, 124	38, 073	31, 125	14, 739	6, 784
	1, 454, 352	1, 436, 150	1, 756, 616	1, 127, 737	1, 433, 318
	218, 933	159, 226	192, 234	119, 029	100, 116
	462, 301	492, 962	449, 866	179, 294	101, 198
	3, 653, 054	3, 751, 618	2, 874, 721	1, 644, 471	4 968, 761

¹ Includes renters paying a fixed quantity of products ("standing renters" prior to 1925).

² Figures not available.

STATE TABLE 2.—SPECIFIED CROPS AND VEGETABLES HARVESTED FOR SALE; AND CHICKEN EGGS AND CHICKENS: 1929, 1924, 1919, 1909, AND 1899

(See definitions in Introduction)	1929	1924	1919	1909	1899
ecified crops: Corn harvested for grain acres	1, 262, 126	1, 062, 751	750 497	200 550	
L It also	18, 594, 210	10, 024, 991	752, 637 10, 105, 627	326, 559 4, 903, 304	85, 1, 27 <i>5</i> ,
Wheat threshedacres	1, 538, 914	1, 306, 208	1, 328, 616	340, 729	294.
Oats threshed for grainacres.	17, 332, 160 162, 218	15, 342, 775 195, 214	18, 260, 663	7, 224, 057	5, 587, 120.
bushels	4, 704, 838	4, 947, 043	174, 189 4, 535, 527	275, 948 7, 642, 855	3, 080
Barley threshedacres_	604, 267	302, 868	153, 015	71,411	21
bushels	10, 706, 025	4, 758, 804	2, 801, 498	1, 889, 342	531
Rye threshedacres_	64, 051	75, 360	133, 131	15, 715	2,
hyoholo I	497, 575	585, 124	1, 088, 564	198, 025	26
Hayacres_	1, 618, 574	1, 621, 702	1, 637, 741	1, 179, 604	928
Sugar beets, for sugaracres	2, 562, 530 209, 835	2, 510, 279 205, 647	2, 702, 462 165, 840	2, 042, 569 108, 005	1,600
toma of heata	2, 620, 823	2, 387, 287	1, 658, 167	1, 230, 718	16
Potatoes (Irish or white)acres	89, 692	64, 560	77, 337	85, 839	44
bushels	14, 649, 446	9, 591, 064	8, 874, 783	11, 780, 674	4, 465
ecified vegetables harvested for sale: 2			;	· ·	
Despe (France or etclase) 1	3, 852	(4) (4)	667	171	
Cabbagesvalue of cropdollars value of cropdollars value of cropdollars	518, 416	(4)	70,660	11, 930	(4)
Value of crop dollars	3, 614 608, 784	(4) 4, 213	3,772 745,127	2, 568 180, 964	(4)
Cantalounes and muskmeions	11, 198	7,326	4,007	3, 970	52
value of cropdollars	803, 260	(9)	691, 230	334, 291	(4)
Cauliflower value of cropdollars Value of cropdollars	3, 201 455, 616	3000 30000	31, 907	30 7, 535	(4)
Celery	1, 118	63	556	357	(-)
value of cropdollars	371, 854	(i)	307, 866	110, 114	(1)
Corn person	2, 418	1, 591	701	950	1
Corn, sweet	149, 664	(4)	67, 733	40, 008	(4)
Cucumbers	2,682	(4) (4)	1, 589	464	
value of cropdollars	245, 577	(4)	238, 392	45, 940	(4)
value of crop dollers	8, 043 626, 094	5, 386	68, 302	8, 250	(4)
Onions (dry)	7, 194	3,063	751	577	• •
value of crop dollars	869, 374	(9)	315, 534	64, 665	125
Peas (green)acres value of cropdollars	9, 080 442, 887	(4)	741 48, 123	654 27, 614	(4)
Tomatoesacres.	2, 990	2, 287	2, 363	1,646	. 1
value of cropdollars	354, 578	(4)	346, 490	138, 339	(9)
cken eggs and chickens:	- [[1	
Eggs produced 6dozens	27, 343, 356	18, 561, 043	14, 172, 375	10, 577, 829	7 5, 704
Eggs sold dozens Chickens raised 6 number	17, 572, 775	(+)	6, 352, 073	7 4, 260, 285	(i)
Chickens raised 6number	6, 333, 339	5, 005, 977	3, 880, 873	2, 585, 132	(4) (4)
Chickens soldnumber	2, 226, 813	(1)	784, 711	§ 670, 128	(1)

Over 3 months old, 1930, 1910, and 1900. Includes guinea fowls.

¹ Tons sold.

² The data for 1909 are not comparable with other years; they include figures only for farms reporting 1 acre or more of vegetables raised for sale or for home use,

³ Including green Lima beans prior to 1929.

⁴ Not reported.

Muskmelons.
Including estimates for incomplete reports.
Poultry eggs.
Poultry of all kinds.

STATE TABLE 3.—TENANCY, VALUE OF FARM PROPERTY, FARM MORTGAGE DEBT, AND SPECIFIED KINDS OF LIVESTOCK: 1930, 1925, 1920, 1910, AND 1900

(See definitions in Introduction)	1930 (April 1)	1925 (January 1)	1920 (January 1)	1910 (April 15)	1900 (June I)
Tenancy: All farms Proportion of all farms operated by tenantsper cent	59, 956 34. 5	58, 020 30. 9	59, 934 23. 0	46, 170 18. 2	24, 700 22. 6
Value of farm property dollars Land and buildings dollars Implements and machinery dollars Domestic animals, chickens, and bees¹ dollars	795, 387, 096 629, 346, 675 50, 241, 437 115, 798, 984	712, 284, 622 592, 455, 108 33, 472, 740 86, 356, 774	1,076,794,749 866,013,660 49,804,509 160,976,580	491, 471, 806 408, 518, 861 12, 791, 601 70, 161, 344	161, 045, 101 106, 344, 035 4, 746, 755 49, 954, 311
Farm mortgage debt: All farms operated by owners. Free from mortgage debt. Mortgagednumber. Proportion of farms mortgagedper cent. No mortgage reportnumber	38, 426 15, 741 20, 016 52, 1 2, 669	39, 517 (3) 20, 997 53, 1	45, 291 20, 965 21, 131 46. 7 3, 195	36, 993 26, 822 9, 636 26. 0 535	² 17, 850 12, 447 4, 610 25. 8 793
Farms operated by full owners	26, 929 12, 665 3, 926, 217 127, 162, 862 48, 864, 641 38, 42	29, 292 14, 444 4, 927, 112 144, 065, 345 61, 408, 229 42. 63 9, 974	35, 553 15, 735 (3) 211, 700, 699 62, 623, 338 29, 58	32, 474 7, 571 (3) 77, 332, 068 18, 986, 026 24, 55	(1) (3) (4) (5) (3)
Value of land and buildings	2, 505, 159 30, 512 2, 111 67, 289	2, 243, 869 21, 525 (3) (3)	3, 980 1, 813, 255 28, 688 3, 099 63, 253	2,508 1,426,214 31,611 3,233 71,434	2, 044, 814 37, 433 5, 513 59, 756

^{1 &}quot;All livestock," prior to 1930.

STATE TABLE 4.—COOPERATIVE MARKETING; AND SPECIFIED FARM EXPENDITURES, CROPS, AND LIVE-STOCK PRODUCTS: 1929, 1924, 1919, 1909, AND 1899

(See definitions in Introduction)	1929	1924	1919	1909	1899
Cooperative marketing: Value of farm products sold	8, 399, 417 804, 378	21, 090, 456 883, 318	9, 303, 346 1, 658, 358	(1)	8
Specified farm expenditures: Feed (hay, grain, mill feed, etc., "not raised on this farm")dollars Fertilizer (including commercial fertilizer, manure, marl, lime, and	13, 829, 325	10, 370, 591	18, 430, 975	4, 592, 799	(1)
Fertilizer (including commercial fertilizer, manure, marl, lime, and ground limestone) dollars Farm labor, exclusive of housework (eash) dollars	165, 188 21, 549, 844	127, 118 16, 853, 544	294, 448 23, 146, 568	81, 113 8, 770, 753	23, 225 4, 100, 905
Specified crops:	64, 248	(1)	10, 588	5, 631	1, 241
Broomcornacres pounds sorghums harvested for grain bushels	18, 399, 153 35, 930 388, 113	(1) (1) 37, 027 318, 279	4, 629, 360 95, 220 1, 577, 508	1, 187, 791 12, 675 148, 381	226, 550 18 302
Applestrees not of bearing agenumber trees of bearing agenumber bushels harvested	97, 053 993, 186 2, 251, 330	84, 162 1, 389, 712	183, 315 1, 777, 737 3, 417, 682 74, 799	1, 972, 914 1, 688, 425 3, 559, 094	(1) 2, 004, 895
Cherriestrees not of bearing age_number trees of bearing age_number bushels harvested	2, 251, 330 230, 218 286, 111 182, 606	2, 424, 421 (1) (1) (1)	74, 799 348, 832 165, 087	319, 624 203, 806 88, 937	257, 563 (1) 127, 001 5, 387
Peachestrees not of bearing age_number	334, 565 454, 101	407, 950 715, 341	32,158 446,943	606, 001 793, 372 692, 258	(1) 4 319, 998
Pearstrees not of bearing agenumber trees of bearing agenumber bushels harvested	953, 175 47, 809 155, 300	186, 244	190,111	171, 367 99, 989	(1) 168, 837
Grapes vines not of bearing age_ number_	527, 900 87, 434 }	(¹) 199, 284	269, 465 15, 836	132, 586 101, 332	19, 272
vines of bearing age_number_pounds harvested_	168, 307 963, 202	(1)	125, 027 526, 509	254, 292 1, 037, 614	275, 265 586, 300
Blackberries and dewberriesacres	78, 951 85	0000	76, 234 141	228 227, 598 282	195 216, 020 226
Raspberries quarts acres.	54, 648 973	(i)	187, 634 600	493, 726 801 1, 650, 785	204, 480
Guarts Strawberries	982, 546 658 900, 765	(1) 790	633, 766 653 944, 276	1, 600, 783 1, 326 1, 674, 923	817, 450 1, 067 2, 224, 240
Specified livestock products: Dairy products Milk produced 6gallons	121, 905, 777	96, 649, 262	79, 492, 681	51, 670, 038	38,440,111
Whole milk sold gallons. Butter churned on farms pounds. Butter sold pounds.	36, 082, 195 3, 578, 682 582, 962	96, 649, 262 17, 703, 304 5, 245, 186	16, 086, 983 5, 775, 602 1, 739, 147	10, 037, 067 5, 856, 132 2, 914, 143	13, 170, 810 4, 932, 482 2, 756, 798
Cream sold as butterfat	17, 208, 287 259, 768	14, 081, 381 851, 437	5, 804, 055 1, 381, 758	1, 087, 681 440, 257	132, 297
Wool— Sheep and lambs shorn 6number_ Wool shorn 6 (unwashed)pounds_	1, 494, 687 11, 678, 297	938, 036 6, 473, 969	1, 564, 636 9, 755, 312	7 1, 253, 686 7, 563, 219	7 1, 390, 400 8, 543, 937
area.	9, 128	7, 169	6, 350	7 2, 547	7 814
Angora goats and kids clipped	33, 033 3, 509, 510	24, 216 (¹)	21, 895 2, 493, 950	7 2, 547 7, 894 2, 306, 492	1,848 1,732,630

¹ Farm homes occupied by their owners.

³ Not reported.

Not reported.
 Schedule called for "Peaches and nectarines."

² Includes value of board. ⁵ Includes loganberries.

Includes grain and seed, which were reported separately.
 Including estimates for incomplete reports.
 Fleeces.

COUNTY TABLE I.—FARMS AND FARM ACREAGE, 1930, 1925, AND 1920, AND CROP LAND

(See definitions in Introduction)	THE STATE	Adams	Alamosa	Arapahoe	Archu- leta	Baca	Bent	Boulder	Chaffee	Chey- enne
FARMS AND FARM OPERATORS Farms 1930 1925 1925 1926 1920 1920 1920 1920 1920 1920 1920 1920	59, 956 58, 020 59, 934	1, 912 1, 873 1, 753	531 300 302	1, 225 1, 174 1, 025	389 329 420	1,750 1,706 1,858	882 900 1,056	1, 473 1, 492 1, 420	307 247 326	62 62 67
Farm operators, by color: White 2	59, 355 59, 381 601 553	1, 848 1, 696 64 57	528 302 3	1, 209 1, 018 16 7	388 419 1 1	1,749 1,854 1 4	851 1,032 31 24	1, 458 1, 414 15 6	301 326 6	62 67
FARM AGREAGE AND LAND AREA Approximate land area	66, 341, 120 43. 5	807, 715 69. 0	465, 280 48. 4	538, 880 85. 3	780, 800 20. 9	1, 633, 280 69. 0	975, 360 55. 5	488, 960 41. 6	693, 120 10. 7	1, 137, 29 43.
All land in farms 1930 acres 1925 acres 1925 acres 1920 acres 1920 acres 1920 acres 1920 acres 1930 acres 1930 acres 1920	28, 876, 171 24, 167, 270 24, 462, 014 28, 794, 511 24, 374, 636 81, 660 87, 378	557, 561 465, 526 452, 115 553, 468 447, 443 4, 093 4, 667	225, 192 298, 677 236, 847 224, 552 236, 847 640	459, 673 398, 870 343, 005 456, 793 339, 515 2, 880 3, 490	163, 442 168, 142 146, 028 163, 282 145, 868 160 160	1, 126, 576 952, 472 1, 051, 279 1, 126, 096 1, 049, 569 480 1, 710	540, 938 609, 822 433, 970 536, 290 429, 450 4, 648 4, 520	203, 313 190, 744 221, 202 202, 071 220, 678 1, 242 524	74, 023 71, 544 65, 107 73, 788 65, 407 235	494, 43 428, 43 490, 33 493, 73 490, 33
Average size of farm	481, 6 416, 5 408, 1	291. 6 248. 5 257. 9	424, 1 995, 6 781, 3	375. 2 339. 8 334. 6	420. 2 511. 1 347. 7	643. 8 558. 3 565. 8	613.3 677.6 411.0	138. 0 127. 8 155. 8	241. 1 289. 7 200. 6	791 685 727
Farm land, according to use: Crop land, total 1924 acres. Crop land harvested 1929 acres. 1024 acres. 1024 acres. 1024 acres. 1024 acres. 1029 acres. 1291 acres. 1291 acres. 1291 acres. 1292 acres. 1294 acres.	8, 448, 684 7, 199, 300 6, 750, 398 5, 948, 437 858, 052 832, 274 840, 234 418, 589	305, 979 207, 535 220, 918 164, 993 30, 074 23, 742 54, 987 18, 800	66, 367 57, 535 59, 476 54, 260 1, 617 1, 902 5, 274 1, 373	177, 671 129, 518 154, 367 106, 900 9, 066 14, 101 14, 238 8, 517	24, 849 23, 777 21, 416 18, 932 614 1, 279 2, 819 3, 566	396, 763 274, 571 276, 792 205, 193 20, 969 57, 201 99, 002 12, 177	98, 564 86, 380 87, 492 66, 946 4, 200 16, 125 6, 872 3, 309	95, 728 96, 755 84, 531 86, 563 3, 656 4, 071 7, 541 6, 121	21, 336 22, 686 19, 004 18, 537 417 982 1, 915 3, 167	174, 5 145, 5 128, 3 117, 7 28, 8 23, 6 17, 3 4, 1
Pasture land, total 1929 acres 1924 acres 1929 acres 1929 acres 1924 acres 1929 acres 1924 acres 1924 acres 1920 acres 1924 acres 1924 acres 1924 acres 1929 acres 1929 acres 1929 acres 1929 acres 1929 acres 1921 acres 19	19, 338, 377 15, 350, 783 4, 214, 777 6, 113, 819 1, 410, 744 1, 114, 461 13, 712, 856 9, 122, 503	225, 330 230, 994 95, 173 180, 236 1, 098 649 129, 059 50, 109	151, 591 235, 493 14, 398 6, 918 1, 490 3, 737 135, 703 224, 838	269, 875 261, 205 149, 916 178, 857 3, 448 859 116, 481 81, 489	127, 841 133, 879 8, 040 2, 320 96, 047 89, 015 23, 754 42, 544	698, 948 645, 630 510, 423 558, 033 495 1, 525 188, 030 86, 072	435, 701 504, 609 66, 160 10, 587 962 973 368, 579 493, 049	98, 065 81, 256 13, 847 5, 392 26, 824 25, 643 57, 394 50, 221	47, 096 44, 055 2, 241 1, 369 19, 412 16, 846 25, 443 25, 840	309, 3 278, 6 159, 1 226, 6 1, 0 149, 1 51, 9
Woodland not pastured 1929 acres. 1924 ncres. All other land in farms 1929 acres. 1924 acres.	130, 719 238, 506 958, 391 1, 378, 681	386 263 25, 866 26, 734	131 2,064 7,103 3,585	406 4 11, 721 8, 143	1, 478 3, 571 9, 274 6, 915	753 2, 476 30, 112 29, 795	373 1, 057 6, 300 17, 776	697 718 8, 823 12, 015	948 685 4, 643 4, 118	10, 4,
FARMS AND FARM ACREAGE, BY TENURE Farm operators, by tenure:	35, 553 11, 497 10, 225 9, 738 838	892 977 974 343 316 261 16 21	175 165 59 59 55 23	260 185 148 7 23	256 226 320 39 37 45 3 2	693 860 1, 048 424 445 615 12 2 3	328 429 640 173 133 173 7 10			
Tenants 1930 number 1925 number 1920 number 1920 number 1920 number 1925 number 1925 number 1925 number 1925 number 1920 number 1920 number 1925 number 1925 number 1925 number 1925 number 1925 number 1920 numbe	20, 692 17, 918 13, 763 4, 200 2, 889 3, 375 16, 492	661 559 485 163 139 146 498 420 839	63 73 68 18 17 128	336 242 119 121 117 222 215	64 50 52 22 13 39 42		374 328 231 54 43 55 320 285 176	527 408 137 146 128 342 381 280	34 48 22 39	
All land in farms, by tenure: 1930	10 633 109	137, 280 130, 490 198, 387 206, 688 153, 265 121, 125 11, 433 36, 326 28, 303	59, 740 52, 946 54, 977 43, 154 189, 373 156, 391 71, 205 35, 540	98, 528 195, 815 193, 220 124, 638 70, 663 46, 170 53, 398	86, 200 92, 268 37, 435 43, 237 29, 003 11, 760	362, 138 457, 083 465, 483 409, 040 482, 520 13, 765 4, 900	109, 878 130, 709 201, 273 305, 090 345, 706 164, 954 3, 475 53, 548 10, 519	96, 619 42, 578 32, 575 53, 806 5, 381 3, 723	50, 817 45, 133 10, 183 9, 930 3, 481 2, 553	170, 249, 209, 148, 187, 25,
Tenants	7, 168, 829 5, 495, 766 4, 244, 483 1, 651, 536 997, 592 1, 259, 349 5, 517, 293 4, 498, 174	202, 160 145, 448 104, 303 16, 41 23, 290 15, 82 185, 75 122, 15 88, 48	20, 819 21, 281 18, 921 4, 999 5, 600 32, 160 2 15, 820	122, 306 49, 818 7 28, 750 9 30, 094 17, 491 6 110, 050 0 92, 212	37, 975 21, 233 18, 436 22, 648 4, 064 15, 603	176, 394 106, 846 34, 005 15, 838 26, 400 275, 140 160, 556	122, 495 79, 859 57, 224 27, 996 11, 196 15, 142 94, 499 68, 663 42, 082	69,817 66,383 11,982 11,566 2 19,373 56,582 3 58,251	9, 297 12, 626 7, 233 3, 776 4, 187 2 10, 926	93, 47, 22, 6, 12, 121,
Crop land harvested, by tenure:	1, 769, 963 2, 039, 502 2, 312, 991 1, 749, 482 188, 781	53, 29 48, 43 79, 47 50, 70	7 23, 289 3 20, 12 7 10, 87 5 21, 94	9 31, 376 1 29, 462 7 61, 962 7 30, 983 5 2, 285	10, 354 2 9, 493 2 4, 483 3 4, 160 5 390 3 890	87, 959 89, 938 101, 233 70, 744 476	2, 60	34, 416 5 15, 231 4 8, 719 0 1, 611 2 900	13, 216 1, 818 2, 237 1 856	35 51 7 50 4 2
1924 acres Tenants 1929 acres 1924 acres Cash tenants 1929 acres 1924 acres 1924 acres Other tenants 1929 acres 1924 acres		61, 24 5, 83 4, 83 79, 62	8, 49 5, 00 2 2, 26 6 11, 69	8 38, 749 3 7, 676 5 6, 349 2 51, 068	4, 889 3, 594 1, 724 3 2, 594	1 5.092	31, 79 3, 13 2, 65	4 42, 52, 5 4, 20- 4 4, 52	5 3, 084 4 2, 445 5 1, 08	1 31 3 3 7 1 1 46

¹ Part annexed to San Miguel in 1925.

HARVESTED, 1929 AND 1924, BY COLOR AND BY TENURE OF FARM OPERATOR

1110 1 1111	•		•													
Conejos	Costilla	Crowley	Custer	Delta	Den- ver	Dolores 1	Douglas	Eagle	Elbert	El Paso	Fre- mont	Garfield	Gilpin	Grand	Gunni- son	
1, 467 680 814 1, 459 814 8	648 329 443 622 443 26	626 622 743 605 735 21	406 367 353 404 353 2	1, 744 1, 636 1, 707 1, 730 1, 695	257 307 239 256 239 1	194 177 186 194 186	438 401 462 438 462	374 350 301 370 301 4	1, 241 1, 281 1, 308 1, 239 1, 307	1, 463 1, 580 1, 571 1, 458 1, 558	1,270 1,127 1,014 1,270 1,011	1, 015 928 930 1, 015 930	34 47 41 34 41	229 269 265 229 265	370 358 376 370 375	1 2 3 4 5 6 7
801, 280 31. 5	758, 400 46, 1		478, 080 54. 4		37, 085 10, 2	659, 200 10, 8	540, 800 64, 2	1,036,800 16. 5	1, 188, 480 81. 4		996, 480 36. 8	1, 988, 480 12. 7	84, 480 17. 0	1, 194, 240 17. 8	2, 034, 560 10. 6	8 9
	349, 527 611, 714 434, 410 347, 367 434, 410 2, 160	328, 113 193, 032 263, 265	260, 169 220, 280 197, 360 258, 309 197, 360 1, 860	187, 965 173, 350 169, 768 187, 115 168, 968 850	3, 789 4, 940 4, 287 8, 773 4, 287 16	71 455	347, 283 315, 800 362, 033 347, 283 362, 033	170, 616 111, 505 80, 874 169, 794 80, 874 822	966, 899 950, 970 1, 011, 533 966, 419 1, 011, 088	1, 071, 111 910, 276	366, 717 334, 573 229, 397 366, 717 229, 340	251, 791 223, 885 211, 875 251, 791 211, 875	14, 374 19, 088 14, 871 14, 374 14, 871	212, 341 149, 761 119, 436 212, 341 119, 436	215, 849 144, 489 121, 579 215, 849 121, 259	10 11 12 13 14 15 16
172. 2 297. 8 284. 9	539. 4 1, 859. 3 980. 6	524. 1 310. 3 354. 3	640. 8 600. 2 559. 1	107.8 106.0 99.5	14. 7 16. 1 17. 9	368. 3 349. 9 311. 2	792, 9 787, 5 783, 6	456. 2 318. 6 268. 7	779. 1 742. 4 773. 3	732. 1 576. 1 585. 0	288. 8 296. 9 226. 2	248. 1 241. 3 227. 8	422. 8 406. 1 362. 7	927. 3 556. 7 4 50. 7	583. 4 403. 6 323. 3	17 18 19
107, 051 79, 427 93, 448 62, 061 1, 413 5, 972 12, 190 11, 394	44, 294 38, 439 33, 270 32, 504 2, 817 2, 496 8, 198 3, 439	62, 616 49, 314 40, 126 35, 545 9, 254 11, 639 4, 236 2, 130	32, 517 33, 986 25, 209 25, 895 2, 131 4, 057 5, 177 4, 034	66, 455 63, 819 60, 218 58, 459 1, 648 2, 396 4, 589 2, 954	2,798 3,959 1,857 3,065 390 389 551 505	15, 497 10, 185 9, 310 5, 766 1, 417 3, 222 4, 770 1, 197	61, 412 51, 512 51, 607 41, 282 5, 287 5, 094 4, 518 5, 136	32, 472 32, 375 29, 706 30, 287 430 729 2, 336 1, 359	248, 600 198, 320 200, 154 171, 718 31, 948 14, 787 16, 498 11, 815	208, 427 194, 796 172, 117 150, 554 18, 900 30, 583 17, 410 13, 659	28, 731 29, 188 23, 388 21, 486 2, 137 2, 959 3, 206 4, 743	65, 652 66, 498 61, 118 60, 622 1, 233 1, 728 3, 301 4, 148	1, 405 1, 929 1, 287 1, 616 115 94 3 219	31, 120 28, 711 28, 692 26, 612 537 1, 008 1, 891 1, 091	48, 277 44, 407 46, 100 43, 264 511 525 1, 666 618	20 21 22 23 24 25 26 27
133, 320 112, 096 18, 928 15, 575 15, 248 12, 560 99, 144 83, 961	296, 960 568, 363 5, 311 7, 557 114, 636 208, 508 177, 013 352, 298	261, 040 135, 808 40, 229 57, 214 698 374 220, 113 78, 220	221, 120 183, 867 21, 245 12, 581 43, 997 56, 182 155, 878 115, 104	62, 103 61, 119 6, 607 2, 881 4, 593 8, 973 50, 903 49, 265	609 247 361 201 	33, 416 32, 068 1, 446	278, 415 255, 196 41, 944 25, 477 18, 404 18, 647 218, 067 211, 072	125, 706 56, 026 3, 327 3, 280 11, 085 8, 782 111, 294 43, 964	695, 306 695, 338	832, 236 080, 841 335, 172 278, 479 44, 090 47, 612 452, 974 354, 750	325, 738 260, 276 18, 336 5, 446 26, 227 6, 606 281, 175 248, 224	160, 520 119, 235 8, 589 3, 548 16, 854 10, 676 135, 077 105, 011	11, 587 13, 693 1, 879 8, 175 13, 333 1, 533 360	170, 372 109, 686 4, 132 588 7, 165 12, 995 159, 075 96, 103	149, 416 83, 841 10, 404 2, 582 20, 013 3, 673 118, 999 77, 586	28 29 30 31 32 33 34 35
357 843 11, 824 10, 104	2, 024 215 6, 249 4, 697	83 83 4, 374 7, 827	3, 303 85 3, 229 2, 342	2, 199 2, 133 57, 208 46, 279	2 380 734	3, 523 3, 043 19, 019 16, 645	1, 677 2, 678 5, 779 6, 414	2, 169 3, 167 10, 269 19, 937	4, 330 14, 028 18, 663 43, 284	2, 331 7, 433 28, 117 27, 206	950 6, 914 11, 298 38, 195	3, 602 1, 958 22, 017 36, 194	1, 167 3, 218 215 248	4, 496 2, 207 6, 353 9, 157	2, 149 1, 410 16, 007 14, 831	36 37 38 39
875 411 540 204 118 115 32 4 8	334 250 258 92 39 67 14	167 217 374 138 112 141 16 9	251 275 245 64 43 54 2 1 6	1, 022 1, 040 1, 034 172 154 211 31 19 33	174 238 140 14 31 26 9 2	118 142 167 47 30 14	193 257 270 69 24 84 15 5	247 234 218 36 32 16 13 4 8	419 561 760 368 297 271 8 5	540 690 873 322 351 288 50 38 33	799 755 638 209 168 195 27 10	612 618 645 104 79 84 22 13	18 31 26 5 6 5 3	129 181 197 62 45 13 10 3	290 297 310 35 25 27 4 2	40 41 42 43 44 45 46 47 48
358 147 151 111 28 50 245 119	208 40 111 69 10 35 139 30 76	305 284 216 43 20 56 262 264 160	89 48 48 46 25 23 43 23 25	519 423 429 161 83 121 358 340 308	60 36 67 47 24 58 13 12	29 5 3 12 2 1 17 3 2	161 115 98 104 56 45 57 59 53	78 80 59 20 24 24 58 56 35	446 418 263 86 79 74 360 339 189	551 501 377 144 123 135 407 378 242	235 194 167 130 92 80 105 102	277 218 177 131 94 77 146 124 100	8 10 10 5 6 4 3 4 6	28 40 42 10 11 15 18 29 27	41 34 34 24 18 18 17 16	49 50 51 52 53 54 55 56 57
125, 209 81, 263 104, 915 62, 038 71, 672 35, 854 22, 269 21, 580 14, 812	40, 880 481, 574 43, 724 15, 667 123, 308 285, 186 242, 990	38, 106 43, 104 103, 921 141, 562 82, 816 103, 577 58, 138 12, 915 8, 379	115, 063 131, 695 101, 114 87, 772 54, 481 44, 485 2, 980 300 83, 618	92, 360 92, 059 88, 720 29, 849 24, 633 28, 321 10, 390 14, 854 13, 840	1, 336 1, 527 1, 041 795 1, 747 1, 505 384 140 130	31, 281 41, 067 50, 533 31, 525 18, 646 6, 296	128, 952 185, 591 176, 666 83, 288 23, 353 90, 252 38, 656 21, 490 22, 773	89, 600 66, 462 58, 340 42, 011 23, 323 6, 948 17, 752 1, 982 3, 325	242,776 341,936 393,296 439,120 365,006 384,026 34,972 17,920 59,140	197, 010 263, 603 376, 001 404, 419 323, 988 233, 619 167, 929 75, 942 127, 868	118, 063 127, 660 87, 719 149, 578 154, 880 74, 933 65, 343 4, 950 36, 465	139, 468 130, 683 127, 004 42, 439 39, 324 36, 856 18, 025 7, 819 11, 720	7, 456 12, 610 10, 804 2, 618 3, 882 2, 014 1, 185	81, 825 79, 363 82, 079 103, 547 50, 582 7, 055 11, 530 3, 135 12, 700	140, 149 110, 984 94, 045 50, 921 19, 951 17, 121 6, 700 520 1, 976	58 59 60 61 62 63 64 65 66
43, 036 27, 955 76, 357 15, 310 5, 268 57, 394 27, 726 22, 687 18, 963	49, 990 6, 832 94, 721 28, 434 2, 473 84, 262 21, 556 4, 359 10, 459	90, 307 54, 197 47, 388 30, 641 6, 143 11, 234 59, 666 48, 054 36, 154	54, 354 33, 804 18, 143 32, 440 12, 638 8, 389 21, 914 21, 116 9, 754	55, 366 41, 754 38, 887 13, 530 6, 963 10, 009 41, 836 34, 791 28, 878	1, 274 1, 526 1, 611 567 1, 129 1, 419 707 397 192	8, 649 2, 228 740 3, 119 360 120 5, 530 1, 868 620	96, 387 85, 366 72, 342 57, 514 43, 198 26, 227 38, 873 42, 168 46, 115	21, 253 19, 738 12, 261 5, 980 7, 408 4, 396 15, 273 12, 330 7, 865	250, 022 226, 108 175, 071 76, 439 40, 250 67, 826 173, 583 185, 858 107, 245	301, 753 246, 743 181, 525 95, 207 66, 760 56, 815 206, 546 179, 988 124, 710	33, 733 47, 083 30, 280 12, 749 29, 129 13, 977 20, 984 17, 954 16, 303	51, 859 46, 059 36, 295 18, 534 20, 713 15, 169 33, 325 25, 346 21, 126	3, 115 2, 596 2, 053 2, 315 1, 536 523 800 1, 060 1, 530	15, 439 16, 681 17, 602 3, 174 4, 540 6, 277 12, 265 12, 141 11, 325	18,079 13,034 8,437 11,648 7,648 5,038 6,431 5,386 3,399	67 68 69 70 71 72 73 74 75
37, 957 32, 239 23, 677 16, 642 8, 967 564	9, 672 24, 918 6, 230 4, 162 3, 858	7, 555 7, 253 14, 538 7, 266 1, 109 514	11, 637 13, 106 6, 208 5, 369 70 300	28, 791 31, 066 8, 994 8, 026 2, 014 2, 382	474 846 561 1, 077 140 128	4,022 3,926 4,561 1,567	18, 564 23, 894 11, 046 3, 336 5, 207 1, 287	14, 166 15, 321 4, 973 7, 505 3, 200 273	47, 726 65, 077 84, 465 50, 743 3, 161 1, 160	43, 640 46, 223 57, 646 46, 772 7, 576 4, 993	10, 012 10, 504 6, 817 5, 902 2, 023 1, 114	32, 488 36, 242 8, 287 8, 277 1, 940 2, 278	496 915 309 348 112	9, 972 14, 628 12, 979 5, 890 2, 750 1, 142	31, 640 31, 835 5, 466 5, 639 1, 800 175	76 77 78 79 80 81
22, 847 12, 616 7, 234 2, 129 15, 613 10, 487	13, 519 3, 424 5, 512 904 8, 007 2, 520	25, 924 20, 512 2, 311 796 23, 613 19, 716	7, 294 7, 120 4, 325 3, 142 2, 969 3, 978	20, 419 16, 985 4, 158 2, 030 16, 261 14, 955	682 1, 014 414 692 268 322	727 273 174 71 553 202	16, 790 12, 765 9, 675 5, 453 7, 115 7, 312	7, 367 7, 188 1, 411 1, 719 5, 956 5, 469	64, 802 54, 738 10, 747 7, 149 54, 055 47, 589	63, 255 52, 566 11, 619 8, 909 51, 636 43, 657	4,536 3,966 1,889 1,019 2,647 2,947	18, 403 13, 825 5, 800 4, 591 12, 603 9, 234	370 353 272 180 98 173	2,991 4,952 1,120 1,371 1,871 3,581	7, 194 5, 615 4, 858 2, 878 2, 336 2, 737	82 83 84 85 86 87
	Conejos	Conejos Costilla	Conejos	Conejos Costilla Crowley Custer	Conejos	Conejos Costilla Crowley Custer Delta Denver	Conejos Costilla Crowley Custer Delta Den- ver	Conejos Costilla Crowley Custer Delta Dent Dent Dent Dent Dent Crowley Custer Delta Dent De	Conejos Costilla Crowley Custer Delta Delta Delta Delta Ver Dolores Douglas Eagle	Conclos Costilla Crowley Cluster Delta Delta Delta Delta Delta Crowley Cluster Delta Delta	Condon Contilla Crowley Custer Delta Delta	Conclose Costilla Crowley Custor Delta Dent Very Dolores Douglas Eagle Eibert El Puso Premount	Conologo Costulla Crowley Custer Delta Del	Cornelion Continue Crowley Coster Delta Den	Composition Constitut Crowbey Conster Delta Description Delta Description Delta Description Delta Description Delta Description Delta Description Delta De	Consider Consider

² "White" includes Mexicans and "Colored" includes Negroes, Indians, Chinese, Japanese, and all other nonwhite races.

COUNTY TABLE I .- FARMS AND FARM ACREAGE, 1930, 1925, AND 1920, AND CROP LAND

	See definitions in Intro	oduction)	Hinsdale	Huerfano	Jackson	Jefferson	Kiowa	Kit Carson	Lake	La Plata ¹	Larimer	Las Animas
ľ	FARMS AND FARM OF	ERATORS										
1 2 3	Farms	1925number	44 38	760 1,003	203 156	1,817 1,951	579 692	1, 630 1, 500 1, 461	44 27 30	1, 161 978	1,838 1,816 1,921	1,758 1,943
- 1	Farm operators, by color: White 2	1920number_	40 43	954	182 203	1,446	668			1,069	i	2, 286
5 6	Colored 1	1000 mumbar	40 1	756 945 4	182	1,807 1,439 10	579 668	1, 630 1, 461	44 30	1, 082 995 79	1, 838 1, 918	1,745 2,279
7	FARM ACREAGE AND L	1920number		9		19				74	3	13 7
8	Approximate land area	1930 acres	621, 440	960,000	1, 044, 480	517, 120	1, 150, 720	1, 381, 760 70. 1	237, 440	1, 184, 640	1, 682, 560	3, 077, 760
9	Proportion in farms		2. 9 18, 142	51. 7 495, 851	30.8 321, 277	50. 2 259, 690	40. 1 461, 829	70. 1 969, 104	8. 7 20, 681	30.8	41.5	62.6
11 12		1925acres	13, 442 10, 633	444, 972 386, 354	236, 377 234, 214	259, 712 249, 922	478, 711 430, 985	757, 673 729, 849	13, 526 12, 862	359, 127 268, 784 305, 003	698, 304 572, 990 730, 533	1, 927, 923
13 14	Of white operators 2	1930acres	17, 722 10, 633	495, 531 384, 080	321, 277 234, 214	259, 503 249, 263	461, 829 430, 985	969, 104 729, 849	20,681 12,862	305, 003 348, 591 293, 881 10, 536	698, 304 730, 270	1, 302, 849 1, 923, 716 1, 300, 849
15 16	Of colored operators 3	1930acres 1920acres	420	320 2, 274		187 659				10,536 11,122	263	4, 207 2, 000
17 18	Average size of farm	1930acres 1925acres	412.3 353.7	652.4 443.6	1, 582. 6 1, 515. 2	142, 9 133, 1	797. 6 691. 8	594. 5 505. 1	470. 0 501. 0	309. 3 276. 2	379. 9 315. 5	1,096,7
19	Farm land, according to use:	1920acres	265.8	405.0	1, 286. 9	172.8	645, 2	499. 6	428. 7	285. 3	380.3	606. 1 569. 9
20 21	Crop land, total	1924 acres	4, 403 3, 095	51, 557 61, 348	90, 364 83, 132	63, 823 64, 784	115, 154 115, 122	503, 518 339, 393	5, 289 4, 179	69, 386 61, 149 57, 100	180, 772 167, 053	129, 761 136, 420
22 23 24	Crop land harvested Crop failure	1994 acres	3, 564 2, 908 75 77	38, 524 40, 895 4, 592	89, 876 82, 977 230	54, 328 53, 846	90, 329 97, 996	348, 842 272, 296 117, 390	5, 162 4, 043	l 50.640 l	148, 159 151, 382	96, 633 60, 493
25	Idle or fallow land	1924acres 1929acres	77 764	13, 613 8, 441	115 258	2, 564 5, 145 6, 931	9, 548 9, 545 15, 277	55, 523 37, 286	122 111 5	3, 719 3, 612 8, 567	8, 283 7, 807 24, 330	11,061 69,852 22,067 6,075
26 27		1924acres	110	6, 840	40	5, 793	7, 581	11, 574	25	6, 897	7, 864	
28 29 30 31	Pasture land, total	1929 acres 1924 acres 1924 acres 1924 acres 1924 acres 1929	12, 695 8, 958 2, 195	424, 601 331, 509 45, 239	227, 200 149, 420	174, 987 161, 677	338, 699 349, 116	437, 538 371, 013	13, 723 7, 241	257, 769 184, 243	486, 427 376, 826	1, 775, 168 954, 518
30 31 32	Woodland pasture		2, 195 680 4, 356 3, 712	87, 301 50, 911	4, 030 5, 940 35, 480	18, 298 19, 113 73, 012	182, 687 242, 445	237, 937 272, 525 1, 945	1, 959 1, 200	19, 092 11, 664 90, 467	19, 993 25, 197 20, 508	274, 128 359, 033 226, 778
32 33 34	Other pasture	1924acres 1929acres	3, 712 6, 144	33, 480 328, 451	35, 480 8, 722 187, 690	78, 922 83, 677	10 156, 012	353 197, 656	748 10, 564	42, 829 148, 210	48, 865 445, 926	40, 998 1, 274, 262
35	l.		4, 566	210, 728	134, 758	63, 642	106, 661	98, 135	6, 493	129, 750	302, 764	554, 487
36 37	Woodland not pastured	1929acres 1924acres	145 170 899	6, 425 6, 829 13, 268	1, 220 50	7, 939 22, 933	15 7, 976	1,998 264	510 820	6, 999 3, 102	1,046 4,774	4, 088 7, 795
38 39	All other land in minis	1924acres	1, 219	45, 286	2, 493 3, 775	12, 941 10, 318	14, 458	26, 050 47, 003	1, 159 1, 286	24, 973 20, 290	30, 059 24, 337	18, 906 78, 922
i	FARMS AND FARM ACREAG Farm operators, by tenure:						•					
40 41	Full owners	1930number 1925number	31 24	495 730	101 97	1, 199 1, 380	216 291	382 457	24 18	609 592	906 925	862 1, 294
42 43	Part owners	1920number 1930number	38 8	754 121	133 57	900 187	449 167	803 486	24 6	699 153 127	1, 147 248	1 569
44 45	Managan	1925number 1920number	10	113 95	30 30	155 178	170 108	431 315	3	127	206 152	380 299 329 22 14
46 47 48	Managers	1925number	i	6 6 9	26 13 7	43 44 27	3 6 5	12 9 9	1 	10 1 14	23 28 38	14 31
49	Tenants	1930number	5	138	19	388	193	750	13	389	661	494
50 51		1925number	3	154 96	16 12	372 341	225 106	603 334	6 6	253 229	657 584	336 358 164
52 53 54	Cash tenants	1930number 1925number 1920number	3	68 45 36	8 9 1	222 208 199	26 30 33	32 37 40	12 6	176 75	101 80	164 S6 139
55 56	Other tenants	1930 number 1925 number	2	70 109	11 7	166 164	167 195	718 566	6 1	93 213 178	97 560 577	330 250
57	All land in farms, by tenure:	1920number	3 1	60	11	142	73	294		136	487	219
58 59	Full owners	1930acres									1	
200		1925acres	11, 293 6, 524	221, 258 261, 224	97, 178 75, 966	124, 764 120, 539	102,796 140,778	160, 082 191, 300	8, 244 6, 986	144, 967 145, 148	188, 203 173, 782	415,746 599,150
60 61	Part owners	1925acres 1920acres 1930acres	6, 524 9, 483 4, 665	261, 224 244, 774 198, 645	75, 966 106, 706 137, 335	120, 539 119, 534	140,778 229,183 180,257	191, 300 364, 241 388, 276	6, 986 10, 013 5, 809	145, 148	173, 782 300, 105 274, 045	599, 150 545, 283 971, 727
60 61 62 63 64	Managers	1925acres 1920acres 1930acres 1925acres 1920acres_	6, 524 9, 483 4, 665 5, 358 330	261, 224 244, 774 198, 645 130, 432 89, 437 15, 319	75, 966 106, 706 137, 335 75, 155 68, 864 64, 554	120, 589 119, 534 32, 873 58, 480 69, 631 40, 583	140,778 229,183 180,257 148,690 126,562	191, 300 364, 241 388, 276 288, 936 197, 113 29, 530	6, 986 10, 013 5, 809 3, 984	145, 148	173, 782 300, 105 274, 045 227, 093 266, 288 49, 764	599, 150 545, 283 971, 727 404, 938 499, 682
60 61 62 63	Managers	1925acres 1920acres 1930acres 1925acres	6, 524 9, 483 4, 665 5, 358	261, 224 244, 774 198, 645 130, 432	75, 966 106, 706 137, 335 75, 155 68, 864	120, 539 119, 534 32, 873 58, 480 69, 631	140,778 229,183 180,257 148,690	191, 300 364, 241 388, 276 288, 936 197, 113	6, 986 10, 013 5, 809	144, 967 145, 148 145, 747 123, 211 72, 835 57, 988 7, 480 480 16, 128	173, 782 300, 105 274, 045	599, 150 545, 283 971, 727 404, 938
60 61 62 63 64 65 66		1925 acres 1920 acres 1930 acres 1925 acres 1920 acres 1930 acres 1920 acres 1920 acres	6, 524 9, 483 4, 665 5, 358 330 160	261, 224 244, 774 198, 645 130, 432 89, 437 15, 319 8, 160 15, 116	75, 966 106, 706 137, 335 75, 155 68, 864 64, 554 65, 650 47, 584	120, 539 119, 534 32, 873 58, 480 69, 631 40, 583 28, 657 12, 935	140, 778 229, 183 180, 257 148, 690 126, 562 70, 760 84, 360 9, 360	191, 300 364, 241 388, 276 288, 936 197, 113 29, 530 6, 240 22, 752 391, 216	6, 986 10, 013 5, 809 3, 984 1, 120 5, 508	145, 148 145, 747 123, 211 72, 835 57, 988 7, 480 16, 128 83, 469	173, 782 300, 105 274, 045 227, 093 266, 288 49, 764 43, 825 17, 188 186, 292	599, 150 545, 283 971, 727 404, 938 499, 682 229, 638 24, 237 69, 294 310, 812
60 61 62 63 64 65 66 67 68	Managers	1925 acres 1920 acres 1930 acres 1925 acres 1920 acres 1930 acres 1920 acres 1920 acres 1920 acres 1920 acres	6, 524 9, 483 4, 665 5, 358 330 160 2, 184 1, 400 820	261, 224 244, 774 198, 645 130, 432 89, 437 15, 319 8, 160 15, 116 60, 629 45, 156 37, 027	75, 986 106, 706 137, 335 75, 155 68, 864 64, 554 65, 650 47, 584 22, 210 19, 606	120, 589 119, 534 82, 873 58, 480 69, 631 40, 583 28, 657 12, 935 61, 470 52, 036 47, 822	140,778 229,183 180,257 148,690 126,562 70,760 84,360 9,360 108,016 104,883 65,880	191, 300 364, 241 888, 276 288, 936 197, 113 29, 530 6, 240 22, 752 391, 216 271, 197 145, 743	6, 986 10, 013 5, 809 3, 984 1, 120 5, 508 2, 556 2, 849	145, 148 145, 747 123, 211 72, 835 57, 988 7, 480 480 16, 128 83, 469 50, 314	173, 782 300, 105 274, 045 227, 093 266, 288 49, 764 43, 825 17, 188 186, 292 128, 290 146, 952	599, 150 545, 283 971, 727 404, 938 499, 682 229, 638 24, 237 69, 294 310, 812 149, 330 188, 590
60 61 62 63 64 65 66 67 68	Managers Tenants Cash tenants	1925. acres 1920. acres 1930. acres 1925. acres 1920. acres 1930. acres 1920. acres 1920. acres 1920. acres 1920. acres 1925. acres 1920. acres 1920. acres 1920. acres	6, 524 9, 483 4, 665 5, 358 330 180 2, 184 1, 400 820 1, 604	241, 224 244, 774 198, 645 130, 432 89, 437 15, 319 8, 160 15, 116 60, 629 45, 156 37, 027 30, 377 15, 623 13, 709	75, 966 106, 706 137, 335 75, 155 68, 864 64, 554 65, 650 47, 584 22, 210 19, 606 11, 660 6, 820 7, 800	120, 589 119, 534 32, 873 58, 480 69, 631 40, 583 28, 657 12, 935 61, 470 52, 036 47, 822 27, 511 21, 625 23, 133	140,778 229,183 180,257 148,690 126,662 70,760 84,360 9,360 108,016 104,883 65,880 14,860 13,500 25,664	191, 300 364, 241 888, 276 288, 936 197, 113 29, 530 6, 240 22, 752 391, 216 271, 197 145, 743 18, 515 18, 915	6, 986 10, 013 5, 809 3, 984 1, 120 5, 508 2, 556 2, 849 5, 158 2, 556	145, 148 145, 747 123, 211 72, 835 57, 988 7, 480 16, 128 83, 469 50, 321 85, 140 88, 299 14, 785 53, 335	173, 782 300, 105 274, 045 227, 093 266, 288 49, 764 43, 825 17, 188 186, 292 128, 290 146, 952 66, 003 14, 784 21, 579	599, 150 545, 283 971, 727 404, 938 499, 682 229, 638 24, 237 69, 294 310, 812 149, 330 188, 590 166, 926 83, 542 137, 606
60 61 62 63 64 65 66 67 68	Managers	1925 acres 1920 acres 1920 acres 1920 acres 1920 acres 1920 acres 1930 acres 1925 acres 1920 acres 1925 acres 1925 acres	6, 524 9, 483 4, 665 5, 358 330 180 	261, 224 244, 774 198, 645 130, 432 89, 437 15, 319 8, 160 15, 116 60, 629 45, 156 37, 027 30, 377 15, 623 13, 709 30, 252 29, 533	75, 966 106, 706 137, 335 75, 155 68, 864 64, 554 65, 650 47, 584 22, 210 19, 606 11, 060 6, 820 7, 800 240 15, 390	120, 589 119, 534 32, 873 58, 480 69, 631 40, 583 28, 657 12, 935 61, 470 52, 036 47, 822 27, 511 21, 625 23, 133 33, 959 30, 411	140,778 229,183 180,257 148,690 126,662 170,760 84,360 9,360 108,016 104,883 65,880 14,860 13,500 25,664 93,156 91,383	191, 300 364, 241 388, 276 288, 936 197, 113 29, 530 6, 240 22, 752 391, 216 271, 197 145, 743 18, 515 10, 961 372, 701 252, 282	6, 986 10, 013 5, 809 3, 984 1, 120 5, 508 2, 556 2, 849 5, 158 2, 556 2, 849 350	145, 148 145, 747 123, 211 72, 835 57, 988 480 16, 128 83, 469 50, 321 85, 140 38, 299 14, 785 53, 335 45, 170	173, 782 300, 105 274, 045 227, 093 266, 288 49, 764 43, 825 17, 188 186, 292 128, 290 146, 952 66, 003 14, 784 21, 579 120, 289 113, 506	599, 150 545, 283 971, 727 404, 938 499, 682 229, 638 24, 237 69, 294 310, 812 149, 330 188, 590 166, 926 83, 542 137, 606 143, 886 65, 788
60 61 62 63 64 65 66 67 68 69 70 71 72 73 74	Managers Tenants Cash tenants Other tenants	1925 acres 1920 acres 1930 acres 1925 acres 1925 acres 1920 acres 1930 acres 1925 acres 1920 acres 1920 acres 1920 acres 1920 acres 1921 acres 1920 acres 1920 acres 1920 acres 1920 acres 1920 acres 1925 acres 1920 acres 1920 acres 1920 acres 1920 acres	6, 524 9, 483 4, 665 5, 358 330 180 	261, 224 244, 774 198, 645 130, 432 89, 437 15, 319 8, 160 15, 116 60, 629 45, 156 37, 027 15, 623 13, 709 15, 623 13, 709 29, 533 23, 318	75, 966 106, 706 137, 335 75, 155 68, 864 64, 554 65, 650 47, 584 22, 210 19, 606 11, 660 6, 820 7, 800 240 15, 390 11, 806 10, 820	120, 589 119, 534 32, 873 58, 480 69, 681 40, 583 28, 657 12, 935 61, 470 52, 036 47, 822 27, 511 21, 625 23, 133 33, 959 30, 411 24, 689	140, 778 229, 183 180, 257 148, 690 126, 642 70, 750 84, 360 9, 360 108, 016 104, 883 65, 880 14, 860 25, 664 93, 156 91, 383 40, 216	191, 300 364, 241 388, 276 288, 936 197, 113 29, 530 6, 240 22, 752 391, 216 271, 197 145, 743 18, 515 10, 981 372, 701 252, 282 134, 782	6,986 10,013 5,809 3,984 1,120 5,508 2,556 2,849 5,158 2,556 2,849 350	145, 148 145, 747 123, 211 72, 835 57, 988 7, 480 16, 128 83, 469 50, 321 85, 140 38, 209 34, 785 53, 335 55, 335 55, 335 55, 335 55, 335 55, 335 55, 335 55, 335 55, 335	173, 782 300, 105 274, 045 227, 093 266, 288 49, 764 43, 825 17, 188 186, 292 128, 290 146, 952 66, 003 14, 784 21, 579 120, 289 113, 506 125, 873	599, 150 545, 283 971, 727 404, 938 499, 682 229, 638 24, 237 69, 231 149, 330 188, 590 166, 926 83, 542 137, 606 143, 886 65, 788 50, 984
60 61 62 63 64 65 66 67 68 69 70 71 72 73 74	Managers Tenants Cash tenants Other tenants Crop land harvested, by tenure: Full owners	1925. acres 1920. acres 1920. acres 1925. acres 1925. acres 1925. acres 1926. acres 1926. acres 1926. acres 1927. acres 1928. acres 1928. acres 1929. acres 1929. acres 1920. acres	6,524 9,483 4,665 5,358 330 160 2,184 1,400 820 1,604 580 1,400 820 2,219 2,219	201, 224 244, 774 198, 645 130, 432 89, 487 15, 319 8, 160 15, 116 60, 629 45, 156 37, 027 30, 377 15, 623 13, 709 30, 262 29, 533 23, 318	75, 966 106, 706 137, 335 75, 155 88, 884 64, 554 65, 650 47, 584 22, 210 19, 606 11, 060 6, 820 7, 800 240 11, 806 10, 820 20, 240 20, 820 20, 820 20	120, 539 119, 534 32, 873 58, 480 69, 631 40, 583 28, 657 12, 935 61, 470 52, 036 47, 822 27, 511 21, 625 23, 133 33, 059 30, 411 24, 689 20, 952 24, 376	140, 778 229, 183 180, 257 148, 690 126, 662 70, 760 84, 360 9, 360 108, 016 104, 883 65, 880 14, 860 13, 500 25, 664 93, 156 91, 383 40, 216 23, 708 30, 671	191, 300 364, 241 388, 276 288, 936 197, 113 29, 530 6, 240 22, 752 391, 216 271, 197 145, 743 18, 515 10, 961 372, 701 372, 701 252, 282 134, 782	6,986 10,013 5,809 3,984 1,120 5,508 2,556 2,849 5,158 5,158 2,556 2,849 1,718 2,184	145, 148 145, 748 123, 211 72, 835 57, 988 7, 480 16, 128 83, 469 50, 321 85, 140 38, 209 14, 785 53, 335 45, 170 35, 536 31, 805	173, 782, 200, 105, 2074, 045, 2274, 045, 228, 249, 764, 43, 825, 17, 188, 280, 146, 952, 66, 003, 14, 784, 21, 579, 120, 289, 113, 506, 125, 873, 344, 788, 46, 768, 51, 344, 784, 784, 784, 784, 784, 784, 784, 7	599, 160 545, 283 545, 283 549, 682 229, 638 24, 237 69, 294 310, 812 149, 330 188, 590 143, 886 65, 788 50, 984 29, 931 31, 273 34, 130
60 61 62 63 64 65 66 67 77 77 77 77 77 77	Managers Tenants Cash tenants Other tenants Crop land harvested, by tenure: Full owners Part owners	1925. acres. 1920. acres. 1920. acres. 1920. acres. 1920. acres. 1920. acres. 1925. acres. 1925. acres. 1925. acres. 1925. acres. 1920. acres. 1925. acres. 1925. acres. 1920. acres. 1925. acres. 1920. acres. 1920. acres. 1924. acres. 1929. acres.	6, 524 9, 483 4, 065 5, 358 330 160 2, 184 1, 400 820 1, 604 580 1, 400 820 2, 2, 219	201, 224 244, 774 198, 645 130, 432 89, 437 15, 319 8, 160 15, 116 60, 629 45, 156 37, 027 30, 377 15, 623 31, 709 30, 252 29, 533 23, 318 20, 483 20, 483 20, 483 20, 483 20, 483 20, 483 20, 483 20, 483 21, 627 8, 145 8, 145	75, 966 106, 706 137, 335 75, 155 88, 864 64, 554 65, 650 47, 584 22, 210 19, 606 11, 060 6, 820 7, 800 7, 800 15, 300 11, 806 10, 820 26, 524 30, 006 30, 202 21, 312 24, 290	120, 534 110, 534 110, 534 32, 873 53, 480 69, 631 40, 583 28, 657 52, 935 61, 470 62, 935 61, 470 62, 936 64, 688 20, 952 24, 376 8, 920 8, 160 6, 531	140, 778 229, 183 180, 257 148, 690 126, 562 70, 760 84, 360 9, 360 108, 016 104, 883 65, 880 14, 560 13, 500 25, 664 93, 156 91, 383 40, 216 23, 708 30, 671 35, 569 35, 679	191, 300 364, 241 383, 276 288, 936 197, 113 29, 530 6, 240 22, 752 391, 216 271, 197 145, 743 18, 515 18, 915 18, 915 172, 701 252, 282 134, 782 59, 109 67, 543 134, 342 103, 388 10, 307	6, 986 10, 013 5, 809 3, 984 1, 120 5, 508 2, 556 2, 849 5, 158 2, 556 2, 849 350	145, 148 145, 748 123, 211 72, 835 57, 988 7, 480 16, 128 83, 469 50, 321 85, 140 88, 299 14, 785 53, 335 45, 170 35, 536 31, 805 23, 562 26, 498 13, 039 10, 336 656	173, 782, 274, 045 2274, 045 2277, 093 266, 288 49, 764 43, 825 17, 188 186, 292 128, 290 146, 952 66, 003 14, 784 21, 579 120, 289 113, 506 125, 373 46, 768 51, 344 82, 471 27, 433	599, 160 545, 283 971, 727 404, 982 229, 638 24, 234 310, 812 149, 330 166, 926 83, 542 137, 606 65, 788 50, 984 29, 331 31, 238 34, 130 18, 803 24, 782 29, 231 21, 232 21, 232 21, 232 22, 232 23, 232 24, 232 24, 232 25, 232 26, 232 26, 232 27, 282 28, 231 28, 232 28, 232 29, 232 29, 232 20, 20, 20, 20, 20, 20, 20, 20, 20, 20,
60 61 62 63 64 65 66 67 68 69 77 77 77 77 77 77 77 77 77 77	Managers Tenants Cash tenants Other tenants Crop land harvested, by tenure: Full owners Part owners Managers	1925 acres 1920 acres 1920 acres 1920 acres 1920 acres 1920 acres 1920 acres 1930 acres 1925 acres 1920 acres 1924 acres 1924 acres 1924 acres 1924 acres	6,524 9,483 4,665 5,388 330 160 2,184 1,400 820 1,604 	201, 224 244, 774 198, 645 130, 432 89, 437 15, 319 8, 160 15, 116 60, 629 45, 156 37, 027 30, 377 30, 377 30, 262 29, 533 24, 553 24, 553 24, 553 27, 927 8, 145 8, 126 995	75, 966 106, 706 137, 335 75, 155 88, 864 64, 554 65, 650 47, 584 22, 210 19, 606 61, 820 7, 800 240 11, 806 10, 820 26, 524 30, 006 30, 202 21, 312 24, 290 23, 220	120, 539 110, 539 110, 539 120, 583 28, 687 28, 687 28, 687 21, 935 21, 935 21, 470 22, 7, 511 24, 689 20, 942 24, 376 24, 376 20, 952 24, 376 21, 952 24, 376 25, 531 26, 531 26, 531 27, 5467	140, 778 229, 183 180, 257 148, 690 126, 662 70, 760 84, 360 84, 360 108, 016 104, 883 65, 880 14, 860 13, 500 25, 664 93, 156 91, 383 40, 216 23, 708 30, 671 35, 569 35, 079 1, 540	191, 300 364, 241 383, 276 288, 936 197, 113 29, 530 6, 240 22, 752 391, 216 271, 197 148, 515 10, 961 372, 701 252, 282 134, 782 59, 109 67, 543 134, 342 103, 388 134, 342 103, 387 1, 445	6, 986 10, 013 5, 809 3, 984 1, 120 5, 508 2, 556 2, 556 2, 556 2, 549 350 1, 718 2, 184 1, 964 835 80	145, 148 145, 747 123, 211 72, 835 57, 988 7, 480 16, 128 83, 469 50, 321 85, 140 88, 209 45, 170 35, 530 31, 805 23, 562 20, 488 13, 039 10, 338 686 161	173, 782, 200, 105 200, 105 2074, 045 2277, 083 266, 228 49, 764 43, 825 17, 188 186, 292 128, 290 146, 962 66, 003 14, 784 21, 579 120, 289 113, 506 125, 873 46, 768 51, 344 82, 471 27, 433 2, 775 4, 378	599, 160 545, 283 971, 727 404, 982 229, 638 229, 638 24, 234 310, 812 149, 330 186, 926 83, 542 137, 606 143, 836 65, 788 50, 984 29, 931 31, 233 34, 130 13, 262 1, 981
60 61 62 63 64 65 66 67 68 69 77 77 77 77 77 77 77 77 77 77	Managers Tenants Cash tenants Other tenants Crop land harvested, by tenure: Full owners Part owners Managers Tenants	1925. acres. 1920. acres. 1920. acres. 1920. acres. 1920. acres. 1920. acres. 1925. acres. 1925. acres. 1925. acres. 1925. acres. 1920. acres. 1925. acres. 1920. acres. 1925. acres. 1920. acres. 1925. acres. 1920. acres. 1924. acres. 1929. acres. 1924. acres. 1929. acres. 19290	6,524 9,483 4,665 5,358 330 180 2,184 1,400 820 1,400 820 2,219 1,542 1,065 1,111	201, 224 244, 774 198, 645 130, 432 89, 487 15, 319 8, 160 15, 116 60, 629 45, 156 37, 027 30, 377 15, 623 13, 709 30, 262 29, 533 24, 553 0, 927 8, 145 20, 483 24, 553 0, 927 8, 145 8, 145 8	75, 966 106, 706 137, 335 75, 155 88, 884 64, 654 65, 650 47, 584 22, 210 19, 606 11, 060 6, 820 7, 800 240 11, 806 10, 820 26, 524 30, 006 30, 202 21, 312 24, 290 23, 220 8, 860	120, 539 110, 539 110, 532, 873 88, 480, 583 40, 583 28, 687 12, 935 61, 470 52, 035 61, 470 52, 031 133 33, 959 20, 952 24, 378 8, 920 6, 531 6, 467 17, 925 16, 843	140, 778 229, 183 180, 257 148, 680 126, 562 70, 750 84, 360 9, 360 108, 016 104, 883 65, 880 14, 860 25, 664 93, 156 91, 383 40, 210 23, 708 30, 671 35, 569 35, 579 1, 550 30, 632 30, 632 30, 632 30, 706	191, 300 364, 241 388, 276 288, 936 197, 113 29, 530 6, 240 22, 752 391, 216 271, 197 145, 743 18, 515 10, 961 372, 701 372, 701	6,986 10,013 5,809 3,984 1,120 5,508 2,550 2,849 5,158 2,849 350 1,718 835 80 1,400 1,024	145, 148 145, 747 123, 211 72, 835 57, 988 7, 480 16, 128 83, 469 50, 321 85, 140 38, 209 44, 785 53, 335 53, 335 53, 335 45, 170 35, 530 31, 805 10, 336 10,	173, 782, 200, 105 200, 105 2274, 045 2277, 093 266, 228 49, 764 43, 825 17, 188 186, 202 128, 290 146, 962 66, 003 14, 784 21, 579 120, 289 113, 506 125, 873 46, 768 51, 344 32, 471 27, 433 2, 775 4, 378 66, 145 68, 227	599, 160 545, 283 971, 727 404, 98, 882 229, 638 24, 234 310, 812 149, 330 186, 926 187, 606 65, 788 50, 984 29, 931 31, 233 34, 130 13, 273 34, 130 13, 273 2, 782 1, 981
60 61 62 63 64 65 66 67 77 77 77 77 77 77	Managers Tenants Cash tenants Other tenants Crop land harvested, by tenure: Full owners Part owners Managers	1925 acres 1920 acres 1920 acres 1920 acres 1920 acres 1920 acres 1920 acres 1930 acres 1920 acres 1924 acres 1924 acres 1929 acres 1924 acres 1924 acres 1924 acres 1924 acres 1929 acres 1924 acres 1924 acres 1929 acres 1924 acres 1929 acres 1924 acres	6,524 9,483 4,065 5,358 330 160 2,184 1,400 820 1,604 580 1,400 820 2,219 1,542 1,065 1,111	201, 224 244, 774 198, 645 130, 432 89, 437 15, 319 8, 160 15, 116 60, 629 45, 156 37, 027 30, 377 15, 623 30, 252 29, 533 23, 318 20, 483 24, 553 29, 533 24, 553 29, 533 24, 553 27, 292	75, 966 106, 706 137, 335 75, 155 68, 864 64, 654 65, 650 47, 584 22, 210 19, 606 11, 060 6, 820 7, 800 11, 806 11, 806 10, 820 26, 524 30, 202 21, 312 24, 290 23, 220 8, 860	120, 534 32, 873 58, 480 40, 583 28, 657 11, 935 61, 470 52, 036 47, 511 21, 623 33, 451 24, 689 20, 952 24, 376 8, 160 6, 531 5, 467	140, 778 229, 183 180, 227 148, 690 126, 662 70, 760 84, 360 9, 360 108, 016 104, 883 65, 880 14, 860 13, 500 25, 664 93, 156 91, 383 40, 216 23, 708 30, 671 1, 540 30, 632	191, 300 364, 241 388, 276 288, 936 197, 113 29, 530 6, 240 22, 752 391, 216 271, 197 145, 743 18, 515 18, 915 10, 961 372, 701 252, 282 134, 782 59, 109 67, 543 134, 342 103, 388 10, 307 1, 445 145, 084	6,986 10,013 5,809 3,984 1,120 5,508 2,556 2,849 3,506 2,849 3,506 2,849 3,506 2,849 3,506 2,849 3,506 2,849 3,506 2,849 3,506 2,849 3,506 2,849 3,506 2,849 3,506 2,849 3,506 2,849 3,506	145, 148 145, 747 123, 211 72, 835 57, 988 7, 480 16, 128 83, 469 50, 321 85, 140 38, 299 14, 785 53, 335 45, 170 35, 536 31, 805 23, 562 26, 498 10, 336 656 161	173, 782 300, 105 274, 045 227, 093 266, 288 49, 764 43, 825 17, 188 186, 292 128, 290 146, 952 66, 003 14, 784 21, 579 120, 289 113, 506 125, 373 46, 768 51, 344 27, 453 2, 775 4, 378	599, 160 545, 283 549, 682 229, 638 24, 237 69, 294 310, 812 149, 330 188, 560 188, 560 143, 886 65, 788 50, 984 29, 931 31, 273 34, 130 18, 803 2, 782 1, 181 29, 782

¹ Includes statistics for 2 farms reported for San Juan in 1930, to avoid disclosure of individual operations.

HARVESTED, 1929 AND 1924, BY COLOR AND BY TENURE OF FARM OPERATOR—Continued

	,,,,,,,,,,,,,,,,,,,,,,,,,,,,,,,,,,,,,,,	1020 11	1110 10	22, 22.	00202	T AND		TA O TO	OF F	inn o	Lww	.010	onunue			
Lincoln	Logan	Mesa	Mineral	Moffat	Monte- zuma	Montrose	Morgan	Otero	Ouray	Park	Phillips	Pitkin	Prowers	Pueblo	Rio Blanco	
1, 232 1, 279 1, 385 1, 231 1, 383	1, 845 1, 916 1, 874 1, 837 1, 861	2, 665 2, 199 2, 207 2, 660 2, 197	50 27 34 50 34	797 712 1,023 797 1,023	978 728 904 944 897	1, 318 1, 423 1, 368 1, 303 1, 350	1, 569 1, 692 1, 720 1, 561 1, 694	1, 298 1, 419 1, 486 1, 246 1, 406	178 162 180 178 180	394 219 286 394 286	766 843 680 766 680	180 166 179 179 178	1, 382 1, 194 1, 469 1, 379 1, 468	1, 473 1, 534 1, 826 1, 467 1, 821	433 422 537 432 535	1 2 3 4 5 6
1 2	13	10			34 7	15 12	26 ————	80 80				1 1	3 1	6 5	1 2	7
1, 644, 800 72. 7	1		l	2, 981, 120 21. 5	1, 312, 640 21. 8	1, 448, 960 15. 9	823, 040 76. 9	805, 760 58. 1		1,434,880 37.3	440, 320 88. 7	652, 160 9. 2	1, 043, 200 54. 1	1, 557, 120 80. 0	2, 062, 720 16. 3	9 10
1, 195, 717 1, 019, 885 1, 207, 979 1, 195, 397 1, 206, 219 320 1, 760	961, 377 839, 114 857, 359 960, 417 854, 833 960 2, 526	345, 098 261, 662 232, 225 344, 999 231, 636 99 589	25, 511 17, 153 17, 129 25, 511 17, 129	642, 257 407, 003 461, 777 642, 257 461, 777	285, 730 184, 636 192, 703 285, 696 192, 601 34 102	231, 065 186, 776 218, 255 230, 680 217, 911 385 344	632, 615 569, 888 555, 890 631, 040 551, 476 1, 575 4, 414	467, 846 428, 531 334, 293 454, 602 320, 311 13, 244 13, 982	100, 925 78, 434 73, 010 100, 925 73, 010	535, 826 335, 608 239, 862 535, 826 239, 862	390, 370 360, 610 300, 320 390, 370 300, 320	59, 888 51, 468 49, 389 59, 876 49, 236 12 153	564, 644 488, 674 669, 262 563, 681 669, 182 963 80	1, 245, 441 861, 347 993, 226 1, 244, 544 992, 471 897 755	336, 640 224, 849 223, 649 336, 550 223, 279 90 370	11 12 13 14 15 16
970. 5 797. 4 872. 2	521. 1 438. 0 457. 5	129, 5 119, 0 105, 2	510. 2 635. 3 503. 8	805. 8 571. 6 451. 4	292. 2 253. 6 213. 2	175. 3 131. 3 159. 5	403, 2 336, 8 323, 2	360. 4 302. 0 225. 0	567.0 484.2 405.6	1, 360. 0 1, 532. 5 838. 7	509.6 427.8 441.6	332. 7 310. 0 275. 9	408. 6 409. 3 455. 6	845. 5 561. 5 543. 9	777. 5 532. 8 416. 5	17 18 19
355, 544 251, 225 266, 824 207, 172 55, 121 27, 074 33, 599 16, 979	479, 919 443, 525 371, 372 362, 174 79, 557 65, 327 28, 990 16, 024	87, 924 85, 244 77, 639 71, 080 1, 990 3, 869 8, 295 10, 295	3,746 3,137 2,895 2,877 312 48 539 212	68, 855 67, 087 50, 992 39, 523 2, 216 11, 646 15, 647 15, 918	59, 071 45, 175 48, 116 37, 808 2, 984 4, 394 7, 971 2, 973	72,566 76,181 67,018 68,742 1,396 2,100 4,152 5,339	268, 968 234, 367 235, 876 197, 563 22, 325 30, 702 10, 767 6, 102	83, 946 91, 142 73, 665 68, 476 4, 235 13, 778 6, 046 8, 888	15, 594 14, 219 14, 401 13, 296 73 268 1, 120 655	47, 927 44, 811 43, 577 42, 058 1, 444 1, 824 2, 906 929	285, 791 248, 839 253, 517 201, 126 15, 961 41, 395 16, 313 6, 318	14, 378 14, 606 13, 526 14, 212 131 36 721 358	197, 159 169, 370 167, 004 134, 280 9, 637 23, 465 20, 518 11, 625	135, 270 116, 253 98, 746 89, 757 16, 533 18, 767 19, 991 7, 729	50, 486 44, 507 43, 891 39, 798 932 711 5, 663 3, 998	20 21 22 23 24 25 26 27
812, 135 732, 234 351, 481 526, 489 230 460, 385 205, 515	451, 512 329, 034 81, 024 85, 070 3, 033 1, 396 367, 455 242, 568	225, 988 122, 216 11, 840 6, 220 34, 658 13, 266 179, 490 102, 730	19, 786 13, 303 5, 961 161 1, 276 2, 039 12, 549 11, 103	559, 602 331, 070 24, 717 27, 291 13, 457 5, 832 521, 428 297, 947	167, 924 77, 619 14, 284 6, 529 44, 507 11, 431 109, 133 59, 659	109, 794 49, 918 7, 614 2, 106 8, 642 2, 735 93, 538 45, 077	339, 282 312, 095 77, 380 52, 890 2, 854 3, 851 259, 048 255, 354	362, 536 310, 411 12, 081 85, 561 7, 591 897 342, 864 223, 953	77, 177 53, 068 1, 709 823 11, 614 13, 170 63, 854 39, 075	477, 823 282, 640 19, 472 3, 199 65, 123 55, 055 393, 228 224, 386	94, 822 100, 399 46, 930 73, 491 102 3, 191 47, 790 23, 717	40, 085 31, 141 1, 368 515 3, 704 882 35, 013 29, 744	356, 998 300, 875 170, 104 191, 017 1, 508 371 185, 386 109, 487	1, 088, 192 649, 024 49, 638 138, 647 39, 357 29, 889 999, 197 480, 488	277, 933 172, 206 6, 467 3, 709 4, 918 25, 829 266, 548 142, 668	28 29 30 31 32 33 34 35
1, 618 26, 420 36, 426	1, 906 3, 280 28, 040 63, 275	889 7, 337 30, 297 46, 865	772 1, 207 713	2, 158 295 11, 642 8, 551	11, 901 4, 087 46, 834 57, 755	883 929 47,822 59,748	1,776 1,436 22,589 21,990	516 278 20, 848 26, 700	424 161 7,730 10,986	3, 741 1, 936 6, 335 6, 221	328 9 9, 429 11, 363	324 269 5, 101 5, 452	276 155 10, 211 18, 274	1, 634 73, 262 20, 345 22, 808	1, 692 578 6, 529 7, 558	36 37 38 39
314 426 828 462 488 352 8 10	433 515 824 535 523 402 28 17 35	1,768 1,351 1,340 286 362 355 50 26 43	31 18 21 8 2 5 5 5 2 2	494 529 851 168 113 73 7 3	579 438 645 140 124 98 4 2 6	639 774 817 178 125 153 16 6 17	509 602 973 373 342 264 4 13	538 743 867 182 216 133 10 11	125 106 127 19 23 16 1 2	229 122 174 92 60 58 4 3 13	153 209 204 255 250 224 4 6	135 108 134 11 19 14	462 461 712 282 276 303 13 4 26	720 770 1, 204 265 257 237 27 28 28	287 304 430 59 53 45 15 7 23	40 41 42 43 44 45 46 47 48
448 355 198 47 33 44 401 322 154	849 861 613 60 43 56 789 818	563 460 469 155 111 117 408 349 352	6 5 6 3 1 4 3 4 2	128 67 73 50 10 23 78 57	255 164 155 97 40 35 158 124 120	485 518 381 77 71 90 408 447 291	683 735 467 39 50 43 644 685 424	568 449 461 112 71 170 450 378 291	33 31 34 12 12 10 21 19 24	69 34 41 43 20 26 26 14 15	354 378 250 22 15 18 332 363 232	34 39 30 9 9 8 25 30 22	625 453 428 64 43 73 561 410 355	461 479 958 182 144 160 279 335 198	72 58 39 26 14 15 46 44	49 50 51 52 53 54 55 56 57
153, 839 197, 818 409, 443 689, 986 539, 547 627, 642 101, 760 97, 917 48, 090	155, 469 170, 587 278, 336 441, 333 360, 632 271, 338 63, 890 30, 480 69, 559	207, 566 144, 785 143, 759 80, 059 60, 600 42, 340 9, 212 9, 627 10, 436	12,639 8,178 11,552 2,646 4,874 1,215 8,159 3,461 3,000	245, 982 231, 206 318, 966 253, 201 131, 685 63, 568 35, 211 4, 340 50, 140	111, 436 106, 922 134, 664 80, 781 49, 745 32, 299 3, 677 282 1, 696	124,731 95,843 118,307 50,165 28,044 44,076 3,826 2,760 4,745	139, 775 166, 520 265, 543 299, 770 199, 706 177, 161 1, 525 4, 093 11, 784	109, 563 154, 724 176, 742 233, 613 193, 512 79, 448 35, 794 3, 892 11, 508	63, 665 40, 955 41, 655 24, 405 13, 546 8, 724 15 4, 320 883	138, 861 87, 374 100, 301 335, 704 197, 664 67, 116 6, 365 23, 720 20, 815	54, 607 73, 762 83, 536 174, 077 143, 875 120, 318 2, 334 1, 985 2, 120	43, 963 34, 194 38, 202 6, 058 6, 996 4, 530	146, 359 150, 028 227, 739 209, 663 188, 260 248, 353 4, 206 15, 032 75, 600	123, 231 150, 640 313, 197 803, 936 358, 003 276, 024 130, 764 81, 852 248, 182	184, 682 154, 473 157, 820 77, 476 41, 623 40, 623 29, 537 8, 328 10, 904	58 59 60 61 62 63 64 65
250, 132 184, 603 122, 804 35, 079 34, 099 214, 311 148, 524 88, 705	300, 685 277, 415 238, 126 13, 897 12, 250 17, 262 286, 788 265, 165 220, 864	48, 261 46, 644 35, 690 11, 411 14, 957 9, 862 36, 850 31, 687 25, 828	2,067 640 1,362 486 160 522 1,581 480 840	107, 863 39, 772 29, 105 61, 686 8, 960 9, 195 46, 177 30, 812 19, 910	89, 836 27, 687 24, 044 59, 457 6, 118 5, 821 30, 379 21, 569 18, 223	52,343 60,129 51,127 6,361 4,904 11,706 45,982 55,225 39,421	191, 545 199, 569 101, 402 10, 228 16, 731 13, 791 181, 317 182, 838 87, 611	88, 876 76, 403 66, 595 22, 397 25, 511 24, 758 66, 479 50, 892 41, 837	12, 840 19, 613 21, 748 1, 514 3, 797 2, 518 11, 326 15, 816 19, 230	54, 896 26, 850 51, 630 38, 831 16, 658 34, 975 16, 065 10, 192 16, 655	159, 352 140, 988 94, 346 8, 420 3, 773 5, 646 150, 932 137, 215 88, 700	9, 867 10, 278 6, 497 3, 410 3, 526 1, 365 6, 457 6, 752 5, 132	204, 416 135, 354 117, 570 26, 695 17, 373 36, 601 177, 721 117, 981 80, 969	187, 510 270, 852 155, 823 105, 158 103, 688 96, 140 82, 352 167, 164 59, 683	44, 945 20, 425 14, 302 23, 056 5, 338 5, 595 21, 889 15, 087 8, 707	67 68 69 70 71 72 73 74 75
49, 432 55, 872 132, 994 90, 998 1, 865 1, 573	59, 669 70, 846 150, 402 136, 442 10, 300 5, 524	43, 083 37, 232 13, 467 16, 560 2, 140 1, 611	1, 410 1, 957 259 544 871 210	20, 882 19, 664 16, 768 13, 053 1, 205 370	22, 939 18, 454 11, 397 9, 219 427 113	27, 863 33, 095 11, 661 8, 530 1, 369 064	51,777 52,088 92,163 58,632 641 1,347	20, 591 21, 442 14, 159 14, 785 1, 752 2, 607	8, 968 7, 675 2, 474 1, 983 11 340	17, 884 15, 438 19, 063 18, 090 82 1, 910	31, 743 38, 917 110, 055 77, 748 1, 900 1, 380	9, 559 8, 447 1, 432 1, 805	39, 039 45, 687 47, 409 37, 729 2, 183 2, 687	29, 182 29, 780 34, 009 23, 035 5, 414 5, 095	23, 266 26, 697 9, 185 6, 253 4, 729 1, 474	76 77 78 79 80 81
82, 533 58, 729 3, 473 2, 794 79, 060 55, 935	151, 001 149, 362 4, 598 3, 585 146, 403 145, 777	18, 949 15, 677 3, 267 2, 624 15, 682 13, 053	355 166 210 30 145 136	12, 137 6, 436 4, 356 1, 606 7, 781 4, 830	13, 353 10, 022 3, 260 1, 315 10, 093 8, 707	26, 125 26, 453 2, 557 1, 951 23, 568 24, 502	91, 295 85, 496 2, 369 3, 300 88, 926 82, 196	37, 163 29, 642 4, 090 1, 607 33, 073 28, 035	2, 948 3, 298 392 971 2, 556 2, 327	6, 548 6, 620 4, 623 5, 080 1, 925 1, 540	109, 819 83, 081 4, 626 2, 101 105, 193 80, 980	2,535 3,960 463 717 2,072 3,243	78, 373 48, 177 4, 503 3, 246 73, 870 44, 931	30, 141 31, 847 7, 960 5, 145 22, 181 26, 702	6,711 5,374 1,965 1,370 4,746 4,004	82 83 84 85 86 87

² "White" includes Mexicans and "Colored" includes Negroes, Indians, Chinese, Japanese, and all other nonwhite races.

COUNTY TABLE I.—FARMS AND FARM ACREAGE, 1930, 1925, AND 1920, AND CROP LAND HARVESTED, 1929 AND 1924, BY COLOR AND BY TENURE OF FARM OPERATOR—Continued

	ITEM	ODOI	Rio	Routt	Saguache	San	San Miguel i	Sedg- wick	Summit	Teller	Washing-	Weld	Yuma
	(See definitions in Introduction) FARMS AND FARM OPERATORS		Grande			Juan 1	MIRRIA.	WIUA					
1 2 3	Farms 1930 1 1925 1 1920 1	number number number	730 535 603	928 834 926	557 346 432		263 366 334	560 632 487	61 69 72	238 186 250	1, 753 1, 984 2, 057	5, 457 5, 610 5, 765	2, 113 2, 303 2, 179
4 5 6	Farm operators, by color: White 5 1930 1920 1920 1930 1930 1930 1930 1930 1930 1930 193	number	729 603 1	927 924 1 2	557 432		262 334 1	545 474 15 13	61 72	237 250 1	1, 746 2, 047 7 10	5, 345 5, 633 112 132	2, 112 2, 179 1
7	FARM ACREAGE AND LAND ARE	number											
8 9	Approximate land area 1930 1930 1930 1930 1930 1930 1930 1930	acres per cent	574, 720 35. 2	1, 477, 760 35. 7	2,005,120 22.7	289, 920	832, 640 20. 5	339, 840 90. 5	415, 360 7. 8	350, 080 38. 3	1, 613, 440 76. 7	2, 574, 080 76. 8	1, 514, 880 89. 0
10 11 12 13 14 15	Of white operators *1930 1920 Of colored operators *1930	acres acres acres	202, 094 162, 772 199, 231 201, 944 199, 231 150	527, 847 379, 494 360, 787 527, 787 360, 387 60 400	454,726		171, 070 178, 645 128, 492 169, 240 128, 492 1, 830	307, 410 268, 587 234, 537 305, 067 232, 537 2, 343 2, 000	32, 231 27, 523 26, 155 32, 231 26, 155	134, 249 111, 485 122, 631 134, 189 122, 631 60	1, 237, 648 1, 122, 859 1, 088, 706 1, 236, 288 1, 084, 908 1, 360 3, 798	1, 977, 783 1, 495, 456 1, 756, 973 1, 964, 518 1, 739, 081 13, 265 17, 892	1, 348, 084 1, 252, 489 1, 203, 781 1, 347, 664 1, 203, 781 420
17 18 19	Average size of farm		276. 8 304. 2 330. 4	568. 8 455. 0 389. 6	816. 4 1, 170. 2 1, 009. 3		650, 5 488, 1 384, 7	548. 9 425. 0 481. 6	528. 4 398. 9 363. 3	564. 1 599. 4 490. 5	706. 0 566. 0 529. 3	362. 4 266. 6 304. 8	638. 0 543, 9 552. 4
20 21 22 23 24 25 26 27	Farm land, according to use: Crop land, total	0.0700	104, 388 87, 321 95, 974 81, 697 1, 875 909 6, 539 4, 715	91, 889 91, 301 80, 276 77, 858 1, 799 4, 000 9, 814 9, 443	109, 208 102, 187 100, 443 94, 677 3, 499 3, 100 5, 286 4, 404		793 1, 151	176, 546 131, 231 147, 367 123, 173 8, 801 5, 525 20, 378 2, 533	9, 919 8, 042 8, 604 7, 886 25 126 1, 290 30	13, 629 13, 587 11, 594 10, 497 558 1, 255 1, 477 1, 835	562, 034 509, 056 376, 171 437, 563 138, 955 50, 575 46, 908 20, 918	926, 045 754, 272 744, 533 614, 325 83, 447 78, 924 98, 065 61, 023	577, 533 518, 893 471, 617 459, 486 66, 240 45, 156 39, 676 14, 251
28 29 30 31 32 33 34 35	Pasture land, total	acres acres acres acres acres	87, 490 67, 732 17, 397 5, 696 5, 148 4, 562 64, 945 57, 474	420, 757 272, 040 13, 662 7, 186 23, 171 17, 990 383, 924 246, 864	331, 059 225, 638 8, 365 13, 912 13, 228 7, 583 309, 466 204, 143		144,218	123, 304 99, 565 29, 014 47, 490 430 325 93, 260 51, 750	20, 945 19, 254 1, 686 30 3, 368 4, 263 15, 891 14, 961	113, 189 95, 391 4, 543 2, 753 58, 117 40, 313 50, 529 52, 325	653, 001 589, 655 282, 273 343, 892 3, 219 474 367, 509 245, 289	964, 516 575, 062 322, 115 330, 470 6, 693 9, 443 635, 708 235, 149	786, 289 702, 868 127, 747 289, 989 2, 952 5, 653 605, 590 457, 226
36 37 38 39	Woodland not pastured	acres acres acres	661 62 9, 555 7, 657	3, 432 3, 416 11, 769 12, 737	1, 591 18, 605 12, 868 58, 473		3, 960 1, 892 6, 748 2, 630	7, 560 37, 791	705 662 227	3,008 485 4,423 2,022	4, 595 315 18, 018 23, 833	1, 752 5, 247 85, 470 160, 875	8, 562 7, 444 25, 700 23, 284
40 41 42 43 44 45 46 47 48	Part owners 1930 1925 1925 1920 Managers 1930 1925 1925 1930 1930 1925 1925 1925 1930 1930 1930 1935 1935 1935 1935 1935 1935 1935 1935	number_ number_ number_ number_ number_	354 285 346 83 58 55 10 6	490 480 693 150 131 75 20 31 26	278 186 222 79 58 80 32 4 15		147 298 253 57 41 37 2 1	131 223 191 146 96 125 1 8	41 59 61 10 1 4	147 114 172 33 41 14 7	395 654 1,029 628 721 645 10 7	1, 668 2, 153 2, 995 920 573 683 32 61 46	626 783 968 628 663 724 21 17
49 50 51 52 53 54 55 56	1920	number_ number_ number_ number_	283 186 192 55 38 38 228 148 154	268 192 132 94 52 36 174 140	168 98 115 56 19 20 112 79		57 26 35 21 7 12 36 19 23	282 305 168 17 8 3 265 297 165	8 10 5 3 5 1 3 5 4	51 30 60 20 15 28 31 15 32	720 602 374 29 27 28 691 575	2, 887 2, 823 2, 041 178 169 242 2, 659 2, 654 1, 799	838 840 464 50 32 37 788 808 427
58 59 60 61 62 63 64 65 66	All land in farms, by tenure: Full owners	acres acres acres acres acres acres acres acres acres acres	94, 420 84, 489 94, 401 37, 261 28, 718 44, 286 10, 707 7, 510 14, 175	172, 265 168, 504 234, 672 179, 364 107, 852 55, 977 23, 449 47, 807 22, 008	119, 519 116, 453 90, 685 104, 744 108, 486 126, 542 162, 140 135, 560 167, 908		87, 535 83, 969 50, 901	41, 936 85, 688 85, 725 154, 294 53, 128 81, 746 38, 234 2, 300	17, 771 23, 620 21, 595 7, 334 143 3, 532 2, 400	57, 312 49, 302 59, 950 53, 737 31, 683 20, 935 4, 770 8, 900 14, 248	178, 072 282, 459 422, 020 648, 932 552, 524 463, 854 7, 795 14, 730 27, 595	339, 774 464, 332 679, 147 888, 563 374, 104 564, 307 72, 628 74, 874 81, 995	298, 373 338, 094 466, 352 580, 970 517, 227 500, 070 36, 428 15, 847 19, 978
67 68 69 70 71 72 73 74 75	1920 Cash tenants	acres acres acres acres	59, 716 42, 055 46, 369 13, 976 8, 388 8, 901 45, 740 33, 667 37, 408	152, 769 55, 331 48, 130 82, 727 9, 282 10, 752 70, 042 40, 049 37, 378	68, 323 44, 404 50, 891 19, 744 6, 905 17, 609 48, 579 37, 499 38, 282		21, 414 8, 897 13, 004 8, 299 3, 412 5, 944 13, 115 5, 485 7, 060	111, 164 91, 537 64, 766 7, 558 3, 325 1, 025 103, 606 88, 212 63, 741	3, 594 3, 903 2, 017 920 2, 615 120 2, 674 1, 288 1, 897	18, 430 21, 600 27, 498 6, 840 6, 180 17, 188 11, 590 15, 420 10, 310	402, 849 273, 146 175, 237 29, 235 14, 111 18, 042 373, 614 259, 035 157, 195	676, 818 582, 146 431, 524 49, 560 58, 111 627, 258 523, 931 366, 413	432, 313 381, 321 217, 381 33, 585 23, 822 23, 353 398, 727 357, 499 194, 028
76 77 78 79 80 81	Crop land harvested, by tenure: 1929	acres	41, 334 41, 538 21, 236 14, 863 2, 977 2, 452	29, 969 35, 888 19, 789 17, 136 2, 801 6, 264	30, 589 44, 393 21, 776 22, 729 20, 841 9, 528		5,375	19, 589 34, 949 63, 208 29, 807 3, 223	4, 912 6, 911 1, 620 1, 172	5, 882 5, 757 2, 704 2, 419 329 240	3, 312	155, 386 202, 903 237, 194 101, 060 6, 246 11, 188	99, 348 114, 974 186, 121 177, 564 4, 556 8, 3.8
82 83 84 85 86 87	Tenants 1929 1924 1924 1924 1924 1924 1924 1929 1924 1929 1924 1924	acres acres acres acres acres acres	30, 427 22, 844 4, 671 3, 002 25, 756 19, 842	27, 717 18, 570 9, 137 2, 344 18, 580 16, 228	27, 237 18, 027 5, 167 2, 137 22, 070 15, 890	31-13-01	2, 520 2, 258 552 855 1, 968 1, 403	64, 572 55, 194 2, 959 1, 392 61, 613 53, 802	975 335 685 565	2, 679 2, 081 880 601 1, 799 1, 480	2, 568 128, 655 123, 127	345, 707 299, 174 11, 124 9, 857 334, 583 289, 317	2, 672 175, 870

1 Statistics for 2 farms included with data for La Plata in 1930, to avoid disclosure of individual operations. No farms reported for 1925 or 1920.

2 Part of Dolores annexed in 1925.

3 "White" includes Mexicans and "Colored" includes Negroes, Indians, Chinese, Japanese, and all other nonwhite races.

COUNTY TABLE II.—FARMS AND FARM ACREAGE, 1930, 1925, AND 1920, AND CROP LAND HARVESTED, 1929 AND 1924, BY SIZE OF FARM

	ITEM (See definitions in Introduction)	THE STATE	Adams	Alamosa	Arapahoe	Archu- leta	Baca	Bent	Boulder	Chaffee	Chey- enne
	FARMS AND FARM ACREAGE, BY SIZE Farms, by size:							2.1			,
1 2	Under 3 acres1930number_ 1925number_	1, 032 399	45	7	54	3	10	2	58	2	2
3 4	1920number 1920number 3 to 9 acres	410 3, 612	8 5 245	1 24	14 28 274	6	1 17	2 1 12	29 36		
5 6	3 to 9 acres 1920 number 1930 number 1930 number 1925 number 1925 number 1920	3, 202 2, 288	265 134	1 1	299 179		2	21 4	254 262 198	30 5 30	
7	10 to 19 acres	2, 808	221	5	187	5	3	12	138	21	°
8 9 10	1925num_ber 1920num_ber 20 to 49 acres1930num_ber	2, 565 2, 234 4, 728	246 173 230	2	143 110	2 2	4	13 8	143 132	7 19	1
11 12	1925num ber 1920num ber	4, 480 4, 449	230 220 200	17 5 9	99 117 116	19 7 13	20 16	38 30	161 160	26 16	1
13 14	50 to 99 acres1930number	5, 990	196	36	73	37	6 36	27 97	145 250	30 32	2
15 16	1925number 1920number	5, 872 5, 913	195 202	21 13	66 68	21 35	22 17	99 93	288 272	25 40	3 5 7:
17 18	100 to 174 acres1930number_ 1925number_ 1920number_	10, 499 10, 750 12, 139	280 334 360	220 105 116	99 97 123	136 130 178	148 149	223 230	326 351	64 71	44 49 91
19 20	175 to 259 acres1930number	3, 952	91	38	43	41	111 55	217 71	337 111	105 43	
20 21	1925number 1920number	3, 859 4, 019	94 94	16 17	44 40	32 44	59 98	73 71	112 109	36 38	26 20 26
21 22 23 24	260 to 499 acres1930number 1925number 1920number	13, 100 15, 140 17, 592	306 275 370	116 81 85	193 194	80 76	684 878	216 270	115 99	58 55	253 309
	500 to 999 acres	8, 982	182	45	197 157	73 41	1, 041 531	434 113	129 37	39 19	356
25 26 27 28 29 30 31 32 33	1925number 1920number	8, 224 7, 482	164 162	42 38	136 104	37 37	418 412	122 144	27 41	21 18	188 168 128
28 29 30	1,000 to 4,999 acres	4,777 3,196	109 69	19 21	88 56	25 21	232 152	84 34	23 20	12 11	102 66
31 32	5,000 acres and over 1930num ber 1925num ber	3, 087 476 333	52 7 3	16 4 6	53 8 .8	32 2 3	155 14	53 14	19 	7	56 6
	All land in farms, by size of farm:	321	ĭ	5	7		9 16	. 6	2		6
24	Under 3 acres1930acres	1, 421	62	8	74	3	10	2	95	3	2
35 36 37 38	1925acres_ 1920acres_ 3 to 9 acres1930acres	581 666	14	2	23 45	7	. 1	3 2	45 60		
38 39	1925 acres 1920 acres	19, 264 16, 818 12, 243	1,406 1,470 775	123 4 8	1, 416 1, 532 932		90 12	62 91 19	1, 298 1, 315 1, 013	163 32	
40	10 to 19 acresacres	35, 674	2, 691	60	1, 637	60	39	150	1,719	141 280	12
41 42 43	1925acres 1920acres	31, 775 27, 911	2,996 2,133 7,000	22 10	1, 713 1, 294	28 36	45	166 89	1, 706 1, 615	88 213	14 15 35 35
44 45	20 to 49 acres 1930 acres 1925 acres 1920 acres 1920 acres	156, 685 148, 387 147, 114	7, 224 6, 644	598 170 294	3, 175 3, 581 3, 764	726 280 500	704 554 215	1, 324 1, 088 883	5, 286 5, 008	843 534 993	35 35
46	50 to 99 acres1930acres	457, 159	14, 243	2, 868	5, 270	2, 888	2,660	7, 343	4, 779 19, 269	2,304	225
47 48 49	1925acres. 1920acres. 100 to 174 acres1930acres.	440, 696 442, 875	14, 317 15, 034	1, 645 1, 035	4, 815 4, 646	1, 617 2, 704	1, 731 1, 283	7, 526 7, 232	22, 059 20, 733	1,830 3,014	370 565
50 51	1925acres 1920acres	1, 552, 893 1, 600, 391 1, 818, 972	40, 211 48, 494 52, 860	34, 421 16, 667 18, 385	14, 095 14, 213 18, 530	21, 170 20, 185 27, 760	22, 956 23, 056 17, 474	33, 576 34, 779	45, 977 49, 551	9, 701 10, 979	6, 702 7, 695
52	175 to 259 acres1930acres	859,006	19, 425	8, 589		8, 949	12, 150	33, 004 15, 941	47, 630 23, 664	16, 155 9, 449	14, 514 5, 808
53 54 55	1925acres 1920acres 260 to 499 acres1930acres	837, 950 882, 004	20, 307 20, 190	3, 659 3, 910	9, 338 9, 290 8, 418	7, 162 9, 518	12, 912 21, 390	16, 314 15, 844	24, 035 23, 618	7,935 8,659	4, 201 5, 754
56 57	200 to 499 acres 1935 acres 1925 acres 1920 acres 1920 acres	4, 772, 158 5, 418, 612 6, 182, 937	115, 097 97, 319 127, 902	40, 619 29, 869 30, 973	70, 998 70, 774 69, 184	29, 944	241, 877 304, 301	74, 800 92, 443	39, 294 33, 530	19, 887 18, 861	90, 086 109, 185
58 59	500 to 999 acres1930acres	6, 349, 340	1	32, 950	111, 294	26, 621 28, 398	357, 200 375, 727	145, 945 78, 595	44, 517 26, 906	13, 111	121, 219 135, 069
59 60 61	1925acres 1920acres 1,000 to 4,999 acres1930acres	5, 749, 095 5, 189, 387	128, 229 115, 526 112, 997	30, 473 26, 571 34, 890	97, 339 73, 628	28, 398 25, 373 25, 068 45, 721 35, 548	375, 727 293, 660 285, 676 381, 641 247, 745 261, 746 88, 722 68, 500 106, 250	86, 219 100, 753	18, 488 29, 322	12,621 13,919 11,133	120,067 91,142
62 63	1925 9cres	8, 380, 908 5, 474, 509 5, 565, 393	184, 857 131, 039 107, 518	31, 573	132, 776 102, 302 116, 023	45, 721 35, 548	381, 641 247, 745	161, 213 62, 442 97, 523	39, 805 29, 407 29, 515	11,133 18,772 17,366 11,988	174, 621 103, 105
64	5,000 acres and over 1920 acres 1930 acres 1925 acres 1925 acres 1925 acres 1920 acres	6, 291, 663 4, 448, 456	44, 340 26, 820	21, 139 70, 066 184, 595	109, 600 93, 288	53, 814 25, 583 50, 586	88, 722 88, 500	167, 932 308, 751	5, 600	11,988	186, 123 81, 880 83, 760
66	Jrop land harvested, by size of farm:	4, 192, 512	6, 054	134, 520	46, 541	, 550	106, 250	32, 676	18, 400		71, 033
67	Under 3 acres1929acres	612	32	1	24	1		1	45	2	:
69 70	3 to 9 acresacresacres	210 11, 973	899	19	5 841		8	$\frac{1}{32}$	23 706	83	
68 69 70 71 72 73 74	1924 acres 1926 acres 1926 acres 1926 acres 1926 acres 1924 acres	10, 231 23, 443 21, 395	734 1, 761	13 11	950 971	32	8 5	39 110	739 975	16 144	
73 74	20 to 49 acres 1924 acres 20 to 49 acres 1924 acres 192	94, 086 95, 852	1, 894 4, 538 4, 620	276 56	1, 220 2, 190 2, 511	8 155 48	444 412	79 916 715	958 3, 027 3, 206	67 326 273	5 35 35
75	50 to 99 acres1929acres	270, 590	9, 225	1,056	3, 197	712	936	5, 606	13, 347	1,027	
75 76 77 78 79 80	1924 acres 1929 acres 1924 acres 1924 acres 1924 acres 1924 acres	281, 740 757, 209 789, 553	9, 591 24, 619 20, 477	827 14, 274 8, 230	3, 472 8, 078	322 3, 464	901 8, 700 9, 078	5, 484 22, 304	15, 549 27, 383	647 3, 639	134 228 2, 989
79 80		394, 061 383, 270	12, 143 11, 226	3, 534	7, 863 4, 944 5, 449	3, 362 2, 340 1, 471	9, 073 4, 851 4, 766	21, 420 9, 624 0, 272	32, 026 12, 145	3, 587 3, 815 2, 740	2,989 3,545 2,434 2,117
81 82	175 to 259 acres. 1924 acres. 1924 acres. 1924 acres. 1929 acres. 1929 acres. 1929 acres. 1929 acres.	1, 759, 775 1, 852, 527	53, 037 42, 843	15, 002 12, 729	5, 449 35, 083 28, 687	5, 538 4, 433	82, 067 89, 701	9,272 24,425 17,550	13, 260 17, 082 13, 817	2,740 5,608 5,257	2,117 34,645 41,805
83 84	500 to 999 acres1929	1, 807, 856	50, 692	10, 244	52.317	3, 760	101, 082	12, 184	5, 922	1, 437	
85 86	1924 acres 1929 acres 1929 acres 1929 acres 1929 acres 1924 acres	1, 492, 170 1, 444, 715 838, 326	36, 899 58, 827 26, 944	9, 934 8, 670 8, 734	35, 534 42, 378 16, 148	4, 610 4, 314 3, 427	68, 205 74, 254 31, 085	8,747 11,481 1,939	3,783 3,899 3,102	3, 634 2, 863 2, 316	45,866 41,455 40,011
87 88	1924	186, 078 183, 163	5, 145 765	6, 378 12, 095	4, 344 5, 061	1, 100 1, 251	4, 445 1, 042	1, 809 1, 700	100	2, 510	26, 667 2, 195 1, 890

COUNTY TABLE II.—FARMS AND FARM ACREAGE, 1930, 1925, AND 1920,

	ITEM (See definitions in Introduction)	Clear Creek	Conejos	Costilla	Crowley	Custer	Delta	Denver	Dolores	Douglas	Eagle
	FARMS AND FARM ACREAGE, BY SIZE Farms, by size:										
1	Under 3 acres1930num			1	9	6	38	104	5	1	
2	1925num 1920num	າດຕໍ່ 1			1 2		9	54 88			
5	3 to 9 acres	per 3	100	70	29 20 17	4	120 77	115 193	2	7	4
6	1920num		- 9	14	17	3	87	83		2	4
7	10 to 19 acres1930nam	ber 2		84	15	8 2	177	15	 	4	5
8	1925num 1920num			24 26	17 27	2	159 165	23		3	6 4
10	20 to 49 acres	per 1	249	186 68	57 80	5 3	478 494	6		11	7
11 12	1920num	per 2	134	100	86	4	504	17		9 7	10
13	50 to 99 acres1930num	per 3	278	100	117	12	381	6	8	16	27
14 15	1925num 1920num	oer 2	124 149	72 114	150 123	14	390 400	8 16	3 2	13 16	32 30
16 17	100 to 174 acres	oer 7	362 174	84 59	152 131	72 69	300 302	5 2	44	48 48 56	119
18	1920num	per 4	220	75	125	68	327	9	41 45	56 56	104 115
19	175 to 259 acres1930num	oer. 4	108	56	42	34	103	3	15	24	33
20 21 22	1925num 1920num	per 2	77 96	33 42	38 27	30 25	84 105	5	20 11	24 28 28 109	48 30
22 23	260 to 499 acres	per 7	141	38	94 90	120 103	99 87	3	80 99	109 107	48 30 79 88 76
23 24	1920numl	per 9		44	230	131	84	2	121	121	76
25	500 to 999 acres1930numl	oer 2		14	62	96	37		34	128	71
26 27	1925num 1920num	nar (9	35	12 16	63 68	107 85	31 23		10 6	114 137	45 25 26 11
28 29 30	1,000 to 4,999 acres	per 3	22 21	11 8	34 28	45 34	10		6	84	26
30 31	5,000 acres and over1920numl	ner í 4	18 2	8	33 15	30	2		ī	75 90	7
32 33	1925num	oer	_] 3	9	4	5	1		1	6 3	1
30	All land in farms, by size of farm:	зег	- 8	6	5	2	1			. 4	
34	Under 3 acresac	res 2	84	1	11	6	65	146	5	1	
35 36	1925ac	res	- 2		1 3		12 16	78 117			
37 38	3 to 9 acres 1930 ac	res i 17	552	429	146	21	696	537	9	42	29
39	1925ac 1920sc	res	93	76 87	108 82	17	475 518	847 407		3	54 20
40	10 to 19 acres1930ac	res 22	1,131	1, 164	188	106	2, 580	191		44	70
41 42	1925ac 1920ac	res 10		316 352	202 329	20	2,067 2,168	267 285		39 12	74 50
43 44	20 to 49 acres1930ac 1925ac	rest 20	8, 139	6.048	2,068	160	15,482	157		355	225
45	1920ac	res. 40		2, 209 3, 235	2, 851 3, 075	121 159	16,323 16,572	582 425		352 246	196 344
46	50 to 99 acresac	res 222	20, 186	7, 139	8,769	1,061	28, 384	426	603	1, 267	2, 137
47 48 49	1925ac	res 126	9, 363 10, 972	5, 129 8, 070	11, 219 9, 310	1, 111 380	28, 204 29, 078	601 1, 167	240 160	990 1,174	2, 137 2, 509 2, 396
49 50	100 to 174 acres 1930 ac	res 1.039	53, 233 25, 716	11, 366	20, 993	11,031	41,304	687	6, 744	7, 267	17, 928
51	1920ac	168. 569	31, 962	7, 820 10, 024	18, 438 17, 543	10, 502 10, 605	42,085 44,882	220 1, 151	6, 490 7, 058	7, 357 8, 272	15, 576 17, 458
52	175 to 259 acresac	res 974	23,341	12, 356	8,961	7, 545	21,627	645	3, 239	5, 642	6,929
53 54	1925aci	res{ 459	16,351 20,201	7,068 9,018	8, 961 8, 164 5, 7 45	6, 646 5, 535	17, 953 22, 381	1, 210	4, 360 2, 735	6, 102 5, 882	10, 238 6, 425
55 56	260 to 499 acres	es 2.654	49, 518	13, 214	32, 410	44, 162	34,752	1,000	28, 501	41, 224	27, 570
57	1920ac	es. 620 es. 3, 208	28,702 43,028	11,006 14,931	30, 813 76, 478	37, 449 46, 482	30, 191 28, 613	1, 135 735	33, 846 42, 642	40, 447 45, 345	30, 249 26, 939
58	500 to 999 acres1930ac	es. 1, 545	38, 559	9, 272	46, 516	65, 727	24, 984		23, 664	88, 760	48, 727
59 60	1025 00	or l'ron	1 33 874	9,096 10,387	46, 516 44, 324 47, 500	72, 520 56, 267	21, 229 15, 380		6, 857 4, 000	80, 031 95, 977	48, 727 30, 259 15, 962 48, 108
61 62	1,000 to 4,999 acres 1920 acr 1,000 to 4,999 acres 1930 acr 1925 acr 1920 acr	res. 1,323 res. 7,959 res. 8,812	40, 458 31, 698	22, 841 16, 121	66, 673	94, 070 57, 551	13,091 4,811		8,690	144, 655 139, 977	48, 108
63 64	5.000 agree and over	9, 456	83, 257	20, 150	59, 300	49, 515	2,160		1, 296	166.330 l	16, 107 11, 280 18, 893 6, 243
65 66	5,000 acres and over 1920 80 1930 80 1925 80 1920 80 1920 80 1920 80	:es	17, 351 52, 820	265, 697 552, 873	59, 300 141, 378 25, 320 43, 900	36, 280 34, 360	5,000 10,000			58, 026 40, 502 38, 784	6, 243
60	Orop land harvested, by size of farm:	es	62, 915	358, 156	43,900	28, 400	8,000			38, 784	
67	Under 3 acres1929acr	es_	15		4	1	48	103			
68 69	1924		.]				9	47			8
70 71	1924 801 10 to 19 acres 1929 801	'AQ .	366 64	299 46	85 60	14	438 330	510		16 2	
72			322	805 213	121 104	54 12	1,608 1,399	126 151		20 16	17 48
73 74	20 to 49 acresaci 1929aci 1924aci	65_ 4	4, 265	3, 682 1, 200	1, 513 2, 084	44 30	9,010 9,978	118 298		192 186	34 17 48 76 90
75	50 to 99 acres 1929 acr	-AS 70	ls: 1	3, 649		281	·	259	137	473	
76 77	1924 act 100 to 174 acres 1929 act		11, 671 4, 972	2,478	6, 724 8, 156	195	13, 914 14, 373	376	45	484	837 875
78	1924 acr 1924 acr 175 to 259 acres 1929 acr		22, 486 11, 041	5, 511 4, 061	13, 200 10, 567	2,134 1,836	14,008 14,528	420 178	1, 101 1, 119	2, 175 2, 118 1, 817	5, 929 4, 829
79 80	170 to 209 acres1929acr	es 120	11, 476 8, 495	6, 290 3, 213	4,680 4,469	1,691 1,578	7,844 5,001	320 925	591 725	1,704	2, 429 3, 704
81 82	260 to 409 acres	es_ 127	21, 210 12, 005	6, 179 4, 617	9, 591 5, 022	7,002 6,378	8,479 7,982	120 580	3, 137 3, 272	10, 870 10, 003	5, 681 6, 746
ł	500 to 999 acres		1 1	- 1			ł		2, 859	17, 308	7, 327
83 84 85	1,000 to 4,999 acres 1929 acr		8, 733 9, 762	2, 052 2, 227 1, 846	8, 425 3, 429	7, 048 8, 951	3, 219 3, 520		380	13, 048	6, 603
86			9, 208 10, 114	1. 216	4.052 1	5, 462 5, 833	1,536 440		1,485 145	13, 561 12, 103	5, 858 3, 354
87 88	5,000 acres and over 1929 acr 1924 acr	AS .	1 3 300 1	2, 966 13, 233	1, 514 731 140	1,478 1,082	114		80	5, 175 1, 618	1, 594 4, 004
	~~~~~~~~~~~~~~~~~~~~~~~~~~~~~~~~~~~~~~~		, ., ., .	14,400	170	., 004	OUT				-, -, -

¹ See footnote, 1, p. 250.

AND CROP LAND HARVESTED, 1929 AND 1924, BY SIZE OF FARM—Continued

Elbert	El Paso	Fremont	Garfield	Gilpin	Grand	Gunni- son	Hins- dale	Huer- fano	Jack- son	Jeffer- son	Kiowa	Kit Carson	Lake	La Plata:	Larimer	Las Animas	
6 3 3 3 5	51 57 14 33 41 32	59 27 32 456 394 298	12 6 5 47 35 20	1 1	4	1	1	3 18 2 8 14 10	3	64 32 24 570 621 312		10 1 14 5 6	5	15 2 4 20 8 8	33 33 21 162 180 131	7 1 4 56 37 48	1 2 3 4 5 6
5 6 7 17 16 12	32 29 22 62 46 49	166 145 139 148 140 135	63 49 45 125 115 124	3 4	2 16 9 3	1 2 8 4 11	1	11 12 11 45 63 45		369 404 292 214 245 219	1 2	8 6 6 10 6 14	1 1 2 1	20 16 12 115 89 64	136 119 118 182 196 222	48 56 44 120 112 122	7 8 9 10 11 12
18 20 17 107 154 189	67 56 54 132 178 227	67 47 59 97 69 90	136 129 121 245 233 268	4 5 3 7 7	2 2 4 24 39 81	12 6 10 87 106 121	2 3 2 8 12 23	63 81 64 139 224 270	1 15 14 29	143 147 127 137 191 166	3 4 4 61 76 77	13 15 6 140 148 210	9 7 11	195 154 170 310 308 396	296 304 319 443 438 497	125 111 110 224 249 365	13 14 15 16 17 18
76 73 96 435 527 532	81 120 97 455 564 652	33 31 39 94 117 121	99 89 107 170 174 163	2 3 3 13 15 17	6 18 19 48 86 95	39 43 47 93 110 115	2 2 15 12 11	61 87 72 187 278 283	4 9 18 27 32	60 59 60 125 120 128	21 24 16 236 329 350	57 78 58 670 736 738	3 2 2 5 6 8	114 112 107 215 187 216	168 154 137 194 199 247	106 79 96 434 642 950	19 20 21 22 23 24
347 290 258 208 168 170 19 24 22	371 322 270 154 150 138 25 17	92 112 67 49 36 30 .9 4	83 68 55 34 28 22 1 2	4 8 3 4 5 3	81 69 47 52 31 18 5	78 66 61 51 22 8 2	12 8 3 2 1 1	126 138 127 108 80 64 9 8	49 45 43 109 53 63 7 10	84 91 70 49 39 45 2 2	164 181 143 88 72 69 6 4	514 391 326 191 113 92 3 2 4	15 8 6 4 2 2	109 66 68 46 29 23 2 2	96 94 108 104 82 101 24 17	331 470 372 239 163 150 68 23	25 26 27 28 29 30 31 32 33
7 	68 73 20 161 200 166	90 48 62 2, 256 1, 968 1, 537	17 8 9 260 191 106	777	26	3	2 4	4 21 4 44 74 46	3 5	101 53 44 3, 012 3, 192 1, 730		10 2 62 27 22	6 3	20 2 6 105 46 50	56 50 34 864 944 714	7 1 6 303 230 256	34 35 36 37 38 39
54 73 91 594 485 460	393 388 261 2, 104 1, 449 1, 596	2,073 1,833 1,700 4,547 4,300 3,904	825 629 608 4, 245 3, 908 4, 136	70 144	24 161 246 60	12 20 312 120 351	40	141 176 151 1, 538 2, 217 1, 615		4, 357 4, 677 3, 417 6, 154 7, 267 6, 531	15 76	106 78 64 305 211 470	10  30 87 47	261 227 174 4, 239 3, 392 2, 411	1,641 1,436 1,416 6,419 6,324 7,196	675 755 589 4, 004 3, 873 4, 238	40 41 42 43 44 45
1, 395 1, 572 1, 351 16, 680 23, 900 29, 535	4, 889 4, 233 4, 063 19, 334 26, 804 34, 787	4, 616 3, 283 3, 871 14, 074 10, 214 13, 408	10, 402 9, 360 8, 909 35, 563 34, 126 39, 356	293 380 210 1,111 1,047 1,047	140 120 336 3,649 5,939 12,738	971 496 827 13, 333 16, 118 18, 467	160 240 179 1, 165 1, 817 3, 544	4, 651 6, 016 4, 762 20, 936 34, 178 41, 787	2, 349 2, 148 4, 559	10, 773 10, 994 9, 385 19, 024 27, 670 24, 050	225 273 309 9,610 11,686 12,150	940 1, 169 462 21, 587 23, 055 33, 051	1,340 1,056 1,631	15, 256 11, 944 13, 196 46, 408 46, 291 59, 623	22, 475 23, 093 23, 892 64, 759 63, 576 73, 689	9, 118 8, 106 8, 200 33, 360 37, 015 55, 920	46 47 48 49 50 51
17, 010 15, 990 21, 377 161, 565 196, 138 197, 103	17, 850 25, 938 20, 913 170, 170 207, 745 230, 103	7,029 6,719 8,361 33,262 40,409 40,810	21, 244 18, 890 22, 768 59, 705 60, 623 58, 272	480 720 690 4,843 5,291 5,735	1, 280 3, 967 4, 324 17, 996 33, 310 36, 055	8, 406 9, 290 10, 393 33, 505 38, 751 41, 696	406 406 5, 548 4, 075 3, 530	13, 157 18, 585 15, 658 67, 092 97, 794 97, 814	880 928 1,940 8,147 10,699 13,047	12, 854 12, 822 13, 308 44, 664 43, 520 45, 742	4,725 5,266 3,652 85,155 116,236 119,751	12, 447 17, 245 12, 779 252, 487 271, 885 266, 416	690 490 380 1, 975 2, 188 2, 835	24, 424 24, 174 23, 379 76, 283 65, 069 76, 372	36, 339 33, 173 29, 718 65, 703 70, 791 85, 328	22, 826 17, 358 20, 612 152, 890 218, 765 319, 784	52 53 54 55 56 57
243, 275 202, 601 177, 580 354, 351 309, 661 310, 445 171, 950 200, 537 273, 562	263, 588 222, 078 186, 803 270, 560 241, 807 243, 754 321, 994 179, 561 196, 547	62, 889 76, 673 46, 521 90, 970 68, 394 56, 729 144, 911 120, 736 52, 494	53, 484 43, 397 37, 119 61, 015 42, 178 40, 592 5, 031 10, 575	2, 460 5, 094 2, 200 5, 187 6, 479 4, 838	56, 665 49, 023 32, 449 88, 936 49, 635 26, 874 43, 405 7, 520 6, 660	53, 528 45, 543 39, 713 87, 634 34, 159 10, 109 18, 160	8, 442 5, 624 1, 940 2, 375 1, 280 1, 440	86, 726 91, 824 88, 683 217, 213 143, 786 101, 230 84, 349 50, 306 34, 604	33, 965 32, 605 32, 279 226, 488 97, 219 119, 833 49, 365 92, 775 62, 551	56, 525 61, 016 48, 047 83, 726 72, 721 73, 968 18, 500 15, 780 23, 700	117, 787 132, 156 102, 069 154, 067 110, 018 114, 552 90, 260 103, 000 78, 487	368, 300 272, 550 233, 737 287, 340 159, 373 146, 178 25, 520 12, 080 36, 668	9, 879 5, 435 3, 749 6, 748 4, 270 4, 220	74, 610 43, 828 44, 763 85, 451 50, 253 39, 882 32, 070 23, 558 45, 147	69, 143 66, 476 75, 717 211, 479 168, 144 208, 955 219, 426 138, 983 223, 874	232, 538 318, 299 253, 862 465, 909 283, 233 296, 940 1,006,293 290, 020 342, 442	58 59 60 61 62 63 64 65 66
9 9 29 49 391 273	15 12 70 68 165 197 1,193 676	52 23 1,667 1,418 1,521 1,394 2,948 2,977	5 3 160 135 538 408 2,280 2,422	7	13 17 113 131 41	93 75	20	30 34 83 68 694 967		57 23 1, 791 1, 841 2, 761 3, 148 3, 701 4, 235	38	18 8 40 65 112 155	5 20 30	8 1 40 19 105 141 1,973 1,827	43 22 583 558 1,137 1,037 4,053 4,467	193 108 309 354 1,812 1,640	67 68 69 70 71 72 73 74
755 752 7, 189 9, 150 7, 425 6, 746 54, 288 61, 032	2, 335 1, 770 7, 711 9, 836 6, 739 8, 710 52, 555 54, 510	2, 150 1, 591 2, 516 2, 028 1, 643 1, 381 3, 434 3, 390	4, 286 4, 928 12, 521 11, 386 7, 613 7, 082 16, 741 16, 273	52 157 153 253 110 77 400 429	39 51 988 1,698 267 954 3,986 8,022	177 166 3, 260 4, 141 3, 252 3, 836 12, 526 14, 021	60 260 418 95 90 992 1,060	1, 157 1, 781 3, 634 5, 640 2, 913 2, 859 8, 393 10, 612	340 338 280 445 2,369 4,224	5, 627 6, 281 8, 640 11, 396 4, 937 4, 518 10, 498 9, 018	125 145 2, 955 4, 431 1, 943 1, 733 27, 148 35, 103	478 738 9, 632 9, 622 5, 889 7, 376 104, 621 105, 932	298 239 80 125 930 1,050	6, 733 5, 304 14, 239 14, 432 6, 816 7, 345 13, 453 13, 520	15,722 16,844 40,039 45,908 21,867 19,999 25,962 28,825	3, 342 2, 558 7, 785 6, 518 4, 596 3, 524 24, 543 21, 898	75 76 77 78 79 80 81 82
62, 837 48, 148 59, 361 37, 073 7, 870 8, 486	60, 845 45, 170 33, 340 26, 414 7, 149 3, 191	2, 260 3, 778 4, 000 2, 568 1, 197 938	7, 575 9, 356 9, 274 8, 361 125 268	203 329 369 346	8, 477 8, 053 11, 902 7, 153 2, 885 514	13, 313 13, 031 13, 479 7, 994	1,785 1,140 410 140	7, 941 7, 437 12, 064 9, 404 1, 615 2, 093	7, 780 14, 238 70, 357 36, 587 8, 710 27, 145	9, 100 6, 665 4, 966 5, 341 2, 250 1, 385	30, 283 37, 576 26, 785 17, 500 1, 090 1, 470	135, 089 97, 398 85, 503 47, 992 7, 460 3, 010	2,509 1,294 1,320 1,305	8, 991 4, 699 4, 682 3, 074 60 278	13, 012 15, 008 20, 141 14, 310 5, 600 4, 404	27, 310 12, 954 19, 802 9, 196 6, 940 1, 743	83 84 85 86 87 88

COUNTY TABLE II.—FARMS AND FARM ACREAGE, 1930, 1925, AND 1920,

+	(See definitions in Introdu	etion)	Lincoln	Logan	Mesa	Mineral	Moffat	Monte- zuma	Montrose	Morgan	Otero	Ouray
Farm	FARMS AND FARM ACREAG s, by size:	E, BY SIZE			n 41							
U	Inder 3 acres	.1930number	4	11	51	1	9	46	16	11	28	
		1925number 1920number	1	$\frac{1}{2}$	17 26		6	2 14	14	1	6 9	
3	to 9 acres	.1930number 1925number	4 5	38 15	315 175	1	3 1	22 4	59 45	39 48	113 104	
		1925number_ 1920number_	5	11	199	2	1	6	45	29	106	
10	0 to 10 acres	1930number 1925number	3 2	16 11	460 319		3	7	67 66	22 32	100 93	
	2 1 12	1920number	1 5	7 23	354 710		5	6 78	66 265	19 42	94 212	
. 20	0 to 49 acres	1925number	6	21 18	623 630	i	ž 5	57 58	342 277	48 59	220 243	
		1920 number .	1 17	111	409	2	9	145	321	232	306	
50	0 to 99 acres	1925number	7	102	419	2 2	5	119 152	351 351	250 237	306 326	
10	00 to 174 acres	1920number 1930number	10 83	102 322	391 359	17	17 50	299	313	336	248	
		1925number 1920number	86 97	379 366	323 308	12 12	60 131	226 347	385 363	382 440	242 268	
11	75 to 259 acres	_1930number	40	155	104	4	32	109	110	142	77	
		1925number 1920number	63 44	195 182	98 115	$\begin{bmatrix} 1 \\ 2 \end{bmatrix}$	26 48	96 79	84 95	155 136	65 78	
20	60 to 199 acres	1930number_ 1925number_	443 543	639 778	130 135	13 3	283 313	175 161	103 104	396 474	90 179	
		1920number	683	739	122	· 6	583	197	99	565	227	
5	00 to 999 acres	1930number_ 1925number_	385 404	366 319	86 58	3 2	286 237	63 45	40 29	230 232	. 55 158	
	000 4 000	1920 number	356 224	352	39 36	5 8	180 94	33 31	33 21	180 116	105 55	
1	,000 to 4,999 acres	1925num ber	139	151 87	32	6	57	13 12	13 22	69 50	35 26	,
5	,000 acres and over	1920number _1930number	164 24	82 13	22 5	4	53 14	3	3	3	14	17
		1925number 1920number	24 23	8 13	1		2	1	3	2 4	11 4	
	and in farms, by size of farm:											
	Under 3 acres	1925acres	6	17 2	73 29	1	9 6	49	19 5	18	37 8	
	3 to 9 acres	1920acres	2 20	170	45 1, 874	6	13	27 107	28 343	189	17 608	
	Sty b Actos	1925acres_ 1920acres_	29 32	80 54	1, 027 1, 198	6	5 7	27 30	260 235	242 135	558 575	l .
	10 to 19 acres		35	209	5, 758		41	91	843	251	1, 267	
	4.	1925acres	. 23 15	130 84	3, 952 4, 366		15 32	52 65	871 848	376 238	1, 173 1, 243	
2	20 to 49 acres	_1930acres	183	802 734	21, 827 19, 839	40 40	186 65	2, 795	9, 399 11, 962	1, 467 1, 718	7, 366 7, 254	
		1925acres_ 1920acres_	225 40	673	19, 574	35	225	2, 069 2, 207	9, 657	2, 182	8, 003	
. 5	50 to 99 acres	_1930acres	1, 190	9, 227	29, 674 29, 356	179 160	717 395	11, 258 9, 208	23, 799 26, 513	19, 014 19, 467	22, 432 22, 633	1, 2,
		1925acres	490 780	7, 920 7, 805	27, 288	160	1, 350	11,602	26, 308 43, 281	18, 454 50, 785	23, 617 34, 854	2, 5,
1	100 to 174 acres	_1930acres 1925acres	13, 000 13, 288	48, 485 57, 123	49, 532 44, 925	2, 530 1, 858	9, 177 9, 293	44, 142 33, 434	54, 555	57, 499	34, 816	5,
-		1920acres	15, 336	55, 452	43, 520	1,882	20, 529	52, 306	51, 616	66, 374	38, 684	7,
1	175 to 259 acres	_1930acres 1925acres	8, 812 13, 760	33, 324 42, 728	22, 180 20, 855	883 185	7, 050 5, 744	23, 750 20, 982	23, 445 17, 552	31, 181 33, 918	16, 293 14, 339	3, 3,
9	260 to 499 acres	1920acres	10, 839 162, 554	39, 635 241, 921	25, 168 46, 188	434 4, 373	11, 105 102, 845	17, 552 62, 017	20, 367 35, 314	29, 684 143, 695	17, 178 32, 061	6, 14,
		1925acres 1920acres	198, 914 239, 525	287, 573 267, 607	48, 422 43, 285	1,000 1,940	107, 937 193, 734	55, 114 68, 162	34, 399 33, 377	171, 134 195, 688	60, 223 76, 895	11, 10,
5	500 to 909 acres	· ·	l "		61, 071	1	000 000	41, 575	27, 200	166, 698	38, 675	16,
	500 to 999 acres	1925 acres	280, 055 293, 925 255, 917	225, 589 243, 752	39, 592 25, 001	1,560 3,548	159, 689 121, 323	32, 671 21, 250	18, 741 21, 497	163, 848 123, 166	105, 664	15, 12,
1	,000 to 4,999 acres	_1930acres 1925acres	255, 917 382, 898 249, 037 312, 697 346, 964	258, 600 225, 589 243, 752 250, 772 150, 994 148, 285 117, 850	l 61.895	1, 759 1, 560 3, 548 15, 740 12, 350 9, 124	159, 689 121, 323 170, 479 92, 470 93, 110	55, 146 25, 677	38, 382 21, 918	123, 166 200, 837 109, 986	118, 015 88, 022 53, 119	16, 15, 12, 45, 32, 23, 14, 9,
·	,000 acres and over	1920acres	312, 697	148, 285	53, 665 37, 480 45, 026	9, 124	93, 110 151, 450	19, 502 44, 800	36, 474 29, 040	83, 427 18, 480	53, 119 196, 238	23, 14,
. 3	,000 acres and over	1925acres_ 1920acres_	200, 194	66, 241 94, 010	5, 300		151, 450 31, 384 20, 360	5, 400	17, 848	11,700 36,540	93, 841 45, 266	9,
Crop	land harvested, by size of farm:	1020nutes	372, 796	J-2, UIU	0, 000		مان وبالد			25,035		,
τ	Under 3 acres	.1929acres		5	47 22		6	6	5	3	11	
3	to 9 acres	_1929acres	4	60	1, 427 760	5	8 1	35 18	245 154		405 360	
. 1	0 to 19 acres	1924acres	9	45 124	4, 185		26	43 16	602 655		956 934	
2	10 to 19 acres	1924acres	37	58 462	2, 723 13, 584		74	1, 168	6,052	1,041	5, 460 6, 039	
		19248CFeS	119	386	12, 458	00	34	1, 116	8, 039 14, 281	13, 431	16, 264	
. 5	50 to 99 acres	1929 acres acres	571 250	5, 878 5, 257	15, 665 15, 763	66 75	256 101	4, 622 4, 402	14, 850	15, 431	10, 204 17, 462 20, 963	1.
1	00 to 174 acres	_1929acres	6, 478 6, 333	28, 717 35, 595	17, 921 15, 984 7, 003	311 302	1, 946 2, 135	14, 066 9, 882	14, 850 18, 954 22, 373 9, 117	33, 389 36, 492	19, 170	2,
1	75 to 259 acres	_1929acres	3, 395	19,503 26,519	7, 003 6, 142 7, 812	25 44	1, 095 1, 343	6, 937 5, 232	9, 117 6, 324	36, 492 17, 226 18, 687 64, 085	8, 597 7, 090	1,
2	60 to 499 acres	1929 acres acres	64, 635 73, 940	5, 267 28, 717 35, 595 19, 503 26, 519 126, 715 147, 086	7, 812 9, 084	608 260	14, 798 12, 719	13, 024 11, 341	6, 324 10, 770 9, 727	64, 085 64, 389	9, 926 7, 823	2, 2,
5	inn to 999 seres	1999 acres	98 696	117, 356	5, 420	205	19, 120	4, 976	3, 696	61, 685	4, 667	2,
3	,000 to 4,999 acres,000 acres and over	1924acres	79, 979 87, 475	104.059	4, 660 3, 995	106 1,675	11, 379 11, 442	3, 879 3, 239	3 893	45 315	5, 523 5, 255	2, 2, 4,
1. F	and oares and array	1924acres	87, 475 30, 999	65, 166 36, 030 7, 386	3, 484 580	2,090	10, 457 2, 221	1, 866	3, 146 2, 726 150	42, 566 15, 941 2, 260 150	3, 124 1, 161	2,
ລ	,uuu acies anu over		5, 525 8, 768	7, 380	ມລຸບ		1, 342	56	-50	150	950	1

¹ See footnote, 1, p. 252.

AND CROP LAND HARVESTED, 1929 AND 1924, BY SIZE OF FARM—Continued

Park	Phillips	Pitkin	Prowers	Pueblo	Rio Blanco	Rio Grande	Routt	Sa- guache	San Juan t	San Miguel	Sedg- wick	Summit	Teller	Wash- ington	Weld	Yuma	-
1 1 3	5 9 1 7 11 6	4 1 2	15 1 5 33 17 26	59 34 18 101 87 87	1 1 14	6 	19 7 15 15 4	5 1 6 2 4		10 2 2 1	3 4 1		1 1 4	1 5	- 37 10 13 95 115 98	25 20 2	
1 1 1 11	4 8 1 8 4 7	4 1 1 8 7	18 16 12 40 54 52	141 130 130 231 225 279	5 5 3	29 11 15 39 21 27	9 8 3 23 16 8	5 2 6 21 9 14		1 1 1 5 6 7	7 1 1 12 11 2	1	3 8 8 3 8	2 3 1 12 15 12	97 151 81 262 358 273	10 16 2 22 24 15	7 8 9 10 11 12
13 5 4 60 36 72	15 13 10 73 122 101	15 13 22 44 47 56	145 113 124 313 254 323	152 182 182 191 208 260	9 8 11 63 90 139	60 30 41 242 184 211	25 18 29 168 193 272	24 12 17 170 96 116		18 14 12 56 83 102	40 49 35 111 182 115	4 3 2 10 24 26	16 7 17 53 31 67	32 35 28 128 192 220	956 1,091 1,076 1,681 1,762 1,799	45 58 18 145 213 166	13 14 15 16 17 18
20 12 12 62 35 76	40 55 62 334 401 310	23 26 25 37 40 44	137 79 125 391 402 515	84 85 112 219 336 457	29 30 35 124 131 212	79 60 66 177 155 169	96 70 80 301 315 374	28 24 40 124 87 100		18 20 27 63 148 124	47 44 34 168 223 169	3 3 5 20 24 23	21 23 26 64 62 76	60 83 76 687 908 1,019	478 470 478 1,000 1,112 1,340	127 148 144 822 980 1,016	19 20 21 22 23 24
119 53 60 93 66 49 11 11	223 180 140 57 40 42	33 28 19 8 3 3	186 189 188 96 66 87 2 3	156 151 205 108 73 75 31 23 21	123 107 89 72 50 33 7	44 45 52 22 18 14 1	183 141 110 81 45 44 8 6	99 50 65 67 51 60 8 12		52 70 46 35 20 12 4 2	123 94 95 42 24 34 3 2	18 9 11 6 5 4	44 40 34 24 17 14 1 3	534 559 520 281 181 171 12 7	525 395 434 299 129 155 27 17 20	612 615 607 293 224 207 8 5	25 26 27 28 29 30 31 32 33
1 2 12	5 17 2 35 57 24	5 17 8 13	19 1 6 176 89 124	80 45 24 549 480 430	1 1 28	9 1 183 66 25	20 8 85 88 15	32 6 12		10 2 4 5	15 5		1 20 6	27 5	50 16 21 493 628 474	135 112 12	34 35 36 37 38 39
19 12 12 402	50 99 10 251 155 248	50 18 16 271 270 254	230 194 148 2, 231 1, 992 1, 886	1, 996 1, 838 1, 793 7, 144 7, 404 8, 744	174 195 116	365 150 187 1, 362 724 832	122 111 89 747 547 286	51 22 76 685 292 472		16 16 15 205 236 268	109 10 17 423 373 80	40	26 48 277 129 260	21 40 15 450 539 477	1, 257 1, 791 1, 022 9, 914 12, 178 9, 668	120 199 29 725 786 527	40 41 42 43 44 45
955 370 310 9, 222 5, 585 11, 034	995 902 693 11, 469 19, 171 15, 485	1, 118 1, 027 1, 595 6, 659 6, 857 8, 254	14, 394 8, 638 9, 650 45, 842 36, 812 47, 119	10, 985 13, 043 12, 866 27, 063 29, 618 37, 316	739 635 890 9, 649 14, 012 21, 547	4, 476 2, 352 3, 120 37, 672 28, 919 32, 660	1, 804 1, 367 2, 292 25, 938 30, 039 42, 785	1, 864 940 1, 307 26, 966 15, 257 17, 994		1, 424 1, 072 930 8, 739 13, 052 16, 031	3, 163 3, 891 2, 707 16, 907 27, 586 17, 140	330 249 161 1, 572 3, 789 3, 996	1, 154 497 1, 244 7, 981 4, 593 10, 217	2, 459 2, 708 2, 170 19, 557 29, 790 34, 103	74, 805 83, 864 82, 987 249, 436 263, 781 269, 082	4, 211 4, 280 1, 299 22, 413 32, 491 25, 509	46 47 48 49 50 51
4, 360 2, 558 2, 623 24, 122 12, 575 28, 298	9, 156 12, 303 13, 807 129, 197 147, 538 115, 137	5, 375 5, 628 5, 435 13, 191 14, 095 16, 144	29, 641 17, 022 27, 558 137, 916 139, 896 175, 517	17, 970 18, 488 24, 261 79, 191 117, 581 162, 600	6, 283 6, 734 7, 938 43, 922 46, 874 74, 644	17, 387 13, 235 14, 068 64, 142 56, 019 60, 645	21, 365 15, 406 17, 815 107, 644 112, 454 132, 477	6, 257 5, 262 8, 923 44, 645 31, 428 36, 524		3, 971 4, 352 5, 925 22, 321 51, 199 42, 845	10, 007 9, 282 7, 953 63, 564 82, 000 61, 988	647 633 1,138 7,494 8,903 8,611	4, 422 4, 925 5, 400 23, 205 21, 884 27, 658	13, 324 18, 222 17, 333 263, 539 340, 661 370, 804	103, 782 101, 496 105, 337 354, 186 384, 606 460, 159	28, 048 32, 696 31, 699 310, 289 363, 730 372, 850	52 53 54 55 56 57
80, 056 37, 713 41, 896 190, 751 121, 867 101, 324 225, 926 154, 928 54, 240	157, 024 124, 940 95, 790 82, 188 55, 428 59, 124	21, 317 18, 483 13, 064 11, 885 5, 082 4, 614	133, 163 136, 201 133, 269 179, 732 125, 169 159, 145 21, 300 22, 660 114, 840	110, 321 105, 324 140, 278 202, 439 156, 543 141, 859 787, 703 410, 974 463, 055	87, 183 74, 642 60, 751 136, 826 81, 756 48, 455 51, 863	29, 699 31, 822 36, 809 40, 599 29, 485 26, 854 6, 200	126, 648 99, 263 74, 941 138, 034 70, 471 74, 157 105, 440 49, 740 15, 980	36, 399 45, 620 133, 754 101, 021 135, 281 163, 290 214, 275		36, 083 47, 783 32, 204 57, 801 39, 447 21, 530 40, 495 21, 486 8, 740	90, 052 63, 783 69, 392 64, 043 37, 657 59, 050 59, 122 44, 000 16, 210	11, 623 6, 197 6, 889 10, 565 7, 712 5, 320	31, 664 27, 797 21, 728 47, 499 26, 260 29, 589 18, 000 25, 400 26, 480	386, 291 400, 355 360, 097 435, 140 261, 488 250, 084 116, 840 69, 054 53, 618	374, 437 275, 572 297, 678 504, 612 239, 904 262, 836 304, 811 131, 620 267, 709	433, 240 432, 382 426, 979 484, 950 344, 623 330, 852 63, 947 41, 190 14, 025	58 59 60 61 62 63 64 65 66
1 12 2 92	2 14 35 31 76 122 117	3 9 50 18 190 152	78 32 138 99 1, 273 1, 448	27 2 310 302 1, 594 1, 477 4, 972 5, 571	1 103 50	119 47 279 71 793 244	11 4 38 71 46 50 222 288	15 6 21 10 377		1 14 15 43 110	9 4 63 10 301 289	10	17 22 143 102	1 5 2 22 22 288 259	12 8 292 459 886 1, 297 6, 695 9, 625	27 50 14 66 239 368	67 68 69 70 71 72 73 74
180 150 1, 394 1, 265 753 724 3, 581 1, 903	448 626 7, 867 12, 190 6, 221 8, 194 94, 824 88, 979	559 466 2, 759 2, 459 1, 457 1, 842 3, 502 3, 857	9, 107 6, 855 33, 102 24, 672 18, 923 10, 242 50, 735 41, 716	6, 653 9, 128 10, 853 11, 480 6, 171 5, 761 18, 297 27, 072	180 280 2, 459 3, 216 2, 020 2, 354 9, 388 9, 896	2, 248 1, 131 23, 968 18, 617 9, 100 5, 621 37, 842 33, 192	627 596 7, 225 8, 457 7, 524 5, 765 25, 958 29, 467	8, 448 2, 164 2, 114 18, 051		453 515 1, 647 3, 134 758 1, 156 3, 064 6, 170	2, 276 3, 283 10, 837 20, 095 6, 326 6, 321 40, 480 46, 897	135 50 263 1,024 178 100 1,775 2,248	429 89 1, 653 966 1, 086 940 2, 750 3, 032	1, 618 1, 697 9, 518 16, 571 6, 109 10, 315 103, 591 163, 749	55, 874 67, 547 170, 021 181, 833 67, 456 65, 209 167, 693 163, 423	1, 338 2, 473 11, 856 18, 356 14, 114 18, 707 155, 231 174, 444	75 76 77 78 79 80 81 82
4, 795 7, 213 24, 224 21, 808 8, 545 8, 993	108, 201 69, 438 35, 789 21, 469	3, 705 4, 912 1, 292 508	30, 792 31, 152 22, 790 17, 164 70 900	22, 354 17, 011 19, 198 8, 583 8, 317 3, 370	10, 389 11, 882 14, 402 12, 120 4, 949	12, 965 14, 245 8, 504 8, 529 150	19, 046 18, 495 17, 828 12, 131 1, 751 2, 534	38, 816 32, 769 14, 968		3, 181 5, 617 2, 677 4, 177 600 1, 510	53, 041 32, 431 28, 826 12, 058 5, 205 1, 785	2,803 1,878 3,450 2,578	2, 969 2, 347 2, 482 2, 080 43 941	139, 380 169, 934 110, 805 72, 575 4, 855 2, 440	142, 418 81, 274 111, 304 32, 867 21, 882 10, 783	180, £08 164, 461 106, 204 77, 051 1, 985 3, 510	83 84 85 86 87 88

# ${\tt AGRICULTURE-COLORADO}$

# COUNTY TABLE III.—VALUE OF FARM LAND AND BUILDINGS, AND IMPLEMENTS AND

	ITEM (See definitions in Intro	oduction)	THE STATE	Adams	Alamosa	Arapahoe	Archuleta
1 2	Value of land and buildings, total	1920dollars	629, 346, 675 592, 455, 108 866, 013, 660	II 26, 901, 211	6, 777, 009 6, 140, 557 6, 164, 415	17, 884, 017 15, 022, 102 17, 174, 405	2, 028, 562 1, 992, 736 2, 851, 960
3 4 5	Land (excluding buildings)  Buildings (including dwellings)  Farmers' dwellings  Farms reporting	1930dollars 1925dollars	510, 954, 728 493, 973, 938 763, 722, 716	18, 757, 039 17, 401, 203 23, 391, 820 4, 386, 014 3, 470, 786 3, 509, 391 2, 569, 065	5, 590, 229 5, 414, 522 5, 649, 490	13, 771, 222 11, 209, 376 14, 345, 780	1, 597, 937 1, 667, 621 2, 506, 390
6 7 8 9	Buildings (including dwellings)	1930dollars 1925dollars 1920dollars	118, 391, 947 98, 481, 170 102, 290, 944	4, 386, 014 3, 470, 786 3, 509, 391	1, 186, 780 726, 035 514, 925	4, 112, 795 3, 812, 726 2, 828, 625	430, 625 325, 115 345, 570
10 11	Farmers' dwellings Farms reporting		64, 388, 653 55, 151	2, 569, 065 1, 801	669, 627 464	2, 001, 630 1, 126	240, 670 301
12 13	Average values:  Land and buildings, per farm	1930dollarsdollars	10, 497 10, 211 14, 449	12, 104 11, 144 15, 246	12, 763 20, 469 20, 412	14, 599 12, 796 16, 756	5, 215 6, 057 6, 790
14 15 16 17	Land and buildings, per acre	1930dollars_ 1925dollars_ 1920dollars_	21. 79 24. 51 35. 40	41.51 44.84	20. 56	38. 91 37. 66 50. 07	12. 41 11. 85 19. 53
18 19	Value of implements and machinery		50, 241, 437 33, 472, 740 49, 804, 509	1,760,342 953,480	573, 907 252, 080 296, 947	1, 212, 567 809, 190 957, 668	181, 099 121, 768 241, 003
20 21	Value, by color of farm operator: Land and buildings	1920dollars	624, 112, 304 858, 500, 595	11 .	6, 729, 009	17, 749, 892 17, 092, 105	2, 027, 262 2, 848, 960
22 23 24	Values, by tenure of farm operator:	Colored 11930dollars 1920dollars	624, 112, 304 858, 500, 595 5, 234, 371 7, 513, 065	25, 883, 811 732, 090 1, 017, 400	48,000	134, 125 82, 300	1, 300 3, 000
25 26	Values, by tenure of farm operator: Land and buildings— Full owners	dollarsdollars	218, 352, 337 241, 271, 812	8, 569, 366 8, 777, 675 5, 860, 645	2, 641, 312	5, 966, 982 5, 913, 145 5, 120, 815	1, 066, 045 999, 326 393, 582
25 26 27 28 29 30	Part owners  Managers	1925 dollars 1925 dollars 1930 dollars 1925 dollars	165, 739, 644 133, 222, 903 28, 961, 039 23, 987, 678	4, 001, 844 494, 457 963, 480	1, 955, 585	5, 900, 982 5, 913, 145 5, 120, 815 2, 822, 930 673, 980 1, 352, 550	456, 645 53, 000 8, 500
31	TenantsCash tenants		216, 293, 655 193, 972, 715	8, 218, 588 7, 128, 990		6, 122, 240 4 933, 477	515, 935 528, 265
32 33 34 35 36	Other tenants		32, 655, 800 24, 009, 195 183, 037, 855 169, 963, 520	1,279,480 6,909,003	208, 360 1, 469, 120	1, 876, 640 1, 829, 250 4, 245, 600 3, 104, 227	316, 450 216, 350 199, 485 311, 915
	Implements and machinery— Full owners	1930dollars_	17, 968, 348 14, 414, 318	655, 589	259, 545	351, 631 498, 751	107, 288 29, 740
37 38 39 40 41	Implements and machinery— Full owners. Part owners. Managers. Tenants. Cash tenants.	1930dollars	1, 237, 176 16, 621, 595 2, 260, 559	20, 683 562, 080	25, 450 195, 667	9, 380 352, 805 89, 460	3, 425 40, 646 23, 730
42	Other tenants	dollars_	2, 260, 559 14, 361, 036	3   494, 78	141, 222	263, 345	16, 916
	ITEM			Dolores	Douglas	Eagle	Elbert
1	(See definitions in Intro	oduction)	Denver	Dolores 502, 800	Douglas 8, 058, 665	Eagle 4, 314, 696	Elbert 13, 170, 272
1 2 3	(See definitions in Intro  Value of land and buildings, total	oduction)	2, 848, 287 3, 495, 100 3, 107, 646	502, 800 308, 130 753, 480	8, 058, 665 6, 214, 090 10, 448, 835	4, 314, 696 3, 976, 970 4, 233, 125	13, 170, 272 15, 709, 525 27, 590, 814
2 3 4 5	(See definitions in Intro  Value of land and buildings, total	oduction)	2,848,287 3,495,100 3,107,646 1,444,007 1,980,200 2,103,421 1,404,280	502, 800 308, 130 753, 480 409, 115 245, 285 668, 446 93, 685	8, 058, 665 6, 214, 090 10, 448, 835 6, 091, 695 4, 975, 845 9, 115, 595 1, 966, 970	4, 314, 696 3, 976, 970 4, 233, 125 3, 388, 559 3, 214, 334 8, 659, 840 926, 137	13, 170, 272 15, 709, 525 27, 590, 814 10, 749, 681 13, 421, 607 25, 743, 837 2, 420, 591
2 3 4 5 6 7 8 9	(See definitions in Intro  Value of land and buildings, total	1930	Denver  2, 848, 287 3, 495, 100 3, 107, 648 1, 444, 007 1, 980, 200 2, 103, 421 1, 404, 280 1, 514, 900 1, 004, 225 451, 533	502, 800 308, 130 753, 480 409, 115 245, 285 668, 446 93, 685 62, 845 85, 034	8, 058, 665 6, 214, 990 10, 448, 835 6, 091, 695 4, 975, 845 9, 115, 595 1, 966, 970 1, 238, 245 1, 333, 240	4, 314, 696 3, 976, 970 4, 233, 125 3, 388, 559 3, 214, 334 3, 659, 840 926, 137 762, 636 573, 285 409, 115	13, 170, 272 15, 709, 525 27, 590, 814 10, 749, 681 13, 421, 607 25, 743, 887 2, 420, 591 2, 287, 918 1, 846, 977 1, 108, 300
2 3 4 5 6 7 8 9 10 11	(See definitions in Intro  Value of land and buildings, total	1930	2, 848, 287 3, 495, 100 3, 107, 646 1, 444, 007 1, 880, 200 2, 103, 421 1, 404, 280 1, 514, 900 1, 104, 225 451, 533 192	502, 800 308, 130 753, 480 409, 115 246, 285 668, 446 93, 685 62, 845 85, 034 47, 820 185	8, 058, 665 6, 214, 090 10, 448, 835 6, 091, 695 4, 975, 845 9, 115, 595 1, 966, 970 1, 238, 245 1, 333, 240 746, 780 417 18, 399	4, 314, 696 3, 976, 970 4, 233, 125 3, 388, 559 3, 214, 334 3, 659, 840 926, 137 762, 636 573, 285 409, 115 358	13, 170, 272 15, 709, 525 27, 590, 814 10, 749, 681 13, 421, 607 25, 743, 837 2, 420, 591 2, 287, 918 1, 846, 977 1, 188, 300 1, 166
2 3 4 5 6 7 8 9 10 11 12 13 14 15	(See definitions in Intro  Value of land and buildings, total  Land (excluding buildings)  Buildings (including dwellings)  Farmers' dwellings.  Farms reporting.	1930	Denver  2, 848, 287 3, 495, 100 3, 107, 646 1, 444, 007 1, 980, 200 2, 103, 421 1, 404, 280 1, 514, 900 1, 104, 225 451, 533 11, 383 11, 385 13, 003 751, 73	502, 800 308, 130 753, 480 409, 115 245, 285 668, 446 93, 685 62, 845 85, 034 47, 820 1, 741 4, 051 7, 04	8, 058, 665 6, 214, 090 10, 448, 835 6, 091, 695 4, 975, 845 9, 115, 595 1, 966, 970 1, 238, 245 1, 333, 240 746, 780 417 18, 399 15, 496 22, 617 23, 20	4, 314, 696 3, 976, 970 4, 233, 125 3, 388, 559 3, 214, 334 3, 659, 840 926, 137 762, 636 573, 285 409, 115 358 11, 537 11, 363 14, 064 25, 29	13, 170, 272 15, 709, 525 27, 590, 814 10, 749, 681 13, 421, 607 25, 743, 837 2, 420, 591 2, 287, 918 1, 846, 977 1, 108, 300 1, 166 10, 613 12, 263 21, 094 13, 62
2 3 4 5 6 7 8 9 10 11 12 13 14 15 16 17	(See definitions in Intro  Value of land and buildings, total	1930	2, 848, 287 3, 495, 100 3, 107, 646 1, 444, 007 1, 980, 200 2, 103, 421 1, 404, 280 1, 614, 900 1, 004, 225 461, 533 111, 385 13, 003 751, 73 707, 51 724, 90	502, 800 303, 130 753, 480 409, 115 245, 285 668, 446 93, 685 62, 845 85, 034 47, 820 185 2, 592 1, 741 4, 051 7, 04 4, 97 13, 02	8, 058, 665 6, 214, 090 10, 448, 835 6, 091, 695 4, 975, 845 9, 115, 595 1, 966, 970 1, 238, 245 1, 333, 240 746, 780 417 18, 399 15, 496 22, 617 23, 20 19, 68 28, 86	4, 314, 696 3, 976, 970 4, 233, 125 3, 388, 559 3, 214, 334 8, 659, 840 926, 137 762, 636 573, 285 409, 115 358 11, 537 11, 363 14, 064 25, 29 35, 67 52, 34	13, 170, 272 15, 709, 525 27, 590, 814 10, 749, 681 13, 421, 607 25, 743, 837 2, 420, 591 2, 287, 918 1, 846, 977 1, 108, 300 10, 613 12, 263 21, 694 13, 62 16, 52 27, 28
2 3 4 5 6 7 8 9 10 11 12 13 14 15 16 17 18 19 20	Value of land and buildings, total  Land (excluding buildings)  Buildings (including dwellings)  Farmers' dwellings  Farms reporting  Average values: Land and buildings, per farm  Land and buildings, per acre  Value of implements and machinery	1930	2, 848, 287 3, 495, 100 3, 107, 646 1, 444, 007 1, 980, 200 2, 103, 421 1, 404, 280 1, 514, 900 1, 104, 225 461, 583 11, 385 13, 003 751, 73 707, 51 724, 90 121, 654 146, 855 110, 228	502, 800 308, 130 753, 480 409, 115 245, 285 668, 446 93, 685 62, 845 85, 034 47, 820 185 2, 592 1, 741 4, 051 7, 04 4, 97 13, 02 105, 321 35, 040 41, 300	8, 058, 665 6, 214, 090 10, 448, 835 6, 091, 695 4, 975, 845 9, 115, 595 1, 966, 970 1, 238, 245 1, 333, 240 746, 780 417 18, 399 15, 496 22, 617 23, 20 19, 68 28, 86 508, 865 360, 472 524, 880	4, 314, 696 3, 976, 970 4, 233, 125 3, 388, 559 3, 214, 334 3, 659, 840 926, 137 762, 636 573, 285 409, 115 358 11, 537 11, 363 14, 064 25, 29 35, 67 52, 34 366, 904 293, 197 248, 818	13, 170, 272 15, 709, 525 27, 590, 814  10, 749, 681 13, 421, 607 25, 743, 837 2, 420, 591 2, 287, 918 1, 846, 977 1, 108, 300 1, 166 10, 613 12, 263 21, 094 13, 62 16, 52 27, 28  1, 195, 865 805, 820 1, 050, 184
2 3 4 5 6 7 8 9 10 11 12 13 14 15 16 17 18 19 20	(See definitions in Intro  Value of land and buildings, total	1930	2, 848, 287 3, 495, 100 3, 107, 646 1, 444, 007 1, 980, 200 2, 103, 421 1, 404, 280 1, 614, 900 1, 004, 225 461, 533 111, 385 13, 003 751, 73 707, 51 724, 90	502, 800 308, 130 753, 480 409, 115 245, 285 668, 446 93, 685 62, 845 85, 034 47, 820 1, 741 4, 051 7, 04 4, 97 13, 02 105, 321 35, 040	8, 058, 665 6, 214, 090 10, 448, 835 6, 091, 695 4, 975, 845 9, 115, 595 1, 966, 970 1, 238, 245 1, 333, 240 746, 780 417 18, 399 15, 496 22, 617 23, 20 19, 68 28, 86 598, 865 360, 472	4, 314, 696 3, 976, 970 4, 233, 125 3, 388, 559 3, 214, 334 3, 659, 840 926, 137 762, 636 573, 285 409, 115 358 11, 537 11, 363 14, 064 25, 29 35, 67 52, 34	13, 170, 272 15, 709, 525 27, 590, 814  10, 749, 681 13, 421, 607 25, 743, 837 2, 420, 591 2, 287, 918 1, 846, 977 1, 108, 300 1, 166 10, 613 12, 263 21, 094 13, 62 16, 52 27, 28  1, 195, 885 805, 820 1, 050, 184 13, 165, 632 27, 575, 064
2 3 4 5 6 7 8 9 10 11 12 13 14 15 16 17 18 19 20 21 22 23 24	Value of land and buildings, total  Land (excluding buildings)  Buildings (including dwellings)  Farmers' dwellings  Farms reporting  Average values:  Land and buildings, per farm  Land and buildings, per acre  Value of implements and machinery  Value, by color of farm operator:  Land and buildings  Values, by tenure of farm operator:	1930	Denver  2, 848, 287 3, 495, 100 3, 107, 646  1, 444, 007 1, 980, 200 2, 103, 421 1, 404, 280 1, 614, 900 1, 104, 225 451, 533 111, 383 111, 383 113, 303 751, 73 707, 51 724, 90  121, 654 146, 855 110, 226 2, 836, 287 3, 107, 646 12, 000	502, 800 308, 130 753, 480 409, 115 245, 285 668, 446 93, 685 62, 845 85, 034 47, 820 1, 741 4, 051 7, 04 4, 97 13, 02 105, 321 35, 040 41, 300 502, 800 753, 480	8, 058, 665 6, 214, 090 10, 448, 835 6, 091, 695 4, 975, 845 9, 115, 595 1, 966, 970 1, 238, 245 1, 333, 240 746, 780 417 18, 399 15, 496 22, 617 23, 20 19, 68 28, 86 508, 865 360, 472 524, 880 8, 058, 665 10, 448, 885	4, 314, 696 3, 976, 970 4, 233, 125 3, 388, 559 3, 214, 334 3, 659, 840 926, 187 762, 636 573, 285 409, 115, 358 11, 537 11, 363 14, 064 25, 29 35, 67 52, 34 366, 904 293, 197 248, 818 4, 283, 196 4, 233, 125 31, 500	13, 170, 272 15, 709, 525 27, 590, 814 10, 749, 681 13, 421, 607 25, 743, 837 2, 420, 591 1, 846, 977 1, 198, 300 10, 613 12, 283 11, 66 10, 613 21, 094 13, 62 21, 094 13, 62 21, 094 13, 62 27, 28 1, 195, 805 805, 820 1, 050, 184 13, 165, 632 27, 575, 064 4, 640 15, 750
2 3 4 5 6 7 8 9 10 11 12 13 14 15 16 17 18 19 20 21 22 23 24	Value of land and buildings, total  Land (excluding buildings)	1930	Denver  2, 848, 287 3, 495, 100 3, 107, 646  1, 444, 007 1, 980, 200 2, 103, 421 1, 404, 280 1, 614, 900 1, 104, 225 451, 533 111, 383 111, 383 113, 303 751, 73 707, 51 724, 90  121, 654 146, 855 110, 226 2, 836, 287 3, 107, 646 12, 000	502, 800 308, 130 753, 480 409, 115 245, 285 668, 446 93, 685 62, 845 85, 034 47, 820 185 2, 592 1, 741 4, 051 7, 04 4, 97 13, 02 105, 321 35, 040 41, 300 502, 800 763, 480	8, 058, 665 6, 214, 090 10, 448, 835 6, 091, 695 4, 975, 845 9, 115, 595 1, 966, 970 1, 238, 245 1, 333, 240 746, 780 417 18, 399 15, 406 22, 617 23, 20 10, 68 28, 86 360, 472 524, 880 8, 058, 665 10, 448, 835 2, 985, 155 8, 868, 900 1, 547, 055	4, 314, 696 3, 976, 970 4, 233, 125 3, 388, 559 3, 214, 334 3, 699, 840 926, 137 762, 638 573, 285 409, 115 358 11, 537 11, 363 14, 064 25, 29 35, 67 52, 34 366, 904 293, 197 248, 818 4, 283, 196 4, 233, 125 31, 500	13, 170, 272 15, 709, 525 27, 590, 814 10, 749, 681 13, 421, 607 25, 743, 837 2, 420, 591 2, 287, 918 1, 846, 977 1, 108, 300 1, 166 10, 613 12, 263 21, 094 13, 62 16, 52 27, 28 1, 195, 865 805, 820 1, 050, 184 13, 165, 632 27, 575, 004 4, 640 15, 750 3, 859, 981 6, 418, 254 5, 31, 365
2 3 4 5 6 7 8 9 10 11 12 13 14 15 16 17 18 19 20	Value of land and buildings, total  Land (excluding buildings)  Buildings (including dwellings)  Farmers' dwellings  Farms reporting  Average values:  Land and buildings, per farm  Land and buildings, per acre  Value of implements and machinery  Value, by color of farm operator:  Land and buildings  Values, by tenure of farm operator:  Land and buildings—  Full owners  Part owners  Managers	1930	2, 848, 287 3, 495, 100 3, 107, 646 1, 444, 007 1, 980, 200 2, 103, 421 1, 404, 280 1, 614, 900 1, 004, 225 461, 533 11, 385 13, 003 751, 73 707, 51 724, 90 121, 654 146, 855 110, 228 2, 836, 287 3, 107, 646 12, 000 1, 849, 422 2, 626, 500 306, 235 375, 600 276, 200 276, 200	502, 800 308, 130 753, 480 409, 115 245, 285 668, 446 93, 685 62, 845 85, 034 47, 820 185 2, 592 1, 741 4, 051 7, 04 4, 97 13, 02 105, 321 35, 040 41, 300 502, 800 753, 480 223, 330 225, 680 220, 540 70, 950	8, 058, 665 6, 214, 090 10, 448, 835 6, 091, 695 4, 975, 845 9, 115, 595 1, 966, 970 1, 238, 245 1, 333, 240 746, 780 417 18, 399 15, 496 22, 617 23, 20 19, 68 28, 86 508, 865 360, 472 524, 880 8, 058, 665 10, 448, 835	4, 314, 696 3, 976, 970 4, 233, 125 3, 388, 559 3, 214, 334 3, 659, 840 926, 137 762, 636 573, 285 409, 115 358 11, 537 11, 363 14, 064 25, 29 35, 67 52, 34 366, 904 293, 197 248, 818 4, 283, 196 4, 233, 125 31, 500	13, 170, 272 15, 709, 525 27, 590, 814 10, 749, 681 13, 421, 607 25, 743, 837 2, 420, 591 1, 188, 300 10, 613 12, 283 11, 846, 977 1, 198, 300 10, 613 22, 1094 13, 62 26, 520 27, 28  1, 195, 805 805, 820 1, 050, 184 13, 165, 632 27, 575, 064 4, 640 15, 750 3, 856, 981 6, 418, 254 5, 313, 035 5, 056, 830 426, 921 4266, 600
2 3 4 5 5 6 7 7 8 9 100 111 122 13 114 15 16 17 12 22 22 22 23 24 25 26 27 28 30	Value of land and buildings, total  Land (excluding buildings)  Buildings (including dwellings)  Farmers' dwellings  Farms reporting  Average values:  Land and buildings, per farm  Land and buildings, per acre  Value of implements and machinery  Value, by color of farm operator:  Land and buildings  Values, by tenure of farm operator:  Land and buildings—  Full owners  Part owners  Managers  Tenants	1930	Denver  2, 848, 287 3, 495, 100 3, 107, 646  1, 444, 007 1, 980, 200 2, 103, 421 1, 404, 280 1, 514, 900 1, 004, 225 451, 533 11, 385 13, 003 751, 73 707, 51 724, 90  121, 654 146, 855 110, 226 2, 836, 287 3, 107, 646 12, 000 1, 849, 422 2, 626, 500 26, 205 36, 235 375, 600 276, 200 389, 000 416, 430 454, 900 411, 900 411, 900 411, 900 411, 900 411, 900 411, 900 411, 900 411, 900 411, 900 411, 900 411, 900 411, 900 411, 900 411, 900 411, 900 411, 900 411, 900 411, 900 411, 900 411, 900 411, 900 411, 900 411, 900 411, 900 411, 900 411, 900 411, 900 411, 900 411, 900 411, 900 411, 900 411, 900 411, 900 411, 900 411, 900 411, 900 411, 900 411, 900 411, 900 411, 900 411, 900 411, 900 411, 900 411, 900 411, 900 411, 900 411, 900 411, 900 411, 900 411, 900 411, 900 411, 900 411, 900 411, 900 411, 900 411, 900 411, 900 411, 900 411, 900 411, 900 411, 900 411, 900 411, 900 411, 900 411, 900 411, 900 411, 900 411, 900 411, 900 411, 900 411, 900 411, 900 411, 900 411, 900 411, 900 411, 900 411, 900 411, 900 411, 900 411, 900 411, 900 411, 900 411, 900 411, 900 411, 900 411, 900 411, 900 411, 900 411, 900 411, 900 411, 900 411, 900 411, 900 411, 900 411, 900 411, 900 411, 900 411, 900 411, 900 411, 900 411, 900 411, 900 411, 900 411, 900 411, 900 411, 900 411, 900 411, 900 411, 900 411, 900 411, 900 411, 900 411, 900 411, 900 411, 900 411, 900 411, 900 411, 900 411, 900 411, 900 411, 900 411, 900 411, 900 411, 900 411, 900 411, 900 411, 900 411, 900 411, 900 411, 900 411, 900 411, 900 411, 900 411, 900 411, 900 411, 900 411, 900 411, 900 411, 900 411, 900 411, 900 411, 900 411, 900 411, 900 411, 900 411, 900 411, 900 411, 900 411, 900 411, 900 411, 900 411, 900 411, 900 411, 900 411, 900 411, 900 411, 900 411, 900 411, 900 411, 900 411, 900 411, 900 411, 900 411, 900 411, 900 411, 900 411, 900 411, 900 411, 900 411, 900 411, 900 411, 900 411, 900 411, 900 411, 900 411, 900 411, 900 411, 900 411, 900 411, 900 411, 900 411, 900 411, 900 411, 900 411, 900 411, 900 411, 900 411, 900 411, 900 411, 900 411, 900 411, 900 411, 90	502, 800 308, 130 753, 480 409, 115 245, 285 668, 446 93, 685 62, 845 85, 034 47, 820 185 2, 592 1, 741 4, 051 7, 04 4, 97 13, 02 105, 321 35, 040 41, 300 502, 800 703, 480 223, 580 220, 540 70, 950 58, 930 21, 500 19, 340	8, 058, 665 6, 214, 090 10, 448, 835 6, 091, 695 4, 975, 845 9, 115, 595 1, 966, 970 1, 238, 245 1, 333, 240 746, 780 417 18, 399 15, 406 22, 617 23, 20 10, 68 28, 865 360, 472 524, 880 8, 058, 665 360, 472 524, 880 1, 547, 055 4, 888, 990 1, 547, 055 1, 547, 055 1, 547, 055 1, 547, 055 1, 670, 430 162, 000 1, 856, 025 1, 706, 740 1, 126, 755	4, 314, 696 3, 976, 970 4, 233, 125 3, 388, 559 3, 214, 334 3, 699, 840 926, 137 762, 636 573, 285 409, 115 358 11, 537 11, 363 14, 064 25, 29 35, 67 52, 34 366, 904 293, 197 248, 818 4, 283, 196 4, 233, 125 31, 500 2, 251, 423 2, 401, 165 8, 353, 980 601, 350 377, 440 94, 000 831, 850 880, 455 153, 800	13, 170, 272 15, 709, 525 27, 590, 814 10, 749, 681 13, 421, 607 25, 743, 837 2, 420, 591 1, 846, 977 1, 198, 300 1, 166 10, 613 12, 283 21, 094 13, 62 16, 52 27, 28 1, 198, 805 805, 820 1, 050, 184 13, 165, 632 27, 575, 064 4, 640 15, 750 3, 859, 981 6, 418, 245 5, 318, 035 5, 056, 803 426, 921 265, 600 3, 570, 385 3, 968, 808
2 3 4 5 6 7 8 9 10 11 12 13 14 15 16 17 18 19 20 21 22 23 24	Value of land and buildings, total	1930	2, 848, 287 3, 495, 100 3, 107, 646 1, 444, 007 1, 980, 200 2, 103, 421 1, 404, 280 1, 614, 900 1, 004, 225 461, 533 11, 383 113, 003 751, 73 707, 51 724, 90 121, 654 146, 855 110, 228 2, 836, 287 3, 107, 646 12, 000 1, 849, 422 2, 628, 500 306, 235 375, 600 376, 200 39, 000	502, 800 308, 130 753, 480 409, 115 2445, 285 668, 446 93, 685 62, 845 85, 034 47, 820 1, 741 4, 051 7, 04 4, 97 13, 02 105, 321 105, 321 105, 321 105, 340 41, 300 502, 800 753, 480 223, 330 221, 680 220, 540 70, 950 58, 930 21, 500	8, 058, 665 6, 214, 090 10, 448, 835 6, 091, 695 4, 975, 845 9, 115, 595 1, 966, 970 1, 238, 245 1, 333, 240 746, 780 417 18, 399 15, 496 22, 617 23, 20 19, 68 28, 86 508, 865 360, 472 524, 880 8, 058, 665 10, 448, 835	4, 314, 696 3, 976, 970 4, 233, 125 3, 388, 559 3, 214, 334 3, 659, 840 926, 137 762, 636 573, 285 409, 115 358 11, 537 11, 363 14, 064 25, 29 35, 67 52, 34 366, 904 293, 197 248, 818 4, 283, 196 4, 233, 125 31, 500 2, 251, 423 2, 401, 165 853, 980 601, 350 377, 440 94, 000 831, 850	13, 170, 272 15, 709, 525 27, 590, 814 10, 749, 681 13, 421, 607 25, 743, 837 2, 420, 591 2, 287, 918 1, 846, 977 1, 108, 300 10, 613 12, 283 21, 094 13, 62 27, 28 1, 195, 865 805, 820 21, 050, 184 13, 165, 632 27, 575, 004 4, 640 15, 750 3, 859, 981 6, 418, 254 5, 313, 035 5, 056, 803 426, 921 265, 600 3, 570, 335 3, 968, 808
2 3 4 5 5 6 6 7 8 9 10 11 12 13 14 15 16 16 7 19 20 22 23 24 25 26 26 7 28 30 31 32 23 34 35 5 6 37	Value of land and buildings, total	1930	2, \$48, 287 3, 495, 100 3, 107, 646  1, 444, 007 1, 980, 200 2, 103, 421 1, 404, 280 1, 614, 900 1, 104, 225 451, 533 112  11, 083 111, 383 113, 003 751, 73 707, 51 724, 90  121, 654 146, 855 110, 226 2, 836, 287 3, 107, 646 12, 000 276, 200 386, 235 375, 600 276, 200 389, 000 416, 430 454, 000 311, 200 356, 500 105, 230 97, 500	502, 800 308, 130 753, 480 409, 115 245, 285 668, 446 93, 685 62, 845 85, 034 47, 820 1, 741 4, 051 7, 04 4, 97 13, 02 105, 321 35, 040 41, 300 502, 800 753, 480 223, 330 215, 680 220, 540 70, 950 58, 930 21, 500 19, 340 4, 000 39, 590	8, 058, 665 6, 214, 090 10, 448, 835 6, 091, 695 4, 975, 845 9, 115, 595 1, 966, 970 1, 238, 245 1, 333, 240 746, 780 417 18, 399 15, 496 22, 617 23, 20 19, 68 28, 86 508, 865 360, 472 524, 880 8, 058, 665 10, 448, 835	4, 314, 696 3, 976, 970 4, 233, 125 3, 388, 559 3, 214, 334 3, 659, 840 926, 137 762, 636 573, 285 409, 115 358 11, 537 11, 363 14, 064 25, 29 35, 67 52, 34 366, 904 293, 197 248, 818 4, 283, 196 4, 233, 125 31, 500  2, 251, 423 2, 401, 165 853, 980 601, 350 377, 440 94, 000 831, 850 880, 455 153, 800 223, 000 678, 050 667, 455 223, 410 59, 960	13, 170, 272 15, 709, 525 27, 590, 814 10, 749, 681 13, 421, 607 25, 743, 837 2, 420, 591 2, 287, 918 1, 846, 977 1, 108, 300 10, 613 12, 283 21, 094 13, 62 27, 28 1, 195, 865 805, 820 1, 050, 184 13, 165, 632 27, 575, 064 4, 640 15, 750 3, 859, 981 6, 418, 254 5, 313, 035 5, 056, 803 426, 921 265, 600 3, 570, 385 3, 968, 868 941, 699 751, 820 7528, 636 3, 217, 048 318, 246 529, 729
2 3 4 5 5 6 7 7 8 9 9 100 111 12 13 114 15 16 17 18 19 120 22 23 24 25 26 27 28 29 30 31 31 32 33 33 34 4 35 36	Value of land and buildings, total	1930	Denver  2, 848, 287 3, 495, 100 3, 107, 646  1, 444, 007 1, 980, 200 2, 103, 421 1, 404, 280 1, 614, 900 1, 004, 225 451, 533 11, 385 13, 003 751, 73 707, 51 724, 90  121, 654 146, 855 110, 228 2, 836, 287 3, 107, 646 12, 000 1, 849, 422 2, 628, 500 306, 235 376, 600 276, 200 38, 000 311, 200 386, 600 386, 600 386, 600 386, 600 386, 600	502, 800 308, 130 753, 480 409, 115 245, 285 668, 446 93, 685 62, 845 85, 034 47, 820 185 2, 592 1, 741 4, 051 7, 04 4, 97 13, 02 105, 321 35, 040 41, 300 502, 800 763, 480 220, 540 70, 950 19, 340 4, 000 9, 590 17, 500 43, 405	8, 058, 665 6, 214, 090 10, 448, 835 6, 091, 695 4, 975, 845 9, 115, 595 1, 906, 970 1, 238, 245 1, 333, 240 746, 780 417 18, 399 15, 496 22, 617 23, 20 19, 68 28, 86 598, 865 360, 472 524, 880 8, 058, 665 10, 448, 885  2, 988, 155 476, 300 1, 547, 055 476, 300 1, 670, 430 1, 62, 000 1, 856, 025 1, 707, 430 1, 62, 000 1, 856, 025 1, 706, 740 1, 128, 755 747, 170 729, 270 959, 570	4, 314, 696 3, 976, 970 4, 233, 125 3, 388, 559 3, 214, 334 3, 659, 840 926, 137 762, 636 573, 285 409, 115 358 11, 537 11, 363 14, 064 25, 29 35, 67 52, 34 366, 904 293, 197 248, 818 4, 283, 196 4, 233, 125 31, 500  2, 251, 423 2, 401, 165 853, 980 601, 350 377, 440 94, 000 831, 850 881, 850 881, 850 882, 455 153, 800 223, 000 678, 050 657, 455	18, 170, 272 15, 709, 526 27, 590, 814 10, 749, 681 13, 421, 607 25, 743, 837 2, 420, 591 1, 846, 977 1, 198, 300 10, 613 12, 263 21, 094 13, 62 16, 52 27, 28 1, 195, 805 805, 820 1, 050, 184 13, 165, 632 27, 575, 064 4, 640 15, 750 3, 859, 981 6, 418, 254 5, 313, 035 5, 056, 803 4, 640 15, 750 3, 859, 981 6, 418, 254 5, 313, 035 5, 056, 803 3, 570, 335 3, 988, 868 941, 690 751, 820 751, 820 26, 630 3, 170, 385 3, 988, 868 941, 690 751, 820 751, 820

^{1 &}quot;White" includes Mexicans and "Colored" includes Negroes, Indians, Chinese, Japanese, and all other nonwhite races.

MACHINERY, 1930, 1925, AND 1920, BY COLOR AND BY TENURE OF FARM OPERATOR

Baca	Bent	Boulder	Chaffee	Cheyenne	Clear Creek	Conejos	Costilla	Crowley	Custer	Delta	
17, 158, 962 8, 229, 333 12, 511, 397	10, 112, 517 10, 618, 705 14, 515, 674	18, 128, 233 18, 617, 630 23, 343, 151	3, 132, 970 2, 515, 745 3, 173, 885	5, 867, 516 8, 080, 467 15, 180, 510	592, 238 252, 400 548, 600	9, 478, 459 6, 680, 017 11, 498, 311	4, 145, 803 4, 346, 954 6, 211, 797	6, 952, 382 6, 380, 020 11, 007, 264	2, 909, 693 2, 633, 295 3, 218, 293	10, 538, 579 11, 598, 269 14, 371, 545	1 2 3
15, 680, 592 7, 281, 368 11, 218, 837 1, 478, 370 947, 975 1, 292, 560 727, 212 1, 559	8, 545, 771 9, 243, 993 13, 047, 393 1, 566, 746 1, 374, 712 1, 468, 281 882, 258	13, 885, 354 14, 589, 025 19, 765, 025 4, 242, 879 4, 028, 005 3, 578, 103 2, 439, 040 1, 373	2, 253, 670 1, 939, 545 2, 559, 235 879, 200 576, 200 614, 650 512, 875	5, 012, 261 7, 191, 317 14, 295, 355 855, 255 889, 150 885, 155 407, 955	447, 275 185, 400 487, 850 144, 963 67, 000 60, 750 54, 350	8, 009, 774 5, 947, 694 10, 348, 674 1, 468, 685 732, 323 1, 149, 637 955, 110 964	3, 483, 086 3, 901, 484 5, 687, 545 662, 717 445, 470 524, 252 412, 780 531	5, 996, 137 5, 634, 640 9, 922, 200 956, 245 745, 380 1, 085, 064 624, 060 607	2, 191, 448 2, 114, 645 2, 655, 668 718, 245 518, 650 562, 625 361, 530 367	8, 025, 784 9, 323, 430 11, 971, 905 2, 512, 795 2, 274, 839 2, 399, 640 1, 673, 869 1, 671	4 5 6 7 8 9 10 11
9, 805 4, 824 6, 734 15, 23 8, 64 11, 90	11, 465 11, 799 13, 746 18, 69 17, 41 33, 45	12, 307 12, 478 16, 439 89, 16 97, 61 105, 53	10, 205 10, 185 9, 736 42, 32 35, 16 48, 53	9, 388 12, 929 22, 523 11, 87 18, 86 30, 96	17, 419 15, 775 20, 319 40, 97 22, 39 35, 62	6, 461 9, 824 14, 126 37, 53 32, 99 49, 57	6, 398 13, 213 14, 022 11, 86 7, 11 14, 30	11, 106 10, 257 14, 815 21, 19 33, 05 41, 81	7, 167 7, 175 9, 117 11, 18 11, 95 16, 31	6, 043 7, 089 8, 410 56. 07 66. 91 84. 65	12 13 14 15 16 17
1, 590, 569 505, 719 947, 605	823, 895 545, 152 862, 049	1, 078, 663 907, 505 1, 517, 998	257, 144 185, 552 223, 023	522, 367 698, 297 446, 526	15, 440 8, 150 29, 960	706, 953 277, 314 594, 970	394, 569 210, 960 262, 236	449, 892 244, 750 538, 004	347, 175 199, 395 240, 746	954, 450 730, 725 932, 502	18 19 20
17, 150, 962 12, 493, 697 8, 000 17, 700	9, 560, 462 13, 572, 124 552, 055 943, 550	17, 912, 473 23, 254, 131 215, 760 89, 020	3, 110, 470 3, 173, 885 22, 500	5, 862, 396 15, 180, 510 5, 120	592, 238 548, 600	9, 380, 909 11, 498, 311 97, 550	4, 016, 828 6, 211, 797 128, 975	6, 662, 232 10, 806, 854 290, 150 200, 410	2, 888, 693 3, 218, 293 21, 000	10, 472, 929 14, 281, 945 65, 650 89, 600	21 22 23 24
5, 539, 758 3, 429, 067 6, 110, 166 3, 185, 438 128, 140 21, 500	3, 008, 803 3, 388, 925 2, 217, 486 2, 117, 530 128, 275 420, 000	7, 900, 122 8, 764, 160 2, 934, 859 1, 982, 570 377, 358 264, 000	1, 655, 630 1, 833, 075 560, 830 241, 300 121, 500 1, 550	1, 466, 518 2, 842, 211 2, 328, 683 3, 188, 896 214, 300 97, 800	183, 905 76, 000 96, 500 13, 000 236, 733 120, 000	4, 178, 632 3, 500, 770 2, 289, 872 1, 406, 866 996, 310 588, 000	1, 275, 467 3, 176, 310 566, 273 764, 034 950, 610	1, 236, 039 1, 521, 530 1, 647, 270 1, 218, 275 490, 670 156, 800	1, 374, 511 1, 561, 690 859, 903 518, 290 25, 700 14, 000	6,008,215 6,800,774 1,371,169 1,256,600 373,997 658,500	25 26 27 28 29 30
5, 380, 898 1, 593, 328 443, 520 133, 860 4, 937, 378 1, 459, 468	4, 757, 953 4, 692, 250 441, 111 440, 200 4, 316, 842 4, 252, 050	6, 915, 894 7, 606, 900 1, 048, 062 1, 102, 635 5, 867, 832 6, 504, 265	795, 010 439, 820 284, 600 139, 320 510, 410 300, 500	1, 857, 955 1, 951, 560 166, 080 112, 600 1, 691, 875 1, 838, 960	75, 100 43, 400 20, 100 38, 400 55, 000 5, 000	2, 013, 645 1, 184, 381 672, 245 201, 490 1, 341, 400 982, 891	1, 353, 453 406, 610 643, 545 143, 660 709, 908 262, 950	3, 668, 403 3, 483, 415 429, 151 154, 100 3, 239, 252 3, 329, 315	649, 579 539, 315 403, 030 236, 440 246, 549 302, 875	2, 785, 198 2, 882, 395 640, 700 334, 750 2, 144, 498 2, 547, 645	31 32 33 34 35 36
524, 449 587, 142 7, 110 471, 868 30, 341 441, 527	272, 215 149, 665 15, 715 386, 300 42, 125 344, 175	475, 083 169, 720 19, 153 414, 707 50, 825 363, 882	168, 220 23, 010 10, 543 55, 371 18, 831 36, 540	120, 465 211, 058 10, 250 180, 594 13, 445 167, 149	7, 255 1, 035 5, 500 1, 650 800 850	324, 167 196, 489 33, 525 152, 772 60, 668 92, 104	160, 630 77, 556 16, 930 139, 453 68, 186 71, 267	80, 067 114, 040 13, 775 242, 010 38, 130 203, 880	158, 658 117, 697 1, 500 69, 320 38, 000 31, 320	592, 143 130, 942 20, 045 211, 320 53, 035 158, 285	37 38 39 40 41 41 42
El Paso	Fremont	Garfield	Gilpin	Grand	Gunnison	Hinsdale	Huerfano	Jackson	Jefferson	Kiowa	
17, 319, 833 16, 918, 582 21, 631, 734	7, 189, 054 6, 347, 550 6, 140, 674	8, 472, 775 8, 296, 290 11, 271, 300	149, 870 174, 875 193, 985	3, 172, 063 2, 812, 890 3, 284, 240	4, 129, 000 3, 429, 575 4, 235, 182	385, 645 306, 920 353, 800	4, 760, 629 4, 500, 547 7, 071, 363	3, 430, 876 3, 131, 620 5, 680, 992	24, 106, 053 21, 873, 245 10, 286, 253	5, 529, 623 5, 841, 300 8, 160, 370 4, 786, 953	1 2 3 4
13, 497, 023 13, 860, 102 18, 271, 071 3, 822, 810 3, 058, 480 3, 360, 663 1, 966, 570 1, 365	4, 992, 569 4, 618, 950 4, 665, 654 2, 196, 485 1, 728, 600 1, 475, 020 1, 526, 097 1, 162	6, 583, 387 6, 788, 140 9, 554, 095 1, 889, 388 1, 508, 150 1, 717, 205 1, 141, 541 942	127, 885 138, 100 148, 535 21, 985 36, 775 45, 450 13, 070	2, 547, 063 2, 311, 960 2, 934, 090 625, 600 500, 930 350, 150 311, 515	3, 306, 310 2, 751, 125 3, 472, 082 822, 690 678, 450 763, 100 390, 820	306, 910 254, 270 311, 550 78, 735 52, 650 42, 250 39, 610	4, 039, 094 3, 792, 890 6, 188, 935 721, 535 707, 657 882, 428 392, 190 703	2, 895, 366 2, 703, 020 5, 266, 332 535, 510 428, 600 414, 660 243, 835	17, 120, 512 16, 310, 465 15, 289, 533 6, 985, 541 5, 562, 780 3, 996, 720 4, 110, 550 1, 711	5, 182, 425 7, 513, 185 742, 670 658, 875 647, 185 385, 015	5 6 7 8 9 10 11
11, 839 10, 708 13, 769 16. 17 18. 59 23. 54	5, 661 5, 632 6, 056 19, 60 18, 97 26, 77	8, 348 8, 940 12, 129 33, 65 37, 06 58, 20	4, 408 3, 721 4, 731 10, 43 9, 16 13, 04	13, 854 10, 457 12, 393 14. 94 18. 78 27. 50	11, 159 9, 580 11, 264 19, 13 23, 74 34, 83	8, 765 8, 077 8, 845 21, 26 22, 83 33, 27	6, 264 4, 487 7, 412 9, 60 10, 11 18, 30	16, 901 20, 074 31, 214 10, 68 13, 25 24, 26	92, 83 84, 22 77, 17	9, 550 8, 441 12, 216 11, 97 12, 20 18, 93	15 16 17
1, 031, 391 819, 442 1, 104, 639	431, 583 353, 310 416, 303	591, 639 507, 437 798, 828	15, 240 9, 130 18, 751	185, 745 161, 235 175, 390	296, 685 238, 013 329, 398	32, 885 22, 985 19, 900	358, 398 260, 404 427, 318	225, 160 158, 606 193, 195	972, 824 734, 575 1, 046, 930	436, 017 373, 915 326, 083	20
17, 282, 953 21, 561, 814 36, 880 69, 920	7, 189, 054 6, 129, 824 10, 850	8, 472, 775 11, 271, 300	149, 870 193, 985	3, 172, 663 3, 284, 240	4, 129, 000 4, 234, 182 1, 000	382, 645 353, 800 3, 000	4, 756, 629 7, 046, 203 4, 000 25, 160	3, 430, 876 5, 680, 992	24, 029, 253 19, 144, 953 76, 800 141, 300	5, 529, 623 8, 160, 370	21 22 23 24
5, 065, 594 6, 270, 512 4, 375, 949 4, 020, 845 3, 269, 474 1, 815, 300	3, 648, 878 3, 480, 535 1, 711, 256 1, 580, 665 654, 420 207, 040	4, 715, 380 4, 933, 140 1, 017, 690 1, 298, 300 443, 200 291, 500	72, 610 126, 590 25, 580 24, 035 14, 100	1, 271, 510 1, 642, 440 1, 348, 713 709, 900 296, 030 87, 000	95, 700 23, 500	234, 325 164, 340 109, 220 82, 080 2, 500	2, 495, 386 2, 774, 758 1, 575, 809 909, 413 125, 000 87, 200	1, 190, 808 1, 316, 900 1, 189, 360 805, 950 757, 390 685, 170	12, 599, 255 12, 640, 020 3, 163, 350 2, 561, 100 2, 700, 000 1, 871, 150	1, 523, 770 2, 067, 180 2, 026, 215 1, 510, 520 557, 000 862, 400	29 30
4, 608, 816 4, 811, 925 1, 570, 921 1, 420, 170 3, 037, 895 3, 391, 755	1, 174, 505 1, 079, 310 616, 340 502, 500 558, 165	1, 110, 100	8, 400 9, 500	256, 410 373, 550 78, 800 91, 700 177, 610 281, 850	371, 340 302, 050 196, 800 159, 160 174, 540	42, 100 58, 000 30, 100 12, 000 58, 000	520, 681	174,000	5, 643, 448 4, 800, 975 2, 286, 800 1, 880, 500 3, 356, 648 2, 920, 475	i	33 34 35 36
335, 432 294, 797 81, 872 319, 290 87, 937 231, 353	95, 922 19, 553	365, 891 75, 425 13, 073 137, 250 51, 820 85, 430	7, 945 1, 725 550 5, 020 4, 920 100	10, 235 2, 225	222, 005 39, 695 3, 225 31, 760 21, 135 10, 625	1,540	50, 070 18, 265	95, 360 75, 860 34, 140 19, 800 8, 900 10, 900	525, 475 162, 062 74, 226 211, 061 75, 521 135, 540	4, 000 134, 622 17, 920	39 40 41

# COUNTY TABLE III.—VALUE OF FARM LAND AND BUILDINGS, AND IMPLEMENTS AND

	ITEM (See definitions in Introduction)		Kit Carson	Lake	La Plata ¹	Larimer	Las Animas
1 2 3	Value of land and buildings, total	dollars dollars dollars	14, 396, 018 13, 742, 318 20, 550, 988	241, 389 156, 300 221, 800	6, 643, 259 5, 514, 565 7, 310, 267	28, 541, 224 30, 360, 443 39, 420, 326	12, 260, 863 8, 798, 980 14, 064, 697
4 5 6 7 8	Land (excluding buildings)		12, 193, 868 12, 036, 558 18, 741, 950 2, 202, 150 1, 705, 760	198, 569 119, 050 185, 430 42, 820 37, 250 36, 370	5, 002, 878 4, 195, 120 5, 958, 177 1, 640, 381 1, 319, 445 1, 352, 090 898, 115	22, 987, 797 25, 803, 740 34, 692, 185 5, 553, 427 4, 556, 703	10, 715, 890 7, 685, 851 12, 682, 725 1, 544, 973 1, 163, 629
9 10 11	Farmers' dwellings	1920 dollars 1930 dollars 1930 number	1, 809, 038 1, 128, 520 1, 511	17, 645 40	1,000	4, 556, 703 4, 728, 140 3, 161, 770 1, 718	1, 431, 972 745, 600 1, 539
12 13 14 15 16 17	Land and buildings, per farm		8, 832 9, 162 14, 066 14, 85 18, 14 28, 16	5, 486 5, 789 7, 393 11. 67 11. 56 17. 24	5, 722 5, 668 6, 838 18. 50 20. 52 23. 97	15, 528 16, 718 20, 521 40, 87 52, 99 53, 96	6, 974 4, 529 6, 153 6. 36 7, 47 10. 80
	Value of implements and machinery	1930dollars 1925dollars 1920dollars	1, 304, 837 954, 449 961, 266	30, 890 14, 295 22, 090	630, 904 298, 695 548, 944	1, 941, 348 1, 582, 892 2, 013, 478	836, 040 444, 808 714, 441
21 22 23 24			14, 396, 018 20, 550, 988	241, 389 221, 800	6, 509, 913 7, 145, 467 133, 346 164, 800	28, 541, 224 39, 353, 325 67, 000	12, 219, 713 14, 044, 597 41, 150 20, 100
25 26 27 28 29 30	Values, by tenure of farm operator: Land and buildings— Full owners		2, 726, 860 3, 638, 050 5, 566, 689 4, 948, 655 305, 760 121, 600	100, 285 82, 300 64, 490 35, 800 16, 599	2, 972, 859 3, 098, 655 1, 469, 570 997, 910 170, 600 11, 000	11, 268, 170 11, 740, 104 5, 069, 140 4, 427, 399 800, 914 1, 260, 400	3, 433, 983 4, 418, 165 4, 688, 782 2, 064, 650 1, 022, 518 308, 340
31 32 33 34 35 36	Tenants  Cash tenants  Other tenants	1930 dollars 1925 dollars 1930 dollars 1925 dollars 1930 dollars	5, 796, 709 5, 034, 013 217, 800 268, 865 5, 578, 909	60, 015 38, 200 48, 015 38, 200 12, 000	2, 030, 230 1, 407, 000 790, 380 364, 300 1, 239, 850 1, 042, 700	11, 403, 000 12, 932, 540 1, 081, 420 841, 850 10, 321, 580 12, 090, 690	3, 115, 580 2, 007, 825 1, 284, 855 490, 690 1, 880, 725 1, 517, 135
37 38 39 40 41 42	Implements and machinery— Full owners Part owners Managers Tenants Cash tenants Other tenants		234, 390 522, 645 39, 150 508, 652 15, 112 493, 540	15, 785 6, 630 1, 460 7, 015 7, 015	313, 847 142, 157 13, 170 161, 730 64, 132 97, 598	823, 226 357, 274 39, 675 721, 173 66, 665 654, 508	288, 837 312, 905 20, 670 213, 628 66, 614 147, 014
	(See definitions in Introduction)	A Company	Phillips	Pitkin	Prowers	Pueblo	Rio Blanco
1 2 3	Value of land and buildings, total	1930dollars 1925dollars 1920dollars	11, 796, 670 13, 541, 085 21, 154, 427	1, 684, 765 1, 561, 790 2, 000, 210	14, 871, 233 11, 895, 403 21, 321, 622	15, 323, 482 14, 059, 494 27, 664, 475	5, 077, 685 4, 240, 905 5, 755, 348
4 5 6 7 8 9	Land (excluding buildings)  Buildings (including dwellings)  Farmers' dwellings  Farms reporting		9, 944, 970 11, 423, 930 19, 540, 682 1, 851, 700 2, 117, 155 1, 613, 745 983, 007	1, 375, 030 1, 318, 040 1, 494, 855 309, 735 243, 750 505, 355 148, 277	12, 601, 887 10, 174, 623 19, 162, 307 2, 179, 346 1, 720, 780 2, 150, 315 1, 150, 310	12, 641, 017 11, 823, 044 24, 974, 392 2, 682, 465 2, 236, 450 2, 690, 083 1, 575, 895 1, 341	4, 197, 800 3, 442, 895 4, 986, 498 879, 885 798, 010 768, 850 478, 075
11 12 13 14 15 16 17	Average values:  Land and buildings, per farm  Land and buildings, per acre	1930 dollars 1925 dollars 1920 dollars	15, 400 16, 063	9, 360 9, 408 11, 174 28, 13 30, 34 40, 50	10, 761 9, 963 14, 514 26, 34 24, 34	10, 403 9, 165 15, 150 12, 30 16, 32 27, 85	11, 727 10, 050 10, 718 15, 08 18, 86 25, 73
18 19	Value of implements and machinery	1930dollars	1, 201, 783 885, 100	195, 715 114, 720 142, 165	1, 208, 892 557, 718 1, 012, 076	1, 122, 781 718, 040 1, 201, 273	358, 142 294, 660 427, 346
21 22 23 24	Value, by color of farm operator:  Land and buildings	1930dollars 1920dollars 1930dollars 1920dollars	11, 796, 670 21, 154, 427	1, 684, 165 1, 990, 710 600 9, 500	14, 839, 233 21, 313, 622 32, 000 8, 000	15, 286, 782 27, 657, 775 36, 700 6, 700	5, 076, 685 5, 761, 348 1, 000 4, 000
25 26 27 28 29 30	Values, by tenure of farm operator:  Land and buildings—  Full owners.  Part owners  Managers.	1930dollars 1925dollars 1930dollars	1, 953, 710	1, 212, 375 939, 490 144, 140 164, 300	3, 618, 565 4, 149, 985 3, 635, 000 2, 478, 031 238, 100 352, 800	4, 972, 182 4, 982, 224 5, 419, 557 3, 361, 945 1, 006, 390 1, 299, 255	2, 790, 941 2, 942, 605 1, 054, 035 651, 000 550, 750 169, 000
31 32 33 34 35 36	Tenants	1930 dollars 1925 dollars 1930 dollars 1925 dollars 1930 dollars 1930 dollars 1925 dollars	4, 722, 710 5, 539, 340 234, 565 155, 650 4, 488, 145 5, 383, 690	328, 250 458, 000 72, 350 74, 500 255, 900 383, 500	7, 379, 568 4, 914, 587 536, 125 367, 930 6, 843, 443 4, 546, 657	3, 925, 353 4, 416, 070 1, 598, 980 1, 225, 110 2, 326, 373 3, 190, 960	681, 959 478, 300 258, 655 110, 800 428, 304 367, 500
37 38 39 40 41	Implements and machinery— Full owners Part owners Managers Tenants Cash tenants Other tenants		177, 350 564, 083 8, 700 451, 650 26, 050 425, 600	103, 540 9, 150 23, 025 7, 600 15, 425	361, 900 283, 750 16, 850 546, 392 39, 500 506, 892	394, 419 338, 615 96, 090 293, 657 118, 504 175, 153	224, 959 89, 648 31, 592 51, 943 17, 840 84, 103

¹ See footnote, 1, p. 250. ² "White" includes Mexicans and "Colored" includes Negroes, Indians, Chinese, Japanese, and all other nonwhite races.

MACHINERY, 1930, 1925, AND 1920, BY COLOR AND BY TENURE OF FARM OPERATOR—Continued

Lincoln	Logan	Mesa	Mineral	Moffat	Montezuma	Montrose	Morgan	Otero	Ouray	Park	T
13, 345, 855 16, 871, 410 24, 078, 168	25, 931, 038 23, 634, 566 41, 462, 007	16, 205, 224 12, 990, 574 16, 034, 577	643, 255 289, 215 359, 300	5, 670, 029 4, 127, 395 8, 394, 431	5, 046, 342 3, 478, 623 5, 543, 230	7, 832, 094 8, 374, 103 13, 690, 795	19, 736, 549 18, 064, 011 27, 648, 440	13, 360, 386 14, 455, 534 20, 067, 756	1, 052, 268 1, 579, 750 1, 925, 035	4, 018, 412 8, 424, 420 3, 505, 280	2 1 2 2 3 3
11, 656, 589 15, 307, 702 21, 409, 463 1, 689, 266 1, 563, 708 2, 668, 705 895, 475 1, 132	22, 002, 394 20, 247, 218 38, 017, 467 3, 928, 644 3, 387, 348 3, 444, 550 2, 132, 675 1, 746	12, 004, 369 9, 745, 965 12, 723, 329 4, 200, 855 3, 244, 609 3, 311, 248 2, 895, 095 2, 430	38,000 40	4, 661, 149 3, 426, 540 7, 430, 721 1, 008, 880 700, 855 963, 710 505, 305 750	3, 890, 555 2, 722, 808 4, 512, 810 1, 155, 787 755, 815 1, 030, 420 721, 155 893	5, 803, 647 6, 295, 044 11, 481, 042 2, 028, 447 2, 079, 059 2, 209, 753 1, 272, 910 1, 240	16, 252, 259 15, 065, 041 24, 830, 313 3, 484, 290 2, 998, 970 2, 818, 127 1, 920, 690 1, 445	10, 636, 308 11, 730, 057 17, 514, 690 2, 724, 078 2, 725, 477 2, 553, 066 1, 589, 576 1, 208		3, 105, 597 2, 737, 184 2, 956, 934 912, 815 687, 236 548, 352 375, 710	
10, 833 13, 191 17, 385 11, 16 16, 54 19, 93	14, 055 12, 335 22, 125 26, 97 28, 17 48, 36	6, 081 5, 907 7, 265 46, 96 49, 65 69, 05	12, 865 10, 712 10, 568 25, 21 16, 86 20, 98	1 .	5, 160 4, 778 6, 132 17, 66 18, 84 28, 77	5, 942 5, 885 10, 008 33, 90 44, 84 62, 73	12, 579 10, 676 16, 075 31, 20 31, 70 49, 74	10, 293 10, 187 13, 505 28, 56 33, 73 60, 03	9, 282 9, 752 10, 695 16, 37 20, 14 26, 37	10, 199 15, 637 12, 256 7, 50 10, 20 14, 61	12 13 14 15 16 17
1, 196, 093 689, 612 1, 029, 670	2, 269, 144 1, 450, 900 2, 384, 869	1, 313, 813 981, 843 1, 209, 883	39, 870 25, 010 27, 695	476, 867 306, 480 688, 784	576, 628 201, 760 480, 902	776, 623 655, 901 1, 032, 848	1, 709, 789 1, 172, 956 1, 614, 576	961, 300 927, 872 1, 194, 335	151, 715 98, 395 126, 208	305, 954 255, 634 229, 513	18 19 20
13, 337, 855 24, 055, 768 8, 000 22, 400	25, 834, 638 41, 151, 457 96, 400 310, 550	16, 191, 324 15, 977, 577 13, 900 57, 000	643, 255 359, 300	5, 670, 029 8, 394, 431	5, 045, 542 5, 538, 130 800 5, 100	7, 793, 894 13, 636, 395 38, 200 54, 400	19, 672, 789 27, 378, 150 63, 760 270, 290	12, 559, 006 18, 565, 726 801, 380 1, 502, 030	1, 652, 268 1, 925, 035	4, 018, 412 3, 505, 286	21 22 23 24
2, 693, 305 4, 211, 499 6, 628, 557 7, 932, 926 649, 200 982, 620	5, 136, 198 4, 930, 440 8, 866, 714 8, 154, 151 723, 770 614, 420	10, 805, 770 7, 975, 144 2, 336, 824 2, 334, 010 417, 045 431, 400	322, 750 179, 500 54, 000 45, 475 238, 500 48, 540	2, 496, 714 2, 237, 770 1, 795, 990 1, 285, 625 315, 430 72, 000	2, 419, 386 1, 859, 425 1, 157, 529 789, 680 64, 020 5, 718	3, 629, 572 4, 356, 830 1, 326, 132 761, 133 184, 940 78, 000	6, 000, 199 6, 181, 124 4, 900, 235 3, 419, 327 80, 890 205, 920	4, 257, 782 5, 429, 570 2, 671, 469 3, 160, 774 401, 100 447, 250	1, 039, 358 946, 450 290, 260 183, 200 3, 500 80, 000	1, 625, 514 1, 248, 490 1, 825, 455 1, 375, 250 68, 725 378, 000	25 26 27 28 29 30
3, 383, 793 3, 744, 365 298, 155 584, 270 3, 085, 638 3, 160, 095	11, 204, 356 9, 935, 555 469, 030 463, 380 10, 735, 326 9, 472, 175	2, 645, 585 2, 250, 020 469, 100 368, 560 2, 176, 485 1, 881, 460	28, 005 15, 700 9, 500 1, 500 18, 505 14, 200	1, 081, 895 532, 000 456, 105 134, 200 605, 790 397, 800	1, 405, 407 823, 800 427, 860 144, 200 977, 547 679, 600	2, 691, 450 3, 178, 140 273, 325 277, 600 2, 418, 125 2, 900, 540	8, 665, 225 8, 257, 640 316, 450 367, 990 8, 348, 775 7, 889, 650	6, 030, 035 5, 417, 940 791, 930 473, 550 5, 238, 105 4, 944, 390	319, 150 370, 100 57, 800 96, 000 261, 350 274, 100	498, 718 422, 680 359, 468 298, 980 139, 250 123, 700	31 32 33 34 35 36
267, 314 605, 399 12, 550 310, 830 21, 500 289, 330	465, 117 804, 041 42, 669 957, 317 55, 275 902, 042	888, 920 213, 301 22, 655 188, 937 31, 843 157, 094	17, 670 7, 200 13, 350 1, 650 1, 250 400	230, 622 151, 875 16, 100 78, 270 33, 925 44, 345	317, 184 131, 522 2, 647 125, 275 36, 835 88, 440	370, 654 131, 084 16, 570 258, 315 30, 160 228, 155	548, 862 477, 928 12, 000 670, 999 19, 618 651, 381	351, 208 185, 402 13, 750 410, 940 63, 310 347, 630	97, 540 25, 325 1, 000 27, 850 6, 100 21, 750	133, 687 127, 785 1, 890 42, 592 25, 192 17, 400	39
Rio Grande	Routt	Saguache	San Juan 8	San Miguel	Sedgwick	Summit	Teller	Washington	Weld	Yuma	
14, 933, 998 10, 176, 085 17, 340, 043	8, 424, 669 7, 432, 145 10, 763, 065	8, 650, 968 7, 458, 834 10, 954, 145		1, 699, 841 2, 434, 540 2, 165, 750	10, 680, 721 9, 003, 295 13, 012, 585	729, 900 753, 800 741, 250	1, 377, 791 1, 295, 540 1, 575, 701	15, 063, 272 21, 299, 529 32, 740, 702	74, 876, 659 69, 978, 120 112, 249, 669	22, 240, 082 24, 144, 908 40, 181, 355	1 2 3
12, 254, 025 8, 333, 907 15, 224, 912 2, 679, 973 1, 842, 178 2, 115, 131 1, 296, 290 670	6, 932, 029 6, 276, 965 9, 559, 075 1, 492, 640 1, 155, 180 1, 203, 990 749, 635 873	887, 420 859, 218		1, 366, 576 2, 006, 015 1, 869, 175 333, 265 428, 525 296, 575 173, 355 248	9, 114, 206 7, 648, 345 11, 857, 885 1, 566, 515 1, 354, 950 1, 155, 200 753, 290 522	550, 850 610, 850 629, 650 179, 050 142, 950 111, 600 92, 300 56	1, 103, 861 1, 045, 945 1, 332, 281 273, 930 249, 595 243, 420 153, 980 218	12, 452, 376 18, 627, 450 29, 260, 296 2, 610, 896 2, 672, 079 3, 480, 406 1, 272, 591 1, 659	62, 030, 565 59, 480, 778 99, 425, 776 12, 846, 094 10, 497, 342 12, 823, 893 6, 672, 245 5, 091	18, 478, 893 21, 021, 648 36, 522, 648 3, 761, 189 3, 123, 260 3, 658, 707 1, 814, 475 2, 005	4 5 6 7 8 9 10
20, 458 19, 021 28, 756 73, 90 62, 52 87, 03	9, 078 8, 911 11, 623 15, 96 19, 58 29, 83	21, 557 25, 357 19, 02 18, 42		6, 463 6, 652 6, 484 9, 94 13, 63 16, 86	19, 073 14, 246 26, 720 34, 74 33, 52 55, 48	11, 966 10, 925 10, 295 22, 65 27, 39 28, 34	5, 789 6, 965 6, 303 10. 26 11. 62 12. 85	8, 593 10, 736 15, 917 12, 17 18, 97 30, 07	13, 721 12, 474 19, 471 37, 86 46, 79 63, 89	10, 525 10, 484 18, 440 16. 50 19. 28 33, 38	12 13 14 15 18 17
1, 230, 645 664, 153 1, 052, 876	665, 166 505, 857 786, 106			171, 480 174, 995 159, 875	1, 138, 368 483, 350 794, 150	62, 660 46, 525 64, 901	105, 696 96, 745 103, 015	1, 372, 716 1, 334, 048 2, 081, 929	6, 446, 662 3, 760, 667 7, 194, 455	2, 025, 958 1, 485, 529 2, 312, 589	18 19 20
14, 918, 998 17, 340, 043 15, 000	8, 421, 669 10, 751, 065 3, 000 12, 000			1, 689, 841 2, 165, 750 10, 000	10, 453, 921 12, 841, 485 226, 800 171, 100	729, 900 741, 250	1, 376, 591 1, 575, 701 1, 200	15, 033, 352 32, 660, 562 29, 920 80, 140	73, 693, 739 110, 208, 674 1, 182, 920 2, 040, 995	22, 232, 882 40, 181, 355 7, 200	21 22 23 24
6, 735, 500 5, 578, 060 3, 106, 355 1, 549, 250 641, 498 457, 685	3, 139, 109 3, 661, 950 2, 333, 200 1, 786, 980 349, 230 640, 000	3, 296, 994 1, 746, 758 1, 601, 830 1, 832, 515		714, 519 1, 751, 920 653, 782 486, 270 62, 000 3, 500	1, 908, 375 2, 868, 700 4, 168, 604 1, 698, 100 30, 000 686, 400	438, 600 693, 300 124, 000	644, 266 710, 380 464, 875 249, 460 67, 000 100, 000	2, 569, 145 5, 246, 334 7, 259, 159 9, 962, 195 79, 660 258, 680	19, 479, 289 22, 911, 167 13, 836, 192 7, 699, 278 613, 010 1, 479, 960	5, 382, 950 7, 027, 398 8, 880, 772 9, 269, 220 415, 820 209, 300	25 26 27 28 29 30
4, 450, 645 2, 591, 090 631, 250 421, 160 3, 819, 395 2, 169, 930	2, 603, 130 1, 343, 215 1, 068, 185 198, 740 1, 534, 945 1, 144, 475	447, 700 152, 100 1, 771, 635 1, 151, 910		269, 540 192, 850 92, 500 76, 500 177, 040 113, 350	4, 573, 742 3, 750, 095 215, 317 160, 600 4, 358, 425 3, 589, 495	76, 500 60, 500 27, 500 40, 000 49, 000 20, 500	201, 650 235, 700 64, 600 60, 600 137, 050 175, 100	5, 155, 308 5, 832, 320 220, 470 230, 250 4, 934, 838 5, 602, 070	40, 948, 168 37, 887, 725 1, 397, 656 1, 369, 100 39, 550, 512 36, 518, 625	7, 560, 540 7, 638, 990 319, 740 226, 320 7, 240, 800 7, 412, 670	31 32 33 34 35 36
588, 925 247, 835 31, 550 362, 335 67, 475 294, 860	297, 090 173, 778 28, 230 166, 088 53, 878 112, 190	252, 374 124, 885 46, 448 174, 043 37, 570 136, 473		81, 337 59, 215 5, 200 25, 728 7, 323 18, 405	186, 841 439, 132 1, 000 511, 395 19, 400 491, 995	42, 460 11, 450 4, 650 4, 100 2, 800 1, 300	56, 081 26, 230 3, 575 19, 810 6, 205 13, 605	231, 092 650, 542 3, 915 487, 167 13, 775 473, 392	1, 742, 388 1, 549, 457 44, 029 3, 110, 788 96, 654 3, 014, 134	452, 478 885, 117 23, 300 666, 063 25, 886 639, 177	37 38 39 40 41 42

COUNTY TABLE IV.—HORSES, MULES, CATTLE, AND SWINE ON FARMS, 1930, 1925,

[Other classes of livestock and livestock

=	ITEM		<del></del>			ther classes o		
	(See definitions in Introduction)	THE STATE	Adams	Alamosa	Arapahoe	Archuleta	Baca	Bent
1 2 3 4 5 6 7 8 9 10 11 12 13 14 15	Horses on farms, Apr. 1, 1930, total number.  Colts born between Jan. 1 and Apr. 1, 1930 farms reporting.  Colts born in 1929 (yearlings) farms reporting.  Colts born in 1928 (2-year-olds) number.  Horses born before 1928 farms reporting.  Horses and colts on farms, Apr. 1, born before Jan. 1, 1930 number.  Horses and colts on farms, Jan. 1, 1925 number.  Colts under 2 years of age, 1925 number.	2, 762 18, 245 8, 486 16, 538 7, 584 290, 254 47, 407 325, 337 365, 425 420, 704 33, 597	8, 107 70 58 305 155 371 151 7, 361 1, 501 8, 037 9, 376 10, 117 747 1, 830 8, 629	3, 010 39 30 271 91 245 44 2, 455 2, 971 2, 602 2, 789 309 609	4, 344 40 34 172 88 149 77 3, 974 4, 295 5, 088 5, 741 298 1, 042 4, 790	1,960 7 7 91 83 120 66 1,742 345 1,953 2,186 2,186 447 1,860	12, 719 275 147, 861 334 668 249 10, 915 1, 33, 442 13, 442 13, 429 1, 636 2, 798 11, 806	6, 836 97 507 222 486 218 5, 683 774 6, 676 6, 125 7, 554 7, 540 1, 767
16 17 18 19 20 21 22 23 24 25 26 27 28 30 31 32	Horses 2 years old and over, 1925	29, 124 384 293 2, 253	8, 287 613 5 46 46 25 55 22 507 172 608 676 496 120 95	2, 293 2, 180 510 5 5 5 5 491 97 510 231 236 13 7 218 199	280 8 8 4 25 114 16 6 231 93 272 455 360 777 52 378 308	2,025 71 71 1 3 3 3 64 22 70 67 67 3 10 48 57	10, 494  1, 284  30  23  137  62  120  45  997  293  1, 254  3, 164  2, 465  468  2, 580  1, 997	5, 787 780 24 16 111 48 112 34 533 178 756 1, 237 789 296 219 941 570
33 34 35 36 37 38 39 40 41 42 43 44 45	Farms reporting horses and (or) mules, 1930	48, 580 51, 707 1, 454, 352 173, 076 29, 688 195, 355 18, 897 202, 705 27, 323 25, 811 12, 574 80, 301 4, 251	1, 529 1, 586 19, 632 2, 920 1, 322 275 2, 948 657 411 313 279 35	388 284 15, 774 1, 910 241 2, 036 183 2, 254 231 89 803 45	782 835 18, 393 2, 430 466 1, 836 208 2, 472 420 423 167 673 424	353 297 12, 366 871 149 2, 509 138 2, 062 173 201 85 1, 101 39	1, 359 1, 581 35, 678 6, 710 1, 091 3, 363 521 5, 291 854 482 421 66	793 813 22,759 3,241 415 3,045 274 2,875 389 340 123 731
46 47 48 49 50 51 52 53 54 55	Heifers born in 1928 (2-year-olds)— Kept mainly for milk production Kept mainly for beef production Cows and heifers born before 1928— Kept mainly for milk production  Kept mainly for milk production  farms reporting.	29, 183 1, 134 47, 661 14, 913 97, 105 6, 761 218, 933 40, 025 384, 272 9, 658	37 7 1,503 388 722 90 7,153 1,083 2,337 109	217 12 455 137 1,336 57 1,979 341 4,533 77	1, 245 20 1, 304 288 697 51 5, 339 705 1, 975 56	34 7 239 72 806 58 967 188 3,576 115	122 19 1, 090 364 2, 395 191 5, 846 1, 045 9, 811 466	58 174 20 679 233 1, 704 107 2, 871 600 7, 099
56 57 58 59 60 61 62	Cattle on farms, Apr. 1, born before Jan. 1, 1930 number. Cattle on farms, Jan. 1, 1925 number.  1920 number.  Cows and heifers 2 years old and over number.  Kept mainly for milk production, 1925 number.  Kept mainly for beef production, 1925 number.  Swine on farms, Apr. 1, 1930, total number.  Pigs born between Jan. 1 and Apr. 1, 1930 number.	1, 281, 276 1, 436, 150 1, 756, 616 159, 226 192, 234 523, 907 529, 186 462, 301 163, 782	16, 712 22, 263 23, 450 6, 589 7, 296 6, 106 3, 734 20, 448 4, 581	13, 864 26, 296 16, 343 655 946 7, 799 6, 121 6, 239 2, 238	15, 963 17, 206 23, 862 7, 933 5, 398 1, 815 3, 970 5, 206 1, 731	11, 495 12, 501 15, 905 660 272 4, 245 5, 174 1, 824 553	28, 968 29, 803 43, 832 1, 465 4, 677 14, 329 16, 026	19, 518 22, 225 28, 008 2, 224 3, 987 11, 068 9, 196 7, 184 3, 159
64 65 66 67 68 69 70 71 72	Sows and gilts farrowing bet. Jan. 1 and June 1, 1930	105, 782 10, 522 62, 763 15, 703 235, 756 20, 862 298, 519 492, 962 449, 866	233 1, 686 328 14, 181 484 15, 867 23, 193 15, 222	1, 086 1, 086 195 2, 915 204 4, 001 4, 610 5, 530	1,751 119 583 135 2,892 287 3,475 8,739 7,404	67 205 66 1,066 175 1,271 1,291 3,095	4, 226 366 1, 415 430 7, 944 790 9, 359 10, 010 8, 792	3, 100 820 242 3, 205 281 4, 025 5, 422 4, 378
73 77 76 77 78 77 78 77 78 88 88 88 88 88 88 88	Chickens over 3 months old, on farms, April, 1930	3, 653, 054 49, 001 27, 343, 356 13, 561, 043 14, 172, 375 17, 572, 775 6, 352, 073 1, 330, 917 48, 675 6, 333, 339 48, 675 6, 333, 339 22, 26, 813 23, 003 784, 711 3, 061, 768 12, 194	134, 488 1, 603 1, 607, 698 648, 911 435, 917 695, 410 10, 653 237, 665 1, 654 195, 426 122, 011 87, 075 889 27, 162 133, 439 402	23, 707 378 172, 512 71, 050 58, 504 93, 975 30, 239 10, 061 362 32, 813 355 17, 511 16, 115 9, 797 147 2, 964 17, 830	137, 378 1, 040 1, 078, 271 639, 062 333, 060 826, 649 761 161, 228 74, 181 1, 032 255, 509 1, 015 137, 121 85, 655 112, 282 561 126, 274 196, 681	10, 517 319 69, 225 48, 733 68, 663 22, 878 127 23, 599 5, 057 306 13, 393 265 8, 618 13, 626 2, 424 01 2, 250 1, 783 23	102, 199 1, 387 671, 542 479, 120 399, 555 398, 818 932 137, 103 44, 651 1, 380 172, 776 141, 215 126, 108 46, 052 569 12, 551 61, 225 244	64, 452 496, 693 257, 829 282, 330 107, 329 30, 596 105, 951 87, 926 70, 798 28, 262 364 11, 833 42, 001

¹ Including estimates for incomplete reports.

AND 1920; CHICKENS ON FARMS, 1930; AND CHICKEN EGGS, 1929, 1924, AND 1919 products are shown in Table IX]

Boulder	Chaffee	Cheyenne	Clear Creek	Conejos	Costilla	Crowley	Custer	Delta	Denver	Dolores	Douglas	Engre	Elbert	
4, 417 48 38 177 121 175 99 4, 017 919 4, 3399 5, 840 7, 367 416 1, 260 5, 424 6, 107	1, 198 8 8 67 34 58 26 1, 047 216 1, 172 1, 507 1, 973 1, 327 1, 597	5, 467 83 48 393 169 393 164 4, 598 550 5, 384 4, 646 5, 770 389 1, 370 4, 257	257 1 1 14 6 7 3 235 27 256 107 138 0 25 98	4, 752 77 87 233 158 235 131 4, 202 4, 676 3, 323 4, 736 478 871 2, 845 3, 805	1, 971 13 111 130 90 119 79 1, 709 1, 958 1, 824 2, 079 270 335 1, 554	3, 636 61 45 260 127 218 112 3, 097 528 3, 575 3, 450 4, 256 4, 256 4, 256 3, 163 3, 163 3, 163	2,076 12 11 108 62 108 59 1,848 320 2,064 2,008 2,120 1,859 1,859	5, 830 53 46 242 1144 232 130 5, 303 1, 356 5, 777 6, 388 7, 667 7, 667 1, 336 5, 935 6, 331	112 3 1 4 2 4 1 101 48 109 300 347 1 19 209 328	884 7 65 85 30 53 31 769 166 877 746 951 83 186 663 765	2, 635 23 117 116 55 141 55 2, 355 2, 612 2, 838 3, 574 250 521 2, 583 3, 574	2, 754 21 117 118 66 151 55 2, 464 2, 733 2, 897 2, 667 246 461 2, 652 2, 206	8, 046 37 351 180 323 179 7, 318 1, 126 7, 902 8, 216 8, 608 8, 608 1, 385 7, 593 1, 385 7, 593 7, 221	1 23 4 5 6 7 8 9 10 11 12 14 15 16
381 7 5 23 14 32 12 319 125 374 371 351 73 295 278	39 1 1 1 38 17 39 80 16 5 3 75 12	566 16 12 93 40 54 17 403 121 550 823 520 259 145 564 375	1 1 1 2 1 1 2 1 1	459 4 4 9 6 446 109 459 276 321 21 40 255 281	22 23 3 1 129 62 134 113 163 6 5 107	440 77 4 37 22 38 20 358 119 443 406 440 77 167 329 283	76 1 1 4 3 70 31 74 63 69 5 8 5 8	465 9 8 24 18 39 21 393 167 450 401 401 82 94 319 307	11 11 5 11 42 8 7	86 3 3 2 2 81 41 86 70 84 9 10 61 74	119 3 2 7 3 109 36 119 111 84 15 96 75	76 76 27 76 61 39 3 9 58 30	862 2 2 50 32 57 34 753 261 860 1, 292 1, 470 147 645 1, 145	17 18 19 20 21 22 23 24 25 26 27 28 29 30 31 32
955 1, 171 17, 500 2, 504 702 1, 310 271 2, 766 669 428 286 500 42 370 26	218 229 8, 821 990 139 920 100 1, 248 144 161 72 178 19 75	563 581 28, 394 4, 409 479 3, 932 378 378 38, 858 416 402 206 1, 659 116 257 26	27 16 381 31 12 40 11 54 16 10 9 22 2 5 4	977 611 20, 104 2, 859 414 2, 978 350 350 378 165 589 40 123 15	482 311 3, 828 375 125 469 124 476 158 75 40 119 30 92	547 568 14, 230 2, 205 2, 265 1, 467 170 1, 682 263 179 97 560 33 958 16	327 341 11,580 1,419 201 1,177 148 1,666 198 227 132 28 78	1, 398 1, 434 29, 443 2, 873 4, 021 4, 021 750 572 291 1, 504 91 511 18	49 122 1,022 122 20 119 9 177 20 18 13 7 2	174 162 2, 382 264 66 277 62 60 31 123 13 8	345 389 23, 490 2, 770 316 3, 427 222 3, 616 299 467 189 806 50 509	348 326 21, 579 1, 498 208 3, 645 210 2, 947 221 397 115 884 65 1, 415 21	1, 143 1, 213 34, 833 5, 241 894 5, 156 592 5, 071 787 643 515 1, 116 105 924	33 34 35 36 37 38 39 40 41 42 43 44 45 46 47
1, 406 426 497 69 6, 078 1, 065	250 70 748 45 1,005 169	750 203 1, 633 152 3, 737 442	31 10 16 5 81 21	455 146 1, 492 119 2, 216 604	158 85 271 40 697 286	376 145 1, 259 63 1, 537 424	224 61 1,013 108 1,171 176	1, 274 460 1, 958 128 5, 460 1, 312	92 15 8 3 479 40	88 43 167 15 399 133	1, 556 190 1, 022 66 5, 414 321	380 114 2,344 97 1,293 236	1, 837 454 1, 408 162 8, 600 994	48 49 50 51 52 53 54 55
1, 643 89 14, 996 27, 499 28, 859	3, 246 70 7, 831 10, 091 13, 811	7, 757 208 23, 985 20, 303 37, 479 530	92 8 350 154 780	6, 529 211 17, 245 17, 461 19, 583	286 1,096 71 3,453 7,460 6,404	4, 007 93 12, 025 10, 517 16, 026	1, 176 4, 447 147 10, 161 12, 076 14, 733	6, 843 151 26, 565 32, 431 34, 331 4, 673	900 918 1,837	702 22 2, 118 2, 867 4, 386	5, 414 321 3, 903 88 20, 720 21, 314 25, 560 5, 811	6, 776 133 20, 081 18, 410 23, 064	4, 838 229 29, 592 31, 425 43, 409	56 57 58 59
5, 830 7, 763 9, 163 5, 408 2, 660 165 695 192 2, 053 203 2, 748 4, 384 7, 541	1, 052 4, 390 4, 865 4, 144 1, 764 87 556 108 1, 824 2, 132 3, 892 4, 872	4, 046 7, 820 11, 142 7, 009 2, 003 152 932 285 4, 074 3,038 5,006 9, 871 4, 363	46 68 413 6	1, 334 8, 200 7, 921 11, 258 5, 444 355 1, 891 497 3, 923 406 5, 814 7, 595 14, 108	574 3, 522 2, 597 7, 176 2, 570 205 679 140 3, 927 3, 225 4, 606 6, 919 13, 033	2, 428 3, 858 2, 872 4, 731 2, 009 111 517 148 2, 205 232 2, 722 4, 595 6, 185	1,065 5,783 6,037 1,078 390 33 1111 500 577 134 688 999 1,518	4, 434 10, 051 10, 200 0, 342 2, 656 242 859 343 2, 827 555 3, 688 5, 787 10, 644	1, 207 5 18 103 17 4 18 6 68 7 86 316 628	664 662 1, 160 313 58 6 36 13 219 56 255 455 421	5, 581 4, 919 5, 507 1, 881 688 62 171 63 1, 022 1, 193 2, 311 3, 083	740 7, 056 6, 649 1, 961 795 57 345 821 127 1, 166 1, 681 2, 635	8, 643 13, 054 7, 618 11, 027 8, 303 256 1, 438 1, 438 6, 288 6, 288 605 7, 724 11, 367 11, 914	60 61 62 63 64 65 66 67 68 69 70 71 72
133, 980 1, 255 1, 050, 737 788, 479 462, 695 778, 278 247, 691 70, 555 1, 246 257, 479 1, 252 206, 947 127, 924 121, 551 47, 839 168, 397	11, 982 241 93, 146 49, 809 62, 339 47, 482 146 24, 935 5, 533 240 19, 188 22, 815 14, 612 6, 905 10, 184 3, 8892 12, 941 94	57, 691 440, 085 250, 861 154, 566 342, 302 348, 303 84, 298 27, 716 550 67, 852 41, 124 29, 354 6, 039 39, 600 180	1, 147 25 7, 356 1, 875 3, 971 5, 596 21 687 391 1, 422 23 270 993 603 603 1, 450 7	30, 198 714 188, 789 175, 962 142, 833 94, 724 335 55, 421 12, 944 78 39, 099 23, 458 26, 561 7, 261 162 4, 479 18, 317	13, 913 448 90, 411 37, 562 65, 732 35, 582 141 19, 246 5, 891 15, 504 27, 764 13, 343 2, 764 4, 614 47	32, 403 240, 559 240, 559 189, 399 133, 436 150, 956 319 50, 678 16, 001 536 60, 414 43, 016 21, 608 9, 675 28, 038 112	11, 280 288 71, 768 48, 213 54, 977 32, 077 13, 598 21, 445 5, 187 26, 267 13, 598 10, 232 16, 462 3, 694 3, 258 3, 258 5, 820 62	75, 482 1, 478 633, 130 367, 037 393, 455 390, 668 1, 047 193, 596 41, 286 1, 462 144, 447 1, 447 94, 722 99, 576 56, 683 56, 683 26, 642 43, 111 235	19, 003 106 181, 598 104, 680 71, 970 136, 480 77 38, 956 10, 669 10, 669 10, 669 22, 472 18, 120 29, 455 62 7, 004 17, 751 35	5, 159 146 31, 818 17, 003 15, 202 15, 487 56 1, 011 2, 682 140 6, 897 137 5, 170 5, 936 1, 473 32 92 559 7	30, 847 224, 532 124, 126 132, 531 140, 257 52, 333 15, 351 50, 614 383, 508 16, 926 6, 425 34, 318 126	13, 332 94, 380 77, 889 74, 177 37, 348 10, 900 6, 330 20, 344 20, 344 13, 192 14, 251 5, 097 86 2, 531 9, 485	80, 271 1, 092 592, 478 487, 325 262, 280 383, 989 125, 788 39, 229 1, 088 132, 605 1, 094 101, 220 84, 100 42, 175 534 13, 934 13, 934 76, 402	73 74 75 76 77 78 79 80 81 82 83 84 85 86 87 88 90

County Table IV.—HORSES, MULES, CATTLE, AND SWINE ON FARMS, 1930, 1925, AND

Other classes of livestock and livestock

=	(See definitions in Introduction)	El Paso	Fremont	Garfield	Gilpin	Grand	Gunnison	Hinsdale
11 22 33 44 55 67 78 9 10 11 12 13 14 15 16	Horses on farms, Apr. 1, 1930, total	7, 128 70 49 394 206 365 185 6, 299 1, 126 7, 538 7, 538 8, 552 1, 355 6, 986 6, 970	2, 350 17 15 87 48 87 43 2, 159 681 2, 333 2, 884 3, 338 197 532 2, (87 2, 806	5, 343 69 53 272 145 292 156 4, 710 808 5, 274 7, 304 7, 505 7, 760 1, 637 6, 544 5, 868	88 1 1 5 3 11 6 71 21 1 21 149 149 16 133 133	2, 544 18 12 178 66 135 40 2, 213 210 2, 529 2, 110 2, 813 187 584 1, 929 2, 229	2, 903 17 12 192 88 164 74 2, 530 2, 240 2, 886 3, 245 4, 182 280 736 2, 905 3, 440	Hinsdale  - 333 8 6 25 10 29 12 270 31 325 361 309 59 75 302 234
17 18 19 20 21 22 23 24 25 26 27 28 29 30 31 32	Mules on farms, Apr. 1, 1930, total	1, 405 100 10 25, 17 42 23 1, 328 1, 328 1, 702 1, 752 1, 556 1, 131	9 6 3 3 126 53 138 149 114 10 33 139 81	261 2 2 7 5 12 7 240 72 259 288 246 25 40 263 206	2 2 2 1 1 2 2	1 1 27 11 28 32 36 32 36	2 2 5 3 96 31 103 76 49 12 6 64 43	14 14 1 14 4
35 36 37 38 39 40 41 42 44 45 46 47	Farms reporting horses and (or) mules, 1830	1, 195 1, 399 42, 234 5, 561 882 4, 275 5, 515 768 845 427 3, 104 97 540 18	702 706 17, 178 1, 658 2, 658 2, 696 184 2, 081 322 112 883 51 448 16	827 881 34, 074 2, 589 475 5, 823 415 5, 373 675 5, 10 277 1, 022 120 279 28	24 42 783 76 22 115 110 22 11 7 83 13 27 6	210 224 14, 577 1, 203 139 2, 522 148 2, 562 160 331 109 360 36 13 4	268 332 34, 530 1, 959 210 5, 005 213 5, 203 237 709 135 830 77 198	31 35 2, 547 247 25 400 25 376 28 67 16 64 11 31
48 49 50 51 52 53 54 55 56 57 58	Heifers born in 1928 (2-year-olds)—  Kept mainly for milk production  Kept mainly for beef production  Cows and heifers born before 1928—  Kept mainly for milk production  Rept mainly for milk production  Rept mainly for milk production  Cattle on farms, Apr. 1, born before Jan. 1, 1930  Cattle on farms, Jan. 1, 1925  Cows and heifers 2 years old and over—  Kept mainly for milk production  Rept mainly for milk production  Sept mainly for milk production  Number  1920  Cows and heifers 2 years old and over—  Kept mainly for milk production, 1925  Number  1920  Number  Number	2, 071 457 2, 060 134 9, 492 1, 092 8, 771 200 36, 673 38, 077 48, 918 5, 543 7, 182	388 132 1, 219 76 1, 737 530 6, 346 15, 520 20, 753 24, 554 1, 645 1, 645	797 285 2, 276 159 3, 537 11, 103 31, 485 44, 041 49, 484 3, 434 3, 225	36 12 58 9 9 96 19 171 13 707 539 892 133	279 83 1, 246 66 1, 358 4, 703 4, 703 13, 374 12, 995 18, 388 1, 066 979	396 117 3, 501 120 1, 420 228 15, 314 32, 571 33, 274 36, 942 698 930	22 9 208 17 109 21 1, 023 2, 300 2, 580 3, 301 28
61 62 63 64 65 66 67 68 69 70 71	Kept mainly for beef production, 1925	13, 487 15, 306 7, 429 1, 901 159 957 316 4, 571 5, 528 11, 710 11, 715	10, 102 10, 448 3, 496 1, 298 120 375 140 1, 823 2, 198 1, 669 4, 422	16, 478 15, 515 7, 439 3, 551 218 1, 018	201 308 34 7 1 1 27 5 27 34 64	4, 704 5, 588 397 146 13 59 17 192 51 261 225 490	15, 172 14, 907 387 67 13 23 267 84 320 567 908	1, 312 1, 362 7 7 4 7 8 00
73 74 75 76 77 78 80 81 88 88 88 88 88 88 88 88 88 88 88 88	Chickens over 3 months old, on farms, Apr. 1, 1930number farms reporting	114, 045 1, 243 1, 055, 632 582, 012 387, 608 704, 478 948 195, 341 57, 832 1, 241 217, 045 1, 249 102, 200 108, 246 90, 624 604 29, 242 152, 819 383	63, 059 878 539, 955 340, 420 208, 945 367, 582 114, 138 33, 958 575 112, 745 86, 640 58, 186 55, 104 405 16, 522 63, 244 207	43, 400 807 850, 602 217, 954 235, 306 182, 749 467 91, 877 22, 866 807 72, 977 24, 855 51, 646 21, 996 27, 10, 496 28, 060 181	827 28 6, 369 8, 662 4, 125 1, 774 13 1, 663 316 28 1, 159 1, 138 1, 594 1, 138 1, 134 8 422 764 12	5, 610 167 38, 651 33, 945 29, 400 9, 160 9, 160 4, 337 2, 602 167 7, 165 6, 940 1, 044 24 222 4, 781	6, 442 217 45, 590 34, 514 46, 888 14, 381 10, 739 3, 004 216 10, 312 219 9, 226 8, 873 2, 109 50 1, 221 4, 982 64	503 21 4,569 3,049 1,581 1,108 9 340 294 21 616 9 1173 65 1173 6 5 13

¹ See footnote, 1, p. 250.

² Including estimates for incomplete reports.

1920; CHICKENS ON FARMS, 1930; AND CHICKEN EGGS, 1929, 1924, AND 1919—Continued

products are shown in Table IX]

Huerfano	Jackson	Jefferson	Kiowa	Kit Carson	Lake	La Plata ¹	Larimer	Las Animas	Lincoln	Logan	Mesa	Mineral	Moffat	
3, 285 63 52 186 111 152 97 2, 884 639 3, 222 4, 415 5, 119 463 1, 156 3, 952 3, 963	4, 037 24 13 203 74 277 60 3, 468 176 4, 013 761 1, 257 3, 729 3, 338	3, 469 21 106 67 97 53 3, 240 1, 006 3, 443 4, 670 4, 955 270 761 4, 394 4, 194	4, 312 62 46 249 114 225 108 3, 776 4, 250 4, 909 4, 717 1, 033 4, 404 8, 684	12, 316 159 97 674 301 609 272 10, 874 1, 401 12, 157 12, 477 15, 933 11, 401 12, 000	279 3 2 4 3 5 5 2 267 36 276 193 222 14 20 179 202	5, 070 111 76 303 178 311 183 4, 345 956 4, 959 5, 427 6, 725 6, 725 5, 725 1, 295 4, 852 5, 430	8, 318 46 38 310 168 272 145 7, 684 1, 405 8, 272 10, 237 12, 185 2, 140 9, 520	12, 203 353 181 1, 236 427 1, 056 9, 558 1, 529 11, 577 14, 126 1, 626 1, 626 2, 9, 951 10, 044	8, 337 82 55 403 198 300 182 7, 462 1, 092 8, 255 8, 914 9, 808 1, 927 8, 109 8, 109 7, 971	12, 524 147 100 480 251 482 233 11, 455 1, 634 12, 877 15, 556 16, 424 1, 108 3, 199 14, 448 13, 225	7, 426 48 36 316 183 282 161 6, 780 1, 821 7, 378 8, 085 9, 434 791 1, 701 7, 738	279 6 6 3 10 16 7 241 273 288 374 52 126 236 236 248	7, 245 117 33 688 224 613 214 5, 847 7, 128 6, 252 8, 478 990 2, 314 5, 262 6, 164	1
157 1 1 1 14 8	61	186	679 28 18 83 34	1,332 15 11 225 94	4	271 5 4 24	690 2 2 16 12	725 15 13 87 36	955 5 4 45 25	1, 154 33 20 84 43	484 1 1 25 13	7	260 3 3 27 13 31	1 1 2 2
12 9 130 64 156 227 212 46 89 181	3 3 35 9 61 93 73 28 34 65	3 179 68 186 195 98 24 18 171	74 34 494 147 651 856 604 189 172 667 432	221 83 871 246 1,317 1,786 1,214 509 528 1,227 686	4 3 4 4 8 1	15 29 11 213 80 206 190 173 37 36 153	25 13 647 245 688 759 595 186 99 573 496	109 36 514 210 710 1, 366 1, 269 304 160 1, 062 1, 109	45 25 48 23 857 261 950 1,438 1,260 171 214 1,267 1,046	113 52 924 272 1, 121 1, 473 1, 114 341 248 1, 132 866	22 9 436 192 483 770 434 77 77 693 357	7 2 7 8 13 13 1 8 12	31 9 199 65 257 199 176 65 38 134 138	22222222233333
664 877	176 153	1, 038 1, 258	515 652	1, 420 1, 354	36 27	977 920	1, 427 1, 497	1, 555 1, 793	1, 110 1, 209	1, 654 1, 813	1,891 1,847	34 27	701 667	8
22, 091 2, 824 384 2, 663 327 3, 158 322 417 157 286 32 74	30, 761 1, 536 118 4, 751 119 4, 844 127 581 79 1, 141 43	20, 174 2, 394 517 2, 154 243 2, 943 465 358 194 798 69 299	22, 951 2, 962 400 4, 014 287 2, 156 369 209 204 3, 526 74 1, 178	32, 211 6, 692 1, 168 3, 830 724 4, 236 961 533 461 786 114 156 25	1,095 159 27 80 14 149 23 29 18 49 5	20, 875 2, 203 566 2, 842 427 3, 069 573 439 234 342 74 126 25	39, 335 4, 401 787 4, 821 5, 105 715 660 293 2, 673 94 1, 355	74, 663 8, 670 908 10, 806 569 9, 976 829 1, 497 378 1, 784 110 1, 246	40,609 5,338 841 5,979 585 5,013 739 687 399 4,472 149 1,214 28	51, 722 6, 189 1, 127 12, 301 655 5, 306 963 660 399 4, 328 165 1, 422 48	43, 071 3, 858 818 6, 251 516 5, 990 859 816 317 2, 013 159 366 29	2,128 185 20 111 11 137 16 18 6 662 4	20, 638 1, 694 387 2, 924 355 2, 932 411 389 212 2, 255 122 231 30	4 4 4 4 4 4
412 132 1, 592 133	106 34 3, 070 92	1, 376 294 986 89	767 206 1, 320 113	1, 349 479 1, 472 254	51 16 93 9	862 344 1, 413 157	1, 281 454 3, 777 148	1, 143 368 6, 954 308	1, 443 421 1, 911 165	1, 424 559 2, 832 182	1, 197 469 3, 725 180	38 13 78 5	482 189 1, 564 175	4
1, 993 368 8, 672 262 19, 267 19, 316 24, 981	686 122 14, 008 112 29, 225 31, 965 44, 835	5, 136 883 3, 730 103 17, 780 18, 220 21, 940	2, 683 415 4, 046 157 19, 989 20, 418 27, 627	7, 329 1, 183 5, 828 391 25, 519 26, 000 36, 327	185 27 282 10 936 822 874	4, 208 774 5, 371 176 18, 672 24, 729 25, 009	5, 818 1, 352 9, 944 197 34, 934 43, 491 47, 163	5, 164 989 27, 423 488 65, 993 46, 754 65, 030	6, 147 942 8, 405 249 35, 271 41, 469 58, 590	7, 060 1, 512 10, 110 270 45, 533 43, 351 38, 973	6, 479 1, 610 11, 476 209 39, 213 46, 487 56, 596	90 23 809 10 1,943 2,209 1,915	1, 810 367 6, 362 249 18, 939 19, 682 26, 099	
1, 382 1, 472 10, 070 9, 664	364 546 14, 728 17, 245	5, 666 5, 824 4, 626 4, 722	2, 731 4, 130 6, 174 6, 753	4, 492 5, 197 8, 768 10, 188	69 154 404 219	3, 035 2, 782 9, 080 8, 398	5, 992 5, 499 14, 858 14, 937	2, 581 5, 529 24, 407 24, 436	3, 533 3, 657 14, 778 17, 420	4, 688 5, 755 12, 083 6, 872	6, 352 5, 605 15, 931 18, 039	26 44 1,143 850	393 1, 545 8, 005 6, 016	
2, 071 732 112 233 117 1, 106 286 1, 339 2, 479 5, 677	98 9 3 35 19 54 31 89 267 318	2, 519 1, 012 74 298 90 1, 209 156 1, 507 2, 807 6, 421	5, 632 2, 086 151 867 242 2, 679 255 3, 546 5, 888 2, 622	26, 723 8, 994 486 4, 183 936 13, 546 923 17, 729 19, 722 10, 519	7 6	5, 216 1, 868 154 697 265 2, 651 361 3, 348 4, 979 9, 373	6, 916 2, 921 200 824 258 3, 171 423 3, 995 9, 761 13, 703	4, 501 1, 600 227 559 248 2, 342 537 2, 901 3, 627 6, 125	9, 987 2, 678 243 1, 769 512 5, 540 583 7, 309 17, 138 9, 169	26, 759 9, 601 498 3, 863 871 13, 295 17, 158 33, 382 14, 905	8, 946 3, 985 305 1, 063 4,59 3, 898 572 4, 961 5, 856 9, 909	6 2 1 4 2 4 33 58	2, 073 635 47 444 151 994 175 1, 438 1, 242 3, 555	
28, 142 198, 430 116, 770 137, 595 104, 783 256 47, 067 13, 572 13, 572 40, 149 503 40, 149 7, 621 24, 660 97	2, 978 117 21, 523, 745 16, 973 3, 199 24 2, 901 1, 478 117 4, 118 5, 281 4, 925 923 22 607 1, 745 20	158, 856 1, 448 1, 392, 032 905, 557 500, 420 1, 903, 542 271, 434 87, 371 1, 436 304, 414 1, 395 209, 982 128, 936 152, 569 49, 273 235, 410	50, 812 515, 364, 893 241, 903 146, 826 257, 494 81, 501 23, 636 78, 505 78, 505 78, 554 43, 519 21, 107 241 6, 166 31, 724 138	127, 318 1, 414 846, 558 495, 525 470, 932 003, 834 1, 187 291, 548 59, 589 1, 409 209, 906 142, 359 99, 180 64, 806 64, 806 64, 806 97, 300	267 13 2, 017 2, 714 2, 711 2, 711 2, 711 204 3 939 118 220 9 134 232 104 2 5 6 5	43, 540 335, 211 207, 187 226, 338 180, 521 77, 911 21, 805 65, 852 49, 544 52, 568 23, 626 400 7, 693 21, 727	122, 393 1, 594 946, 129 590, 609 460, 039 605, 172 205, 757 67, 551 1, 590 123, 934 110, 366 124, 934 110, 366 122, 931 152, 931	69, 252 61, 443 522, 837 201, 851 265, 958 268, 003 95, 035 33, 191 11, 440 101, 824 102, 494 39, 643 40, 607 40, 607	102, 570 1, 088 761, 277 463, 344 325, 555 550, 548 50, 403 1, 085 155, 171 1, 075 133, 950 75, 260 45, 918 110, 528 338	162, 839 1, 670 1, 066, 991 817, 636 543, 118 6665, 656 1, 275 254, 884 75, 511 1, 669 227, 244 148, 264 79, 921 22, 637 101, 877 101, 877	111, 261 1, 946 888, 865 610, 793 472, 609 543, 915 1, 163 244, 107 62, 070 1, 935 120, 744 122, 663 84, 005 88, 636 88, 636	608 20 5, 170 4, 581 2, 049 2, 475 8 116 268 20 905 572 29 421 276 4 10 338 6	26, 046 570 205, 369 109, 620 155, 248 91, 128 39, 861 13, 616 40, 071 31, 599 40, 851 12, 654 6, 299 9, 550 61	

COUNTY TABLE IV.—HORSES, MULES, CATTLE, AND SWINE ON FARMS, 1930, 1925, AND

[Other classes of livestock and livestock

=	(See definitions in Introduction)	Monte- zuma	Montrose	Morgan	Otero	Ouray	Park	Phillips
1 2 3 4 5 6 6 7 8 9 10 11 12 12 13 14	Horses on farms, Apr. 1, 1930, total	195 118 221 115 3, 368	5, 951 82 62 252 270 102 5, 410 1, 101 5, 869 6, 953 7, 825 586	9, 754 822 662 3662 184 387 204 8, 923 1, 376 9, 672 12, 835 13, 951	7, 080 133 71 458 172 519 171 5, 970 1, 037 6, 947 8, 145 8, 701 1, 075	1, 070 7 5 46 26 53 35 964 151 1, 163 1, 183 1, 183 1, 392	2, 765 24 11 187 61 176 53 2, 378 301 2, 741 2, 316 2, 827 213	4, 133 48 35 142 82 146 94 3, 797 633 4, 085 5, 957 5, 744
14 16 16 17 18 19 20 21 22 23 24 25 26 27 28 30 31 32	Mules on farms, Apr. 1, 1930, total	414 1 5 5 15 8 393	1, 480 6, 367 6, 345 2 2 16 13 44 16 323 114 383 285 383	3, 469 11, 954 10, 482 956 13 93 550 105 745 262 943 943 753	1, 692 7, 070 7, 009 1, 056 19 13 126 58 109 51 802 290 1, 037 1, 307 1, 307	281 1,080 1,111 17 1 1 1 1 1 14 6 6 16 20 17	2, 103 2, 401 113 2 113 2 1 111 41 113 84 73	948 5, 514 4, 798 408 4 4 36 36 20 38 24 390 116 404 915 360
29 30 31 32 33 34 35 36 37	Mules and mule colts on farms, Apr. 1, born before Jan. 1, 1930number.  Mules and mule colts on farms, Jan. 1, 1925number.  1920number.  1920number.  1920number.  Mules 2 years old and over, 1925number.  1920number.  1920number.  1920number.  1920number.  1920number.  1920number.  1920number.  1920number.  Cattle on farms, Apr. 1, 1930, total	72 59 317 272 817 686 19, 924 1, 842 446	39 59 246 301 1, 119 1, 218 27, 626 2, 780	129 176 816 577 1,408 1,597 27,428 3,638	260 408 1, 042 668 1, 082 1, 249 20, 520 2, 288	6 4 14 13 154 154 9,315 945	6 19 78 54 308 212 15, 794 1, 213	231 114 684 246 650 789 9,821 1,789
38 39 40 41 42 43 44 45 46 47	Steers and bulls born in 1929 (yearlings) number.  Heifers born in 1929 (yearlings) farms reporting.  Bulls born before 1929 farms reporting.  Steers born in 1928 (2-year-olds) farms reporting.  Steers born before 1928 farms reporting.  Steers born before 1928 number.	2, 973 351 2, 742 443 341 181 1, 075 85 817 32	543 3, 518 402 3, 993 586 552 208 911 78 73 18	829 4, 179 487 4, 533 693 430 252 1, 926 113 955 32	463 2, 065 266 2, 826 438 318 131 1, 320 57 1, 090 20	115 1,582 1,509 1,509 116 158 66 213 22 54 4	2, 043 145 2, 184 168 295 103 1, 081 62 225	489 1, 208 286 1, 426 413 220 188 198 42 44 11
48 49 50 51	Heifers born in 1928 (2-year-olds)—  Kept mainly for milk production	842 285 1,046 99	922 303 2, 198 127	1, 136 876 998 101	716 263 1, 382 79	160 64 878 47	150 54 1, 614 87	569 240 363 64
53 54 55 56 57 58	Kept mainly for milk productionnumber	3, 024 651 5, 222 144 18, 082 18, 327 21, 326	4, 032 972 8, 647 131 24, 846 29, 193 35, 332	5, 988 1, 289 3, 645 126 23, 790 34, 633 34, 426	3, 322 854 5, 193 124 18, 232 23, 388 28, 238	736 134 3, 080 66 8, 370 8, 523 9, 826	746 178 6, 243 118 14, 581 16, 446 23, 609	2, 887 620 1, 117 76 8, 032 11, 607 10, 425
59 60 61 62	Kept mainly for beef production, 1925number 1920number	1, 977 2, 524 6, 637 6, 345	3, 564 2, 808 10, 580 12, 973	2,918 5,349 9,781 7,306	3, 809 4, 530 6, 420 5, 389	308 504 3, 818 3, 596	579 606 6, 709 10, 046	2, 163 1, 191 2, 952 3, 593
63 64 65 66 67 68 69 70 71	Swine on farms, Apr. 1, 1930, total number. Pigs born between Jan. 1 and Apr. 1, 1930 farms reporting. Sows and gilts farrowing bet. Jan. 1 and June 1, 1930 number. Other swine born before Jan. 1, 1930 farms reporting. Swine on farms, Apr. 1, born before Jan. 1, 1830 farms reporting. Swine on farms, Jan. 1, 1925 number. 1920 number.	3, 661 1, 490 148 444 167 1, 727 303 2, 171 5, 180 9, 902	8, 933 3, 977 286 961 338 3, 995 513 4, 956 9, 752 11, 212	17, 150 6, 669 323 2, 371 522 8, 110 658 10, 481 20, 638 15, 712	7, 565 2, 641 194 776 247 4, 148 362 4, 924 10, 109 9, 306	765 305 32 88 32 372 69 460 795 4 1,080	133 34 3 20 16 79 48 99 260 520	18, 276 6, 176 261 2, 740 460 9, 361 423 12, 100 24, 126 8, 166
73 74 75 76 77 78 80 81 82 83 84 85 86 87 88 90 91	CHICKENS AND CHICKEN EGGS	34, 179 750 258, 965 129, 331 198, 802 135, 656 478 81, 641 17, 705 744 46, 358 35, 867 46, 858 15, 141 306 9, 280 9, 975 92	57, 613 1, 153 443, 737 862, 637 702, 610 238, 773 700 136, 301 30, 483 1, 152 100, 114 1, 150 78, 657 74, 312 40, 606 580 13, 450 30, 450 220	122, 137 1, 424 864, 844 544, 964 438, 773 526, 508 107, 517 60, 460 1, 418 198, 091 1, 424 214, 323 114, 762 64, 973 753 18, 630 94, 126 411	74, 307 1, 108 600, 370 582, 285 335, 867 371, 801 599 142, 671 38, 661 1, 108 143, 307 1, 110 166, 797 193, 040 46, 765 445 20, 795 41, 496 198	7, 103 56, 752 27, 702 38, 284 26, 256 100 13, 547 3, 628 157 10, 207 154 6, 354 7, 401 2, 942 42 1, 361 2, 894 32	6, 075 218 39, 719 27, 740 30, 432 14, 958 62 5, 310 2, 732 215 8, 012 203 5, 091 6, 168 1, 334 35 582 3, 376 45	73, 167 685 489, 978 306, 866 190, 336 371, 531 93, 219 33, 996 678 119, 565 112, 727 50, 348 41, 846 449 8, 936 37, 561 165

¹ See footnote, 1, p. 252.

¹ Including estimates for incomplete reports.

# 

1920; CHICKENS ON FARMS, 1930; AND CHICKEN EGGS, 1929, 1924, AND 1919-Continued

roducts ar	e shown it	1 Table IX	]												
Pitkin	Prowers	Pueblo	Rio Blanco	Rio Grande	Routt	Saguache	San Juan I	San Miguel	Sedgwick	Summit	Teller	Washing- ton	Weld	Yuma	
1, 245 12 7 77 37 69 29 1, 087 159 1, 233 1, 232 1, 376 133 210	11, 561 264 151 1, 185 386 728 260 9, 384 1, 219 11, 297 9, 842 13, 172 1, 221 3, 078 8, 621 10, 094	6, 822 123 71 437 159 391 151 5, 871 1, 145 6, 699 8, 117 9, 773 803 1, 905 7, 314	4, 752 55 27 351 114 309 94 4, 037 343 4, 697 4, 728 7, 443 1, 743 4, 107 5, 700	3, 729 18 13 174 80 134 64 3, 403 568 3, 711 3, 360 4, 531 227 760 3, 033 3, 771	6, 993 35 31 364 177 316 160 6, 278 7, 201 8, 726 8, 726 1, 760 6, 426 6, 426 6, 966	4, 075 71 39 226 90 230 75 3, 548 4, 004 4, 659 4, 329 4, 329 4, 329 3, 207 3, 517		1, 889 9 7 53 34 50 35 1, 277 205 1, 380 2, 404 2, 657 188 485 2, 216 2, 172	3, 430 34 21 134 69 113 65 3, 158 469 3, 405 5, 386 4, 839 1, 109 6, 152 3, 730	612 2 2 31 17 19 11 560 639 727 46 140 593 587	942 5 5 30 21 19 12 888 194 937 1, 160 1, 644 357 1, 036 1, 287	14, 057 186 130 894 391 744 357 12, 233 1, 685 13, 871 18, 194 20, 437 1, 488 4, 735 16, 703 16, 702	30, 124 356 246 1, 226 693 1, 165 635 27, 377 4, 511 29, 768 37, 301 41, 404 2, 675 8, 187 34, 626 38, 217	14, 188 153 99 552 206 416 240 13, 067 1, 899 14, 035 16, 990 20, 537 1, 133 4, 094 15, 857 16, 443	1 2 3 4 5 6 7 8 9 10 11 12 13 14 15 16
1, 168 25 25 25 8 25 24 38 10 24 28	1, 406 45 33 196 89 172 69 993 242 1, 361 1, 720 1, 623 396 481 1, 324 1, 142	583 3 3 21 12 33 15 526 159 580 663 767 77 208 586 559	301 2 1 9 6 17 6 273 57 299 282 311 52 135 230 178	756 3 3 12 7 15 8 726 186 753 518 595 36 77 482 518	140 1 1 17 5 11 4 111 29 139 69 89 11 19 58	390 3 2 15 5 31 11 341 81 387 340 218 69 31 271		83 2 2 1 78 27 83 100 79 21 30 79 49	295 1 1 222 111 155 9 257 82 294 480 163 122 62 358 101	3 1 3 2 2 1 1 1	63 4 4 5 3 52 26 63 79 92 12 32 67 60	934 14 14 124 63 161 615 6224 920 1, 575 1, 172 413 349 1, 162 823	2, 623 21 17 139 79 169 77 2, 294 861 2, 602 3, 897 2, 891 586 475 3, 311 2, 416	1, 945 21 18 189 87 189 81 1, 588 1, 924 2, 833 2, 563 5002 1, 007 2, 331 1, 558	17 18 19 20 21 22 23 24 25 26 27 28 29 30 31 32
159 162 7, 306 620 109 1, 168 101 1, 131 108 191 86 120 25 24	1, 229 1, 155 27, 384 4, 448 800 3, 175 4, 068 467 332 924 93 568 28	44, 487 3, 882 589 5, 055 325 6, 146 728 271 4, 267 68	349 402 40, 020 2, 136 223 6, 217 238 6, 146 567 114 2, 193 103 1, 495	615 494 18, 455 2, 980 353 2, 363 2, 492 2, 492 357 413 146 395 37 196	798 758 33, 923 2, 534 509 5, 044 488 5, 140 306 3, 538 197 549 30	403 328 35, 656 4, 562 265 4, 743 106 4, 696 223 632 116 1, 376 46 198		212 330 7, 874 634 117 1, 205 114 1, 187 130 114 65 232 29 226		53 63 4, 578 378 41 004 39 619 43 80 33 247 18 401 2	200 183 6,772 696 106 1,080 105 974 116 177 63 242 31 226 16	1, 599 1, 892 87, 398 6, 148 1, 179 5, 058 5, 277 1, 038 465 1, 741 131 276	4,631 5,206 86,447 11,185 2,669 7,544 1,376 12,079 2,428 1,313 310 8,954 310 3,522 100	1, 933 2, 167 50, 291 8, 580 1, 524 6, 517 840 6, 931 1, 241 760 589 3, 019 126 432 25	33 34 35 36 37 38 39 40 41 42 43 44 45 46 47
130 47 685 60 735 127 2, 502	1, 072 336 1, 378 192 4, 927 932 6, 357 320	1, 189 287 2, 646 115 5, 624 959 14, 431 175	422 75 3, 818 132 1, 056 233 15, 970	590 227 1, 234 84 2, 430 562 5, 372 106	779 252 2, 865 239 3, 779 592 9, 083 296	14, 938 136		267 77 636 39 908 144 2, 465	836 65 2, 033 450 2, 408 61	1, 272 27	200 59 535 37 767 118 1, 875 61 6, 076	1, 759 633 2, 214 233 7, 686 1, 334 6, 654 320 31, 250	4, 130 1, 397 3, 296 356 22, 246 4, 252 12, 178 442 75, 262	1, 802 660 2, 468 273 9, 264 1, 719 10, 518 459 41, 711	48 49 50 51 52 53 54 55 56 57
6, 686 8, 027 7, 247 591 408 3, 285 2, 724	2, 755 5, 468 8, 157 12, 533	31, 343 56, 072 5, 825 5, 269 9, 157 17, 246	41, 969 56, 166 1, 339 1, 191 15, 910 18, 178	15, 475 18, 412 17, 704 2, 048 1, 707 7, 827 6, 647 16, 744	31, 389 39, 894 48, 405 3, 101 2, 933 12, 615 12, 319 2, 664	38, 833 39, 803 748 1, 033 18, 678 17, 33	3	7, 240 15, 372 26, 023 1, 042 1, 118 5, 901 6, 970	10, 172 147 647 5, 414 3, 631	4, 080 5, 039 383 440 1, 598 1, 064	6,076 7,432 8,786 770 725 2,918 3,259	4, 685 5, 690 11, 114 12, 014 27, 744	99, 058 106, 827 18, 326 19, 386 29, 157 25, 491 30, 604 10, 285	41, 368 45, 390 2, 284 7, 393 16, 312 11, 965 46, 935 16, 057 819	58 59 60 61 62 63
312 30 148 54 438 73 587 1, 311 1, 262	6, 699 383 1, 923 504 7, 649 565 9, 572 8, 849	1, 667 186 706 220 3, 508 441 2, 4, 214 10, 156	678 54 198 62 707 144 905 1,861	6, 532 250 2, 454 318 7, 758 321 10, 212 19, 364	2, 664 580 77 531 202 1, 553 301 2, 084 3, 172 5, 726	93 14 1, 96 15 2, 90 6, 40	77	21.6 1.6 9.4 2.6 5.33 7.7 6.83 1,799	2, 080 312 3 5, 513 3 282 7, 593 10, 633	16 8 35 16 7 51 117	. 10 22 13 124 39 146 190	492 4, 286 941 15, 319 1, 017 19, 605 37, 147	779 3, 892 1, 057 18, 427 1, 853 20, 319 36, 998 37, 083	819 6, 728 1, 290 24, 150 1, 308 30, 878 43, 078 26, 171	66 67 68 69 70 71
5, 944 5, 711 35, 711 15, 077 34, 600 14, 893 11, 368 2, 677 13, 8, 800 8, 803 6, 411 7, 355 3, 18, 445 6, 455	1 819, 396 520, 668 1 401, 577 1 544, 498 1 193, 001 2 204, 64: 1 1, 24: 1 131, 22: 1 104, 61: 6 8, 59: 2 24, 96:	1, 182 3 725, 155 3 609, 854 7 405, 316 5 57, 846 6 194, 206 4 8, 055 9 1, 177 1 157, 738 4 1, 183 7 130, 499 7 130, 499 6 64, 806 4 806 4 806 6 83, 299	8 99,099 9 43,522 158 9 20,469 7,835 9 21,487 3 11,3 3 24,216 3 32,195 0 28,902 5,210 3 1,02 5,210 5,210 5,210 5,210 5,210 5,210 5,210 5,210 5,210 5,210 5,210 5,210 5,210 5,210 5,210 5,210 5,210 5,210 5,210 5,210 5,210 5,210 5,210 5,210 5,210 5,210 5,210 5,210 5,210 5,210 5,210 5,210 5,210 5,210 5,210 5,210 5,210 5,210 5,210 5,210 5,210 5,210 5,210 5,210 5,210 5,210 5,210 5,210 5,210 5,210 5,210 5,210 5,210 5,210 5,210 5,210 5,210 5,210 5,210 5,210 5,210 5,210 5,210 5,210 5,210 5,210 5,210 5,210 5,210 5,210 5,210 5,210 5,210 5,210 5,210 5,210 5,210 5,210 5,210 5,210 5,210 5,210 5,210 5,210 5,210 5,210 5,210 5,210 5,210 5,210 5,210 5,210 5,210 5,210 5,210 5,210 5,210 5,210 5,210 5,210 5,210 5,210 5,210 5,210 5,210 5,210 5,210 5,210 5,210 5,210 5,210 5,210 5,210 5,210 5,210 5,210 5,210 5,210 5,210 5,210 5,210 5,210 5,210 5,210 5,210 5,210 5,210 5,210 5,210 5,210 5,210 5,210 5,210 5,210 5,210 5,210 5,210 5,210 5,210 5,210 5,210 5,210 5,210 5,210 5,210 5,210 5,210 5,210 5,210 5,210 5,210 5,210 5,210 5,210 5,210 5,210 5,210 5,210 5,210 5,210 5,210 5,210 5,210 5,210 5,210 5,210 5,210 5,210 5,210 5,210 5,210 5,210 5,210 5,210 5,210 5,210 5,210 5,210 5,210 5,210 5,210 5,210 5,210 5,210 5,210 5,210 5,210 5,210 5,210 5,210 5,210 5,210 5,210 5,210 5,210 5,210 5,210 5,210 5,210 5,210 5,210 5,210 5,210 5,210 5,210 5,210 5,210 5,210 5,210 5,210 5,210 5,210 5,210 5,210 5,210 5,210 5,210 5,210 5,210 5,210 5,210 5,210 5,210 5,210 5,210 5,210 5,210 5,210 5,210 5,210 5,210 5,210 5,210 5,210 5,210 5,210 5,210 5,210 5,210 5,210 5,210 5,210 5,210 5,210 5,210 5,210 5,210 5,210 5,210 5,210 5,210 5,210 5,210 5,210 5,210 5,210 5,210 5,210 5,210 5,210 5,210 5,210 5,210 5,210 5,210 5,210 5,210 5,210 5,210 5,210 5,210 5,210 5,210 5,210 5,210 5,210 5,210 5,	593 225, 121 120, 845 141, 036 125, 840 65, 487 14, 803 49, 202 85, 790 39, 930 10, 777	55, 384 16, 374 56, 180 56, 180 43, 846 49, 328 16, 626	117, 20 64, 16 67, 47 22 54, 46 30, 30, 31 4 8, 10 25, 99 34 18, 18 33 22, 49 36 36 37 38 38 39 30 30 31 31 31 31 31 31 31 31 31 31 31 31 31	4	7, 02: 52, 93 60, 17: 51, 36: 23, 86: 17, 31: 8, 59: 10, 09: 11, 85: 3, 18, 66: 2, 03: 3, 27: 3, 27: 3, 27: 3, 27: 3, 27: 3, 27: 3, 27: 3, 27: 3, 27: 3, 27: 3, 27: 3, 27: 3, 27: 3, 27: 3, 27: 3, 27: 3, 27: 3, 27: 3, 27: 3, 27: 3, 27: 3, 27: 3, 27: 3, 27: 3, 27: 3, 27: 3, 27: 3, 27: 3, 27: 3, 27: 3, 27: 3, 27: 3, 27: 3, 27: 3, 27: 3, 27: 3, 27: 3, 27: 3, 27: 3, 27: 3, 27: 3, 27: 3, 27: 3, 27: 3, 27: 3, 27: 3, 27: 3, 27: 3, 27: 3, 27: 3, 27: 3, 27: 3, 27: 3, 27: 3, 27: 3, 27: 3, 27: 3, 27: 3, 27: 3, 27: 3, 27: 3, 27: 3, 27: 3, 27: 3, 27: 3, 27: 3, 27: 3, 27: 3, 27: 3, 27: 3, 27: 3, 27: 3, 27: 3, 27: 3, 27: 3, 27: 3, 27: 3, 27: 3, 27: 3, 27: 3, 27: 3, 27: 3, 27: 3, 27: 3, 27: 3, 27: 3, 27: 3, 27: 3, 27: 3, 27: 3, 27: 3, 27: 3, 27: 3, 27: 3, 27: 3, 27: 3, 27: 3, 27: 3, 27: 3, 27: 3, 27: 3, 27: 3, 27: 3, 27: 3, 27: 3, 27: 3, 27: 3, 27: 3, 27: 3, 27: 3, 27: 3, 27: 3, 27: 3, 27: 3, 27: 3, 27: 3, 27: 3, 27: 3, 27: 3, 27: 3, 27: 3, 27: 3, 27: 3, 27: 3, 27: 3, 27: 3, 27: 3, 27: 3, 27: 3, 27: 3, 27: 3, 27: 3, 27: 3, 27: 3, 27: 3, 27: 3, 27: 3, 27: 3, 27: 3, 27: 3, 27: 3, 27: 3, 27: 3, 27: 3, 27: 3, 27: 3, 27: 3, 27: 3, 27: 3, 27: 3, 27: 3, 27: 3, 27: 3, 27: 3, 27: 3, 27: 3, 27: 3, 27: 3, 27: 3, 27: 3, 27: 3, 27: 3, 27: 3, 27: 3, 27: 3, 27: 3, 27: 3, 27: 3, 27: 3, 27: 3, 27: 3, 27: 3, 27: 3, 27: 3, 27: 3, 27: 3, 27: 3, 27: 3, 27: 3, 27: 3, 27: 3, 27: 3, 27: 3, 27: 3, 27: 3, 27: 3, 27: 3, 27: 3, 27: 3, 27: 3, 27: 3, 27: 3, 27: 3, 27: 3, 27: 3, 27: 3, 27: 3, 27: 3, 27: 3, 27: 3, 27: 3, 27: 3, 27: 3, 27: 3, 27: 3, 27: 3, 27: 3, 27: 3, 27: 3, 27: 3, 27: 3, 27: 3, 27: 3, 27: 3, 27: 3, 27: 3, 27: 3, 27: 3, 27: 3, 27: 3, 27: 3, 27: 3, 27: 3, 27: 3, 27: 3, 27: 3, 27: 3, 27: 3, 27: 3, 27: 3, 27: 3, 27: 3, 27: 3, 27: 3, 27: 3, 27: 3, 27: 3, 27: 3, 27: 3, 27: 3, 27: 3, 27: 3, 27: 3, 27: 3, 27: 3, 27: 3, 27: 3, 27: 3, 27: 3, 27: 3, 27: 3, 27: 3, 27: 3, 27: 3, 27: 3, 27: 3, 27: 3, 27: 3, 27: 3, 27: 3, 27: 3, 27: 3, 27: 3, 27: 3, 27: 3, 27: 3, 27: 3, 27: 3, 27: 3, 27: 3, 27: 3, 27: 3, 27: 3, 27: 3, 27: 3, 27: 3, 27: 3, 27: 3, 27: 3, 27:	3	3	22, 078 22, 788 30, 700 10, 527 6, 142 1, 523 5, 033 6, 813 1, 544 3, 813 3, 813	1,038,846 936,747 905,992 732,946 1,307 884,723 74,731 1,571 2,226,461 1,576 2,211,967 144,226 68,201 144,226 88,221 22,772 28,888	335, 881 4, 827 2, 391, 050 2, 019, 418 1, 425, 802 1, 326, 775 3, 225 572, 135 167, 650 4, 808 611, 638 4, 786 525, 623 396, 631 181, 263 2, 381 181, 263 2, 381 95, 500 248, 538	94, 791 1, 954 332, 207 1, 928 235, 261	799 800 81 81 827 833 84 84 855 860 875 889 890 890 890 890 890 890 890 890 890

The second secon

COUNTY TABLE V.—ACREAGE OF GRAIN AND FORAGE CROPS, HAY CROPS, SUGAR BEETS, AND [Additional crops are shown

									[Addition	iai crops	are sno
ITEM (See definitions in Intro	duction)	THE STATE	Adams	Alamosa	Arapa- hoe	Archu- leta	Baca	Bent	Boulder	Chaffee	Ches
CROPS											
Grain and forage crops: Corn, total  Harvested for grain	1929acres	1, 528, 539 28, 628 1, 262, 126	885	8 2	25, 408 615 14, 706	88	68, 034 1, 060 65, 848	27, 327 682 22, 878	9, 072 676 3, 200	1	74, 74 58 66, 58
Cut for silage	farms reporting acres	22, 902 46, 430	282, 561		179,686 378	11, 945 75 15 100	1, 041, 751 1, 021	546, 882 605	86, 357 345 4, 665		740, 50 47
Cut for fodder			152 3, 401 2, 798	3 5	113 4,582 2,810	52 2	1,376 810	2, 218 1, 946	28, 273 307 773 434		5, 18 2, 91
			98, 418	2,329	23, 024 71, 787	258 1, 254	39, 359 87, 551	21, 664 5, 036	8, 726 22, 394	1, 198	53, 30 12, 2-
Wheat threshed, total	ousneis	12, 769, 652	1,110,325 81,144 860,090	49, 995 65 545	708, 342 60, 349 584, 634	25, 228	1, 042, 192 85, 436 1, 029, 283	149, 189 4, 577 143, 793	505, 447 13, 837 269, 741	26, 709 31 560	72,6 8,8 59,3
Spring wheat, other than durum	bushels	286, 682 4, 071, 310	15, 007 232, 839 375	1,871 39,620 134	395 10, 537 116, 829 208	1, 247 25, 088 98	510 687 4, 836 15	177 446 5, 266 15	8, 033 225, 101 414	932 21, 124 100	1, 3 4, 9
Durum or macaroni wheat	acres bushels	48, 718 491, 198	1, 367 17, 396 32	393 9,830 26	901 6, 879 12	7 140 2	1, 428 8, 073 19	13 130 1	524 10,605 29	235 5, 022 17	2, 0 8, 2
Wheat, total	1919acres	1,328,616	51, 974 71, 483	1,771 1,534	31, 328 36, 825	628 1, 451	63, 495 23, 407	4, 300 12, 534	20, 683 30, 064	1, 179 2, 131	33, 4 2, 8
Oats threshed	bushels	0.795	2, 340 62, 268 187	3,958 99,731 210	1, 210 30, 602 81	1, 308 39, 753 92	3, 029 7	599 26, 620 66	3, 337 116, 535 321	1,470 52,385 100	4,7
Oats cut and fed unthreshed	1924 acres 1919 acres 1929 acres	32,709	3, 206 3, 880 299	2,086 2,604 325	1, 557 1, 181 1, 783	1, 240 2, 419 535	180 674 12	946 1,520 93	5, 441 2, 628 284	1, 587 2, 186 182	8 1 3
Barlay threshod	farms reporting	26,872	30 486 23, 549	27 240 2,601	92 416 11,833	54 127 274	212 15, 030	9 163 4,406	43 368 8,761	14 191 1, 956	14.0
Barley threshed	bushels farms reporting 1924 acres	10, 706, 025 16, 965 302, 868	314, 480 626 8, 724	63, 478 142 994	164, 235 324 5, 626	7, 532 30 143	150, 945 266 6, 784	136, 990 267 1, 398	311, 430 552 4, 604	54, 836 113	136, 4 136, 7
Rye threshed	1919 acres 1929 acres bushels	153, 015 64, 051 497, 575	1,701 775 5,861	853 6 90	1, 117 1, 001 11, 617	791 8 223	1, 681 500 4, 090	1, 435 12 216	3, 359	1, 184 1, 096	2, 5 2 1, 2
	farms reportingacres 1924acres 1919acres	1, 668 75, 360 133, 131	33 1,505 2,508	2	39 1, 163 1, 304	1 6 11	9 826 3, 230	1 157	166 82	7 8	5
Hay crops, total 2	1929acres	1, 618, 574	22, 434 44, 103	38, 808 46, 912	19, 654 31, 979	17, 039 24, 668	2, 338 3, 762	27, 628 66, 910	28, 820 56, 724	10, 741 15, 626	4, 0 2, 8
	tons 1924acres 1919acres	2, 562, 530 1, 621, 702 1, 637, 741	29, 217 28, 155	42, 812 35, 176	23, 484 17, 208	16, 199 17, 225	3, 493 3, 309	24, 281 24, 709	35, 340 33, 005	11, 398 11, 760	2, 7 3, 4
Timothy and (or) timothy and clover mixed	tons	179, 050 285, 340	9 10	509 541	73 148	9, 125 12, 749	7 7	2 4	860 998	3, 179 4, 171	
Clovers—red, alsike, and mammoth.	farms reporting 1924 acres 1919 acres 1929	2, 984 153, 849 169, 397 2, 144	57 51	5 10 179	5 24 55	7, 327 6, 525	20 20	9 28	1, 864 2, 209	76 2, 626 3, 524 5	
Cioveis Ted, alone, and mainmount.	farms reporting	3, 458 173 1, 934	114	306 4	1	13	22	43 6	37 5	5 1 172	
Clovers—sweet, crimson, and Japan_	1929 tons	14, 320 16, 921 732	149 200 12	1, 267 1, 563 66	86 63 5	6 14 2		91 110 6	42 45 5	3 8 1	
Clover alone, all kinds	1924acres	14, 765 4, 633	66 66	2, 907 38	127 27	20 8	25 47	99 50	372 15	42 13	2
Alfalfa	farms reporting	809, 976 1, 678, 976 25, 886 874, 776	17, 511 39, 722 787	16, 470 27, 100 348	13, 996 26, 813 605	5, 691 9, 164 211	1,851 3,323 69	26, 997 66, 089 496	22, 995 50, 826 967	5, 464 8, 966 191	1, 0
Other tame grasses	1924acres_ 1919acres_ 1929acres_	781, 663 111, 503	23, 975 22, 209 393	20, 049 15, 946 6, 610	19, 281 14, 012 383	5, 386 5, 034 350	1, 435 2, 054 89	23, 646 23, 312 145	28, 562 25, 619 480	5, 792 5, 735 714	3 6 1
	farms reporting 1924acres	113, 762 3, 423 126, 346	401 32 1, 138	5, 036 16 1, 237 320	374 25 203	420 8 153	124 6 1, 118	184 13 356	533 30 705	824 19 1,024	1, 20
Wild grasses cut on farms	tons	126,041 361,601 326,051	1, 015 2, 679 2, 235	12, 190 10, 461	612 2, 274 1, 910	910 1, 334 1, 579	653 100 100	486 291 428	378 3,922 3,751	192 986 1,095	1, 20 1, 40 1, 0
The second secon	farms reporting	3,606 361,662 411,107	2, 748 2, 047	18, 341 18, 196	2, 774 939	2, 011 3, 284	1 153 69	6 169 649	130 3, 573 3, 785	1, 315 1, 873	8: 8:
Small grains cut for hay	. 1929 acres tons farms reporting	123, 206 115, 087	1,642 1,421	1, 168 1, 646	2,842 2,671 117	533 742	291 208 13	68 37	489 534 46	342 505 32	1, 5% 64
Annual legumes saved for hay	1924acres	6, 157 88, 169 132, 136 16, 774	1, 290 2, 473	62 278 336 415	1, 072 1, 425	1, 289 1, 430	720 294	11 151 6	257 983	427 303 48	1. 53
	farms reporting	22, 935 466 201		259 7	2			15 1		52 3	
		10 571	288	330	138	89	172	52	16	120	7
Other field crops: Sugar beets, for sugar	1919acres	12,764 209,835			1.746			3. 544	9.048		
Other field crops: Sugar beets, for sugar	1929 acres tons of beets farms reporting acres acres	209, 835 2, 620, 823 8, 368 205, 647	10,448 136,147 398 7,834	667 6, 298 59 12				3, 544 45, 178 169 3, 396	112, 657 391 8, 479		
Other field crops: Sugar beets, for sugar	1919	209, 835 2, 620, 823 8, 368	10, 448 136, 147 398	667 6, 298 59 12 5	20,006 64 522 1,114		1	45, 178 169	112, 657 391		

¹ Not exactly comparable, see text, p. 5.

POTATOES, 1929, 1924, AND 1919, WITH PRODUCTION AND NUMBER OF FARMS REPORTING, 1929 in Tables VI, VII, and VIII]

in Table	S VI, VII	, and vii	ı)														
Clear Creek	Conejos	Costilla	Crowley	Custer	Delta	Denver	Dolores	Douglas	Eagle	Elbert	El Paso	Fremont	Garfield	Gilpin	Grand	Gunni- son	
20 1	161 13 6 212 2	96 30 19 190 18	9, 925 891 8, 641 181, 905 336 118 703 0 577 589	484 25 148 3, 325 11 160 500 2 137	3, 430 702 2, 997 129, 403 645 169 1, 552 19 137	480 19 254 3, 969 13 87 455 4 98	1,730 85 063 9,958 39 4 15 1,055	13, 443 342 2, 324 41, 303 99 4, 870 21, 127 154 5, 320 929	19 1 12 390 3	45, 663 1, 016 25, 146 272, 475 698 3, 777 14, 783 149 10, 488 6, 252	57, 496 1, 043 38, 824 398, 884 720 4, 507 16, 079 121 10, 151 3, 954	3, 587 445 2, 295 80, 349 325 237 1, 224 15 891	574 141 380 11,500 97 28 145 5 81				1 2 3 4 5 6 7 8 9
	7, 057 147, 057 55 1, 920 3 6, 884 142, 776	32 2, 330 39, 661 288 6, 755 33 1, 869 29, 167 186 173	9, 320 232 5, 191 121 3, 040 9 55 976 4	794 1, 045 11, 317 674 5, 726 12 347 5, 366 40 21 225	2, 774 4, 094 117, 911 549 16, 637 53 3, 206 91, 110 441 339	598 3, 166 66 1, 106 5 81 1, 220 4 62	2, 680 2, 985 31, 122 1, 399 13, 807 22 1, 586 17, 315 33	14, 249 8, 968 105, 669 7, 222 85, 322 150 1, 559 18, 378 49	1, 912 43, 843 910 9, 100 9, 300 101 993 34, 398 93	6, 252 48, 420 49, 814 360, 927 36, 930 282, 112 392 11, 057 67, 289 67, 289 1, 827	54, 553 6, 331 46, 244 1, 861 17, 701 46 3, 413 20, 655 112 1, 057	2, 952 563 12, 536 330 6, 810 33 213 5, 253 37 20	1, 251 6, 511 174, 202 7, 759 24 5, 702 159, 206 411 290 7, 237		40 441 38 386 4	9 132 2,170 70 840 6 62 1,330	11 12 13 14 15 16 17 18 19
90 1	118 2, 361 17 5, 853 8, 842 4, 669 128, 703 244 1, 995 4, 230 579	3, 739 7 2, 675 5, 984 848 22, 681 58 1, 279 2, 416 311	1, 175 3 440 2, 301 621 19, 977 57 648 1, 790 203 18 126	225 4 967 1,655 1,340 31,986 83 2,227 3,024 155	10, 164 52 3, 299 5, 514 2, 611 104, 399 335 2, 436 4, 083 412	840 308 308 398 49 1,300 3 160 64 4	326 422 383 9, 806 20 77 248 620	1, 969 9 5, 046 9, 206 3, 709 68, 060 131 2, 982 3, 229 1, 448	345 3 1, 095 1, 335 2, 327 138, 826 130 2, 434 2, 928 183	11, 526 47 22, 942 31, 255 5, 426 94, 481 200 4, 453 6, 381 637	7, 888 39 3, 908 11, 810 7, 434 115, 774 184 6, 371 10, 355 1, 757	473 4 753 1, 591 640 17, 715 55 564 1, 244 568	23 5, 607 8, 330 2, 501 111, 277 289 2, 818 3, 355 444	105 2 30 1 77 20	55 1 64 181 485 9,771 24 191 514 114	195 175 288 9, 014 15 340 764 102	20 21 22 23 24 25 26 27 28 29 30 31
1 10 1 18	8, 366 237, 320 413 5, 818 9, 810 20 500 1	32 72 2, 129 44, 444 155 2, 631 2, 823 6 46 46 1	1,612 48,971 119 1,177 1,872 11 410 2	11 710 1, 084 21, 983 78 676 1, 354 605 5	58 308 2,743 100,777 307 467 460	1 17 42 800 2 40 21	32 448 233 3, 251 14 57 20 75 589 6 17	1, 035 2, 669 35, 898 105 363 302 1, 516 11, 887 46 1, 101	22 238 475 16, 348 45 271 418 2 50	43 2, 791 11, 580 91, 425 319 4, 546 1, 550 4, 840 36, 582 169 6, 386	2, 424 2, 652 26, 725 109 394 910 4, 158 23, 720 2, 785	46 237 644 15, 911 68 208 520 2 40 1	66 354 2, 042 71, 298 194 506 803 87 1, 719 11 51	1 5 10 60 1 64	9 148 314 9, 462 20 19 157 65 1, 135	13 98 161 4,461 21 88 361 36 298 4	33 34 35 36 37 38 39 40 41
825 656 548 777	52, 633 61, 306 38, 965 40, 182	138 12, 351 15, 517 12, 145 11, 021	31 15, 242 37, 657 12, 801 16, 179	18, 522 22, 466 19, 100 19, 615	33, 768 81, 257 35, 078 32, 443	469 731 1, 074 845	1,318 1,500 1,308 1,635	1, 757 17, 286 23, 146 15, 323 17, 148	23, 021 43, 981 22, 922 19, 105	13, 914 27, 018 27, 615 25, 259 28, 106	2, 785 7, 999 30, 471 27, 766 29, 249 36, 184	12, 462 19, 230 13, 195 13, 124	143 41, 911 89, 222 43, 366 38, 655	1, 135 1, 282 1, 459 1, 267	26, 972 35, 876 25, 951 29, 976	7 46, 043 67, 288 42, 562 43, 034	42 43 44 45 46
220 165 7 277 817	1, 059 1, 732 48 333 227 52 53 2, 636 3, 131 110 3, 195	2, 213 1, 883 11 339 135 20 20 1 1 282 294 15 253 193	15 46 102 3 33	3, 885 4, 783 64 246 1, 932 47 49 6 6	673 1, 127 32 1, 434 393 98 179 11 14 120 170 10 62	20 20 1 45	448 623 14 220 283	1, 866 2, 769 65 3, 605 3, 166 10 17 82 38 57 82 29	12, 320 20, 688 152 8, 620 5, 804 33 35 1 15	472 647 24 441 1, 724 10 1 311 205 26 428 72	708 822 22 1, 800 2, 117 32 41 4 378	1, 567 1, 540 85 312 1, 456 2 3 1 1 48 36 6	1, 021 1, 737 42 959 1, 550 5 15 18 8 8	77 147 10 269 125	13, 406 19, 227 138 14, 823 15, 506 180 240 4	17, 199 27, 478 194 10, 132 12, 688 147 138 3 141 25 15 1	47 48 49 50 51 52 54 56 57 58 60
14 7 3 15 30 	21, 947 33, 790 573 13, 816 13, 231 1, 046 39 4, 075 12, 132 21, 767 16, 277 15, 225	6, 478 9, 378 322 6, 896 4, 503 1, 108 1, 248 1, 563 1, 429 44 3, 872	14, 850 37, 343 395 12, 485 15, 394 44 31 6 95 512 60 30	51 2, 146 3, 272 64 2, 449 2, 760 6, 268 7, 537 15, 080 11, 436 3, 546 3, 548 61 8, 628	85 31, 294 77, 433 1, 371 32, 263 30, 203 161 234 20 253 249 199 293 16 151	369 639 26 1, 013 739 65 60 1	50 352 403 12 563 617 77 48 3 20 8 74 51 3	10 9, 296 14, 793 288 8, 107 7, 897 512 475 29 139 818 1, 957 1, 723 57 1, 025	30 8. 963 19, 975 177 9, 178 6, 997 31 44 2 4, 007 4, 570 1, 129 16 369	12, 306 16, 693 443 14, 033 10, 524 1, 660 1, 166 90 1, 338 3, 551 4, 407 3, 546 203 6, 704 6, 323	65 7, 613 11, 292 220 8, 893 7, 048 5, 804 3, 401 321 5, 632 8, 726 6, 090 5, 245 184 6, 300 8, 736	7, 227 13, 601 618 8, 080 7, 773 1, 720 1, 753 97 558 121 130 1, 130 1, 2, 703	39, 153 85, 071 41, 212 31, 954 217 277 11 252 3, 306 665 944 23 420	18 10 36 17 2 517 549 24 743	341 582 20 434 324 9,065 11,608 44 205 343 3,319 3,382 3,319 3,382	3, 327 4, 690 96 2, 168 1, 958 7, 579 7, 811 30 21, 919 2, 638 17, 207 26, 300 117 7, 553	61 62 63 64 65 67 68 69 70 71 72 73 74
135 246 240 15 119 186	8, 538 1, 737 2, 495 127 2, 243 3, 032 1, 931 2, 782 96 5 2, 620	4, 506 438 675 65 685 1, 017 249 590 33	179 242 151 16 173 94	1, 032 2, 234 2, 869 1119 1, 236 2, 240 396 328 7	321 1, 196 1, 769 179 890 1, 184 27 52 3	13 9 2 41 51	367 375 28 361 563	1, 276 3, 558 3, 323 143 2, 361 3, 982 5 8	386 1, 154 2, 094 96 727 1, 318 7 16	6, 323 7, 587 5, 257 348 2, 320 5, 707 121 91 6	8, 736 10, 209 6, 961 390 6, 240 9, 477 15 4 1	1, 026 1, 777 2, 167 150 1, 973 2, 245	193 842 1, 164 84 515 1, 644	376 439 520 520 430 730 66 49 3	13, 135 661 837 57 337 538	24, 651 559 856 59 649 1, 042	75 76 77 78 79 80 81 82 83 84 85
	165 1, 619 20 28	7 78 2 25	5, 771 64, 350 259 5, 852 3, 823	104	2, 102 24, 587 168 4, 271 2, 621	65 775 3 35 7			59		488 3,822 19 410 157	91 865 14	1, 559 19, 372 103 2, 043 467			3	86 87 88 89 90
30 2, 220 17 6 46	5, 221 957, 927 548 1, 307 2, 714	291 37, 429 127 14 230	5 119 6 29 223	1, 482 166, 556 239 346 1, 182	851 136, 180 547 1, 641 2, 916	5 340 8 4 128	169 12, 747 82 91 86	196 11, 526 115 83 277	1, 133 293, 769 182 1, 862 1, 584	509 26, 972 466 408 2, 454	524 32, 429 268 524 2, 792	318 24, 617 84 254 529	2, 616 548, 508 489 3, 411 2, 856	76 5, 880 28 79 136	7, 862 67 53 86	241 29, 345 169 205 384	91 92 93 94 95

COUNTY TABLE V.—ACREAGE OF GRAIN AND FORAGE CROPS, HAY CROPS, SUGAR BEETS, AND [Additional crops are shown

	ITEM (See definitions in Introduction)	Hins- dale	Huer- fano	Jack- son	Jeffer- son	Kiowa	Kit Carson	Lake	La Plata ¹	Larimer	Las Anima
	CROPS									1	
Grai	n and forage crops: Corn, totalacresacres		6, 243		4, 939 341	54, 665 481	146, 876 1, 390		3, 063 275	10, 154 594	22, 77 99
	Harvested for grain		2,864		1.220	49, 868	120,036		1, 192	2,796	19, 42 286, 97
	Outsides		39, 574		27, 239 130	682, 518 451	1, 218		21, 273 134	52, 596 199	80
	Out for silage acresncres		209 1,043		2, 170 11, 834	209 680	120		109 639	3, 245 20, 398	21 21
	tons		. 8		113	8	6		10 729	180 2,814	2, 56
	Cut for fodder		1,488 1,682		1,364 185	2, 724 1, 864	9, 186		1,033	1, 299	77
	Hogged or grazed oil 1924 acres		6, 595		4,466	43, 431	103, 193		1, 586	11, 283	13, 44
	Wheat throched total 1929acres		2,819		13, 211	5, 780 69, 607	99,716 700,721		11, 793 230, 652	30, 974 679, 387	5, 73 50, 50
	Winter wheet		26, 359 2, 089		276, 689 8, 050	5, 565	69,720		1,551	20, 688 391, 092	4, 30 32, 2
	forms reporting		20, 604 40		154,793 190	69, 192 24	546		22, 632 68	310	
	Spring wheat, other than durum or macaroniacres_bushels_		572 5,067		4,677 111,211	145 285			9,897 205,225	9, 925 279, 172	1,3 17,9
	frame penering		42		256 484	4 70	187 6, 338		466 345	458 361	10
	Durum or macaroni wheatacresbushels		158 688		10,685	130	39, 893		2,795	9, 123	38
	Wheat, total 1924 2019		7 3,246		9,716	23, 239	91 97, 803		8, 344	16 22, 587	12, 2
	Wheat, totalacres		5, 451	2	13, 545	2, 172	47,947		13, 582	29, 222	7,39
	Oats threshed		1,095	30	2,682	114	3, 923 38, 600		4, 503 149, 529	5, 175 219, 625	2, 3 54, 7
. :	forms reporting		29,722 85	950 2	96,059 185	1,425	148		350	428	1,5
	1924acres		1,672 2,676	29 113	2,668 3,265	170 156	1,560		4, 707 6, 640	8, 413 3, 777	4,0
	Oats out and fed unthreshed	58	659	25 2	850		745 41		816 78	462 40	5
	farms reportingacres		57 274	95	75 913				194	1, 666	1,8
	Barley threshed 1929 acres bushels		1, 137	15	4,256	4, 390	66, 959		1, 928	17, 775	3,0 47,1
	bushels		28,926 119	450 1	112,098 204	37, 862 60	650, 329 853		55, 338 203	703, 647 809	1
	1924acres_		1, 225 1, 825	, 12 46	1,334 1,313	4, 327 497	38, 354 26, 416		1, 094 2, 168	6, 398 2, 920	3 7
	Rye threshed 1919 acres acres 1929 acres	.	34	40	23	60	2,958		2, 100 37 749	79 613	2,7
	hushels		250 3		260 4	1,000	67		4	4	1
	1924acres 1919acres	.	224 245	20 42	61 282	420 372	3,717 11,748		38 82	198 179	4
ļ						1,570	10, 645	5, 159	31,832	54, 553	26, 7
На	r crops, total a	4, 102	22, 715 31, 693	89, 733 87, 349	21, 703 37, 068	1,145	8,625	3,337	52, 407 32, 798	90, 923	36, 5 20, 6
ĺ.	1924	2.868 3,392	23, 971 23, 026	82, 721 85, 173	28, 728 25, 246	2,451 2,304	10, 167 12, 365	4, 043 3, 983	34, 052	75, 837 58, 971	36, 6
	Timothy and (or) timothy and clover mixed_1929acres	2, 543	4, 202	1, 025	1, 248	20		33 35	2, 924 4, 824	2, 703 2, 893	4, 3 4, 2
	tons	- 0,440	5, 959 100	1, 115	1, 155 65	25 1		3	143	60	3, 1
.:	1924acres_ 1919acres_	1, 591	1,686 2,542	1, 580 9, 691	2, 678 3, 100		4 14	10 324	2, 783 3, 419	2, 095 1, 571	4,9
	Clovers—red, alsike, and mammoth1929acres_		5	1 1	12 33				47 55	11 20	1
	forms reporting		5	i	2				6 15	3 106	
	Clovers—sweet, crimson, and Japan 1924 acres	-	17		119 77	64			471	167	
	forms reporting		10		128	24			392 24	178 12	
	Clover alone, all kinds 1919 acres		107 29	20	150 62	399	342 45	7	164 62	211 152	a
		L.			1	1 070	1,660	1	23, 866	39, 303	17. 6
	Alfalfa 1929 acrestons	- 76 - 156	15, 922 22, 440	20	16, 257 31, 251	1, 079 889	2,336		41,029	76, 424	28, 0
	tons. farms reporting. 1924acres.	- 6 28	387 15, 623	1	907	20 1, 484	1.422		801 26, 719	76, 424 1, 196 63, 404 44, 193	15,
	1919acres_	_ 48	15, 666	2	18, 229 875	1, 109	1, 908 3, 197	(4)	26, 690 413	44, 193 4, 614	
	tons.	•	1, 805	1,145	879	47	2,044		615 27	4,724	*
	farms reporting 1924acres	_ 156	2, 284	1.685	580	101	5,892	894	492	1, 183 225	1. 1.4
	Wild grasses cut on farms 1919 acres		2, 193 874	3, 073 86, 994	322 1, 280	120	1 721	4 972	810	5, 392	1 1.4
	tons.	1, 080 12	957 50	1 84, 740	1.425	1 70	1,381	1 30	1, 342 45	88	1
2.1	acres_	_ 1,087	3, 222	79, 386	57 1,485	200 253	1, 292	3, 111	1,085 1,055		
	1919acres_				1		1	.1		2, 220	
	Small grains cut for hayacres_tons_	- 87 - 106	409 492	328	2, 197	90	2,843	158	3, 293 4, 146	1,985	1,
	tons farms reporting. 1924acres.	7	46	14	1 156	267	1, 190	28	1,535	858	
	1924 act es. 1919 acres. Annual legumes saved for hay 1929 acres		933	95	3, 021	560		139	1,844	1,806 143	3,
			_   25			-	_ 5		- 4	113	
	farms reporting. 1924	-	a		-		1			_  10	
يخ ا	non field monay		239		75	1			1 '		1
""	her field crops: Sugar beets, for sugar		_	-	654			-		22, 278 257, 416	7,
İ	tons of beets.		-							_ 821	
	1924acres. 1919acres.		159		545 604					19, 909 13, 086	)
1	1010		1	67				1		1 "	3
	Potatoes (Irish or white)acres.bushels.	/ 54	13,070	6,445	44, 965	387	18, 106	20	92, 163	45,75	1 8,
	farms reporting.		. 5	34	280	30 1 11 2 98	364 259		578 576		

¹ See footnote, 1, p. 250.

POTATOES, 1929, 1924, AND 1919, WITH PRODUCTION AND NUMBER OF FARMS REPORTING, 1929—Continued in Tables VI, VII, and VIII]

Tables '	VI, VII, and	i viii]		<u> </u>							·				·		<del></del>
Lincoln	Logan	Mesa	Mineral	Moffat	Monte- zuma	Mon- trose	Morgan	Otero	Ouray	Park	Phillips	Pitkin	Prowers	Pueblo	Rio Blanco	Rio Grande	
79, 506 957 67, 266 731, 857 838 183 603 9 7, 874 4, 183	88, 850 1, 246 80, 421 1, 275, 934 1, 173 282 941 10 5, 888 2, 259 118, 318	8, 258 1, 193 7, 282 269, 319 1, 093 161 911 21 495 320		1,002 94 536 6,895 37 62 194 6 350	4, 766 327 3, 459 68, 022 246 194 1, 114 20 876 237	3, 864 554 3, 253 113, 608 497 127 872 16 108 376	77, 883 1, 126 67, 119 903, 206 951 1, 100 4, 483 45 6, 249 3, 445	11,735 787 8,731 291,892 657 891 7,820 58 1,401 712	2 1 2 25 1		72, 736 68, 931 1, 223, 002 652 105 506 6 1, 689 2, 011	6 1 6 185 1	40, 919 1, 049 35, 900 714, 172 951 410 2, 937 19 2, 491 2, 112	23, 968 922 16, 684 308, 307 745 2, 697 19, 955 110 3, 193 1, 394	4 3	40 1	1 2 3 4 5 6 7 8 9
69, 480 87, 928 522, 963 71, 164 450, 081 12, 007 53, 026 137 4, 757 19, 856 70 56, 759 25, 870	124, 964 1, 242, 149 112, 693 1, 105, 781 726 9, 835 112, 835 112, 835 23, 533 47 118, 629	5, 676 6, 069 149, 194 2, 514 56, 884 224 3, 130 79, 783 407 425 12, 527 72 3, 401		2,890 12,100 173,020 6,840 96,594 158 4,925 71,960 154 335 4,466 4,798	4, 908 8, 447 138, 646 1, 660 23, 955 70 6, 568 110, 856 291 219 3, 835 14 4, 310 6, 155	2, 679  8, 511  276, 215  1, 106  31, 717  89  7, 164  238, 656  582  241  5, 842  21  8, 177  13, 277	3, 415 73, 537 48, 071 452, 232 31, 994 300, 267 255 14, 472 134, 299 205 1, 605 17, 756 25, 524 42, 964	12, 270 2, 267 55, 695 1, 546 40, 567 124 616 13, 149 59 105 1, 979 11 2, 915 7, 444	8 1, 137 24, 482 205 3, 924 11 932 20, 558 63 	10 100 	79, 868  124, 505 1, 198, 169 121, 119 1, 165, 200 617 2, 494 23, 628 892 9, 341 10 71, 752 76, 618	342 12, 882 81 3, 715 5 259 9, 132 2 35 1 528 834	2, 112 27, 599 23, 279 316, 252 22, 482 306, 128 397 6, 939 17 490 3, 185 10 28, 795 15, 410	22, 735 8, 550 106, 773 7, 233 83, 987 11, 276 22, 256 87 41 530 6 11, 175 17, 631	80 3,358 52,505 1,415 20,988 0,799 29,063 144 2,454 9 3,664 6,047	1 4, 425 95, 878 43 586 4 4, 212 89, 663 101 170 5, 629 12 5, 808 9, 926	11 12 13 14 15 16 17 18 19 20 21 22 23 24
774 5, 915 31 2, 765 1, 558 527 29 264	167, 730 6, 584 197, 647 396 11, 774 6, 290 1, 325 64 652	5, 406 2, 976 110, 769 396 2, 114 3, 116 399 85 244	20	14, 428 3, 690 103, 627 170 2, 185 3, 424 842 69 102	3, 873 124, 480 247 2, 542 4, 091 742 72 88	4, 327 167, 102 466 4, 396 5, 697 385 54 188	3, 310 130, 044 228 3, 161 3, 462 502 25 243	2, 426 98, 605 276 3, 209 3, 367 229 29 238	711 25, 930 55 1, 058 976 482 17 76	103 1,788 5 344 411 65 4 13	6, 985 125, 431 236 11, 650 2, 120 3, 010 127 689	1, 599 87, 451 98 1, 706 1, 681 71 8 27	1, 245 54, 859 89 1, 936 2, 501 123 8 615	1,063 32,052 73 2,132 3,237 170 23 358	2, 332 95, 843 119 2, 209 2, 605 283 27 164	6, 430 219, 048 277 6, 981 8, 620 274 19	25 26 27 28 29 30 31 32
21, 609 116, 671 366 15, 635 7, 500 2, 622 12, 395 65 4, 246 11, 567	61, 740 1, 136, 031 1, 155 29, 103 3, 631 4, 008 33, 266 82 6, 801 7, 570	1, 431 52, 088 193 444 667 37 759 11 164 105		1, 298 31, 896 102 318 363 1, 158 10, 989 63 649 1, 175	1, 126 24, 479 103 727 1, 299 249 2, 407 14 76 86	2, 482 88, 571 295 255 654 49 1, 172 8 15 68	23, 330 595, 065 801 10, 985 4, 068 1, 837 25, 526 53 1, 991 3, 011	3,017 100,823 272 1,082 838 55 1,367 6 11 254	479 10,288 33 411 349 	25 151 4 195 328 	27, 836 363, 218 448 7, 619 267 3, 186 27, 344 86 4, 262 5, 783	107 3, 432 14 113 242 9 230 2 12 91	13, 655 309, 804 488 4, 496 2, 450 94 1, 900 6 147 505	3, 172 85, 798 137 1, 109 1, 621 25 650 2 109 528	11, 712 31 543 789 89 760 4 218 106	6, 699 164, 886 249 2, 056 4, 991 17 155 2 25 49	33 34 35 36 37 38 39 40 41
18, 758 9, 897 16, 365 15, 728	44, 749 75, 163 38, 627 36, 716 28 59	39, 699 92, 872 41, 506 40, 134 1, 170 2, 128	2,886 2,614 2,816 3,417 1,366 1,230	29, 215 41, 680 28, 276 28, 027 3, 768 6, 255	21, 985 38, 953 23, 008 25, 959 1, 398 2, 184	36, 434 84, 327 36, 664 37, 952 1, 739 2, 794	34, 668 67, 816 36, 012 37, 854	21, 458 52, 884 22, 820 26, 912 37 90	11, 198 18, 480 10, 197 11, 700 5, 392 8, 749	41, 955 32, 047 40, 876 40, 526 196 218	5, 780 5, 301 17, 644 8, 249	10, 143 19, 481 10, 651 10, 261 5, 622 10, 406	46, 599 117, 590 36, 278 49, 020	23,068 45,369 31,480 35,958 1,040 898	36, 715 65, 525 32, 233 33, 174 12, 134 22, 603 127	43, 684 62, 759 26, 461 28, 953 2, 556 3, 661	43 44 41 41 41 41 41
90 93 156 95 10	55 4 4 1 132 664 790 32 244	2,125 822 1,135 59 6 48 73 5	1, 200 16 905 290 	6, 255 74 2, 984 4, 986 2 2 1 124 124 128 16 223	55 1, 618 1, 255 71 181 4 22 68 33 4 120	40 2,001 1,788 186 336 22 49 55 80	1 76 8 19 19 2 2 383 454 26 159	23 440 797 57 61 131 175 9	92 2,706 6,667 84 122 3	897 182 	369 6 140 59 50 6 945	109 6, 227 7, 313 	27 24 57 66 6 48	31 777 1, 293 	127 8, 578 5, 772 	72 2,465 2,392 27 52 3 8,746 5,333 113 694	49 50 51 52 53 54 55 56 57 58
460 111 3, 012 2, 605 119 4, 025 2, 366 2, 099 1, 298 4, 746 6, 576 5, 207 2, 646	25, 597 57, 466 628 21, 436 17, 820 2, 941 3, 080 211 3, 932 4, 414 13, 393 11, 940	36, 274 87, 629 1, 692 38, 946 35, 868 83 177 12 556 1, 122 187	204 116 210 986 989	13, 924 23, 597 382 10, 204 6, 370 1, 247 2, 214 31 2, 967 1, 923 4, 028 3, 906	18, 624 33, 840 528 19, 550 22, 111 327 506 20 263 352 131	33, 887 80, 153 1, 090 32, 874 34, 550 144 223 11 11 854 36 148 310	26, 251 61, 663 804 28, 972 26, 394 1, 931 2, 072 1, 479 2, 619 4, 567 2, 238	63 20, 163 50, 762 915 22, 147 26, 148 287 631 24 62 237 131 121	60 3,496 6,679 106 2,392 2,297 378 546 9 3,576 294 1,315 1,645	23 35 4 52 23 461 415 5 24 102 35, 942 26, 671	15 573 454 49 1,848 1,025 4,220 4,175 235 7,627 4,057 187 42	3,993 8,188 107 4,034 2,492 28 74 2 45 28 235 367	167 44, 726 115, 429 887 31, 752 39, 204 862 1, 197 23 1, 163 429 720 552	76 19, 408 41, 245 801 28, 642 27, 834 203 238 13 340 2, 083 1, 562 1, 652	372 17, 675 32, 409 261 17, 713 14, 956 1, 393 2, 416 20 360 1, 450 2, 688 4, 262	246 12, 166 20, 773 354 10, 091 9, 267 4, 415 5, 056 57 681 1, 092 7, 429 8, 272	60 61 62 63 64 65 65 66 67 70 71 72 72
91 5, 412 3, 147 8, 225 3, 237 249 1, 539 3, 334 59 16	150 11, 501 12, 297 2, 094 1, 816 91 1, 382 1, 984 28 8	8 294 149 1, 899 2, 607 203 795 1, 814 3 7	18 1, 497 2, 607 304 294 15 414 304 5 3	65 4,610 5,450 6,119 5,572 251 7,184 9,169 3 6 2	14 121 719 1, 331 1, 996 116 1, 314 1, 418 35 36 3	3 199 282 264 390 38 526 1, 105 11 41 3	71 3, 578 7, 437 1, 367 1, 230 83 1, 743 1, 338 55 56 55	10 362 87 262 292 27 155 278 7 16	29 1, 314 1, 962 533 789 29 197 404	166 37, 387 35, 363 5, 278 4, 592 2, 505 4, 851 511 110	6 554 1, 616 697 547 49 6, 011 1, 490 44 33 3	6 154 78 242 377 23 191 348	10 2, 579 8, 574 208 328 13 709 489 26 23 2	17 1, 225 2, 800 800 1, 282 60 393 1, 484 12 12 2	53 2,866 6,346 2,784 3,777 123 2,680 4,236	81 10, 900 13, 020 3, 720 5, 139 153 1, 642 2, 330 9, 625 14, 473 178	77 77 77 77 88 88 88 88 88
194	14, 623 163, 913 488 17, 509 12, 203	1, 343 16, 720 117 4, 404 2, 632		126	7	1, 750 19, 204 162 4, 188 790	28 19, 384 237, 617 681 23, 274 20, 482	11, 182 137, 278 609 12, 818 13, 768	28	5	40	18	6, 810 75, 420 282 5, 212 6, 990	6,560 83,417 277 4,120 3,801	42	169 1,344 12 11	88888
306 16, 152 311 576 1, 397	954 66, 158 524 540 241	1, 363 170, 336 695 3, 022 1, 619	3 158 4 7		777 77, 094 449 467 409	4, 282 877, 089 678 7, 611 7, 079	1, 442 245, 688 180 657 1, 250	30 2 6 27	221 25, 718 114 262 273	1, 351 103, 213 203 430 969	203 12,541 318 146 138	960 196, 872 121 1, 217 921	5 374 15 2 13	1, 181 10 5 301	96 12,044 168 139 176	19, 655 4,424,489 586 13, 205 12, 317	9: 9: 9: 9:

* See text, "Hay," p. 5.

· Less than 1 acre.

County Table V.—ACREAGE OF GRAIN AND FORAGE CROPS, HAY CROPS, SUGAR BEETS, AND POTATOES, 1929, 1924, AND 1919, WITH PRODUCTION AND NUMBER OF FARMS REPORTING, 1929—Continued

[Additional crops are shown in Tables VI, VII, and VIII]

Grain and forage crops:   CROPS   Corn, total	94, 437 2, 691 1, 894 616, 653 222, 176 811, 492 1, 765 6, 782 8, 980 3, 144 17, 022 995, 520 201, 694 663, 437 1, 346, 196 1363, 562 112, 172 1365, 562 112, 172 1365, 562 112, 172 173 15, 365, 364 170, 364 170, 364 170, 364 170, 364 170, 364 170, 364 170, 364 170, 364 170, 364 170, 364 170, 364 170, 364 170, 364 170, 364 170, 364 170, 364 170, 364 170, 364 170, 364 170, 364 170, 364 170, 364 170, 364 170, 364 170, 364 170, 364 170, 364 170, 364 170, 364 170, 364 170, 364 170, 364 170, 364 170, 364 170, 364 170, 364 170, 364 170, 364 170, 364 170, 364 170, 364 170, 364 170, 364 170, 364 170, 364 170, 364 170, 364 170, 364 170, 364 170, 364 170, 364 170, 364 170, 364 170, 364 170, 364 170, 364 170, 364 170, 364 170, 364 170, 364 170, 364 170, 364 170, 364 170, 364 170, 364 170, 364 170, 364 170, 364 170, 364 170, 364 170, 364 170, 364 170, 364 170, 364 170, 364 170, 364 170, 364 170, 364 170, 364 170, 364 170, 364 170, 364 170, 364 170, 364 170, 364 170, 364 170, 364 170, 364 170, 364 170, 364 170, 364 170, 364 170, 364 170, 364 170, 364 170, 364 170, 364 170, 364 170, 364 170, 364 170, 364 170, 364 170, 364 170, 364 170, 364 170, 364 170, 364 170, 364 170, 364 170, 364 170, 364 170, 364 170, 364 170, 364 170, 364 170, 364 170, 364 170, 364 170, 364 170, 364 170, 364 170, 364 170, 364 170, 364 170, 364 170, 364 170, 364 170, 364 170, 364 170, 364 170, 364 170, 364 170, 364 170, 364 170, 364 170, 364 170, 364 170, 364 170, 364 170, 364 170, 364 170, 364 170, 364 170, 364 170, 364 170, 364 170, 364 170, 364 170, 364 170, 364 170, 364 170, 364 170, 364 170, 364 170, 364 170, 364 170, 364 170, 364 170, 364 170, 364 170, 364 170, 364 170, 364 170, 364 170, 364 170, 364 170, 364 170, 364 170, 364 170, 364 170, 364 170, 364 170, 364 170, 364 170, 364 170, 364 170, 364 170, 364 170, 364 170, 364 170, 364 170, 364 170, 364 170, 364 170, 364 170, 364 170, 364 170, 364 170, 364 170, 364 170, 364 170, 364 170, 364 170, 364 170, 364 170, 364 170, 364 170, 364 170, 364 170, 364 170, 364 170, 364 170, 364 170, 364 170, 364 170
Corn, total	$\begin{array}{cccccccccccccccccccccccccccccccccccc$
tons         200         400         40         472           8         Gut for fodder         3         3         3         1         9           9         Gut for fodder         acres         2         172         1,440         5         6,437           10         Hogged or grazed off         acres         6         37         957         56         10,950           11         Corn, total         1924         acres         6         636         48,686         18         124,166	6, 782 647 42, 308 1, 789 8, 980 3, 144 17, 022 7, 180 95, 520 201, 694 202, 996 119, 184 663, 437 11, 346, 196 133, 562 112, 172 675, 061 1, 305, 349
	17, 022 95, 520 201, 694 202, 996 663, 437 133, 562 675, 061 1, 305, 349
129 Wheat threshed, total 1929 82763, 7177 21 109, 939 1	663, 437   1, 346, 196 133, 562   112, 172 675, 061   1, 305, 349
14 Winter wheat	1, 223 812
17 Spring wheat, other than durum or macaroniacres_	59, 329 3, 832 835, 033 22, 276 1, 219 72 10, 105 3, 180
24 1919acres_ 13,607 3,898 1,571 40,465 13 71 160,466 1	153, 343 18, 571 279 51 107, 635 163, 795 154, 936 150, 961
26 bushels 296, 518 95, 209 16, 212 125, 123 2, 401 5, 250 35, 265 5 27 farms reporting 292 131 35 182 9 5 145 28 1924	17, 288 6, 676 528, 905 109, 228 1, 231 276 26, 641 7, 162 13, 801 3, 815
31   farms reporting   64   30     5   24   3   3   36   36   32   33   36   36	3, 552 1, 410 170 82 1, 814 904 98, 725 34, 252
34     bushels     141, 249     53, 341     23, 700     415, 206     254     1, 345     428, 605     2, 4       35     farms reporting     223     120     49     362     4     6     830       36     1924     acres     2, 293     996     1, 784     5, 360     29     101     47, 348       37     1919     acres     4, 822     2, 725     2, 096     668     97     344     14, 933       38     Rye threshed     1929     acres     122     80     77     1, 686     19     3     5, 184       39     bushels     1, 829     200     1, 333     16, 786     190     60     27, 960	480, 688 361, 357 3, 127 685 40, 203 19, 100 16, 579 8, 704 9, 513 17, 000 74, 063 129, 603 222 292
41	8, 413 17, 260 4, 015 35, 759 129, 607 18, 114
44 tons 101,898 73,960 14,346 19,670 11,437 8,984 22,121 2 45 1924 acres 56,125 69,617 17,789 9,437 7,484 8,738 18,138 1 46 1919 acres 51,397 79,729 12,823 13,388 7,326 10,779 25,960 1:  47 Timothyand (or) timothyandelover mixed 1929 grass 39,328 3,327 1,360 7,368 241 8	252, 352 21, 116 152, 086 16, 781 133, 174 24, 151 268 100
$ \begin{array}{c ccccccccccccccccccccccccccccccccccc$	432 100 6 1 353 209 2 70 163
$ \begin{array}{c ccccccccccccccccccccccccccccccccccc$	8 94
61 Alfalfa	01, 012 2, 701 29, 029 5, 395 3, 254 131
$ \begin{array}{c ccccccccccccccccccccccccccccccccccc$	26, 233
14	10, 368 8, 682 153 185 12, 230 6, 009 15, 051 9, 251
$ \begin{array}{c ccccccccccccccccccccccccccccccccccc$	0, 479 1, 504 5, 450 1, 100 245 77 4, 844 1, 091 8, 250 3, 795
81 Annual legumes saved for hay 1029 acres 70 2,587 20 6 179 82 150 10 16 121 83 84 1 1 2 16 878 878 878 878 878 878 878 878 878 87	221 187 334 133 13 9 7 191 312
86     Sugar beets, for sugar     1,396     8       87     tons of beets     47,088     20,205     1,11       88     farms reporting     137     53       89     1924     36,142     1,587     7	82, 453 87 10, 191 1, 266 2, 978 2 72, 573 8
91 Potatoes (Irish or white)acres_	57, 582

¹ See footnote, 1, p. 252.

COUNTY TABLE VI.—VEGETABLES HARVESTED FOR SALE—ACREAGE, VALUE, AND NUMBER OF FARMS REPORTING, 1929; AND ACREAGE, 19191

[This table does not include vegetables grown under glass. Additional crops are shown in Tables V, VII, and VIII]

	em in Introduction)	The State	Adams	Ala- mosa	Arapa- hoe	Archu- leta	Baca	Bent	Boul- der	Chaffee	Che
1.1	RVESTED FOR SALE	,	4.004	381	200		30	2, 360	852	812	
Total	value of crops_dollars_ 1919acres_	61, 171 6, 209, 935 17, 711	4, 824 803, 386 2, 589	44, 814 11	101,629 260	1, 805 7	1, 661 25	188, 862 171	92, 246 713	64, 859 48	
Asparagus	value of crop. dollars.	70, 463	101 11, 343		26 4, 685			300	5 805		
	farms reporting 1919acres	595 120	96 24		37 17			1	21 2		
Beans (snap or string)	value of crop_dollars_	3, 852 518, 416	508 92, 625	50				201	119 11, 844	175	
	farms reporting 1919 (green beans)acres	1,370 667	161 132	3	22 6				40 208	1	
Beans, Lima (green)	value of crop_dollars_	2, 156	100		200						
Beets	farms reporting	11 349	107		1 				60	100	
	value of cropdollars farms reporting	33,951 191	18, 350 123						1,744	100	
Broccoli	1919acres	78 52	56	33 11, 500							
0.11	value of crop_dollars_ farms reporting_ acresacres	13, 145 6	856	2 2	173				167	20	
Cabbages	value of crop_dollars_	3, 614 608, 784	168, 460 241	120	40, 436 55	241 10	85 6		31, 287 49	3, 121	
Containment myslemslans	farms reportingacresacres	1, 550 3, 772 11, 198	924 70	6	106 8	1 1	ĭ	1,994	69 24	14	
Cantaloupes and muskmelons	value of crop_dollars_ farms reporting_	803, 260 1, 186	11, 527 38		652 11	210 4		159, 848 65	3, 190 15		
Carrots	1919 acres	4, 007 467	13 258		5 5	î	1	138	1	5	-
Carrows	value of crop_dollars_ farms reporting_	86, 044 360	56, 517 151		715 4			50 1	203 7	500	
Cauliflower	1919acres_	103 3. 201	50 194	112	î 6				<u>8</u>	18	-
Caumower	value of crop_dollars_ farms reporting_	455, 616 529	45, 407 77	18, 670 13	1, 225				695 5	1, 506 11	
Celery	1919 acres acres	97 1, 118	46 318		8 30				6	1	
Ociol y	value of crop_dollars_ farms reporting_	371, 854 593	104, 483 156		9, 928 14				1,316	117	
Corn, sweet	2010	556 2, 418	138 336	1	25 38	<u>-</u> 1		3	79	(2)	
0011, 5 11 0002	value of crop_dollars farms reporting	149, 664 1, 360	20, 556 102	116 4	2, 831 38	33 2		201 4	4. 564 70	20 1	
Cucumbers	1919acres 1929acres	701 2.682	38 268	(2)	18 16	(2) 63	(2)	31	22 127	1	(
	value of crop_dollars farms reporting	245, 577 1, 247	30, 382 180	22	2, 524 25		28	1, 908 11	13, 913 56		:
Horseradish	1919 acres acres acres	1,589 42	174 10		14 2			12	31		
	value of crop_dollars_ farms reporting_	8, 700 9	2, 550 4		350 1						
Lettuce	1919 acres 1929 acres value of crop_dollars	8, 043	14 246	83	51	102		13 600	18 2, 445	437 35, 391	(
	farms reporting	626, 094 1, 348 222	46, 107 158 114	6, 568 11	6. 172 22 2	102		2	26	91	
Onions (dry)	1919 acres 1929 acres value of crop_dollars_	7, 194 869, 374	188 22, 916		93 13, 381	476	1 140	209 18, 886	12 1, 395		- 7
	farms reportingacres	1,745	131 116		53 21	8	3	28	26	1.	-
Onions (green)	1929acres_ value of crop_dollars_	751 28 9, 283	17 2, 768								
	farms reportingacres	43	32								
Peas (green)		9, 080 442, 887	255 16, 867	146 7, 586	6 715	2 59		150	30 1, 234	264 17, 353	(
	farms reportingacres	1, 712 741	118	22	16 5	3		1	27 258	55 15	
Peppers (including pimentos)	value of crop_dollars_	95 17, 389	11, 755		300			75	120		-
and the second s	farms reporting 1919acres	143 44	85 24		1			2	1		
Spinach	value of crop_dollars_	421 51, 020	130 16, 271	3 115	691	(²) 35			81		-
	farms reporting 1919acres	391 15	106 4	2	11	1			3		
Squashes	value of crop_dollars_	118 10, 656	2, 068		920 920	54 2			184		
	larms reportingacres	95 221	16 5 346		5 3 20			1 8	12 139		-
Tomatoes	value of crop_dollars_	2, 990 354, 578	36, 728 161		2,772	157	243 10	311 10	14, 130 77		-
mi	farms reporting	1, 842 2, 363 277	384 176		35 21 3		2	3	48		-
Turnips	value of crop_dollars_ farms reporting_	46, 335 219	29, 453 124					100	274	250	
Watermelons	1919acres	142 1,072	89		2	1	27	48	1 9		-
YY ALEFTHEIOUS	value of crop_dollars_ farms reporting_	64, 994 489	1,730 19			70	1, 140	2, 917 12	420 6		
	1919acres	846	14			ľ	3	17		-	-
Mixed vegetables	value of crop_dollars_	1, 915 294, 812	230 35, 166	(2) 67	78 9, 834	130	(2) 25	3 375	9 877	5, 796	:
	forms reporting	812 435	67	2 2	36	. 2	18	4	22	4	-
Other vegetables 3	1929 acres value of crop_dollars	1	111		2	2		43	33	8	
OPECT LOBORADION	value of crop dollars	54, 883	19, 257		220	175		2,940			

 $^{^{\}rm 1}$  Where less than 1 acre was grown in a county in 1919, no acreage is shown for that year.

Less than 1 acre.
 Not including white potatoes or sweetpotatoes and yams.

#### COUNTY TABLE VI.-VEGETABLES HARVESTED FOR SALE-ACREAGE, VALUE,

[This table does not include vegetables grown under glass.

(See definitions	EM in Introduction)	Clear Creek	Conejos	Costilla	Crowley	Custer	Delta	Denver	Dolores	Douglas	Eagl
	VESTED FOR SALE			0.125			1 105				
Total	value of crops_dollars_ 1919acres_	700 10	3, 426 172, 399 8	3, 468 256, 911 5	4,371 330,448 1,783	684 49, 511 7	1, 108 125, 286 286	398 116, 558 416		1,037	39, 6
Asparagus	value of cropdollars				79 3		6 1,071 13	7 1, 570			
Beans (snap or string)	farms reporting				38 1,092		1 42 5,660	6 19 2, 128		(3) 31	
Doone Time (green)	farms reporting				8	2	41	10 14		<u>2</u>	
Beets	value of crop_dollars_ farms reporting_ 1929acres_							3			
	value of crop_dollars_ farms reporting_ 1919acres_		l			li	1,000 3 1	340 4 2			
Broccoli	value of crop_dollars_ farms reporting_										
Cabbages	value of crop_dollars farms reporting		205 4	2, 480 13	307 4	10 360 2	10 1,662 35	7, 100 27			2
Cantaloupes and muskmelons	value of crop_dollars			3	3, 810 262, 148	1	5 31 4, 381	(³) 58 20			
Carrots	farms reporting		(3)	1	231 1, 272	(3)	38 19 4	1			
	farms reporting 1919acres		3	1		50 1	599 6 1	50 1 8			
Cauliflower	value of crop_dollars_ farms reporting_		19	1,146 141,075 163		17, 629 10	125 2	8, 720 15			1
Oelery	1919acres 1929acres value of cropdollars farms reporting						1,817	148 55, 210 76			
Corn, sweet	1919acres 1929acres value of cropdollars			i	2		8 3 36 2,779	172 8 682		2 265	1
Cucumbers	farms reportingacresacres	· <u>-</u>		2	33		68 7 5	11 7 14		4	
	value of crop_dollars_ farms reporting_ 1919acres_				2, 163 17 164		785 24 1	10, 210 19 5			
Horseradish	value of crop_dollars_ farms reporting_										
Lettace	1919acres 1929acres value of crop_dollars_	3 450		643 38, 487		73 8, 618	2 382	16 4, 985			33, 9
Onions (dry)		1	78 5	73	287	34 2	12 1 895	22 12 15			(3)
O	value of cropdollars farms reporting 1919acres		2		49, 046 70		95, 178 144 160	4, 400 24 15 1			
Onions (green)								200 1			
Peas (green)	1929acres		2, 641 126, 938 308	1,627 71,762 301		440 22, 449 78	583 26	5 631 8		5 556 3	4, (
Peppers (including pimentos)	1919acres	1		202			(³) 35	5			
Spinach	farms reporting 1919acres 1929acres_		4	32		(8)	2 	7			
	value of crop_dollars_ farms reporting_ 1919acres_		180 2	2,860 9		`´35 1	100 5 1	1, 257 15			7
Squashes	1929acres_ value of crop_dollars_ farms reporting_				12 1, 125 2		7 350 7			(3) 35 1	
Tomatoes	1919acres 1929acres value of crop_dollars				104 9,604	1	45 13 2,779	1 10 2,810		(³) 25	
Turnips	farms reporting				33 153		45 13 (³)	11 6 2		1	
Watermalana	farms reporting_						31 2	1, 250 3 1			
Watermelons	value of crop_dollars_ farms reporting_				55 2, 555 19		4, 104 31 22				
Mixed vegetables	1919 acres  1929 acres value of crop dollars.	(3)		1	183 1	1 70	9 1,760	77 12, 950			
	value of cropdollars farms reporting 1919acres	25 1 7		97 4	110 2	70 2	1,760 28 2	12, 950 23 94			ļ
Other vegetables	1929 acres value of crop dollars 1919 acres	2 225	1 75 4		24 2,089	300	1 105 2	10 2, 045			

¹ Where less than 1 acre was grown in a county in 1919, no acreage is shown for that year.

# AND NUMBER OF FARMS REPORTING, 1929; AND ACREAGE, 1919 -- Continued

Additional crops are shown in Tables V, VII, and VIII]

Elbert	El Paso	Fremont	Garfield	Gilpin	Grand	Gunni- son	Hinsdale	Huer- fano	Jackson	Jefferson	Kiowa	Kit Carson	Lake	La Plata 2	Larimer	Las Animas	
279	340 42, 516 187	1, 570 261, 971 371	157 17, 554 52	17 1,975 14	638 47,875 2	6 628 3	3 275 6	235 19, 960 83	1	2, 993 433, 955 1, 303	5 215 14	10 590 25	2 250 8	7, 637 30	518 54,088 134	274 22, 334 91	1 2 3
	28 5, 694 13 5 475 13	3, 623 38 8 342 39, 556 193	1 140 5 2 217					3 183		134 26, 356 170 28 75 7, 365 94	1			547 10 2 2 225 10 2	1, 489 13 2 60	1, 320 21 1 11 1, 152 28 7	4 5 6 7 8 9 10 11 12 13
	0	19 8 1,465 4	10 2					183		7, 300 94 9	25 2	5		225 10 2	60 6,833 28 3		9 10 11 12 13
	52 52 3 1	7 363 5 2	1					1		5 773 11 9					130 2	50 1	15 16 17 18 19
1 150 2	69 8, 344 21 33	169 29, 482 123 36 3 405	3 302 11 5		(8) 45 2 1	4 543 5 3		15 1,067 9 10		184 30, 578 158 363	(³) 20 1		(3) 25 1	3	50 6,744 43 57 2 240	32 3, 516 56 11	21 22 23 24 25
	2 1 23	5 9 1,642	30 1 4 (3) 25			(3) 25		57 2 2		4 445 11 1 95 16,096	3	i		500 1 1 2 366	3 4 489	11 36 2, 112 13 9	14 15 16 17 18 20 21 22 23 24 26 27 28 29 31 32 33 34 35
	2 1 23 2 2 2 2 600 1 4	15 1 131 21, 593 21 19	1			1		1 72 4, 234 4	1	95 16, 096 99 32 73 14, 845 25 12 270 83, 010 146 106 106 38, 427				2	3 3 385 2	1	36
3 129	1 4 6 803 7 2 62 6,773	21,000 19 84 45,835 69 37 118 7,462	3, 730 4 1 18 1, 270 20					(3) 25 1 1 61		270 83, 010 146 106 569 38, 427	1 20	5 44		512 3 8 676	2,341 9 3 175 10,446	4 485 13 1 32 1,957	37 38 39 40 41 42 44 45 46 47 55 55 56 56 57 58 60 61 60 63
4	62 6,773 23 54 5 558 14	37 118 7,462 129 56 22 3,850 52 30	20 8 1 65 3					1 1 73 6		323 348 41 6, 218 84 33	1	4 1 1 60 6		8 676 20 4 1 209	57 14 57 6, 690 47	34 6 7 574 30	44 45 46 47 48
	28		74	19			1			1 100 1 165			1	4			50 51 52 53
	28 3, 311 16 6 4 501 13 6	165 31, 782 78 11 41 3, 738	74 4, 814 15 1 3 808 12	13 1, 525 9	610 48, 071 34	1 35 2	100	120 13, 294 12 1 1 52	*********	25, 247 113 28 63			100 1 1	625 6	10 1, 200 15 11 1, 874 19	824 29 3 29 3, 035 44	55 56 57 58 59
		5, 630 5	*********					5 2		8, 530 87 36				230 10 3 1 350 1	15	0	64
	15 1,990 16 11	79 12,624 96 8 2 347	267 6 1	2 230 4 1	60 2			20 719 8 2 1 140		593 39, 826 99 21 2 280		1		162 7	13 362 14	12 571 28 3 2 325 5	65 66 67 68 69 70
	1 11 1,852 15 2	7 6 29 3, 626 45 5	(3) 75 3	(3) 30 1	25 1,674 12			3		54 7, 228 43 2			(³) 50 1	2 435 3	1 198 4	5 1 5 475 21	68 670 71 72 73 74 75 76 77 80 81 82 83 84 85 86 87 89 90 91 92 93
	2 3 722	1 48 2 4 115 10, 385 161 82	2 160 3 10 6 1, 951					(3) (25		26 2, 915 24	2 125	1 396		5 247 3 5 1 112	1 50 1 1 47	1 9 1 237	78 79 80 81 82
	9 5 2 200 1 2	430 5	20 4 1 300					1		308 61, 907 295 202 50 9, 872 43	2 4	10 4		6 5	7, 569 48 19 1 100	1, 237 25 6	84 85 86 87 88
	5	1 100 1 1	11 550 6 2					3		43 23 8 1, 209 8	1 25 1 6	3 90 2 9	3	1 50 2 2		14 1,278 7 14	
	97 10, 618 14 30	37, 050 100 23	15 2,850 14 7	150 1 13	• 1	25 1	1 150 1 6	(3) 30 1 3		233 • 45, 313 109 7			1 75 1 4	1, 158 8 8	62 6, 727 28 3	2, 128 26 10	94 95 96 97
	5	950 2		40	25 1		25			7, 415 33				(³) 20	221 5	11 1,095 8	99 100

³ Less than 1 acre.

⁴ Not including white potatoes or sweetpotatoes and yams.

#### COUNTY TABLE VI.-VEGETABLES HARVESTED FOR SALE-ACREAGE, VALUE,

[This table does not include vegetables grown under glass.

(See definitions in		Lincoln	Logan	Mesa	Mineral	Moffat	Monte- zuma	Mon- trose	Morgan	Otero	Our
VEGETABLES HARVE											
Total	value of crops_dollars_	351 22	116 12, 544 22	1, 174 130, 449 795	8	1, 640 5	98 10,631 43	2, 177 225, 917 116	18, 061 84	10, 165 921, 302 3, 877	
Asparagus	1929acres		1	13			1	7		. 5	
The second second	value of crop_dollars_ farms reporting_	l	1	2, 312 32			85 4	200		656 8	
Beans (snap or string)	1919acres 1929acres	l		6 14		1	5	371		572	
12	value of crop_dollars_ farms reporting_	l	l	1, 241 37		79 7	516 11	63, 049 84		62, 676 153	
Beans, Lima (green)	1919 (green beans)acres acres			51 3				(3)		23	
	value of cropdollars			366				25 1			
Beets	1929 acres		l	506				2, 910		54 4, 361	
	value of crop_dollars_ farms reporting_ 1919acres_			4				7	1	15 1	
Broccoli	value of crop dollars										
Cabbages.	farms reporting acres		16	32		1	7	18	18	16	·
			10	4, 412 63		282 6	1, 098 25	2, 910 19	2, 249	1,680 15	'
Cantaloupes and muskmelons	1919acres	1	3 9	12 233		1	3 32	3	45 5	4, 427	
and the second s	value of crop dollars		1, 050 11	20, 402 134			2, 414 15		1, 210 8	282, 306 397	
Carrots	1919acres 1929acres	1	2	36 21		1	6	1 3	(3) 76	2, 425 13	
Page 1994 and Table	iarms reporting			2, 115 8		35 1		761 5	76 2	1, 246 9	
Cauliflower	1919acres			<u>-</u> -		1	<u>1</u>	1		61	
	value of cropdollars			128		120 1	150 1	200		4,070 5	
Celery				1 14			1	3		12	
			75 I	4, 835 16			275 2	1, 222		3, 180 10	
Corn, sweet	1010 00000		<u>ī</u> ī-	11 98		4	4	8	2	2 33	
	value of crop_dollars	142	678 12	6, 079 109		185 3	318 11	300 16	152 6	2, 103 35	
Cucumbers	farms reporting	1	36	18 115			1	2 1	1 20	. 15 843	(8)
The state of the s	value of crop_dollars		2, 671 27	9, 785 96			78 7	116 5	2, 029 15	50, 822 99	(\$)
Horseradish	1919acres	1	1	2				5 1	23	847	
er de kommune germanen bereitet bestellt der	value of crop_dollars farms reporting_										
Lettuce	1010		<u>1</u>	18		(3)	2	1	ī	3	(3)
Programme the state of the stat	value of crop_dollars farms reporting		110 1	1, 748 20		(³) 51 2	285 7	144 7	100	630 5	``
Onions (dry)	1919acres		7	9 44		5	3	1,708	5	2, 815	
	value of cropdollars		1, 165 7	4, 611 30		113 6	654 10	152, 465 241	746	401, 106 461	
Onions (green)				6 2			(3)			13	
	value of crop_dollars			275 3			60 1				
Peas (green)	1919acres			8		1	1		23	32	
figure in the second of the se	value of crop_dollars farms reporting_			1, 287 24		70	200 7		1, 293 3	3, 269 19	
Peppers (including pimentos)	1919acres 1929acres			2 18						8 7	
	value of crop_dollars			2, 577 24						1, 274 5	
Spinach	1919acres			1 4			<u>1</u>			<u>1</u>	
	value of crop_dollars farms reporting			750 9			120 4			192 4	
Squashes	1919acres			5			(3)	5	(3)	<u>-</u> -	
en e	value of crop_dollars			283 4			22 3	280 3	) 30 1	400 2	
Tomatoes	1919acres	·i	11	21 441		(3)	11 10	1 4	24	754	(3)
	value of crop_dollars farms reporting	159 7	2, 158 14	56, 312 200		8	2, 047 25	586 13	6, 957 21	72, 066 229	
Turnips	1919acresacres	2	3 1	557 1			3	(3)	3	284	
$\frac{\mathbf{v}}{\mathbf{v}} = \frac{1}{2} \left( \frac{1}$	value of crop_dollars farms reporting		20 1	100 1				30			
Watermelons	1919acres 1929acres	1	18	2 43			23	2	5	448	
	value of crop_dollars farms reporting	50 1	1, 327	4, 864 57			1,470 11	150 3	1, 018 10	21, 624 96	
	1919acres	14	11	55		i	15	ĭ	12	244	
Mixed vegetables	value of crop_dollars_		4 647	31 4, 717		719	5 758	2 369	6 1,990	50 6, 392	
	farms reporting		4	33	8	6	4 2	4	1,000	25	
Other vegetables		. 1		٩		· l	1	10	(³) 20	15	
				744			83	200	20	1, 249	1

 $^{^{\}rm 1}$  Where less than 1 acre was grown in a county in 1919, no acreage is shown for that year.

#### AND NUMBER OF FARMS REPORTING, 1929; AND ACREAGE, 1919 -- Continued

Additional crops are shown in Tables V, VII, and VIII]

Park	Phillips	Pitkin	Prowers	Pueblo	Rio Blanco	Rio Grande	Routt	Sa- guache	San Juan 2	San Miguel	Sedg- wick	Summit	Teller	Wash- ington	Weld	Yuma	
28 2, 386 48	7 430 3	18 900 5	90 6, 127 55	4, 275 556, 435 557	330 45	3,150 215,751 15	1, 934 100, 054 14	105 7, 442 6		3 777 5	66 5, 243 19	3 435	92 7, 743 10	8 722 6	6, 745 671, 077 3, 229	83 8, 252 18	1 2 3
				7,310 93											798 798		
			1	1 14		1 97 4	1 132 9				1 75		(³)			179 16	8
			1 27 6 2	336 39,946 157 37	2	4	102	1			6		28 2		1, 292 177, 991 205 128	16	4 5 6 6 7 8 8 9 10 11 11 11 11 11 11 11 11 11 11 11 11
			1	51				(3)								(8)	13 14 15
			59 1	51 2, 501 3 1	1	$\begin{array}{c} 1\\71\\1\end{array}$	1	25 1							395 1	(8) 30 1	16 17
				19 1,645 4													19 20 21
			280 5	259 32, 572 164		3 257 3 13	4 451 15			( ³ ) 20 2 3	1,005 7	290 2	1 35 2	$\begin{array}{c} 1\\72\\2\\1\end{array}$	1, 388 219, 388 250 1, 859 138 17, 498 82 19 2 273 3	8 837 10	22 23 24
		1	3 280 5 2 11 631 10 4 1	91 346 30 759	2	13	4	1		3	4 220			1	1, 859 138 17, 498	1 1	25 26 27
			10 4 1	73 29 27 2,628		2		(1)		3 757	2				82 19 2	1,012 17 1 2 155 2	28 29 30
			93 2	2		2 141 2		59 3		757 2					273 3 1	155 2	31 32 33
				898 152, 870 146													34 35 36
				182 52, 013											642 4		37 38 39
	2 20		2	41 47 166		2	110									10 464 17	40 41 42
	20 1		2 60 2 6 36 1,410 18	41 47 166 11, 133 102 36 611 67, 441 107 43	4	2 200 5 1	1 110 2 2	ī			10			2	28, 068 100 13		43 44 45
			1, 410 18	67, 441 107			(3) 20 20 1				10 32 2,039 25			(3) 43 4	28, 458 211	311 29	47 48
															567 28, 068 100 13 353 28, 458 211 171 29 5, 700		50 51
18 1, 610		18 900		124 6.880		2, 048 164, 829 177	1, 880 94, 457 106	97 6, 725 6			(3) 24 4	(3) 50	74 6, 235 31		1 40 4.371	(³) 29 7	53 54 55
10		1	1 8	124 6, 880 35 11 263 24, 205 108	3			6				50 I	31		40 4, 371 16 2 425		56 57 58
			1 8 570 5 2	24, 205 108 32		32 532 7	1 98 6 1				13 936 8 1				56, 592 105 190	826 17 3	59 60 61
							,										62 63 64
8 563				7, 211 99		1,031 45,571 116	19 1, 140 18	5 504 2		1	(³) 25 5		7 984 12		1, 670 52, 974 139	(³) 37 10	63 64 65 66 67 88
4				(3) 14	1	116	18 1	2		1	5		12		272 1	10	68 69 70
				36 1 9									2		125 1		71 72 73
			(3) 30 1	21 2, 185 41		30 3, 450 4	1,993 7						195 3		4, 058 5	(3) 45 1	75 76
				1 17 1, 427										(³) 28 2	2 30 1		78 79
	1		7	5 96	23		1				2 186			2 174	499	8 1, 660 38	81 82
	75 3 1		7 882 18 5	7 5 96 11, 686 111 46 14	2			2			8			6	45, 414 174 482 9	38	84 85
				1, 770		54 1	$\begin{array}{c}1\\42\\2\end{array}$	52 2 1				45 1	2 87 3 4		1,500 2		87 88 80
	335 3		15 1, 075 13	129 7, 884 47 110							1 50 3			170 6	8, 519 64 49	32 1, 938 29 8	69 70 71 72 73 74 75 76 77 78 80 81 82 83 84 85 86 90 91 92
2	2		20	1	1	1	11				3 .	1	6	6 2 1		!	
213 4 48			875 5 10	569 91, 035 151 17	330 3	300 1 1	$\begin{array}{c} 11 \\ 1,401 \\ 12 \\ 4 \end{array}$	50 1 1			83 3	50 1	6 179 4 4	235 2	9, 784 31 16	7 ( 729 9 1	94 95 96 97
10			1 135	19 1, 305 5		4 249	2 210	(3) 27			3 600				111 10, 499		98 99 100
			2	5	4										6		100

³ Less than 1 acre.

COUNTY TABLE VII.-SPECIFIED CROPS, SWEETCLOVER FOR PASTURE, FARM

[Additional crops are shown

(See definitions in Introduction)	THE STATE	Adams	Alamosa	Arapahoe	Archuleta	Baca
Annual legumes: CROPS, 1929						
Peanuts, for all purposes	3					i
bushels Soybeans, for all purposesfarms reporting	33 64					
grown alone_acres	560		12			
grown with other crops_acres_ bushels_	23 2, 498	17	65	94		
Cowpeas, for all purposes	73 1, 432					
grown with other grops_agres	51			Í		
bushels	19, 165 1, 668	2	107		3	
grown alone_acres_ grown with other crops_acres	49, 119 1, 327	12	2,657	3		
bushels	233, 777	300	9, 394		. 130	
Navy, pinto, kidney, Lima, and other ripe field beans 2farms reporting grown alone_acres_	9, 840 366, 451	372 18, 755	3 24	246 15, 899		6,5
grown with other crops_acres bushels	9, 133 2, 166, 033	867 110, 790	242	673 100, 951	528	34, 5
Uther field crops: Buckwheat threshedacres	128					
bushels	1,436 10					
Flax threshed	677	221				
bushels farms reporting	4, 103 20	1 2			1	
Sweetpotatoes and yamsacres bushels	41 4,316			(3)		(2)
Sweet sorghum, or sorgo, harvested for sirupacresacres	93			1		
gallons	595					
farms reporting	64, 248	34			.	52, 7
nomeda	18, 399, 153 964	10,200				15,092,0
Formuser and spelt threshed	9, 695	175		60		
farms reporting	95, 623 287	1,410 4		3		
Sorghums harvested for grainacresbushels	35, 930 388, 113	22 155		24		12, 9; 164, 9;
Sorghums cut for silage, hay, or fodder	1,163 243,849	4,925		3		28, 9
	270, 856	5,880		4, 335	7	32, 7
farms reportingacresacres	10,077	278		158	2	8
b11Shel8\	622 8,715	30				
Mixed grains not separated in harvestingacresacres	131 12, 256	1 160	511	401	116	
bushels	220, 561 598	4, 300	9, 536 22	5, 842 21	1,719	40
Root crops for forageacres	298	. 5	3	21		
tons !	2,682 99	26 2	40 1	20		
Crops grazed or hogged off 4	3, 845   163		746 27	4		48
All other crops	189					
Grass seeds: Clover seeds (all kinds)acres	6,610	31	720	12		
bushels farms reporting	29,007 512	155	3, 423 41	35		
Alfalfa seed farms reporting	17,427 50,492	129 459	10 50	35 47	- 16	48 1,58
bushels_ farms reporting. Timothy seedares	968	6	ĩ		2	-,0
bushels!	119					
Other grass seedsacres	630					40
bushels	4,048 23					3,00
Millet seedacres_	17,968					
bushels	207, 086 425				!	,
Sugar-beet seedacres	5,000					
pounds_ farms reporting. Sunflower seedacres	3,000 1 99					
bushelsi	765					
All other (vegetable and flower) seedsacres	1,424	17				
pounds_ farms reporting_ acres_ acres_	339, 820 115	57,000 1	*********			
acresacres	29,952	224	4,386	101	45	
farms reportingfarms reportingfarms reportingfarms reporting	1,515 24,656	23 675	132 213	6 314	2 250	3:
FOREST PRODUCTS, 1929						
Forest products, cut on farms, for home use and for sale:	- 004	-	,			
Saw logs and veneer logsthousands of board feet	5,004 140				787 6	
Firewoodcords	54, 523 3, 849	236 45	64 2	366 27	2,741 199	
Fence postsnumber_	407, 828	910 12	50	27 882	8,162	9
Railroad ties	1,405 70,598	12	1	10 80	1,800	
Poles and piling farms reporting	102 50, 920		300	1	5 270	
NUBERDIES AND OPENHOUSE 1999 farms reporting.	222		1		3	
NURSERIES AND GREENHOUSES, 1929  Jurseries, greenhouses, hothouses, etc., reporting—	-					
Furseries, greenhouses, hothouses, etc., reporting— Receipts from sales of trees, plants, vincs, etc., in nurseries; flower and vegetable seeds; and bulbs.————————————————————————————————————	254	7		. 5		
manatuble and day and builting						

¹ Not including cowpeas.

² Not including soybeans or velvetbeans.

#### GARDENS, FOREST PRODUCTS, AND NURSERIES AND GREENHOUSES, 1929

in Tables V, VI, and VIII]

Bent	Boulder	Chaffee	Cheyenne	Clear Creek	Conejos	Costilla	Crowley	Custer	Delta	Denver	Dolores	Douglas	Eagle	Elbert
										2.482				
	ī	2			3	<u>-</u>								
	8	2 55			3 41 500 44	2 90								
		12 105			1, 212									
1 10	15 230	574 108 1,652			17, 998 343 8, 299	320 10, 501	ī	36 448	3 31			1	1 10	14 138
96	15 230 429 2, 423 16 270	1, 652 7 18, 639 9	72		8, 299 224 68, 786 175 662	94, 511 169	2 10 162	150	3 34		63	5 25 64	250 1	138 5 28 833
1, 625 185 12, 463	270 3 2, 282	64 684	2, 594 3 7, 212		662 35 6,583	677 54 4, 921	6, 953 94 33, 741		107 1 1, 927		1, 455 10, 346	1,873 190 19,044	30	46, 813 380 234, 307
	10 100		35 220											
 	1		145 382						3			1 15		
(*)			2			1 60	1 51		1 			1		
6			1 60			1	5							
145 53,500			2						1 250					
4			311 565						1			24 500		2,721 23,530 82
5, 066 48, 250	50 500		7 1, 118 10, 613				166 1,302					60 637		82
5,066 48,250 121 7,554 11,907	1 40 83		32 16, 968 18, 691				18 3,428 3,865 105	18 18	17 83 5	30 80 2	297 427 43	526 885 38		3, 973 4, 261 274
1	78 1 685		406			1 10	105	1	5 4 70	2	43	38		274 11 36
5 1 107 2, 250 6	1,685 10 223	238 5, 090	445 2, 560		120 2,780	1 98 2,069	20 50	66 660	R			10 200	9 407	l a
2, 250 6 5 150	4, 993 17 35	9 10	7		2, 780 11 51 326	2,008	1	5	169 5, 492 25 44 198			1 15 170	2	375 6, 269 12 28 56
1 1 100 5	35 534 10 44	114 7 21			9 241	126	30 2	6 1	5 13 2 3			170 1 27 1		3 125 5
	15 15	3		4	55 55									
366 1, 633 32 3, 405 10, 672 162	58 293 6		10 20 1		2, 810 26	21 52 2	21 97 4 407		65 238 10 58					175
10, 672 162	13 36 2	6 10 1	27 40 1				1, 156 28		336 9			15 7 2		175 525 7
 	10 1													
260 2	10 126 1		530 5,008 10				30 245 4		146 4					292 2,078 12
														2 20 1
10,000 1	6, 438 1						300 1		7, 500 3					
569 37 299	372 22 701	471 12 158	497 22 207	11	2, 628 80 572	565 30 221	1 12 3 289	235 17 135	3 119 13 1,158	33	104 11 105	147 5 180	173	247 11 554
											110		^-	300
23	15 1 852	438		87 2 429	500 46	576	191 13	117 7 1,541	2 1 516	5 1 5	788	1 1,684	25 6 1, 341	188 11 1, 104 155 9, 707 83 5, 620
23 3 215 4	852 70 11,596 10 265	438 44 782 7		429 22 1, 400	1,021 2	2, 250 3	13 62 2	130 3, 402 36 200	516 81 4,330 18	200 1	788 60 2, 760 14	1, 684 124 10, 578 59 24 2	1, 341 91 2, 261 13	9, 707 83
	265 2 490		100	100 1 50 2	660 2			10, 791	500		500	24 2 250 2	1, 488	270
	490	800 2		2	2			34	2		1	2	8	5
	5	1					3	1	5	19		1		
	4	2			1	4	3	<u> </u>	6	78		<u> </u>		<u> </u>

Not including corn, annual legumes, sweetclover, or alfalfa.

⁵ Not including white potatoes or sweet potatoes and yams.

COUNTY TABLE VII .- SPECIFIED CROPS, SWEETCLOVER FOR PASTURE, FARM

[Additional crops are shown

(See definitions in Introduction)	THE STATE	Adams	Alamosa	Arapahoe	Archuleta	Baca
Annual legumes: CROPS, 1929						
Peanuts, for all purposesgrown aloneacres	3					
grown and the same series bushels.  Soybeans, for all purposes farms reporting.	33					
Soybeans, for an purposes	64 560		1 12	3 21		
grown with other crops_acres_	23 2,498	17				
Cowpeas, for all purposesfarms reporting	73	1				
grown alone_acres grown with other crops_acres	1,432 51					
bushels	19, 165					
grown alone_acres	1,668 49,119	12	107 2, 657	3	6	
grown with other crops_acres_bushels_	1, 327 233, 777	300	146		130	
Navy, pinto, kidney, Lima, and other ripe field beans 2farms reporting_	9,840	372	· 3	246	23	_
grown alone_acres grown with other crops_acres	366, 451 9, 133	18,755 867	24	15, 899 673	-50 1	6,
Other field crops: bushels	2, 166, 033	110,790	242	100, 951	l .	34,
Buckwheat threshedacres bushels	128 1,436					
Flax threshedscres	10 677					
bushelsi	4, 103	2 300				
Sweetpotatoes and yamsacres	20 41	3		(i) 20		
bushels	4,316			20		(*)
Sweet sorghum, or sorgo, harvested for sirup	93 9			1		
gallons	595 6			******		
Broomcornacres_	64 948	34				52.
pounds farms reporting	18, 399, 153 964	1				
Emmer and spelt threshedacres	9,695 95,623	175		60		
Sorghums harvested for grainacresacresacresacres	287	4		3		
hushels1	35, 930 388, 113	22 155				12, 164,
Sorghums cut for silage, hay, or fodderacres	1,163 243,849	2				28,
tonsi	270, 856	5,880		4,335	4 7	32,
Pop cornacres_	10,077 622	278 10		158	2	- 1
hyshole	8, 715	30		22		
Mixed grains not separated in harvestingacresacres	131 12, 256	160	511	2 401	116	
bushelsl	220, 561	4,300	9, 536	5, 842	1,719	. 4
Root crops for forage	598 298	9 5	22 3	21 2	10	
tons	2,682	26	40	20		
Crops grazed or hogged off 4. farms reporting.	3, 845		746	4		4
All other cropsacres	163 189		27	1 .		
Grass seeds;	6,610	31	720	10		
All other cropsacresaresacres	29,007	155	3,423	35		
Alfalfa seed farms reporting acres bushels farms reporting acres.  Timothy seed acres	512 17, 427	3 129	41 10	35	16	••••••• 4
bushels	50, 492 968	459	50	47	50	1, 5
Timothy seedacres	43			0		
DUSINES	119   9					
Other grass seedsaeres_	630 4,048					4
busheis  Other seeds: farms reporting  Millet seed	17, 968					3,0
	17, 968 207, 086			25 400		
Sugar-beet seedacres	425			400 2		
Dounds	5,000					
pounds	99					
bushels	765					
All other (vegetable and flower) seeds	1,424	17				
pounds_ farms reporting_ weetclover for pastureacres	339, 820 f	57,000				
weetclover for pastureacres	29, 952	224	4,386	101	45	
arm garden vegetables grown for home use only 3farms reporting	1,515 24,656	23 675	132 213	6 314	250	. 3
FOREST PRODUCTS, 1929		= <del></del> /:				
orest products, cut on farms, for home use and for sale:			-		_	
Saw logs and veneer logsthousands of board feet	5,004 140				787	
Firewoodcords_	54, 523	236 45	64	366	2,741	
Ponga rageto	54, 523 3, 849 407, 828	910	50	27 882	199 8, 162	g
Railroad ties farms reporting farms reporting farms reporting.	1,405 70,598	12	1	10 80	1,800	-
Poles and piling farms reporting number	102   -			1	5 -	
roies and pring	50, 920 222		300		270	
NURSERIES AND GREENHOUSES, 1929	<del></del>					
urseries, greenhouses, hothouses, etc., reporting— Receipts from sales of trees, plants, vines, etc., in nurseries; flower and vegetable seeds; and bulbs.  Receipts from sales of flowers, plants, and vegetables grown under farms reporting also and flowers grown in the ones.						
vegetable seeds; and bulbs farms reporting	254	7 .		5 -		
Receipts from sales of flowers, plants, and vegetables grown under glass, and flowers grown in the open	302	20	1	24		

¹ Not including cowpeas.

² Not including soybeans or velvetbeans.

³ Less than 1 acre.

GARDENS, FOREST PRODUCTS, AND NURSERIES AND GREENHOUSES, 1929

in Tables V, VI, and VIII]

Bent	Boulder	Chaffee	Cheyenne ———	Clear Creek	Conejos	Costilla	Crowley	Custer	Delta	Denver	Dolores	Douglas	Eagle	Elbert
					<b></b>									ja es
	8	2 2			3 41	2								
		55			500	90								
		12 105			$\substack{\frac{44}{1,212}}$									
		574			17.998									
10	15 230 429 2, 423 16 270	108 1,652			17, 998 343 8, 299 224 68, 786 175 662 35 6, 583	320 10, 501	1	36 448	3 31			1	1 10	14 138
	429	7			224	1 89	10	150	3			5 25	250	I 5
96	2, 423 16	18, 639 9	72		175	94, 511 169 677	162	100	34		63	64	1 4	28 833 46, 813
1, 625 185 12, 463	270 °	64	2, 594 3		662 35	54 4, 921	162 6, 953 94		107 1		1, 455	1, 873 190	30	380
12, 463	2, 282	684	7, 212		6, 583	4, 921	33, 741		1, 927		10, 346	19, 044	30	234, 307
	10 100		35 220											
	1		1 145						3"			1		
			382						6			15 1		[
(1)						60 1	. 1 51							
6						1	5							
			60											
145			. 2						1					
53, 500									250 1					
			311									24 500		2,721 23,530 82
			565									1		82
5, 066 48, 250 121 7, 554 11, 907 192	50 500		1,118				166 1,302					60 637		
121	1 40		10, 613 32 16, 968 18, 691 406				18 3, 428 3, 865 105	18	17	30	297	526		3.973
11, 907	83		18, 691				3, 865	18 18 1	17 83 5	30 80 2	297 427 43	526 885 38		3,973 4,261 274
	7		. 406			1	105	1	4		10	30		
1 5	78 1,685					. 10			70					11 36 6
1 107	10 223 4,993 17	238	445		120	. 98	20	66 660	169			10	9	375 6, 269 12 26 56 3
107 2, 250 6	4,993	238 5,090 9	445 2, 560 7		120 2,780 11	98 2,069 11	20 50 1	660 5	5, 492 25 44			200 1	407 2	6, 269
5	35	10 114			51 326				198			15 170		26 56
150 100 5	35 534 10 44	7			9				5 13			1 27		3 125
100	4	21			241 6 55	126 8	30 2	6 1	2			i		5
	15			4	li .				. 3					
366	58 293		10 20		681 2,810 26	21 52 2	21 97		65 238					
366 1,633 32 3,405 10,672 162	6		27		26	2	407		10 58			15		175
3, 405 10, 672	6 13 36 2 2 10	6 10	40				1,156		336			7 2		175 525
162	2 2	1	1				28					2		
	10													
•••••														900
260 2	10 126		530 5,008 10				30 245		146					292 2,078 12
2	i		10				4		4					12
							-		.					
							-							2 20 1
														. 1
55 10 000	5 6, 438		-				300		7, 500					
55 10,000 1 569 37 299	1		405		5 890	FAK	300 1 12 3 289	725	.) 3		104	147		247
37	372 22 701	471 12 158	497 22 207		2, 628 80 572	565 30 221	3	235 17 135	13 1, 158	33	104 11 105	180	173	247 11 554
299	701	158	207	11	5/2		. 209	100	1,100	- 50		150		
		1	1 2		1		1							
	15 1			. 87 2				117	2	5 1		6	25 6 1,341 91 2,261 13	188
23 3	852	438 44		429	500	576	191 13 62 2	1 541	516	5	788 60 2,760 14	1, 684 124 10, 578 59 24	1, 341	1,104
$215 \\ 4$	852 70 11, 596 10 265 2	782		429 22 1,400 7	500 46 1,021 2	576 14 2, 250 3	62	130 3,402 36 200	4, 330	200	2, 760	10, 578	2, 261	9, 707
4	10 265	7	100	7 100	2	3	. 2	. 200	18	1	14	24		5, 620
	2	800	. 1	1 1	880	-		_1	l		500	250 250	1,488	188 11 1, 104 155 9, 707 83 5, 620 3 270
	490 2	2		50 2	660 2			10,791 34	500 2		i	2	8	5
	_	-					_ 3	1	5	19		1		
	5	1	1		.1			, 1	, a					-,

Not including corn, annual legumes, sweetclover, or alfalfa.

⁵ Not including white potatoes or sweetpotatoes and yams.

#### COUNTY TABLE VII.—SPECIFIED CROPS, SWEETCLOVER FOR PASTURE, FARM

[Additional crops are shown

(See definitions in Introduction)	El Paso	Fremont	Garfield	Gilpin	Grand	Gunnis
CROPS, 1929						
Annual legumes: Peanuts, for all purposes						
grown alone-lactes				~~~~~~~		
Soybeaus, for all nurposes farms reporting		.!	!			1
grown alone_acres grown with other crops_acres		.				
bushels Cowpeas, for all purposes	1	į.	i	i .	I	l .
Cowpeas, for all purposes grown alone_acres						
grown with other crops_acres						
Canada, marrowfat, Scotch, and other ripe field peas !farms reporting	10	7	. 3	6		
grown aloneacres grown with other cropsacres	22	75	33	102		
bushels	5	500	525	900		
Navy, pinto, kidney, Lima, and other ripe field beans 3farms reporting grown alone_acres	55, 227		41 153			
grown with other crops_acres bushels	391	17	2	 		
Other field crops:  Buckwheat threshedacres						
bushels			4			
Flax threshedacres		·	. 1			
hushels			i		!	1 :
Sweet notating and years						
bushels						
bushels farms reporting Sweet sorghum, or sorgo, harvested for sirup		4				
gallons		240				
Broomeorn	-	1				
pounds					1	
Emmer and spelt threshedacres	72					
bushels	384	50				
Sorghums harvested for grainacres	3 2					
bushels	\ 20	150				
Sorghums cut for silage, hay, or fodderacres	4, 934	91				
tons	4,063	153	69			
Pop cornacres	1	12	_			
bushels	} 22	130	22			
Mixed grains not separated in harvestingacres.	2 192	8 26	2 247			
bushels	1,417	675	6, 346	5 75	200	. :
Root crops for forageacres. tons.	6	5	25 4	1		
tons			63		25	
Crops grazed or hogged off 5 cores	1		112			
farms reporting.	j 1	1 .				
All other cropsacres			23			
Clover seeds (all kinds)acres.	35	25				
Dusneis	_ 1 10					
Alfalfa seedagres.	2	38	788			1
bushels.	2	44 5	1, 386			
Timothy seedarrs.						
farms reporting					1	
Other grass seedsacres						
Other seeds: farms reporting Millet seedacres.				~	1	
Millet seed	93				1	
Sugar-beet seed						
pounds						 !
Sunflower seed farms reporting.						
bushels	_ 720	5				
All other (vegetable and flower) seeds farms reporting.		1				
poinds	-	49, 382				
farms reporting.	73	30	91			
forms reporting	I . R	2	. 13			
Farm garden vegetables grown for home use only 6	- 592	655	559	4	99	
FOREST PRODUCTS, 1929						
Forest products, cut on farms, for home use and for sale:  Saw logs and veneer logsthousands of board feet.	_ 80	115			151	
farms reporting. Firewoodcords.		2, 330	1, 430	100	398	
		128	46	136 16	27	
Fence postsnumber	- 6, 865	16, 447 28	6, 898 35	625 6	3, 070 11	15,
Railroad tiesnumber_	8, 520	1,540			2,800	2,
Poles and pilingnumber		3	186		2,350	
NURSERIES AND GREENHOUSES, 1929 farms reporting.	2, 500		4		2,000	
Vurseries, greenhouses, hothouses, etc., reporting-						
Nurseries, greenhouses, hothouses, etc., reporting— Receipts from sales of trees, plants, vines, etc., in nurseries; flower and vegetable seeds; and bulbs———————————————————————————————————						1
vegetable seeds; and builds reporting.	- 6	33	8			
Receipts from sales of flowers, plants, and vegetables grown under gioce		26				

¹ See footnote, 1, p. 250.

² Not including cowpeas.

³ Not including soybeans or velvetbeans.

#### GARDENS, FOREST PRODUCTS, AND NURSERIES AND GREENHOUSES, 1929-Continued

in Tables V, VI, and VIII]

Hinsdale	Huerfano	Jackson	Jefferson	Kiowa	Kit Carson	Lake	La Plata!	Larimer	Las Animas	Lincoln	Logan	Mesa	Mineral	Moffat
	2 5		1 1		1 5 3 16		2 11 30	1 8 10	18 163 12 765	6 73 3	35 100		1 5	
												1 14		
	40 154 30 1, 317			1 1 1	10		12 · 24 3 259	26 429 5, 144 51	63 98 18 352				1 5 50	10
	1, 317 260 2, 464 64 15, 751		8 62 1 483	3 32 350 3 1,002	3, 584 3, 584 370 11, 161		12 24 3 259 92 660 25 7, 273	51 620 30 5, 109	63 98 18 352 627 20, 219 206 155, 859	623 36, 948 616 134, 475	236 6, 933 155 41, 981	461 5, 752 25 129, 130		9 18 1 194
					111 470							1 5		2 4
				(*) 10 1	3			(*) 30 2			( ¹ ) 10 1	20 2, 216 22		
				650	8				1,066 290,139 22	26 14, 600 2				
	40		6 42 2	2, 595 25, 791	2, 400 1 125 360 3 769		47 1, 185 4 16			14, 000 2 403 1, 569 10 986	202 1, 780 8 249	6		5 40 1
	125 1 312 197 20		31 37 4	18, 733 16, 958 393	5, 783 37 21, 504 19, 017 894		245 3 75 124 7	126 291 12	1, 299 16, 927 73 9, 746 10, 246 393	403 1, 569 10 986 5, 062 26 16, 845 13, 668 631	249 1, 873 22 9, 247 11, 936 580	103 5 233 628 35		104 82 9
	41 520 4	12 400	8 185 6 49 1, 108 9 2 36	1 12 3 50 1, 295	188 509 16 284 2, 023		1 8 1 236 5, 680 26	3 85 3 495 9, 460	60 1, 659 7	1 2 1 207 1, 335	7 77 3 672 12, 974 19	909 16 187 6, 325		143 2,953 10 2
	1 4 1 5		2 36 5 5 3				2 1	17 102 4 49 6	72 3	56 1	20 2	5 37 4 63 11		2 5 1 45 4
	193 361		0 12 2	68 299	3 8		220 1, 158 15 308 535	7 88 581 8 78 89	1, 141 2, 667	18 20 1 58 60	223 925 8 164 617	33 145 11 1, 214 3, 262 65		543 1, 411 39
	12		2	4	1 6 45 1		31	9	31	5	10	65		39
				350 2, 530 8	10 45 1 852 7,408			9 180 2	178 488 10	35 450 1 374 3, 585 8	11 127 2 2,570 27,984 57	6 113 2		
										2 20				
16	120 8 241	59	59 9 823	60 6, 300 1 422 14 51	424 19 442	8	1, 389 86 756	362 25 708	46 4 512	287 40 341	982 63 905	1 200 1 1,076 101 1,352	65 4 21	149 12 414
	9		381 12				1, 067	296	181 7			13 2		
229 17 485 7 250	2, 539 182 2, 275 13 725	37 4 2,020 7	3, 107 194 30, 075 45	1, 400	2 1 25 1	42 4 200 1	3,091 285 28,087 100 1,228	2, 195 128 7, 413 44 800 1	2, 976 210 82, 093 93 13, 308	20 1 550 2 1,108	1 464 6 160	2, 105 158 9, 874 38	25 1	643 56 14, 305 42
500 1	475 5	3, 850 5	10, 175 16 2, 335 11	ಕ 	10 1		1,800 16	3, 562 19	390 2			200 2	65 1	560 5

Less than 1 acre.

⁵ Not including corn, annual legumes, sweetclover, or alfalfa.

⁶ Not including white potatoes or sweetpotatoes and yams.

COUNTY TABLE VII .- SPECIFIED CROPS, SWEETCLOVER FOR PASTURE, FARM [Additional crops are shown

(See definitions in Introduction) Montrose Ourav Park CROPS, 1929 Annual legumes: CROPS, 1929
Peanuts, for all purposes..... grown alone_acres_bushels_ 1 2 3 4 5 6 7 8 9 10 11 12 13 14 15 6 17 18 19 farms reporting_ grown alone_acres_ grown with other crops_acres_ bushels_ Soybeans, for all purposes. farms reporting...grown alone.acres...grown with other crops.acres...bushels... 5 51 farms reporting grown alone acres grown with other crops acres bushels. Canada, marrowfat, Scotch, and other ripe field peas 1 ..... 1, 235 16 210 farms reporting grown alone acres grown with other crops acres bushels. Navy, pinto, kidney, Lima, and other ripe field beans !..... 179 460 16, 798 580 2, 956 462 41, 257 20 95 36, 716 11.862 90, 759 Other field crops: Buckwheat threshed..... 20 21 22 23 24 25 26 27 28 29 30 31 ___acres_ bushels_ farms reporting. farms reporting. Sweetpotatoes and yams..... bushels farms reporting. Sweet sorghum, or sorgo, harvested for sirup..... _acres_ gallons 1,500 __acres. 32 33 34 35 36 37 38 39 40 41 42 43 nounds farms reporting. Emmer and spelt threshed bushels... 5, 750 17 95 1, 137 12 6, 004 6, 971 294 farms reporting 2 30 bushels 11 95 2 381 667 60 Sorghums harvested for grain. 5, 201 40 1, 793 farms reporting... Sorghums cut for silage, hay, or fodder..... farms reporting. 3 40 5 148 ___acres. bushels. 44 45 46 47 48 49 50 51 52 53 145 2 150 5, 570 26 201 20 210 farms reporting. bushels. Mixed grains not separated in harvesting..... 3, 651 250 farms reporting. Root crops for forage..... 10 10 farms reporting Crops grazed or hogged off 4 86 farms reporting.. 3 55 .____acres Grass seeds: Clover seeds (all kinds) bushels_ 2, 541 10, 179 234 3, 412 12, 515 213 143 572 56 57 58 59 60 61 62 63 64 65 66 67 3, 262 352 411 9 4 farms reporting. farms reporting. bushels farms reporting... Other seeds: Millet seed. 68 69 70 71 72 73 74 75 76 77 78 78 80 81 bushels farms reporting... Sugar-beet seed __acres nounds farms reporting ____acres_ bushels_ farms reporting. All other (vegetable and flower) seeds..... pounds... 37, 166 34 171 22 7, 452 -----------farms reporting...  $\frac{6}{347}$ 791 590 Sweetclover for pasture..... 41 50 82 Farm garden vegetables grown for home use only 5..... farms reporting 624 124 FOREST PRODUCTS, 1929 Forest products, cut on farms, for home use and for sale: Saw logs and veneer logs..... 83 84 85 86 87 88 89 90 _thousands of board feet_ 364 151 farms reporting cords farms reporting 8 1,587 36 6 490 1, 293 72 7, 725 32 4, 604 153 17, 430 76 143 4, 005 4, 005 4, 300 4, 300 3 470 5 31 3, 680 100 Fence posts number farms reporting 6 2, 200 2 588 200 farms reporting. 1,050 Poles and piling.... 1,825 farms reporting NURSERIES AND GREENHOUSES, 1929 Nurseries, greenhouses, hothouses, etc., reporting—
Receipts from sales of trees, plants, vines, etc., in nurseries; flower and vegetable seeds; and bulbs.
Receipts from sales of flowers, plants, and vegetables grown under glass, 93 farms reporting. farms reporting. and flowers grown in the open.....

94

¹ See footnote, 1, p. 252.

² Not including cowpeas

³ Not including soybeans or velvetbeans.

# GARDENS, FOREST PRODUCTS, AND NURSERIES AND GREENHOUSES, 1929—Continued in Tables V, VI, and VIII]

Phillips	Pitkin	Prowers	Pueblo	Rio Blanco	Rio Grande	Routt	Saguache	San Juan	San Miguel	Sedgwich	Summit	Teller	Wash- ington	Weld	Yuma
		-							 						
							1			5				5	
		-					11							90	
		-								- 3				550 10 100	
														593 6	
4 50		16 30			354 17,960	81	5,045		1 3			2 10	18 200	37	12 220 1 202 214 5, 513 771 26, 198
27		10 37	333		265 19, 304 15		80 8,303 2		13 12	8		180	160 447	20 520 1, 722	202 214
968 61		365	333 22, 398 306 109, 833		15 268 4 36		9		62 2	120			14, 670 360	520 1, 722 60, 314 1, 978 433, 300	5, 513 771
3, 743		2, 890	109, 833		36	20	110		280	718			53, 535 20 100	34	26, 198
20 1 25						600							100 1 5 10	332 2 66	
200 1													10	300	80 60 1 2 201 3
		301	1 50											3 3 377	2 201
		. 11	1											7	1
		9, 552													70 2
		2, 739, 910 211													
46 160					40 1, 400					42 660			510 2, 209 13 160 894 13 17, 901 19, 214 872	4, 238 50, 764	185 1, 918
3 106 955		7, 790 83, 096 191	221 1, 365		1					5 15 100			13 160 804	111 173	
10 6, 489 8, 121		191 15, 640	2, 904						03	1,001			13 17, 901	111 173 1, 345 14 10, 556 15, 920 622	1, 397 11, 249 100 29, 347 34, 375 1, 393
436		15, 640 17, 400 441	3, 197 169						98 15	1,497 78			19, 214 872	15, 920 622	34, 375 1, 393
11 - 38 3		45 448	16 587							40 140			26 465	2, 198 8	26 494
183 1, 806	59 2 180	316 5 148	5 100 <b>4,</b> 680	90 2, 640	802 18, 929	371 6, 576	665			316 4,075	25 300		236 1,651 7	1,881	5 600 5, 859 22
4	2, 169 2	13	10	2,000	32 1	11	13, 692 21 2		1	6 2	1		7	1,881 28,993 61 9	22
		316 5, 148 13 4 80 1 345 8	71 8		10 50 1	11 9 108 4 25	25 2		6 2	80				153	
		345	50 4		164 6	25 2	524 15					55 1		100 5	6 1
		90	2		12		4 15			10			**********	6	20
		47	1,744 18		98 281 4		58			45 153 5			20 70 2	209 883	3 6
		26 47 3 1, 675 4, 982 102 12	317 1,744 18 802 1,480 28	460 1, 458 32	4 1 2 1	215 418 10				131 479			119 324	209 883 14 72 200	162 365 9
		102 12 30	28	32		10				9			7	3	9
		1 20				1							55		95
		90 1				35 1							190		25 75 2
1, 048 17, 825		40 400	6 180							61 590			3, 721 44, 033	1,914 20,265	4, 884 63, 403
25		1	1							2		.,	75	52	94
			158, 082												
165 13	35 3	752 50	36 420 19	76 7	3, 713 110	301 11	1, 661 54		18 1	415 27		17 1	137 15	3, 474 202	324 15
337	76	361	518	243	480	614	192		164	220	32	78	651	2, 223	732
	7 2		379   11	13	707	15	245		37		7	132			
	414 32 2,660	50 1 65	1, 760 143 12, 145	1, 207 86 11, 234 50	794 50 262	1, 460 125 37, 330	278 - 21 - 4, 355 -		1, 244 75 6, 795		187 16 725	1, 955 138 8, 118	32 3 62 3	597 109	3 1 959
	22 30	2	53	50	5	162 470	8, 690		31		665 2	940	8	1, 429 25 100	258 3
	1, 220 8		108	724 4	350	2, 594 12	680		1, 140		500	3, 705		Î	
	8		4			12	4 -		4		1	13			
		3	40	1	2	1				1 -	1000		2	.	
			7	1	1	3	1 _			1			Z	4	2

⁴ Not including corn, annual legumes, sweetclover, or alfalfa.

County Table VIII.—LAND IN ORCHARD FRUITS, VINEYARDS, AND PLANTED NUT TREES, WITH NUMBER

[Additional crops are shown

	(See definitions in Introduction)	THE STATE	Adams	Alamosa	Arapahoe	Archuleta	Baca
Lan Fru	id in orchard fruits, vineyards, and planted nut trees (nurseries excluded)acres it treesfarms reporting	32, 498 12, 475	234 293	2 12	138 239	53 21	83 260
Ap	ORCHARD FRUITS AND GRAPES  farms reporting  trees not of bearing age  trees of bearing age	9, 607 97, 053 993, 186	238 2, 447	12 54	196 771	19 914	102 474
•	bushels harvested fleotsfarms reporting trees not of bearing age	2, 251, 330 1, 217 10, 974		82 89			400 82 30 68
i	trees of bearing age bushels harvested erries	15, 015 22, 176 7, 141 230, 218			131 901	7	416 20 157 1,046
	trees of bearing age bushels harvested iches	286, 111 182, 606	1,466	2	1,840 922 10	21 18 2	1, 153 69 180
	trees not of bearing age trees of bearing age bushels harvested farms reporting trees not of bearing age	454, 101 953, 175			89 51 7	11	936 1,753 390
	trees of bearing age bushels harvested	2, 334 47, 809 155, 300 527, 900 5, 024	19 37 17		109 148 45	62 26 58	45 167 90 19
3	ms and prunesfarms reporting trees not of bearing age trees of bearing age bushels harvested_	17, 923 60, 148 26, 890	1, 270 471		423 789 655	11 27 52 12	550 720 101
	incesfarms reporting trees not of bearing age trees of bearing age bushels harvested	9 26 25 4					
	per orchard fruits	34 92 662	il i		28		1 20 68
	pounds harvested_	2, 025 37, 434 168, 307 963, 202	466		141 260 985	12 3	594 556 1,360
' !	lnuts, English or Persianfarms reporting trees not of bearing age trees of bearing age	4 191 202 155					141
Oth	pounds harvested  farms reporting  trees not of bearing age  SMALL FRUITS	1 12					
1	ckberries and dewberriesfarms reporting_ acres quarts	195 112 78, 951	3 2 800				
	rantsfarms reporting_ acres quarts seberriesfarms reporting_	361 85 54, 648 240	6 1 943	3 1 930	14 1 810		4 1 132 6
	acres quarts anberriesfarms reporting_	146, 390 1	600		( [‡] ) 50		(2)
Ras	acres quarts pberriesfarms reporting_ acres	(*) 150 1, 899 973	36 25	(2) 2	37 32		
Stra	quarts wberriesfarms reporting_ acres quarts_!	982, 546 1, 588 658 900, 765	18, 983 39 22 14, 145	7 160 7 1 915	38, 440 34 9 9, 907	(²) 100	10 1 323
Othe	or small fruitsfarms reporting acres quarts	36 9 <b>7,</b> 600	(1) 2 (1) 128		••••••		

¹ Yard trees.

¹ Less than 1 acre

OF FRUIT AND NUT TREES, AND GRAPEVINES, 1930, WITH PRODUCTION, 1929; AND SMALL FRUITS, 1929 in Tables V, VI, and VII]

Bent	Boulder	Chaffee	Cheyenne	Clear Creek	Conejos	Costilla	Crowley	Custer	Delta	Denver	Dolores	Douglas	Eagle	Elbert	
103 147	513 729	146 125	49 78	(¹) 1	3 27	16 66	302 128	9 17	8, 926 915	15 14	3 51	59 94	12 29	63 78	1 2
113 206 1,586 754	705 4,684 21,150 58,711	125 751 10, 067 5, 841	27 201 175 31	1 4 6 2	24 46 133 188	65 134 934 1, 434	106 2, 565 8, 829 6, 706	17 18 616 483	827 34, 941 423, 932 1, 189, 442 328	10 200 255 310	25 105 105 14 12	90 102 3, 094 1, 183	27 126 479 620	50 154 408 252	3 4 5 6
12 22 16			17 6				26 43 29		323 6, 702 7, 369 6, 167		115 14 5		2 9 6		7 8 9 10
.97 206 737 322	350 1, 042 3, 566 2, 217	43 46 123 51	52 262 224 55	1	5 3 17 5	16 1 45 21	88 334 1, 606 1, 238	29 16	503 8, 729 10, 418 15, 014	8 7 142 103	25 223 14 7	23 87 63 13	17 93 84 25	51 136 940 595	11 12 13 14
79 88 675 514	19 43 34 23	1	22 115 119 28				31 26 138 184	1 10 5	631 74, 853 148, 089 78, 373	1	28 179 45 39	1 2	2 1 1 1	7 10 17 3	15 16 17 18
29 15 84 22	23 13 25 30	14 8 23 13	7 13 22 2			23 29 51 91	11 4 30 3	2 14	313 2, 688 9, 375 18, 327		10 18 4	2 4 6	3 6 5 5	9 30 38 3	19 20 21 22
88 217 1,000 798	235 288 1, 262 775	24 31 60 38	43 613 319 67	1 2	2 2 2 1	28 33 59 35	40 120 251 160	34 3	343 1,090 4,225 2,116	4 7 11 10	22 118 28 6	16 248 144 17	5 2 47 27	36 219 247 51	28 24 25 26 27
															27 28 29 30 31 32 33
	3		1 25 25						15 33 487	1 3					
21 257 830 1,895	137 684 6, 324 36, 013		16 73 53 30				1, 483 12, 235 91, 925		276 2, 578 19, 728 154, 580	35 104 200	9 92 6 75	3 21		5 30 6	34 35 36 37
	1 200 75														38 39 40 41 42 43
	27 6 5, 320								16 6 4,756				1 300		44 45 46
4	25 3 3, 256 9	5 1 232			9 1 415	(²) 1 50	13 14	2 1 270	18 2 1,675	(*) 120		8 2 576	(²) ³ 65	( ² ) 4 60 7	47 48 49 50
283	1 474 1						20, 233	(²) 80	( ³ ) 145				(²) 175	(9). 73	
	(2) 150 135 50	14			4				153	5 2		5 1	4	2 1	53 54 55 56 57 58
4 1 254	71, 135 120 34 45, 173	2, 768 18 3 954	(¹) 2 106		435 3 ( ³ ) 104	3 1 110	6 3 1, 925	3 1 184	49, 683 68 19 43, 358	2, 120 2 1 1, 100	3 1 322	1,010 8 2 1,012	510 5 2 1, 761	252 4 1 440	59 60 61
	3 1 750	(³) 1 174	(²) 1 50												62 63 64

COUNTY TABLE VIII.—LAND IN ORCHARD FRUITS, VINEYARDS, AND PLANTED NUT TREES, WITH NUMBER

[Additional crops are shown

	(See definitions in Introdu	action)	El Paso	Fremont	Garfield	Gilpin	Grand	Gunnis
Land in orchard fruits, Fruit trees	vineyards, and planted nut trees (	nurseries excluded)acresfarms reporting	67 95	2, 947 752	898 398			
	ORCHARD FRUITS AND	GRAPES						
Apples		farms reporting trees not of bearing age.	. 61	721	382			
		trees not of bearing age trees of bearing age	275 1, 408	5, 179 115, 003	4, 601 37, 439			3
		bushels harvested.		124, 991	54, 450			4
Apricots		trees not of bearing age.	. 1	1	147			
		trees not of bearing age trees of bearing age	. 12	2	334 1, 239			
		bushels harvested.			1, 409			
Cherries		farms reporting trees not of bearing age.	. 61	582	246			
		trees not of bearing age trees of bearing age	207 1, 495	28, 951 36, 638	569 3, 193			
		bushels harvested	240	47, 260	3, 866			
Peaches		farms reporting trees not of bearing age	. 5	44	181			<i>-</i>
		trees not of bearing age trees of bearing age	16 35	103 176	2, 342 5, 212			
	•	bushels harvested	35 7	118	2, 206			
Pears		farms reporting	9	257	120			
		trees of bearing age	. 15	218 1, 351	95 587			l
		bushels harvested		2, 045	778			
Plums and prunes		bushels harvested	34	203	225			
		trees not of bearing age	. 400	302 2, 079	2, 322			
	•	bushels harvested	148	428	l.			i
Quinces	~~~~~	farms reporting- trees not of bearing age- trees of bearing age- bushels barvested-			1			
		trees not of bearing age trees of bearing age			3			
Other orchard fruits		farms reporting						
	· · · · · · · · · · · · · · · · · · ·	farms reporting_ trees not of bearing age_ trees of bearing age_						
Granes	$(x_i, x_i) = (x_i, x_i) + (x_$	trees of bearing age farms reporting_ vines not of bearing age	5	224				
	,	vines not of bearing age vines of bearing age	33 150	1,570	838			
		pounds harvested	100	16, 076 56, 610	95, 794			
	NUTS							
Walnuts, English or P	ersian	farms reporting						
	and the second s	trees not of bearing age_ trees of bearing age_ pounds barvested_						
Other nuts		farms reporting						
		trees not of bearing age						
Di-1-1	SMALL FRUITS	farms reporting						
Blackberries and dewb	erries	acres	(2)	6 1	27			
The state of the s		quarts	(²) 200	814	17, 682			
Currants		farms reporting	3	39	7			
	The state of the state of	acres quarts	2, 120	12 11, 149	428			
Gooseberries		farms reporting	3	10				
		acres quarts	(1)	2,758				
T			100	2,100				
Loganberries		farms reporting acres						
		quarts						
Raspberries		farms reporting_		220	115			
		acres quarts		82 42, 422	98, 037			
Strawberries		farms reporting	8	80	60		1	٠,
		acres	2	18	19		(²)	(2)
		quarts	602	27, 371	23, 939		50	
	The second secon	farms reporting	1	2	1 !			
Other small fruits		acres	(2)	ī	(²) ⁻			

¹ See footnote, 1, p. 250.

¹ Less than 1 acre.

OF FRUIT AND NUT TREES, AND GRAPEVINES, 1930, WITH PRODUCTION, 1929; AND SMALL FRUITS, 1929—Con. in Tables V, VI, and VII]

		1		<u> </u>	<u> </u>			<u> </u>			<del></del>		1	]	ī
Hue	rfano	Jackson	Jefferson	Kiowa	Kit Carson	Lake	La Plata¹	Larimer	Las Animas	Lincoln	Logan	Mesa	Mineral	Moffat	
	84 156		1, 363 853	10 29	118 181		588 350	3, 594 897	39 179	19 135	84 254	7, 984 1, 254		24 48	$\frac{1}{2}$
1	156 336 4, 485 0, 672		746 5,133 31,294 28,899	11 76 132 50	68 256 327 57		332 2,821 16,689 31,618	760 7,856 53,012 170,081	152 690 2, 034 3, 474	57 200 370 198	161 816 1,134 1,059	633 3, 147 108, 950 284, 250		44 311 269 524	3 4 5 6
			2 2 2 1	20	13 28 34 12		31 166 200 21	1 8 1	10 10	7 54 36 5	2 10 12	295 3, 016 3, 725 10, 597		8 8 74 60	7 8 9 10
	21 22 191 114		577 13,814 42,577 12,349	16 8 141 77	149 645 891 253		159 353 1, 446 1, 202	636 146, 994 145, 957 76, 689	49 113 1, 281 128	100 305 693 234	193 795 1,512 395	358 5, 538 3, 763 3, 438		25 103 38 19	11 12 13 14
	3 1 14 6		10 20 154 60	18 49 110 21	50 205 177 36		80 579 268 247	7 4 9 4	36 196 88 47	20 148 225 47	24 114 134 88	720 241, 401 285, 754 862, 316		6 68 5 15	15 16 17 18
	12 13 31 57		37 161 105 23	5 8 15 3	23 67 35 3		169 101 1, 446 1, 905	21 21 72 1 <b>4</b> 3	12 11 41 12	7 7 12 3	22 51 60 23	588 41,977 139,114 501,167		1, 014 8 15	19 20 21 22
	15 16 86 56		351 1,804 6,667 1,744	19 16 172 25	107 968 1,086 72		188 241 1, 468 800	217 466 3, 535 1, 844	50 181 619 118	67 235 488 75	183 807 2,472 1,186	339 1, 883 3, 356 2, 865		33 115 184 46	23 24 25 26
							2					2 25 1			27 28 29 30
										2 5	1 12	2 51		1 6	31 32 33
	1 18		112 7, 539 12, 484 32, 693	9 81 191 200	17 125 125 20		23 172 271 1, 699	31 104 1, 526 2, 005	16 102 36 46	18 121 73 150	23 273 129 980	291 4, 375 38, 375 267, 728		8 43 54 500	34 35 36 37
												1 50 2			38 39 40
							1 12	*********				80			41 42 43
			78 46					4 1 792				19 12 7 608		(1) 104	
			33, 991 53 38 18, 152				26 3 2,476	12 3 2,489			(2) 2 50	7, 698 15 2 1, 114		16 1 718	47 48 49
. (	² ) 60		16 4 5, 171	2 1 205			18 2 1, 407	28 27 84, 193		6 1 153	7 1 335	7 2 806		15 1 2, 255	50 51 52
			412				58	172			5	184		17	53 54 55 56
			395 381, 801 338 326	1	9		12 8, 251 68	172 97 126, 354 74 21	5 3	4	(2) 105 20	43, 713 160		17 2 1,432	
			473, 482 16	(²) 100	376		16 18, 170	21 25, 743	522	( ⁴ ) 105	2, 046	160 53 100, 426		17 2 1,887	
			4, 448											(1) 60	64

COUNTY TABLE VIII.—LAND IN ORCHARD FRUITS, VINEYARDS, AND PLANTED NUT TREES, WITH NUMBER

[Additional crops are shown

			1				
	(See definitions in Introduction)	Monte- zuma	Montrose	Morgan	Otero	Ouray	Park
1 2	Land in orchard fruits, vineyards, and planted nut trees (nurseries excluded)acres	1, 265 369	1, 234 564	38 139	401 244	15 25	
	ORCHARD FRUITS AND GRAPES	İ	l i	. 1	ì		
3 4 5 6	Applesfarms reporting	320 6, 621 48, 403 122, 816	493 2, 427 51, 903 94, 702	81 308 788 640	190 2,983 9,530 1,338	25 71 343 219	
7 8 9 10	Apricots	84 160 238 555	161 78 990 2,687	1 3	12 14 36 182	5 21 24	
11 12 13 14	Cherriesfarms reportingtrees not of bearing agetrees of bearing agebushels harvested	185 435 1, 188 1, 496	257 260 1, 601 1, 683	104 237 1, 165 398	126 3, 829 3, 609 2, 617	4 2 12	
15 16 17 18	Peachesfarms reporting_ trees not of bearing age trees of bearing age bushels harvested	209 10, 240	272 1, 765 4, 431 1, 101	5 14 6	62 159 364 401	9 18 33 3	
19 20 21	Pearsfarms reportingtrees not of bearing agetrees of bearing age	137 453 998	174 112 768	60	16 53 37	3 6 7	
22 23 24 25	bushels harvested.  Plums and prunesfarms reporting  trees not of bearing age  trees of bearing age	206 573 1, 727	1, 037 246 283 1, 451	98 353 11,000	23 100 697 991	17 23 95	
26 27	bushels harvested		2,449	946	665	47	
28 29 30 31	Other orchard fruits trees of bearing age  Other orchard fruits farms reporting  trees not of bearing age  trees of bearing age	1 4					
32 33	trees of bearing age.			20			
34 35 38 37	trees of bearing age	84 1, 252 10, 085 70, 638	139 1, 910 8, 087 50, 533	10 36 71 250	9, 737 13, 504 76, 430	4 16 88 500	
	NUTS						
38 39 40 41	Walnuts, English or Persianfarms reportingtrees not of bearing agetrees of bearing agepounds harvested						
42 43	Other nutsfarms reportingtrees not of bearing age						
20	SMALL FRUITS						
44 45 46	Blackberries and dewberriesfarms reportingacresquarts	1	6, 144		ţ		
47 48 49	Currants	13 1 552	(1) 8 65		(²) 100	5 1 240	
50 51 52	Gooseberriesfarms reportingqares	15 1 367	( ³ ) 70		12 24 24, 021		
53 54 55	Logan berries						
56 57 58	Raspberriesfarms reportingacresquarts	42 7 8, 026	94 39 51, 011		15 7 5,722	14 8 6, 522	
59 60 61	Strawberries farms reporting acres quarts	44 7 7, 232	55 25 82, 952	13 2 2, 025	17 6 8, 720	5 2 1, 725	
62 63 64	Other small fruits	(*) 1 50					

¹ See footnote, 1, p. 252.

Less than 1 acre.

OF FRUIT AND NUT TREES, AND GRAPEVINES, 1930, WITH PRODUCTION, 1929; AND SMALL FRUITS, 1929—Con. in Tables V, VI, and VII]

III Tables		, <u>, , , , , , , , , , , , , , , , , , </u>	·			•. <del></del>		<u> </u>					<del></del>	<del></del>		==
Phillips	Pitkin	Prowers	Pueblo	Rio Blanco	Rio Grande	Routt	Saguache	San Juan ¹	San Miguel	Sedgwick	Summit	Teller	Washing- ton	Weld	Yuma	
15 153	3 21	148 155	378 358	4 31	2 21	3 14	7 23		26 25	9 79		1	25 188	242 715	129 443	1 2
46 131 163 60	21 2 286 265	115 428 3,564 1,054	331 1, 453 11, 250 11, 916	29 61 620 570	21 28 187 444	13 40 90 130	23 31 525 1,041		22 22 505 364	32 149 163 239		1 28	71 101 489. 163	537 1, 229 6, 137 8, 363	171 374 1,599 1,500	3 4 5 6
		13 96 121	1 1						5 50 129 55				5 53 11	2 10 10	31 33 246 198	7 8 9 10
138 680 971 307	4 17 8	83 378 720 191	205 2, 181 3, 249 2, 122	6 5 22 15	1	7 17 38 5	6 6 14 2		2 32 21	62 255 360 226		1	153 289 1, 343 203	470 5, 459 3, 497 2, 999	376 1, 138 3, 764 1, 850	11 12 13 14
15 67 47 9		96 383 982 786	26 16 87 40	3 7 1			1 1 1		4 8 8 11	15 106			17 19 242 18	20 58 28 22	109 188 833 735	15 16 17 18
10 24 20 4	1 1 1	29 38 74 17	31 22 54 28	2 2 2		***************************************	2 2 3 3		8 25 20	8 14 14 22		-#	13 1 60 21	33 75 150 155	43 63 159 92	19 20 21 22
94 409 525 171		87 402 1,377 390	100 247 757 581	15 6 52 58	1 15 5	1 15 4 1	4 5 16 9		7 18 29 15	61 374 660 260			121 355 1, 257 152	359 1, 074 2, 199 1, 403	206 882 2, 641 758	23 24 25 26
																27 28 29 30
													3 7 20	1 6	18 13	31 32 33
15 94 32 155		15 143 126 305	51 590 3, 588 15, 475	1 9					2 10 10 50	12 100 35 93			8 29 34 25	53 578 207 1,823	17 1, 001 73 306	34 35 36 37
																38 39 40 41
																42 43
			3 (2)													44 45 46
	(³) ₅₀		192 3 1 320	6 1 266	3 1 600	20 1 1, 120			1 1 300	(²)			(2) 125	15 2 2, 490	(³) 50	.,,
			(²) 5 80		( ³ ) 98				4 1 235	( ² ) 4 70				15 1 1, 202	(*) 157	50 51 52
																53 54 55
	18 3 1, 307		21 2 1,400	5 1 152	20 4 2,401	38 13 8, 944	6 1 690		8 1 492					36 8 <b>7,</b> 960		56 57 58
21 2 1, 733	(²) 145	4 1 440	23 4 4, 183	9 1 1,675	32 6 2, 339	39 11 12, 852	7 2 750		9 2 522	4 1 680			1, 707	63 15 20, 810	30 4 3, 183	1
						2 1 230							(2)100	2 1 200	(²) ² 62	62 63 64
`	·	339								-						

87466-32-20

#### COUNTY TABLE IX.—SPECIFIED CLASSES OF LIVESTOCK

[Other classes of livestock and livestock

}	omestic animals on farms, Apr. 1, 1930	53, 810  1, 454, 352 45, 924 234, 530 43, 306	1,665 19,632 1,197	455 15, 774	953 18, 393	372	1, 518
2 3 4 5 6 7 8 9 10 11 12	Cattle on farms, Apr. 1, 1030, totalnumber  Cows and heifers milked, 1929, totalnumber  Of beef or dual-purpose breedingnumber  farms reportingnumber	45, 924 234, 530	1, 197		10 202		' !
3 4 5 6 7 8 9 10 11 12	Cows and heifers milked, 1929, totalnumber  farms reportingnumber  Of beef or dual-purpose breedingfarms reporting	45, 924 234, 530	1, 197			12, 366	35, 678
11 12	Of beef or dual-purpose breeding	234, 530 43, 306		402	761	264	1, 383
11 12	farms reporting		7, 221 1, 111	2, 169 368	5, 644 732	1, 127 241	6, 832 1, 243
11 12	THILD INDUITING.	85, 665 15, 550	990 185	606 110	923 137	384 95	4, 281 773
11 12	Cows and heifers milked daily, April, 1930 number number	186, 637	6, 198	1,681	4,728	818	5, 226
12	Daily production of milk, April, 1930	40, 326 406, 827	1,069 15,833	357 4, 013	690 11, 943	204 1, 643	1, 162 9, 225
	Milk produced, 1929gallons Whole milk sold, 1929gallons	121, 905, 777 36, 082, 195	4, 582, 017 2, 960, 425	1, 209, 930 314, 264	3, 724, 903 2, 122, 433	571, 942 12, 098	2, 515, 161 131, 700
14	farms reporting	36, 082, 195 8, 211	439	61	245	11	70
15 ĺ	Butter churned, 1929pounds	3, 578, 682 26, 028	64, 390 447	25, 418 176	57, 287 363	16, 614 139	92, 661 903
16 17	Butter sold, 1929pounds farms reporting	582, 962 2, 663	13, 152	6, 031 30	8, 987 48	456	4, 094 14
18 19	Cream sold as butterfat, 1929pounds	17, 208, 287 21, 556	249, 804 294	183, 083 209	295, 830 280	119, 351 113	489, 747 772
20	Cream sold not as butterfat, 1929 gallons	259, 768	3,027	13, 472	24, 900	537	1, 292
21 S	neep and wool:	1,022	12	20	16	1	0
22 23	Sheep and lambs on farms, Apr. 1, 1930, totalnumber	2, 505, 159 5, 888	6,607 51	23, 198 95	15, 238 42	24, 638 110	11, 043
24 25	Lambs born since Oct. 1, 1929	270, 859 698, 192	746 1,486	5, 041 394	2, 818 360	1, 903 1, 073	843 536
26	Rams and wethers born before Oct. 1, 1929number Yearling ewes born between Oct. 1, 1928, and Oct. 1, 1929number	250, 652	148	4, 104	3,059	2,726	2, 149
27 28	Ewes born before Oct. 1, 1928number Sheep and lambs shorn, 1929number	1, 285, 456 1, 494, 687	4, 227 9, 457	13, 659 15, 173	9,001 10,899	18, 936 20, 162	7, 515 8, 092
29 30	Wool shorn ¹ (unwashed), 1929	3, 953 11, 678, 297	74, 091	55 135, 599	25 75, 491	95 124, 172	57, 889
	oats and mohair: Goats and kids on farms, Apr. 1, 1930, totalnumber	30. 512		•	184	2, 675	216
20	Angers goate and hide (all ages)	10 124	271 9	34 11	4	663	63
33 34	Other goats and kids (all ages)	20, 378 9, 128	262 2	23	180	2, 012 615	1 <b>53</b>   30
35 36 A	Mohair and kid hair clipped (unwashed), 1929pounds_	33, 033 2, 111	6		6	2, 137	40
1 2	ees and noney:		_		_		
37 38	Hives of bees owned, on farms or elsewhere, Apr. 1, 1930	67, 289 2, 737	1,698 115	1, 237 58	1,673 84	125	26 5
39 40 7	Honey produced, 1929pounds urkeys raised, 1929number	3, 509, 510 547, 789	51, 442 14, 993	128, 048 3, 694	62, 169 9, 819	3,780 8,413	1, 056 8, 104
41	farms reportinguoks raised, 1929number	15, 508	490	158	302	114	339
42	forms rangeting	70,825 4,206	5, 210 219	198 27	4,323 107	27 6	343 56
44 G	eese raised, 1929number	21,877 2,628	1,601 156	154 22	858 81	27 7	296 49

¹ Including estimates for incomplete reports.

COUNTY TABLE X .- VALUE OF CROPS, 1929; VALUE OF LIVE

	ITEM (See definitions in Introduction)	THE STATE	Adams	Alamosa	Arapaboe	Archu-	Baca
1 2 3 4 5 6 7 8	VALUE OF CROPS, 1929  Field and orchard crops, vegetables, and farm gardens, total value  Other grains and seeds.  Hay and forage  Vegetables (including all potatoes and sweetpotatoes)  Fruits and nuts.  All other field crops.  Farm garden vegetables (excluding potatoes and sweetpotatoes) grown for home use only.	Dollars 124, 762, 428 38, 747, 842 7, 325, 989 29, 946, 784 22, 491, 703 5, 699, 950 19, 332, 881 1, 217, 279	Dollars 4, 284, 461 1, 455, 199 292, 694 668, 403 835, 333 33, 660 953, 600 45, 572	Dollars 2, 018, 128 152, 940 42, 674 463, 765 1, 303, 063 477 44, 086 11, 123	Dollars 1, 954, 630 910, 996 258, 574 503, 352 102, 727 27, 265 140, 042 11, 674	Dollars 361, 591 62, 855 2, 276 260, 219 21, 270 231	Dollars 3, 202, 676 2, 030, 031 108, 741 246, 639 1, 898 1, 405 799, 879 13, 483
9 10 11	Trees, plants, vines, flower and vegetable seeds, bulbs, etc.  Flowers, plants, and vegetables grown under glass, and flowers grown in the open.  Value of forest products, cut on farms, for home use and for sale.	512, 549 1, 788, 124 524, 553	25, 845 196, 338 1, 580	16 842	41, 610 237, 763 2, 407		281
12 13 14 15 16 17 18 19 20 21	VALUE OF LIVESTOCK ON FARMS, APRIL 1, 1930  Domestic animals, chickens, and bees, total value.  Domestic animals, total value.  Horses and coits.  Mules and mule colts.  Asses and burros.  Cattle.  Swine.  Sheep and lambs.  Goats and kids.  Chickens.  Bees.	13, 662, 635 1, 624, 898 58, 978 72, 763, 997 5, 873, 968	1, 873, 442 1, 760, 221 386, 866 36, 172 37 1, 024, 128 265, 329 46, 380 1, 309 104, 901 8, 320	1, 212, 380 1, 188, 786 136, 272 32, 148 1, 560 789, 743 80, 176 148, 730 151 17, 780 5, 814	1, 422, 651 1, 314, 502 190, 732 15, 007 204 938, 674 69, 687 99, 311 100, 286 7, 863	910, 067 901, 541 86, 956 4, 056 608, 882 22, 727 166, 429 11, 765 7, 888 638	2, 475, 649 2, 398, 888 437, 356 66, 111 1, 161 1, 646, 347 172, 348 74, 726 339 76, 649 112
23 24 25 26 27 28 29 30 31 32 33 34 35 36 37 38	Dairy products sold and butter churned:  Butter, cream, and whole mik sold, total value.  Butter sold.  Cream sold as butterfat.  Cream sold not as butterfat.  Whole mik sold.  Butter churned.  Wool shorn (unwashed)  Mohair and kid hair clipped (unwashed).  Poultry raised, total value.  Chickens.  Turkeys.  Ducks.  Geese.  Chicken products:  Chicken eggs produced.  Chicken eggs sold.  Chickens sold.  Honey produced.	14, 606, 564 258, 996 7, 149, 445 376, 022 6, 822, 101 1, 587, 465 3, 422, 582 12, 220 6, 307, 990 4, 768, 549 1, 443, 913 58, 742 36, 786 7, 369, 223 4, 713, 227 1, 773, 067, 201 396, 670	647, 708 5, 524 104, 918 4, 389 532, 877 27, 044 20, 745 183, 002 2228, 905 183, 002 38, 832 4, 429 2, 642 288, 278 187, 761 69, 670 6, 430	155, 711 2, 714 76, 895 19, 534 56, 568 11, 488 40, 680 13 33, 712 23, 297 9, 974 9, 164 277 53, 479 29, 132 7, 538 13, 445	540, 897 3, 954 121, 290 33, 615 382, 038 25, 206 21, 137 213, 007 183, 966 24, 253 3, 372 1, 416 280, 350 214, 929 86, 457 8, 393	53, 831 50, 127 50, 127 7, 642 33, 526 791 34, 074 10, 447 23, 556 22 24 49 22, 848 7, 550 1, 988 498	228, 112 1, 801 200, 706 1, 809 23, 706 40, 771 15, 051 159, 004 138, 221 20, 665 274 444 174, 601 103, 693 38, 684 127

ON FARMS, 1930; AND LIVESTOCK PRODUCTS, 1929

products are shown in Table IV]

Bent	Boulder	Chaffee	Cheyenne	Clear Creek	Conejos	Costilla	Crowley	Custer	Delta	Denver	Dolores	Douglas	Eagle	Elbert	
841	1, 271	261	594	29	1, 126	548	590	349	1, 601	76	182	407	352	1, 198	1
22, 759 2, 980 647 844 170 2, 303 624 4, 475 1, 337, 299 301, 489 8, 392 8, 690 63 135, 078 1189 7, 118	17, 500 1, 149 6, 386 1, 113 636 1, 129 5, 371 1, 934 12, 934 3, 921, 278 2, 681, 370 64, 139 33, 687 146 167, 427 4, 312 4, 312	8, 821 216 1, 010 190 241 70 757 182 1, 689 505, 370 106, 915 23 7, 453 23 78, 352 91 5, 642	28, 394 549 3, 841 512 2, 961 403 3, 050 485 5, 320 1, 434, 859 47, 139 47, 139 47, 139 1, 955 10, 570 410 570 3	381 25 97 25 56 17 72 21 164 48, 240 25, 650 13 1, 777 11 335 4 1, 14 1, 14 1, 16 3 170 6	20, 104 782 2, 525 687 422 140 1, 875 4, 299 1, 485, 397 711, 079 36, 466 9, 197 50 90, 113 105 865	3, 828 353 750 323 244 110 594 298 1, 131 356, 502 5, 265 114, 617 114 3, 697 1, 495	14, 230 488 1, 729 451 672 130 1, 401 433 2, 970 856, 443 48, 460 20, 972 209 1, 887 162, 537 260 880 880 6	11, 580 280 1, 584 252 756 166 1, 043 223 1, 884 706, 891 226, 741 22, 383 30 79, 873 92 1, 763	29, 443 1, 399 5, 710 1, 372 734 200 4, 645 1, 230 10, 433 3, 260, 273 685, 391 685, 391 28, 184 111, 111 547, 201 689 4, 506 4, 508	1,022 40 557 39 2 1 467 33 1,351 445,169 409,223 29 1,842 10 40 40 1,395 3 1,473 3	2, 382 150 437 139 160 45 45 282 118 5, 261 1, 231 1, 095 20 25, 990 25, 990 25, 990	28, 490 382 5, 985 1, 581 1, 581 1, 268 4, 268 3, 204, 585 1, 957, 548 16, 464 112 2, 324 119 328, 080 139 9, 045	21, 579 307 1, 447 232 429 0 1, 122 269 2, 487 813, 080 49, 174 41, 281 27 157, 550 172 2, 819 10	34, 833 1, 084 8, 671 1, 049 5, 644 6, 835 1, 021 13, 596 4, 313, 831 379, 739 94, 584 4, 812 1, 024, 249 876 606 7	2 3 4 5 6 7 8 9 10 11 12 13 14 15 16 17 18 20 21
27, 146 118 4, 005 10, 771 1, 759 10, 611 18, 022 78 118, 512	22, 545 90 4, 058 6, 106 854 11, 527 5, 397 58 43, 388	16, 187 30 5, 368 1, 319 747 8, 753 6, 451 17 47, 760	10, 801 48 352 272 2, 561 7, 616 9, 274 28 66, 358	67 2 11 3 14 39 20 1	126, 054 328 4, 967 5, 376 17, 430 98, 281 104, 508 300 854, 150	43, 927 178 2, 286 1, 831 7, 369 32, 441 38, 126 159 286, 972	6, 707 28 497 2, 637 194 3, 379 3, 435 14 33, 116	8, 216 23 123 283 2, 347 5, 463 7, 897 18 60, 809	71, 430 204 20, 843 2, 280 11, 650 36, 657 44, 169 138 312, 330		5, 518 14 416 129 533 4, 440 3, 482 10 27, 343	2, 868 13 1, 188 42 242 1, 398 1, 755 10 10, 987	18, 127 70 5, 053 602 2, 471 10, 001 9, 753 46 71, 134	24, 294 63 2, 123 405 7, 823 13, 943 14, 292 46 117, 550	22 23 24 25 26 27 28 29 30
280 14 266 5 15 20	211 21 190 8	182 3 179	42 7 35	13	906 398 508 428 1,994 220	718 97 621 50 190 16	49 3 46 	73 27 46 20 52 15	2, 621 2, 309 312 1, 317 4, 281 107	21 11 10	111 102 9 16 40 8	1, 269 1, 217 52 1, 126 5, 253 3	37 19 18	86 6 80	31 32 33 34 35 36
1, 357 56 95, 521 21, 923 392 376 42 264 39	3, 212 114 162, 842 7, 464 2, 863 145 958 95	38 703 1,714 106 259 28 101 23	5,430 176 344 30 143 29	46 5 8 1	1, 543 43 120, 953 5, 609 233 218 20 123 21	135 25 4, 685 853 54 46 13 42 9	1,544 26 163,095 19,022 296 329 25 154 21	172 35 6, 399 1, 437 81 149 20 105	5, 551 109 357, 040 34, 992 693 897 95 486 53	293 5 18, 111 191 10 771 12 96 7	13 4 450 900 27 3 1	220 48 3, 662 5, 946 139 592 35 129 24	125 16 1,769 8,585 108 81 15 23 7	344 93 4, 515 9, 717 344 846 64 238 31	37 38 39 40 41 42 43 44 45

STOCK, 1930; AND VALUE OF LIVESTOCK PRODUCTS, 1929

Bent	Boulder	Chaffee	Cheyenne	Clear Creek	Conejos	Costilla	Crowley	Custer	Delta	Denver	Dolores	Douglas	Eagle	Elbert	
Dollars 2, 211, 155 685, 729 140, 921 858, 507 189, 381 4, 620 319, 189 12, 808	Dollars 2, 589, 011 757, 612 16, 699 791, 670 112, 006 91, 416 789, 612 29, 906	Dollars 437, 602 90, 340 45, 412 165, 964 118, 883 7, 805	Dollars 834,111 659,834 24,394 139,726 5,063 452 60	Dollars 9,416 6 6,066 3,031 2 36	Dollars 2, 558, 864 395, 893 232, 144 619, 482 1, 264, 436 437 13, 113 33, 359	Dollars 788, 563 85, 483 225, 969 159, 656 299, 691 2, 119 546	Dollars 1,558,339 178,797 104,744 465,234 330,687 19,360 450,450	Dollars 500, 880 43, 071 338 212, 628 239, 385 684	Dollars 3, 281, 718 355, 781 10, 965 821, 954 261, 466 1, 592, 416 172, 483	Dollars 144, 477 6, 774 12, 144 116, 881 1, 437 5, 425	Dollars 115, 458 50, 713 25, 865 18, 239 12, 874 184	Dollars 670,003 187,260 54,438 407,313 13,139 2,146	Dollars 951,449 120,982 649 442,588 374,558 1,411	Dollars 1, 823, 608 660, 899 650, 920 457, 783 31, 297 2, 826	1 2 3 4 5 6 7
12,808	43.056	9, 198	4,582	275	33, 359	15, 599	1.100	4,774 96	66, 653	1,816 28,848	7, 583	5, 707 14	11, 261	19, 883	8
177	2, 437 7, 764	4, 100 3, 553	65	3, 522	60 4, 153	820 3,816	1,520 1,157	21, 764	5,435 7,545 4,303	28, 848 614, 274 111	5, 670	12, 328	10,071	13, 986	10 11
1,715,532 1,658,881 251,648 41,551 540 1,089,841 82,948 191,725 1,128 50,273 6,378	1, 478, 628 1, 358, 383 202, 405 28, 608 296 909, 785 57, 621 158, 691 1, 032 104, 504 15, 739	669, 412 660, 246 55, 826 2, 462 638 451, 326 48, 748 100, 477 769 8, 987 179	1, 809, 470 1, 767, 352 221, 469 28, 465 558 1, 337, 259 104, 858 74, 551 192 42, 114	32, 354 31, 494 10, 380 64 102 20, 354 92 445 57 860	2, 203, 004 2, 172, 486 209, 282 27, 214 4, 840 969, 764 125, 405 831, 959 4, 022 22, 649 7, 869	674, 982 663, 912 86, 151 7, 910 352 194, 595 84, 161 287, 774 2, 969 10, 435 635	1,001,044 968,513 148,583 25,594 783 689,890 55,141 48,322 200 25,274 7,257	751, 277 741, 671 94, 476 4, 610 405 571, 138 13, 205 57, 330 8, 798 808	2, 436, 488 2, 353, 032 288, 477 25, 920 3, 210 1, 478, 675 70, 608 471, 611 14, 471 57, 366 26, 090	77, 665 61, 407 5, 098 704 53, 998 1, 496 111 14, 822 1, 436	218, 588 214, 651 40, 984 5, 017 192 120, 975 4, 272 42, 622 589 3, 869 68	1, 337, 718 1, 314, 166 109, 930 6, 768 93 1, 149, 342 24, 032 16, 835 7, 166 22, 518 1, 034	1, 393, 310 1, 382, 590 110, 382 4, 560 1, 155 1, 123, 067 24, 061 120, 181 184 10, 132 588	2, 437, 814 2, 377, 599 338, 084 47, 870 1, 667, 225 157, 718 165, 882 58, 598 1, 617	12 13 14 15 16 17 18 19 20 21
133, 247 3, 911 56, 733 9, 965 62, 638 20, 722 30, 81 6 138, 223 81, 582 55, 904	573, 367 14, 149 70, 319 6, 252 482, 647 26, 938 12, 583 221, 702 198, 259 19, 332 2, 434 1, 677	79, 532 3, 431 33, 691 9, 027 33, 383 8, 335 13, 850 20, 163 14, 967 4, 799 215	143, 433 860 139,021 770 2,782 20,741 18,550 81,386 67,484 13,412 268	6,046 154 490 272 5,130 817 36 1,245 1,109 129	178, 345 4, 139 37, 847 1, 254 135, 105 16, 410 230, 621 43, 306 27, 760 15, 144	24,378 1,664 19,546 2,168 1,000 6,578 77,482 70 13,425 11,008 2,303 38	80,039 849 68,266 1,232 9,692 14,837 9,604 	90, 072 2, 444 83, 547 2, 468 51, 613 10, 072 17, 027 19 14, 442 10, 470 3, 664	372, 223 12, 045 229, 824 6, 984 123, 370 55, 120 96, 822 1, 584 216, 460 114, 113 99, 727	76, 399 17 586 2, 136 73, 660 774 	12, 583 10, 644 341 1, 105 5, 504 7, 383 7, 743 5, 311 2, 430	501, 010 1,023 134,513 13,115 852,359 7,244 2,966 1,944 51,810 36,442 14,687	82, 878 2, 503 66, 171 4, 369 9, 835 19, 205 21, 340 26, 397 16, 072 10, 217	491, 229 2, 117 419, 942 817 68, 353 41, 617 31, 739 120, 518 95, 476 24, 001	23 24 25 26 27 28 29 30 31 32 33
1	1, 677 283, 699	182 30, 738	222		221 58, 525	76 28,027	262	189	875 164, 614	168	9, 545	219 58,378	41 26, 426	381	35
134, 137 76, 229 22, 892 11, 463	210, 135 97, 241 20, 355	15, 669 5, 662 81	114,422 88,999 22,603	2,207 1,679 494	29, 364 5, 809 12, 700	11,030 2,211 492	67, 244 40, 758 17, 502 19, 571	8, 661 2, 992 768	101, 574 45, 346 35, 704	36, 850 23, 564 2, 264	4, 646 1, 193 45	36, 467 13, 033 494	10, 457 4, 078 195	154, 044 99, 837 32, 475 610	36 37 38 39

# COUNTY TABLE IX.—SPECIFIED CLASSES OF LIVESTOCK

[Other classes of livestock and livestock

	ITEM (See definitions in Introduction)	El Paso	Fremont	Garfield	Gilpin	Grand	Gunnison
1	Domestic animals on farms, Apr. 1, 1930	1,315	902	934	34	219	325
2	Cattle and dairy products: Cattle on farms, Apr. 1, 1930, total	42, 234 1, 188	17, 178 612	34, 074 805	783 31	14, 577 188	34, 530 289
3 4 5	Cows and heifers milked, 1929, total number	9, 996 1, 158	1, 836 574	3, 612 762	126 28	1, 411 166	1, 674 263
6 7	Of beef or dual-purpose breeding	4, 540 640	262 79	1, 217 251	103 14	1,060 128	974 185
8 9	Cows and heifers milked daily, April, 1930	7, 245 1, 091	1, 401 490	2, 881 695 6, 168	70 22 106	1, 010 163 1, 969	1, 150 242 1, 912
10 11	Daily production of milk, April, 1930gallons  Milk produced, 1929gallons  Whole milk sold, 1929gallons  Forms reporting	15, 089 5, 290, 288 2, 152, 480	3, 278 1, 158, 003 436, 760	1, 920, 476 125, 844	54, 745 25, 145	632, 652 102, 514	704, 029 67, 860
12 13 14	Rutter churned 1929	184 92, 376	179 <b>52,</b> 560	78, 207	13 1, 134	27, 002	44 40, 912
15 16	Butter sold 1999 Entitle Spotting Dounds Dounds Dounds Dounds Dounds Dounds Dounds Dounds Dounds Dounds Dounds Dounds Dounds Dounds Dounds Dounds Dounds Dounds Dounds Dounds Dounds Dounds Dounds Dounds Dounds Dounds Dounds Dounds Dounds Dounds Dounds Dounds Dounds Dounds Dounds Dounds Dounds Dounds Dounds Dounds Dounds Dounds Dounds Dounds Dounds Dounds Dounds Dounds Dounds Dounds Dounds Dounds Dounds Dounds Dounds Dounds Dounds Dounds Dounds Dounds Dounds Dounds Dounds Dounds Dounds Dounds Dounds Dounds Dounds Dounds Dounds Dounds Dounds Dounds Dounds Dounds Dounds Dounds Dounds Dounds Dounds Dounds Dounds Dounds Dounds Dounds Dounds Dounds Dounds Dounds Dounds Dounds Dounds Dounds Dounds Dounds Dounds Dounds Dounds Dounds Dounds Dounds Dounds Dounds Dounds Dounds Dounds Dounds Dounds Dounds Dounds Dounds Dounds Dounds Dounds Dounds Dounds Dounds Dounds Dounds Dounds Dounds Dounds Dounds Dounds Dounds Dounds Dounds Dounds Dounds Dounds Dounds Dounds Dounds Dounds Dounds Dounds Dounds Dounds Dounds Dounds Dounds Dounds Dounds Dounds Dounds Dounds Dounds Dounds Dounds Dounds Dounds Dounds Dounds Dounds Dounds Dounds Dounds Dounds Dounds Dounds Dounds Dounds Dounds Dounds Dounds Dounds Dounds Dounds Dounds Dounds Dounds Dounds Dounds Dounds Dounds Dounds Dounds Dounds Dounds Dounds Dounds Dounds Dounds Dounds Dounds Dounds Dounds Dounds Dounds Dounds Dounds Dounds Dounds Dounds Dounds Dounds Dounds Dounds Dounds Dounds	694 13, 535	373 13, 794	544 11, 228	14 370	142 4, 719	194 13, 315
17 18	Cream sold as butterfat, 1929 farms reporting farms reporting farms reporting farms reporting.	702, 886 783	79 89, 659 159	70 396, 039 438	742 2	21 119, 526 115	126, 448 148
19 20 21	Cream sold not as butterfat, 1929	7, 116 21	3, 393 17	5, 743 29	2, 427 4	2, 673 7	4, 451 30
22 23	Sheep and lambs on farms, Apr. 1, 1930, totalnumber	10, 492 42	1, 449 21	171		18, 479 46	33, 301 83
24 25	Lambs born since Oct. 1, 1929	811 368	362 44	11, 968 1, 677		605	608 1, 126
26 27			228 815 831	8, 988 63, 221		2, 441 14, 290 13, 055	6, 509 25, 058 29, 276
28 29 30	Sheep and lambs shorn, 2 1929	7, 113 28 55, 990	4, 677	134		35 101, 680	229, 562
31	Goats and mohair:  Goats and kids on farms. Apr. 1, 1930, totalnumber	238	610	330	50	92	283 231
32 33	Angora goats and kids (all ages)	48 190 20	51 559 10	3 327 1	50	37 55 14	52 52 214
34 35	Angora goats and kids clipped, 1929number  Mohair and kid hair clipped (unwashed), 1929pounds  Asses and burros on farms, Apr. 1, 1930number	60 27	27 15	5 6	3	63	750 10
36 37	Bees and honey: Hives of bees owned, on farms or elsewhere, Apr. 1, 1930number	580	889	2, 881			
38 39	Honey produced, 1929. farms reporting.  Turkeys raised, 1929. humber.	49 17, 459 9, 074	87 44,623 4,832	163, 562		648	
40 41 42	Dueler raised 1999	338 1,020	166 1,705	250 821	20	44 33	48 56
42 43 44	George raised 1929	87 200	67 332	71 328	1	5 4	11 23
45	farms reporting.	38	22	38	1	1	5

¹ See footnote, 1, p. 250.

#### COUNTY TABLE X.—VALUE OF CROPS, 1929; VALUE OF LIVESTOCK,

Careais		OUUNTI TABLE 2C. V			,, 20-0, ,			
Field and orchard crops, vegetables, and farm gardens, total value	-		El Paso	Fremont	Garfield	Gilpin	Grand	Gunnison
Receipts from sales of nursery, greenhouse, and hothouse products, etc.   65, 500   13, 628   1,771		Field and orohard crops, vegetables, and farm gardens, total value.  Cereals	1, 726, 817 398, 132 765, 089 429, 804 79, 809 2, 438	934, 242 91, 555 18, 718 219, 241 290, 034 273, 839 6, 295	2, 050, 741 287, 243 21, 361 814, 870 642, 853 113, 680 136, 182	21, 073 102 1, 251 11, 529 8, 149	395, 978 13, 102 321, 680 57, 074 10	Dollars 673, 214 10, 035 975 625, 314 32, 908 582
Domestic animals, chickens, and bees, total value	9	Receipts from sales of nursery, greenhouse, and hothouse products, etc.:  Trees, plants, vines, flower and vegetable seeds, bulbs, etc.  Flowers, plants, and vegetables grown under glass, and flowers grown in the open  Value of forest products, cut on farms, for home use and for sale	24, 311 65, 500 241, 405 19, 150	13, 628 21, 628	1,771 1,075			7,119
Dairy products sold and butter churned:   778, 002   140, 504   208, 089   9, 304   76, 845	13 14 15 16 17 18 19 20 21	Domestic animals, chickens, and bees, total value	295, 407 80, 726 783 2, 101, 458 110, 006 70, 960 1, 110 83, 253	1, 042, 488 108, 377 8, 436 435 870, 920 42, 626 9, 167 2, 527 49, 186	212, 645 15, 081 186 1, 721, 721 78, 707 646, 358 1, 390 32, 984	44, 129 3, 365 120 102 39, 879 443	996, 928 80, 382 1, 620 68 775, 613 4, 894 133, 887 404 4, 208	2, 212, 363 2, 207, 531 135, 645 6, 409 432 1, 812, 981 5, 429 245, 100 1, 535 4, 832
Ghishan wadanta.	24 25 26 27 28 29 30 31 32 38 34 85	Dairy products sold and butter churned:  Butter, cream, and whole milk sold, total value  Butter sold.  Cream sold as butterfat.  Cream sold not as butterfat.  Whole milk sold  Butter churned.  Wool shorn (unwashed)  Mohair and kid hair clipped (unwashed)  Poultry raised, total value  Chickens  Turkeys  Ducks.  Geese  Geese  Chicken pgra produced.	778, 002 5, 955 288, 183 10, 318 473, 546 40, 645 15, 117 22 179, 828 156, 272 22, 413 803 340 274, 464	6, 207 37, 657 4, 920 91, 720 23, 652 1, 310 101, 098 86, 814 1, 364 1, 364 1, 598	5, 165 166, 336 8, 902 27, 686 35, 975 192, 494 2 82, 795 57, 652 23, 872 23, 872 681 590	163 319 3, 883 5, 029 499 	2, 265 50, 201 3, 876 20, 503 12, 961 32, 558 7, 551 5, 782 1, 782 30 7	81, 192 6, 125 54, 373 7, 122 18, 572 18, 820 71, 164 273 10, 580 8, 043 2, 400 46 41 13, 677 4, 314 1, 729

¹ See footnote, 1, p. 250.

² Including estimates for incomplete reports.

ON FARMS, 1930; AND LIVESTOCK PRODUCTS, 1929—Continued products are shown in Table  $\rm IVI$ 

	i sitowii i				<del> </del>					<del>,</del>					
Hins- dale	Huerfano	Jackson	Jefferson	Kiowa	Kit Carson	Lake	La Plata 1	Larimer	Las Animas	Lincoln	Logan	Mesa	Min- eral	Moffat	
34	717	190	1, 316	558	1, 515	39	1, 076	1,659	1,663	1, 182	1, 757	2, 165	38	742	1
2, 547 31 145 28 83 21 91 25 153 56, 022 16, 568 3, 440 19 1, 439 8 5, 312 5	22, 091 573 2, 366 510 1, 123 308 1, 720 3, 275 1, 020, 478 330, 960 82 30, 025 30, 021 9, 393 40 103, 138 40 103, 138 40 22, 272	30, 761 170 888 141 721 122 678 139 1, 348 410, 825 12, 061 20, 235 112 2, 5655 10 80, 564	20, 174 981 5, 903 901 676 4, 501 114 4, 501 181 198 198 198 198 198 198 19	22, 951 506 3, 110 468 1, 783 201 2, 366 4, 499 1, 140, 290 18, 186 6, 697 22 257, 917 351 69	32, 211 1, 411 8, 416 1, 343 6, 286 1, 010 7, 175 1, 300 13, 460 3, 535, 239 72, 042 1, 129 9, 313 6, 35 762, 170 1, 155 3, 741	1,095 33 244 31 8 3 168 25 323 141,525 100,635 1,595 16 150 2 6,284 101,770	20, 875 874 4, 759 4, 759 8, 51 1, 080 221 3, 539 791 8, 396 2, 807, 199 215, 668 70 109, 931 27, 840 66 573, 782 66 573, 783 10, 760	39, 335 1, 499 6, 606 1, 441 886 5, 220 1, 330 12, 796 3, 956, 027 2, 449, 115 87, 904 87, 904 113 207, 684 22, 321 2, 322	74, 663 1, 373 5, 708 1, 210 1, 552 391 4, 397 1, 091 7, 657 2, 290, 359 387, 583 120 82, 068 665 17, 845 43 336, 844 462 7, 959	40, 609 1, 076 6, 024 1, 019 3, 969 676 4, 954 975 9, 601 2, 531, 147 65, 907 22 107, 180 873 5, 618 39 547, 019 779 11	51, 722 1, 638 7, 244 1, 581 2, 920 003 6, 051 1, 508 13, 590 3, 373, 098 277, 297 168, 551 1, 212 11, 222 11, 224 47, 621, 507 1, 050 4, 028	43, 071 1, 733 6, 543 1, 656 1, 378 242 5, 308 1, 517 12, 886 3, 919, 882 379, 007 148, 391 1, 046 27, 343 774, 371 4, 391	2, 128 29 82 20 37 71 112 29, 598 8, 530 7 1, 760 6 6 6 500	20, 633 552 2, 498 1, 390 1, 735 3, 736 1, 205, 308 67, 740 22 59, 246 428 8, 093 8, 093 8, 093 1, 519 226, 236 1, 519	2 3 4 5 6 7 8 9 10 11 12 13 14 15 16 17 18 19 20 21
6, 855 14 405 144 1, 490 4, 816 5, 268 12 36, 860	49, 200 187 5, 385 2, 073 7, 058 34, 084 42, 975 158 328, 762	28, 782 45 4, 564 4, 544 4, 548 19, 206 25, 199 41 199, 495	5, 026 40 1, 032 222 220 3, 552 5, 781 29 42, 422	3 14, 425 28 2, 555 656 1, 746 9, 468 12, 329 22 92, 736	23 8,001 49 1,401 1,189 5,231 4,684 34 36,729	3 1,007 5 23 99 153 732 882 4 7,230	53, 446 53, 446 6, 193 2, 281 7, 531 37, 441 42, 874 211 315, 833	25 211, 661 274 5, 062 182, 023 5, 112 10, 464 25, 529 111 204, 366	20 101, 247 194 9, 343 6, 735 14, 482 70, 687 85, 868 150 647, 505	9, 426 69 1, 483 254 034 6, 755 5, 269 50 43, 808	39, 737 95 3, 055 29, 798 712 6, 172 5, 013 46 36, 727	32 71, 621 190 8, 002 2, 885 10, 223 50, 511 52, 403 435, 767	3, 712 11 263 31 60 3, 349 3, 320 10 29, 421	119, 620 154 18, 998 3, 034 9, 324 88, 264 101, 485 744, 830	22 23 24 25 26 27 28 29 30
20 14 6 14 36 5	570 153 417 27 88 19	22 9 13 17 45	583 106 417 134 663 28	17 10 7 6 20 6	89 20 69 58	6	1,601 1,367 234 759 1,921 40	. 253 35 223 14 98 7	7, 265 242 7, 023 113 458 135	72 6 66 21	111 5 106	802 141 661 2, 292 9, 406 23	3 2 1 21	474 147 327 125 504 38	31 32 33 34 35 36
173 6 12 1 23 2	346 34 10, 700 2, 223 138 186 22 72 15	113 8 30 5 2	1, 737 127 55, 916 9, 925 288 6, 401 167 1, 740	76 6, 396 169 268 23 189 30	2 1 250 5, 895 298 1, 321 123 448 69	2 1 5 1	4, 300 149 201, 305 27, 638 434 699 71 350 56	2, 223 101 87, 597 10, 508 402 2, 816 155 1, 074 127	809 81 28, 322 7, 031 282 530 50 103 18	114 1, 088 9, 706 320 1, 445 115 358 51	930 42 70, 424 12, 411 474 4, 805 219 1, 506 168	10, 048 152 299, 620 47, 688 863 1, 949 108 932 71	20 5 19 3 6 1	159 18 6,000 3,404 171 617 52 154 25	37 38 39 40 41 42 43 44

1930; AND VALUE OF LIVESTOCK PRODUCTS, 1929—Continued

			·												_
Hins- dale	Huerfano	Jackson	Jefferson	Kiowa	Kit Carson	Lake	La Plata 1	Larimer	Las Animas	Lincoln	Logan	Mesa	Mineral	Moffat	
Dollars 49,008 47,183 1,090	Dollars 555, 340 90, 702 47, 481 357, 272 34, 860 11, 802 240 12, 983	Dollars 730, 101 1, 103 713, 169 8, 056	Dollars 1, 699, 023 382, 207 1, 734 474, 290 476, 672 267, 540 43, 687 52, 893	Dollars 716, 134 575, 378 10, 230 117, 100 720 495 10, 898 1, 313	Dollars 2, 104, 077 1, 835, 912 35, 984 196, 372 23, 404 1, 325 134 10, 946	Dollars 28, 185 27, 643 272 270	Dollars 1, 155, 971 883, 434 30, 511 537, 795 100, 722 47, 226 56, 283	Dollars 4, 664, 266 1, 151, 754 30, 585 1, 096, 998 106, 758 445, 943 1, 801, 972 30, 306	Dollars 1, 416, 133 339, 769 432, 467 518, 677 33, 154 4, 574 69, 863 17, 629	Dollars 1, 642, 946 1, 079, 052 339, 759 187, 863 20, 703 1, 433 818 12, 718	Dollars 5, 143, 184 2, 799, 748 140, 889 926, 922 88, 645 5, 698 1, 147, 391 33, 891	Dollars 4, 570, 809 481, 290 400, 970 858, 913 313, 512 2, 324, 334 117, 112 74, 678	Dollars 26, 042 113 24, 489 180	Dollars 763, 177 250, 952 16, 453 894, 498 62, 845 2, 039	1 2 3 4 5 6 7 8
2, 115	14, 069	4, 355	67, 046 290, 711 35, 832	3, 500 910	27	284	260 3, 881 33, 169	22, 933 465 21, 102	24, 411 38, 750	939	7, 638 7, 500 194	9, 999 53, 972 14, 469	215	904 6, 707	9 10 11
191, 208 190, 776 15, 023 896 120 127, 664 107 46, 865 101 422 5	1, 623, 123 1, 600, 390 135, 353 8, 572 475 1, 100, 129 25, 513 327, 915 2, 433 21, 107 1, 626	2, 050, 299 2, 048, 065 126, 198 2, 910 1, 717, 117 1, 699 200, 030 111 2, 234	1, 412, 110 1, 279, 691 161, 117 11, 711 1, 036 1, 041, 262 29, 338 32, 279 2, 948 123, 909 8, 511	1, 521, 486 1, 484, 393 162, 427 34, 490 1, 116, 234 77, 209 98, 778 81 37, 093	2, 586, 189 2, 493, 238 509, 772 65, 671 1, 972 1, 478, 405 385, 062 51, 944 412 92, 942	75, 796 75, 596 12, 556 256 55, 651 7, 108 25 200	1, 785, 661 1, 728, 493 219, 757 14, 644 84, 601 62, 640 379, 153 7, 818 32, 658 24, 510	4, 510, 214 4, 404, 299 352, 224 41, 047 259 2, 054, 277 77, 148 1, 878, 074 1, 878, 074 1, 270 95, 467 10, 448	4, 881, 673 4, 825, 932 454, 320 37, 057 3, 375 3, 584, 223 55, 826 661, 926 29, 205 51, 939 3, 802	2, 661, 752 2, 586, 340 347, 581 53, 594 1, 971, 419 151, 492 61, 281 74, 876 536	3, 907, 640 3, 784, 061 527, 269 64, 300 1, 205 2, 538, 758 322, 934 328, 967 119, 214 4, 371	3, 332, 023 3, 200, 239 341, 126 27, 689 2, 180, 742 95, 833 550, 579 3, 580 84, 558 47, 226	154, 495 154, 030 11, 980 448 504 116, 453 70 24, 569 15 456	2, 295, 159 2, 274, 877 240, 244 13, 642 1, 292 1, 095, 985 28, 214 893, 158 2, 342 19, 535 747	12 13 14 15 16 17 18 19 20 21 22
6, 448 662 2, 284 188 3, 314 1, 582 10, 689 13 1, 015 480 484 10	107, 394 4, 133 42, 287 3, 181 57, 793 13, 211 92, 053 33, 280 5, 669 149	38, 872 1, 231 33, 837 1, 030 2, 774 9, 713 63, 838 17 4, 281 3, 939 311 27 4	569, 243 7, 781 38, 629 30, 386 492, 447 24, 451 12, 302 268, 591 234, 399 25, 706 5, 441 3, 045	112, 423 2, 947 105, 746 93 3, 637 18, 305 25, 039 7 73, 112 56, 812 15, 798 209 293	336, 046 4, 098 312, 490 5, 050 14, 408 55, 086 9, 550 167, 417 151, 132 14, 561 1, 030 694	23, 170 69 2, 702 272 20, 127 734 2, 169 182 172 6 4	308, 640 12, 528 235, 291 15, 602 45, 219 49, 469 82, 117 711 126, 530 50, 706 74, 623 580 630	593, 936 13, 635 87, 227 3, 251 489, 823 37, 799 59, 266 230, 255 193, 765 27, 216 2, 394 1, 880	230, 742 7, 852 138, 106 11, 143 73, 641 36, 110 174, 826 169 115, 889 97, 371 17, 929 424	241, 229 2, 472 224, 524 1, 052 13, 181 47, 159 11, 828 137, 397 111, 723 23, 974 1, 127, 578	324, 273 4, 713 261, 033 5, 841 52, 686 70, 791 9, 916 256, 630 218, 063 32, 144 4, 084 2, 334	420, 433 12, 578 325, 236 6, 806 75, 813 68, 260 189, 445 3, 480 304, 068 164, 861 135, 911 1, 618	3, 816 515 727 868 1, 706 810 8, 826 789 706 56 16	116, 601 3, 723 95, 019 2, 279 15, 580 27, 253 238, 346 42, 250 32, 057 9, 381 555 577	23 24 25 26 27 28 29 30 31 32 33 34 35
1,508 366 142	57, 545 30, 387 12, 169 1, 284	6, 910 1, 024 812	375, 849 295, 256 122, 055 6, 990	94, 872 66, 897 16, 252 10	219, 845 156, 997 49, 901 34	666 133 85	100, 566 54, 156 19, 137 20, 131	256, 265 163, 396 88, 293 10, 950	146, 394 75, 041 33, 300 3, 399	195, 332 143, 142 35, 357 228	288, 088 179, 727 63, 937 8, 803	231, 105 141, 418 67, 204 29, 962	1, 706 817 226	65, 718 29, 161 11, 136 660	36 37 38 39

COUNTY TABLE IX.-SPECIFIED CLASSES OF LIVESTOCK ON

[Other classes of livestock and livestock

	(See definitions in Introduction)	Monte- zuma	Montrose	Morgan	Otero	Ouray	Park	Phillips
1 -	Domestic animals on farms, Apr. 1, 1930farms reporting	904	1, 233	1, 510	1, 197	170	329	718
	m 113	19, 924	27, 626	27, 428	20, 520	9, 315	15, 794 231	9, 821
2	Cattle and dary products:  Cattle on farms, Apr. 1, 1930, total  farms reporting.	747	1.041	1, 363	978	160 830	231 895	658
3	Cows and heifers milked, 1929, totalnumber	3, 390 692	4, 102 1, 003	6, 323 1, 320	3, 654 887	153	212	3, 035 645
5	Of head or duel numbers breeding	801	837	2, 011	488 117	269 62	462 121	1, 196 263
7	farms reporting.	171 2, 621	247 3, 297	396 5, 037	2, 972	633	575	2, 630
8	Cows and heifers milked daily, April, 1930number	605	915	1, 229 11, 502	857 6, 726	145 1, 296	191 993	609 6,089
ıŏ	Daily production of milk, April, 1930	5, 200 2, 104, 339	7, 933 2, 423, 152	3, 254, 215	1, 899, 796	428, 732	367, 838	1,497,828
11	Milk produced, 1929gallons	58, 604	398, 446 142	639, 573 204	511, 237 134	25, 891 13	13, 108 20	59, 150 27
13	farms reporting	33 88, 906	77, 552	77, 110	62, 954	21,087	22,478	64, 502
14 15	Butter churned, 1929	595	540 11, 831	637 3, 171	444 13, 150	124 7, 014	156 2,068	531 2, 934
16	Butter sold, 1929	15, 518 79	66	25	70	23	15	29
17 18	Cream sold as butterfat, 1929pounds	469, 538 435	397, 814 535	491, 251 709	258, 238 409	82, 565 97	63, 627 89	321, 604 517
19 20	Cream sold not as butterfat, 1929	2, 912	1, 402	5, 065	3, 053	2, 447 8	215 7	1,958
21	farms reporting.	24	11	22	15	_		_
22	Sheep and wool: Sheep and lambs on farms, Apr. 1, 1930, total farms reporting.	86, 723	90, 241 229	60, 185 122	55, 893 96	9, 122 25	53, 807 50	73 <u>4</u> 18
23	sneep and lambs on larms, Apr. 1, 1880, total	223 8, 948	15, 742	1.450	9, 033	1,985	470	315
24 25	farms reporting.  Lambs born since Oct. 1, 1929	3, 254 6, 172	3, 438 10, 858	56, 357 406	10, 30 <del>4</del> 10, 416	188 1, 387	1, 913 2, 645	21 73
26	Yearling ewes born between Oct. 1, 1928, and Oct. 1, 1929number	68, 349	60, 203	1,972	26, 140	5, 562	48,779	325
27 28	Yearling ewes born between Oct. 1, 1928	77, 038 177	80, 815 158	4, 226 32	39, 386 57	5, 918 21	49, 993 41	29 6
28 29 30	Wool shorn 2 (unwashed), 1929pounds	511, 164	594, 893	30, 920	342, 717	44, 422	472, 323	297
30	Goats and mohair:	2, 083	171	138	467	19	388	15
31 32	Goats and kids on farms, Apr. 1, 1930, totalnumber	657	72 99	130	25 442	19	123 265	15
33	Other goats and kids (all ages)	1, 426 647	1 37				89	
34 35	Angora goats and kids chipped (1929	1, 389	231 168	14	30	11	185 161	4
36	Goats and mohair:  Goats and kids on farms, Apr. 1, 1930, total number.  Angora goats and kids (all ages) number.  Other goats and kids (all ages) number.  Angora goats and kids (all ages) number.  Mohair and kid hair clipped, 1929 pounds.  Asses and burros on farms, Apr. 1, 1930 number.	44						1
37	Bees and honey: Hives of bees owned, on farms or elsewhere, Apr. 1, 1930	3, <b>611</b> 86	4, 186 111	1,608 54	4, 097 112	380		
38	Transport produced 1999 pounds	75, 757	205, 694	134, 074	317, 421	21, 445	585	3, 202
39 40	Turkeys raised, 1929	14, 918 349	22, 876 509	11,862 382	36, 441 495	2, 555 63	47	170
41 42	number	529	1, 249	2,768	. 716	92	138 15	959 91
43	farms reporting	41 287	100 457	166 555	58 432	14	33	318
44 45	Geese raised, 1929	29	60	69	41	4	7	46

¹ See footnote, 1, p. 252.

² Including estimates for incomplete reports.

COUNTY TABLE X.—VALUE OF CROPS, 1929; VALUE OF LIVESTOCK,

	OUOMII IMDUU I	-						
=	ITEM (See definitions in Introduction)	Monte- zuma	Montrose	Morgan	Otero	Ouray	Park	Phillips
1 2 3 4 5	Cereals. Other grains and seeds. Hay and forage. Vegetables (including all potatoes and sweetpotatoes).	88, 496 149, 267	Dollars 2, 842, 101 517, 608 65, 388 848, 140 1, 094, 235 143, 095 134, 512	Dollars 4, 588, 350 1, 467, 901 248, 271 888, 628 300, 713 4, 523 1, 663, 319	Dollars 3, 293, 834 387, 593 301, 181 670, 903 922, 858 21, 122 960, 946		Dollars 387, 121 1, 220 269, 428 110, 760	Dollars 2, 403, 192 2, 248, 054 21, 729 104, 518 16, 232 1, 918
7 8	Fruits and nuts. All other field crops. Farm garden vegetables (excluding potatoes and sweetpotatoes) grown for home use only.	38, 610	39, 123	14, 995	29, 231	9, 379	5, 713	10, 741
9 10 11	Receipts from sales of nursery, greenhouse, and hothouse products, etc.; Trees, plants, vines, flower and vegetable seeds, bulbs, etc. Flowers, plants, and vegetables grown under glass, and flowers grown in the open. Value of forest products, cut on farms, for home use and for sale.	375 100 33, 435	3, 203 7, 600 3, 703	3, 653 19, 429 312	50, 194 18, 011 876		15, 976	
12 13 14 15 16 17 18 19 20 21	VALUE OF LIVESTOCK ON FARMS, APRIL 1, 1930  Domestic animals, chickens, and bees, total value	1, 908, 947 1, 862, 730 168, 942 24, 308 968 988, 919 41, 658 628, 661 9, 274	2, 506, 468 2, 448, 008 293, 843 21, 520 4, 704 1, 390, 746 94, 702 636, 667 826 43, 786 19, 674	2, 718, 070 2, 615, 245 466, 815 54, 995 518 1, 359, 624 202, 509 530, 114 670 95, 267 7, 558	1, 943, 553 1, 866, 338 286, 620 59, 558 810 1, 036, 765 93, 637 886, 055 1, 893 57, 950 19, 256	588, 102 580, 944 50, 854 286 458, 308 8, 802 61, 539 80 5, 872 1, 786	1, 334, 414 1, 329, 858 128, 408 7, 164 4, 991 816, 698 1, 834 368, 896 4, 556	967, 300 913, 895 174, 332 25, 420 462, 640 246, 990 4, 305 72 53, 405
23 24 25 26 27 28 29 30 31 32 33 34	VALUE OF LIVESTOCK PRODUCTS, 1929  Dairy products sold and butter churned: Butter, cream, and whole milk sold, total value.  Butter sold. Cream sold as butterfat. Cream sold not as butterfat. Whole milk sold. Butter churned. Wool shorn (unwashed). Mohair and kid hair clipped (unwashed). Poultry raised, total value. Ohickens. Turkeys. Ducks. Geese.	192, 511 4, 222 12, 307 40, 008 132, 903 514 76, 931 35, 696 40, 279	65, 197 1, 037	323, 728 1, 332 206, 325 7, 344 108, 727 32, 368 8, 658 186, 522 152, 530 30, 723 2, 353 916	210, 675 5, 918 108, 460 4, 274 92, 023 28, 329 99, 388 204, 600 110, 346 92, 925 573 756	47, 700 3, 226 35, 503 5, 793 5, 178 9, 700 13, 327 	31, 277 951 27, 360 344 2, 622 10, 340 146, 420 6, 717 1, 638 115 59	147, 622 1, 201 131, 858 2, 643 11, 839 23, 381 77 95, 237 86, 087 7, 909 748 493
36 37 38 39	Chicken products:	77, 690 40, 697	62, 081 32, 485	233, 508 142, 157 51, 978 16, 759	156, 096 96, 668 37, 880 38, 091	17, 026 7, 877 2, 412 2, 359	11, 916 4, 487 1, 094	127, 394 96, 598 32, 221

¹ See footnote, 1, p. 252.

FARMS, 1930; AND LIVESTOCK PRODUCTS, 1929—Continued

products are shown in Table IV]

produces a	re snown in	Table 141													
Pitkin	Prowers	Pueblo	Rio Blanco	Rio Grande	Routt	Saguache	San Juan 1	San Miguel	Sedgwick	Summit	Teller	Washing- ton	Weld	Yuma	
171	1,312	1, 310	393	675	836	476		231	528	53	220	1, 668	5, 064	2,044	1
7, 306 140 754 136 362 577 128 939 368, 003 27, 655 111 3, 020 90 92 975 8	27, 384 1, 185 5, 035 1, 069 2, 303 4, 741 1, 056 8, 596 2, 504, 699 953, 836 64, 743 13, 095 548, 283 391 1, 309 5, 302 22	44, 487 1, 055 5, 880 992 1, 010 223 4, 856 11, 280 3, 362, 097 1, 336, 706 62, 287 7, 756 34 430, 440 415 10, 048	40, 020 333 1, 256 288 918 229 878 273 1,711 523, 522 21, 567 13 22, 324 195 325 6 93, 323 134 724 6	18, 455 586 2, 588 2, 588 2, 588 184 2, 025 4, 722 1, 390, 075 490, 077 80 132, 731 193 5, 347	33, 923 703 4, 438 603 2, 518 3, 088 3, 088 6, 119 2, 485, 432 135, 262 148, 491 569 15, 103 77 562, 375 472 5, 128 8, 28	35, 656 411 1, 531 369 591 1, 166 340 2, 462 752, 273 90, 200 200, 200 49 114, 060 1, 404 1, 404 1, 404		7, 874 176 1, 047 1, 047 166 416 416 8 3 717 583, 142 21, 174 118, 891 184, 564 103 1, 871 7	12, 902 483 2, 082 460 987 218 1, 710 4, 213 1, 050, 302 61, 203 61, 203 61, 203 61, 203 81, 203 165 9, 028 242 242 12, 199 89	4, 578 45 504 43 433 433 36 354 39 220, 197 28, 840 8 12, 856 4, 420 41, 765 31 525 4	6,772 156 854 137 283 60 546 120 1,108 432,090 141,699 1,884 12,864 12,864 12,864 3,189 13	37, 398 1, 514 8, 270 1, 474 4, 326 6, 800 1, 394 13, 857 3, 704, 912 72, 437 30 148, 923 1, 225 5, 429 36 825, 088 1, 176 4, 906 11	86, 447 4, 519 22, 428 4, 361 3, 967 7, 045 4, 059 46, 025 12, 918, 243 7, 486, 925 239, 709 1, 677 46, 982 238, 7888 1, 276 6, 540 43	50, 291 1, 917 9, 907 1, 856 6, 087 1, 072 1, 783 16, 708 4, 221, 478 115, 968 1, 551 9, 911 9, 911 1, 375 802, 335 1, 375 13, 398	23 44 5 6 7 8 9 10 11 12 13 14 15 16 17 18 19 20 21
17, 473 51 2, 143 472 3, 522 11, 336 14, 696 34 100, 503	51, 318 150 13, 468 23, 238 3, 963 10, 649 16, 568 70 119, 660	35, 107 54 7, 608 1, 252 6, 283 19, 964 24, 974 38 205, 289	56, 818 85 3, 210 1, 481 7, 751 44, 376 51, 838 71 381, 047	69, 325 164 10, 546 13, 858 9, 042 35, 879 51, 478 122 481, 010	52, 272 152 4, 520 1, 525 9, 205 37, 022 39, 021 111 292, 192	94, 880 166 13, 380 2, 311 11, 093 68, 096 82, 663 129 731, 800		42, 931 51 337 4, 580 6, 724 31, 290 31, 088 40 238, 807	3, 260 537 1, 966 83 674 749 5	2, 793 8 547 65 63 2, 118 887 6 6, 096	32 4 10 6 16. 21 2 101	28, 017 136 4, 498 6, 256 2, 138 15, 125 15, 764 93 123, 710	351, 814 492 25, 493 294, 902 4, 758 26, 661 28, 205 162 222, 060	4, 462 62 1, 334 197 529 2, 402 2, 520 38 19, 509	22 23 24 25 26 27 28 29 30
47	236 27 209 77 123 30	620 17 603 	45 24 21 9 43 50	131 79 52 38 182 105	366 198 168 110 433 11	1, 343 1, 130 213 727 2, 212 128		165 8 157 8 14 38	55 7 48 1 5 2	41 3 38	90 90 7	175 3 172 31	253 34 219 9 25 43	169 48 121 1 4 27	31 32 33 34 35 36
108 5 622 1,435 74 68 16	1, 724 91 114, 400 22, 615 532 969 74 385 58	1, 717 86 87, 969 8, 576 267 655 64 256 51	438 44 9,504 2,961 121 114 19 61	488 56 31,350 4,139 206 364 33 176 21	33 5 1, 250 3, 917 193 515 60 198 24	734 31 47,377 2,536 118 212 20 121 14		378 7 29, 110 1, 319 58 159 11 23 4	173 24 4,805 3,305 151 843 60 336 47	94 7 4 1 10 2	3 3 7 639 22 42 7 9	12 7 262 16, 074 523 2, 153 139 1, 031	3, 177 198 252, 416 37, 542 1, 521 13, 717 710 3, 154 372	96 14 2, 265 19, 426 076 1, 910 157 380 76	37 38 39 40 41 42 43 44 45

#### 1930; AND VALUE OF LIVESTOCK PRODUCTS, 1929—Continued

Pitkin	Prowers	Pueblo	Rio Blanco	Rio Grande	Routt	Saguache	San Juan i	San Miguel	Sedgwick	Summit	Teller	Washing- ton	Weld	Yums	
Dollars 490, 685 61, 988 199, 365 225, 334 676	Dollars 3, 396, 772 1, 099, 308 54, 545 1, 534, 913 7, 140 4, 416 678, 635	Dollars 2, 612, 748 402, 589 349, 466 662, 324 557, 996 22, 811 583, 948	Dollars 750, 487 108, 989 14, 726 594, 332 14, 421 1, 322	Dollars 6, 274, 967 335, 046 45, 241 601, 204 5, 259, 668 1, 766 9, 448	Dollars 1, 638, 773 378, 345 5, 036 968, 368 250, 877 4, 985	Dollars 2, 653, 777 125, 134 19, 030 661, 612 1, 835, 406 1, 787 280		Dollars 227, 172 45, 781 757 145, 491 19, 229 936	Dollars 2, 020, 769 1, 411, 558 8, 325 208, 100 55, 368 1, 774 329, 625	Dollars 126, 047 2, 374 115, 617 6, 016	Dollars 227, 614 3, 241 405 90, 846 130, 691	Dollars 2, 545, 370 1, 831, 131 166, 052 350, 056 30, 947 2, 033 141, 435	Dollars 20, 728, 148 ±, 708, 529 1, 282, 609 3, 385, 574 3, 462, 170 29, 288 7, 771, 364	Dollars 4, 827, 047 4, 194, 702 109, 912 420, 128 54, 757 12, 640 9, 022	1 2 3 4 5 6 7
3, 322	17, 815	26, 614	16,697	22, 594	31, 172	10, 528		14, 978	8, 021	2, 040	2, 432	23, 716	88, 614	25, 886	8
4, 199	1, 204 312	109, 337 16, 205 16, 076	300 500 9,861	1, 600 2, 900 5, 331	175 90 17, 022	600 11, 618		9, 950	4, 000	2, 219	18, 269	20 203	2,745 7,864 3,904	1, 204 64	9 10 11
505, 663 560, 603 53, 837 1, 600 174 370, 526 11, 244 123, 115 197 4, 462 508	2, 391, 488 2, 298, 070 387, 272 69, 488 810 1, 292, 987 193, 290 353, 263 960 86, 005 7, 413	2, 983, 706 2, 901, 739 280, 784 35, 626 1, 674 2, 277, 615 77, 855 225, 681 2, 504 73, 897 8, 070	2, 787, 244 2, 773, 131 160, 611 17, 028 1, 700 2, 131, 049 17, 583 444, 926 234 12, 054 2, 059	1, 844, 225 1, 815, 814 178, 018 47, 493 2, 520 897, 975 205, 354 483, 819 26, 117 2, 294	2, 522, 981 2, 497, 228 222, 279 7, 430 374 1, 850, 846 38, 651 375, 744 1, 902 25, 600	2, 700, 151 2, 684, 017 189, 973 23, 599 3, 456 1, 773, 200 63, 632 622, 864 7, 293 12, 684 3, 450		817, 902 810, 778 66, 577 4, 837 988 397, 282 10, 917 329, 472 5, 272 1, 852	1, 021, 932 985, 646 154, 691 16, 934 74 639, 951 148, 438 25, 288 270 35, 473 813	285, 504 284, 670 24, 755 192 240, 848 920 17, 778 177 894	895, 704 392, 836 43, 840 3, 696 217 341, 844 2, 616 245 378 2, 854 14	3, 102, 518 2, 991, 744 602, 210 46, 884 1, 054 1, 757, 323 393, 478 189, 952 110, 718 56	9, 605, 018 9, 328, 489 1, 263, 192 151, 218 1, 591 4, 540, 146 371, 712 2, 999, 385 1, 245 201, 597 14, 932	3, 864, 590 3, 720, 869 598, 657 104, 798 918 2, 359, 665 628, 263 27, 713 143, 303 413	12 13 14 15 16 17 18 19 20 21
38, 429 1, 389 29, 949 1, 560 5, 531 8, 085 30, 151 10, 942 6, 868 4, 018 56	289, 285 5, 893 104, 279 7, 423 171, 690 20, 134 31, 112 46 216, 614 57, 668 775 597	479, 063 3, 490 180, 785 14, 087 280, 721 28, 020 55, 428 144, 312 121, 468 21, 869 624 461	45, 141 150 39, 196 1, 050 4, 745 10, 299 121, 935 16 27, 729 19, 373 8, 143 103	159, 385 7, 671 55, 747 7, 753 88, 214 23, 873 144, 303 67 46, 727 34, 933 11, 175 802	282, 762 7, 249 236, 198 8, 205 31, 110 41, 516 93, 501 160 56, 533 44, 944 10, 772 464 353	70, 027 3, 720 47, 905 2, 166 16, 236 16, 747 234, 170 818 25, 68 454 6, 847 176		63, 708 1, 377 55, 171 2, 713 4, 447 8, 501 66, 866 5 10, 350 6, 617 3, 561 131	104, 787 3, 702 71, 047 117, 689 12, 259 22, 768 1, 609 270, 012 60, 214 8, 560 717	27, 520 2, 953 17, 959 840 5, 768 5, 914 1, 829 1, 310 1, 026 263 3 18	58, 470 868 24, 160 5, 102 28, 340 5, 917 30 5, 701 3, 925 1, 725 35 18	362, 035 2, 389 338, 536 6, 623 14, 487 65, 526 32, 165 206, 084 163, 052 39, 703 1, 679 1, 650	1, 820, 676 19, 732 372, 879 9, 810 1, 418, 255 100, 703 64, 397 9 554, 476 440, 379 97, 234 11, 659 5, 204	375, 533 4, 361 329, 102 18, 816 23, 194 75, 814 5, 072 1 289, 250 239, 189 47, 982 1, 490	23 24 25 26 27 28 29 30 31 32 33 34 35
10, 715 4, 468 2, 611 68	213, 043 141, 569 55, 562 13, 728	195, 791 150, 617 52, 488 10, 556	33, 380 13, 057 4, 585 1, 045	69, 788 39, 010 8, 622 3, 292	78, 039 36, 893 14, 630 138	36, 333 16, 883 4, 081 4, 975		14, 821 6, 683 2, 583 2, 911	74, 303 48, 600 22, 070 601	2, 587 529 207	7, 306 2, 948 1, 264 1	270, 100 190, 566 52, 515 35	645, 584 358, 229 145, 010 31, 552	364, 291 238, 638 79, 195 306	36 37 38 39

COUNTY TABLE XI.—FARM MORTGAGE DEBT, 1930; AND

	ITEM (See definitions in Introduction)	THE STATE	Adams	Alamosa	Arapahoe	Archuleta
1 2 3 4 5	All farms operated by owners	38, 42 15, 74 20, 01 52. 2, 66	1 4' 76 1 56.	70 124 00 160	877 319 507 57.8 51	295 191 91 30, 8
5 67890112134 112134 11451671890222 2344 2562789	Farms operated by full owners	26, 92 12, 00 2, 907, 01 78, 552, 98 12, 05 38, 926, 21 127, 102, 86 48, 854, 64 38, 4 10, 04 3, 85 32, 3 12, 4 16, 44, 64 1, 279, 87 2, 10 10, 22 3, 074, 13 97, 701, 93 37, 235, 92	9 8 8 8 3 4 6 4 6 1 1 2 112 3 1 2 1 1 2 1 2 1 2 1 2 1 2 1	22 253 355 108 188 21,438 300 848,600 71 155 8 32,555 201 1,624,020 31 528,442 500 36,05 52 14,122 555 47,98 55 17,98 66 4 19 663 80 25,800 50 26,800 50 26,800 50 26,800 50 85 51 1,102,020 71 102,020	51 617 240 26, 697 2, 026, 905 327 49, 668 3, 546, 117 1, 157, 973 32, 65 10, 846 3, 541 71, 41 23, 31 9 1, 813 60, 600 41 42, 952 2, 897, 317 918, 533 31, 70	256 174 47, 884 590, 880 30, 181 424, 785 179, 728 42, 31 5, 983 2, 531 14, 07 5, 96
27 28 29 30 31 32 33 34 35 36 37	Ratio of debt to value per cent Charges on mortgage debt (interest, etc.), 1929 dollars Ratio of charges to debt  FARM TAXES, 1929  Farms operated by full owners number Reporting both total taxes and real-estate taxes per cent reporting acres. Taxes on all farm property dollars Value of land and buildings dollars Taxes on land and buildings only dollars Average, per acre. dollars	2, 542, 23 6. 7 26, 92 21, 93 81. 6, 203, 17 3, 284, 66 185, 735, 47 2, 564, 14	9 8 8 8 8 8 91 126, 4 113, 3 7, 964, 5 97, 5	26, 932 41 6, 99 92 253 44 181 3 71, 5 24 40, 958 56 34, 720 71 1, 974, 605 12 27, 451	61, 350 6. 68 6. 68 6. 68 617 443 71. 8 40, 483 51, 115 4, 289, 542 45, 373 0. 98	256 188 73.4 59, 332 17, 187 848, 285 10, 801 0.18
38 39 40 41 42 43 44	Ratio of taxes to value. per cent Farms operated by full owners owning no other farm land: Reporting both total taxes and real-estate taxes. number Taxes on all farm property. dollars Value of land and buildings. dollars Taxes on land and buildings only dollars Ratio of taxes to value per cent	1, 3 17, 35 4, 796, 20 2, 398, 38 140, 709, 41 1, 881, 11 1, 3	5 6 100, 0 7 91, 5 6 6, 420, 1 7 78, 5	80 150 34 32, 549 93 25, 817 31 1, 511, 365 88 20, 826	1. 06 378 39, 274 39, 630 3, 504, 717 35, 295 1. 01	1. 27 105 48, 776 13, 759 704, 400 8, 866 1. 26
	(See definitions in Introduction)	Denver	Dolores	Douglas	Eagle	Elbert
1 2 3 4 5	FARM MORTGAGE DEBT, 1930  All farms operated by owners	188 84 71 37. 8	165 117 35 21. 2	262 95 155 59, 2	283 152 112 39. 6	787 261 510 64. 8 16
6 7 8 9 10 11 12 13 14 15 16 17 18	Farms operated by full owners	174 79 955 752, 260 61 308 577, 175 227, 325 39, 39 9, 462 3, 727 1, 873, 94 738, 07	118 90 24, 993 176, 010 10, 10 4, 845 35, 120 15, 225 48, 36 2, 195 952 7, 25 3, 14	193 .74 .55, 586 1, 010, 205 108 .68, 711 1, 894, 300 703, 908 37, 16 17, 540 6, 519 27, 57 10, 25	247 131 47, 774 1, 018, 816 99 35, 370 1, 124, 360 446, 155 39, 68 11, 357 4, 507 31, 79 12, 01 1 400	419 172 93, 149 1, 338, 704 238 148, 443 2, 504, 852 33, 87 10, 525 3, 564 16, 87 5, 71
21 22 23 24 25 26 27 28 29	Value of land and buildings dollars.  No mortgage report. number.  Farms operated by full owners owning no other farm land: Reporting both mortgage debt and charges number.  Value of land and buildings dollars.  Amount of mortgage debt dollars.  Ratio of debt to value per cent.  Charges on mortgage debt (interest, etc.), 1929 dollars.  Ratio of charges to debt	45,500 -31 -51 -224 -400,575 -158,225		11 45, 387 1, 159, 910 479, 535 41, 34 31, 644 6, 60	50, 000 16 83 29, 994 934, 360 344, 755 36, 90 25, 492 7, 39	9 213 135,027 2,280,637 773,910 33.93 51,117 6.61
30 31 32 33 34 35 36 37 38	FARM TAXES, 1929  Farms operated by full owners number.  Reporting both total taxes and real-estate taxes number.  Taxes on all farm property dollars.  Value of land and buildings dollars.  Taxes on land and buildings only dollars.  Average, per acre dollars.  Ratio of taxes to value per cent.  Farms operated by full owners owning no other farm land:  Reporting both total taxes and real-estate taxes number.	117 67. 2 536 20, 389 979, 425 16, 066 29, 97 1, 64	118 88 74. 6 25, 188 5, 392 191, 095 3, 742 0. 15 1. 96	193 168 87. 0 116, 893 30, 633 2, 681, 295 21, 941 0. 19 0. 82	247 191 77. 3 71, 142 44, 650 2, 001, 715 29, 024 0. 41 1. 45	419 386 92. 1 227, 285 58, 608 3, 666, 210 42, 302 0. 19 1. 15
39 40 41 42 43 44	Reporting both total taxes and real-estate taxes number acres.  Taxes on all farm property dollars.  Value of land and buildings dollars.  Taxes on land and buildings only dollars.  Ratio of taxes to value per cent.	98 441 15, 431 744, 925 12, 181 1, 64	76 21, 686 4, 399 158, 695 3, 060 1, 93	134 89, 260 22, 237 1, 901, 455 15, 995 0. 84	160 60, 639 34, 147 1, 638, 030 23, 268 1, 42	340 209, 699 52, 541 3, 316, 434 37, 783 1, 14

CHARGES ON MORTGAGE DEBT, AND TAXES, 1929

	1										_
Васа	Bent	Boulder	Chaffee	Cheyenne	Clear Creek	Conejos	Costilla	Crowley	Custer	Delta	
1, 117 359 660 59. 1 98	501 161 243 48. 5	979 461 469 47. 9 49	214 107 101 47. 2	365 102 253 69. 3	24 16 2 8. 3	1, 079 587 307 28, 5 185	426 208 97 22. 8 121	305 121 172 56. 4 12	315 172 127 40, 3	1, 194 585 540 45, 2 69	1 2 3 4 5
693 227 98, 140 1, 505, 755 201, 938 3, 355, 429 853, 786 25, 44 8, 948 2, 277 16, 62 4, 23 8 3, 289 54, 890	328 106 44, 687 800, 891 155 45, 036 1, 859, 080 764, 392 41, 12 11, 994 4, 932 41, 28 16, 97 2	802 399 47, 979 3, 764, 885 35, 091 3, 838, 322 1, 545, 025 40, 25 10, 843 4, 364 109, 38 44, 03	193 98 20,094 601,100 22,699 1,049,830 418,358 39,85 11,411 4,647 40.25 18,43	172 49 19, 944 285, 940 116 92, 879 1, 148, 928 347, 000 30, 20 9, 905 2, 991 12, 37 3, 74	19 14 2,785 107,400 1 160 36,000 700 1,94 36,600 790 225,00 4.38	875 492 55, 258 1, 808, 612 212 33, 582 1, 840, 655 681, 617 37, 03 8, 682 3, 215 54, 81 20, 29	334 167 15, 713 510, 287 71 17, 594 447, 156 166, 787 37, 30 6, 298 2, 349 25, 42 9, 48	167 711, 484 359, 574 88 24, 404 530, 935 358, 797 43, 18 9, 442 4, 077 34, 05 14, 70	251 139 61, 555 588, 875 95 48, 527 760, 416 323, 571 42. 55 8, 004 3, 406 15. 67 6. 67	1, 022 45, 369 2, 677, 740 42, 694 2, 989, 340 1, 175, 491 30, 32 6, 779 2, 606 69, 53 27, 24	6 7 8 9 10 11 12 13 14 15 16 17 18 19 20 21 22
1	10, 140 65	1, 205 39, 000 43	3	7	4	2 785 7,575 169	9, 200 92	8	8, 000 16	20,000 55	20 21 22
261 147, 647 2, 372, 123 514, 553 21, 69 37, 227 7, 23	36, 520 1, 344, 230 524, 867 39. 05 36, 104 6. 88	288 27, 865 3, 036, 115 1, 204, 925 39, 69 78, 515 6, 52	73 15, 415 691, 260 271, 008 39, 20 19, 067 7, 04	99 44, 774 628, 268 222, 525 35, 42 13, 305 5, 98	1 160 36,000 700 1,94 56 8,00	21, 785 1, 106, 390 426, 513 38, 55 30, 414 7, 13	56 6, 652 312, 841 123, 872 39, 60 7, 995 6, 45	65 20, 080 608, 975 249, 447 40. 96 17, 006 6, 82	78 37, 777 603, 948 251, 921 41, 71 16, 147 6, 41	370 34, 684 2, 450, 890 954, 931 38, 96 69, 734 7, 30	23 24 25 26 27 28 29
693 511 73.7 257, 452 47, 999 4, 169, 422 35, 865 0, 14 0, 86	328 228 68. 9 33, 400 38, 526 2, 341, 282 31, 016 0. 37 1. 32	802 647 80.7 76, 492 90, 819 6, 571, 757 79, 867 1. 04 1. 22	193 165 85. 5 33, 416 23, 432 1, 464, 130 17, 987 0. 54 1, 28	172 162 94. 2 112, 868 20, 148 1, 440, 233 14, 986 0. 13 1. 04	19 12 63. 2 2, 531 667 124, 800 477 0. 19 0. 38	875 662 75. 7 88, 163 79, 589 3, 182, 752 58, 614 0. 66 1. 84	334 242 72.5 27, 027 20, 167 919, 234 15, 121 0. 56 1. 64	167 144 86. 2 26, 943 19, 906 965, 898 16, 493 0. 61 1. 71	251 228 90. 8 108, 670 25, 068 1, 330, 160 19, 127 0. 18 1, 44	1, 022 892 87. 3 78, 977 124, 289 5, 423, 750 94, 536 1. 20 1. 74	30 31 32 33 34 35 36 37 38
395 201, 989 36, 507 3, 234, 303 26, 819 0. 83	160 49, 451 25, 090 1, 614, 335 20, 211 1, 25	60, 397 65, 951 4, 938, 620 58, 254 1. 18	144 26, 540 17, 675 1, 076, 060 13, 918 1, 29	133 61, 130 12, 104 866, 073 9, 180 1, 06	10 2, 121 557 111, 800 395 0. 35	396 43,757 41,919 1,787,589 30,520 1.71	153 10, 516 10, 724 600, 550 8, 353 1. 39	112 20, 299 14, 190 681, 653 11, 830 1, 74	177 77, 243 16, 437 967, 412 12, 563 1, 30	744 65, 757 100, 286 4, 348, 080 76, 415 1, 76	39 40 41 42 43
0.83	1. 25	1. 18	1. 29	1.06	0.35	1.71	1. 39	1.74	1.30	1.76	44
El Paso	1. 25   Fremont	1. 18 Garfield	Gilpin	1.06	0.35 Gunnison	Hinsdale	Huerfano	1.74   Jackson	Jefferson	Klowa	44
	<u> </u>		Gilpin 23 16 3		, , , , , , , , , , , , , , , , , , ,	<u> </u>		1	<u> </u>	<u> </u>	1 2 3 4 5
El Paso  862 318 512 59.4 32 59.4 32 75,353 1,976,739 289 117,654 2,926,555 984,254 33,63 10,127 3,406 24,88 8,37 4 13,800	7,008 549 417 41,4 42 799 445 64,631 1,883,325 316 43,176 1,624,910 500,236 34,48 5,142 1,773 37,63 12,98 1 2 3,000	Garfield  716 327 330 46.1 59 612 255,841 1,675,870 275 69,139 2,772,865 1,103,589 39,80 10,083 4,013 40,11 15,96 2,150	Gilpin  23 16 3 13.0 4  18 13 6,161 59,360 7,500 1,500 20.00 7,500 20.00 7,500 20.83 4.17	Grand  191 92 81 42.4 18 129 64 40.576 574,210 48 30,350 571,450 182,850 32,00 11,905 3,809 18,83 6,02 1 50 3,000 3,000	Gunnison  325 143 161 49.5 21 290 13.2 56,846 913,100 1,41 77,083 1,865,440 882,660 47,32 13,230 6,260 24,20 11,45	Hinsdale  39 19 17 43.6 3 31 16 3,963 105,100 128,775 30,450 23.65 9,198 2,175 17.66 4.18	Huerfano  616 349 210 34.1 57 495 227 106.889 1,091,792 163,878 1,230,604 632,256 43.25 7,550 3,265 18.11 5.67 3,878 1,20,804	Jackson  158 51 90 57.00 177 101 88 23,770 169,900 66,310 948,740 351,599 37.06 18,975 7,032 14,31 5,30 2 931 8,000	Jefferson  1, 386 632 702 50.6 52 1, 199 563 61, 330 5, 655, 108 580 59, 922 6, 432, 457 2, 088, 612 32, 16 11, 090 3, 567 107, 35 34, 52 13 88 615, 800	Klowa  388 155 206 53.8 22 216 91 35,822 550,160 106 60,004 850,020 276,476 32,58 8,019 2,608 14,17 4,61 1 64,600	1 2 3 4 5 5 6 7 7 8 9 10 11 12 13 14 15 16 17 18
862 318 512 59, 4 32 75, 333 1, 976, 739 117, 634 2, 926, 655 984, 254 33, 63 10, 127 3, 406 24, 88 8, 37	7,008 549 417 41.4 42 799 4456 64,631 1,883,325 60,236 34,48 5,142 1,773 37,63 12,98	Garfield  716 327 330 46.1 59 612 25,841 1,675,370 2772,865 1,103,589 39,80 10,083 4,013 40,11 15,90	Gilpin  23 16 3 13.0 4 18 18 36,161 59,360 7,500 1,500 20,00 7,500 1,500 20,08 4,17	Grand  191 92 81 42.4 18 129 64 40,576 574,210 27,210 182,850 32,00 11,905 32,00 11,905 18,809 18.83 6.02	Gunnison  325 143 161 49.5 21 290 132 56,846 913,100 141 77,083 1,805,440 882,660 47,32 13,230 6,260 24,20	Hinsdale  39 19 17 43.6 3 31 16 3,963 105,100 14 7,290 128,775 30,450 23.65 9,198 2,175 17.66	Huerfano  616 349 210 34.1 57 495 275 106,889 1,091,792 163,978 1,230,604 632,256 43,25 7,550 3,265 13.11 5.67 3 878	Jackson  158 51 90 57.0 17 101 8 23,770 169,900 66,310 948,740 351,599 27.06 18,975 7,032 14,31 5.30 2981	1, 386 632 702 50. 6 52 1, 199 5, 655, 108 5, 655, 108 59, 922 6, 432, 457 2, 688, 612 32, 16 11, 090 3, 567 107, 35 18	Klowa  383 155 206 53.8 22 216 91 35,822 550,150 60,004 850,020 276,476 32,53 8,019 2,608 14.17 4.61	1 2 3 4 5 6 6 7 8 9 10 11 12 13 14 15 16 17 18
El Paso  862 318 512 59.4 32 75,353 1,976,739 117,654 2,926,655 984,254 33,63 10,127 3,406 24,88 8,37 4 13,800 24 238 95,897 2,211,440 773,045 34,96 51,551	1,008 549 417 41.4 42 799 4455 64,631 1,883,325 61,624,910 500,236 34,48 5,142 1,773 37,63 12,98 1 2 3,000 37 243 32,416 1,239,360 412,604 33,29 28,766	Garfield  716 327 330 46, 1 59 61, 22 59, 841 1, 675, 870 69, 139 2, 772, 865 1, 103, 589 39, 80 10, 083 4, 013 40, 11 15, 96 2, 150 55, 274 2, 265, 200 872, 852 38, 53 63, 087	Gilpin  23 16 18 13 0 4  18 18 16 161 59,360 7,500 1,500 20,00 7,600 1,500 20,83 4,17	Grand  191 92 81 42.4 18 129 64 40,576 574,210 182;850 32.00 11.905 3,809 18.83 6.02 11.905 3,000 168,500 33.23 11,168	Gunnison  325 143 1601 49. 5 21 290 1131 56, 846 913, 100 882, 060 47, 32 18, 230 6, 260 24, 20 11, 45 17 119 59, 798 1, 481, 090 728, 202 40, 17 40, 996	Hinsdale  39 19 17 43.6 3 31 31 31 3,963 105,100 128,775 30,460 23.65 9,198 2,175 17.66 4.18  1 12 5,810 106,075 24,550 22.96 1,701	Huerfano  616 349 210 34,1 57 495 206,889 1,091,792 163,878 1,230,604 532,256 43,255 3,265 18,11 5,67 3 878 12,000	Jackson  158 51 90 57.0 17 101 832 23,770 169,900 948,740 351,599 37.06 18,975 7,032 14,31 5.30 29,31 8,000 111 47 62,010 860,790 332,599 38,64 24,858	Jefferson  1, 386 632 702 50. 6 52 1, 199 61, 330 5, 655, 108 59, 922 6, 432, 457 2, 068, 612 32, 16 11, 090 3, 567 107. 35 34. 52 138 88 115, 800 48, 969 5, 144, 892 1, 729, 367 33, 61 113, 488	Klowa  383 155 206 53.8 22 216 91 35, 822 550, 150 60, 004 850, 020 276, 476 32, 58 8, 019 2, 603 14, 17 4, 61 15, 800 15, 800 18 91 45, 732 670, 570 200, 176 29, 85 13, 583	1 2 3 4 5 6 6 7 8 9 10 11 12 13 14 15 16 17 18 12 12 22 23 24

COUNTY TABLE XI.—FARM MORTGAGE DEBT, 1930; AND

	ITEM (See definitions in Introduction)	Kit Carson	Lake	La Plata ¹	Larimer	Las Animas
	FARM MORTGAGE DEBT, 1930					
$\frac{1}{2}$	All farms operated by ownersnumber Free from mortgage debtnumbernumber	868 269	30 24	762 410	1, 154 ′ 421	1, 242 608
3 4	Mortgagednumber_	569 65. 6	10.0	283 37. 1	668 57. 9	434 . 34.9
5	No mortgage reportnumber_	30	3	69	65	140
6	Farms operated by full ownersnumbernumbernumber	382	24	609	906	862
7 8 9	rree from mortgage deptacres	52, 133	6, 052	328 70, 227	350 70, 994	485 153, 602
10	Value of land and buildings	881, 180 228	73, 235	1, 371, 860 221	4, 012, 095 499	1, 418, 519 261
$\frac{11}{12}$	Value of land and buildings. acres.  Amount of mortgage debt. dollars.  Ratio of debt to value. per cont.	1, 680, 320	1,340 23,000	56, 550 1, 382, 853 575, 190	106, 002 6, 784, 055 2, 699, 697	181, 192 1, 516, 634
13 14	Amount of mortgage debtdollars	604, 222 35. 96	11,500 50.00	41.59	39, 79	510, 899 33, 69
15 16	Average value per farm (land and buildings)dollarsdollarsdollarsdollarsdollarsdollarsdollarsdollarsdollarsdollars	7, 370 2, 650	11,500 5,750	6, 257 2, 603	13, 595 5, 410	5,811 1,957
17 18	Amount of mortgage debt. donars  Ratio of debt to value. per cent  Average value per farm (land and buildings). dollars  Average amount of mortgage debt, per farm dollars  Average value per acre (land and buildings) dollars  Average amount of mortgage debt, per acre dollars  Mortgaged (amount of debt not reported) number	16.83 6.05	17. 16 8. 58	24. 45 10. 17	64. 00 25. 47	8. 37 2. 82
19 20	Mortgaged (amount of debt not reported)number_acres	1 2.200		3 771	5 882	10, 284
20 21 22	Value of land and buildings	25,000 17	3	12,830 57	78,000 52	7,800 112
	Value of land and buildings	189	2	184	399	210
23 24 25 26 27 28 29	Value of land and buildings acres.  Value of land and buildings dollars.  Amount of mortgage debt dollars.  Ratio of debt to value per cent.  Charges on mortgage debt (interest, etc.), 1929 dollars.  Ratio of charges to debt per cent.	89, 687 1, 475, 180	1,340 23,000	40, 354 1, 050, 925	86, 273 5, 116, 073	103, 933 1, 109, 639
26 27	Amount of mortgage debt delta delta delta delta delta delta delta delta delta delta delta delta delta delta delta delta delta delta delta delta delta delta delta delta delta delta delta delta delta delta delta delta delta delta delta delta delta delta delta delta delta delta delta delta delta delta delta delta delta delta delta delta delta delta delta delta delta delta delta delta delta delta delta delta delta delta delta delta delta delta delta delta delta delta delta delta delta delta delta delta delta delta delta delta delta delta delta delta delta delta delta delta delta delta delta delta delta delta delta delta delta delta delta delta delta delta delta delta delta delta delta delta delta delta delta delta delta delta delta delta delta delta delta delta delta delta delta delta delta delta delta delta delta delta delta delta delta delta delta delta delta delta delta delta delta delta delta delta delta delta delta delta delta delta delta delta delta delta delta delta delta delta delta delta delta delta delta delta delta delta delta delta delta delta delta delta delta delta delta delta delta delta delta delta delta delta delta delta delta delta delta delta delta delta delta delta delta delta delta delta delta delta delta delta delta delta delta delta delta delta delta delta delta delta delta delta delta delta delta delta delta delta delta delta delta delta delta delta delta delta delta delta delta delta delta delta delta delta delta delta delta delta delta delta delta delta delta delta delta delta delta delta delta delta delta delta delta delta delta delta delta delta delta delta delta delta delta delta delta delta delta delta delta delta delta delta delta delta delta delta delta delta delta delta delta delta delta delta delta delta delta delta delta delta delta delta delta delta delta delta delta delta delta delta delta delta delta delta delta delta delta delta delta delta delta delta delta delta delta delta delta delta delta delta delta delta delta delta delta delta delta delta delta delta delta delta delta	528, 715 35, 84	11,500 50.00	415, 003 39, 49	2, 107, 447 41. 19	364, 174 32, 82
28 29	Charges on mortgage debt (interest, etc.), 1929	35, 559 6, 73	810 7. 04	28, 270 6, 81	138, 044 6, 55	26, 899 7, 39
	FARM TAXES, 1929		<b> </b>			
30 31	Farms operated by full owners	382 348	2 <del>4</del> 19	609 467	906 751	862 587
32 33 34			79. 2 6, 632	76. 7 113, 460	82. 9 145, 952	68. 1 332, 539
34 35	Taxes on all farm propertydollars	44, 281 2, 487, 245	1, 763 93, 235	54, 250 2, 506, 040	150, 677 9, 677, 610	46, 947 2, 541, 764
36	Taxes on land and buildings only dollars.	35, 543 0. 24	946 0. 14	39, 437 0. 35	124, 167 0, 85	35, 050 0. 11
37 38	Ratio of taxes to valueper cent	1.43	1.01	1. 57	1. 28	1.38
39	Taxes on all farm property acres.  Value of land and buildings	269 125, 031	15 4, 412	374 87, 039	592 115, 929	465 214, 480
40 41 42	Taxes on all farm property dollars dollars	34, 902 2, 013, 530	1,008 53,235	41, 362 1, 943, 940	104, 538 7, 122, 963	31, 947 1, 869, 975
43 44	Taxes on all farm property acres. Value of land and buildings. dollars. Taxes on land and buildings only dollars. Ratio of taxes to value per cent.	28, 176 1, 40	556 1.04	30, 580 1, 57	7,122,903 86,986 1,22	24, 852 1. 33
=	Traile of bases to third	1. 10	1 2.02	2.01	21.20	
	ITEM (See definitions in Introduction)	Phillips	Pitkin	Prowers	Pueblo	Rio Blanco
	(See definitions in Introduction)					
$\frac{1}{2}$	(See definitions in Introduction)	408 97	146 74	744 222	985 404	346 133
1 2 3 4	(See definitions in Introduction)	408 97 284 69.6	146 74 55 37. 7	744 222 476 64. 0	985 404 505 51, 3	346 133 181 52. 3
5	(See definitions in Introduction)  FARM MORTGAGE DEBT, 1930  All farms operated by owners	408 97 284 69.6	146 74 55 37.7 17	744 222 476 64. 0 46	985 404 505 51, 3 76	346 133 181 52.3 32
4 5 6	(See definitions in Introduction)  FARM MORTGAGE DEBT, 1930  All farms operated by owners	408 97 284 69. 6 27	146 74 55 37.7 17	744 222 476 64. 0 46 462 149	. 985 404 505 51, 3 76 720 302	346 133 181 52.3 32 287 117
4 5 6 7 8 9	(See definitions in Introduction)  FARM MORTGAGE DEBT, 1930  All farms operated by owners	408 97 284 69. 6 27 1.53 45 13, 204	146 74 55 37. 7 17 135 68 19, 996	744 222 476 64. 0 46 462 1419 46, 406	985 404 505 51. 3 76 720 302 45, 860	346 133 181 52.3 32 297 117 69, 824 784, 226
4 5 6	(See definitions in Introduction)  FARM MORTGAGE DEBT, 1930  All farms operated by owners	408 97 284 69.6 27 153 45 13,204 475,580	146 74 55 37. 7 17 135 68 19, 906 538, 810	744 222 476 64. 0 46 462 149 46, 409 960, 255 277 89, 139	. 985 404 505 51.3 76 720 302 45,860 1,765,710 360 64,696	346 133 181 52.3 32 287 117 69,824 784,826 142
4 5 6 7 8 9 10	(See definitions in Introduction)  FARM MORTGAGE DEBT, 1930  All farms operated by owners	408 97 284 69.6 27 153 45 13,204 475,580	146 74 55 37.7 17 135 68 19,906 538,810 52 20,757 555.035	744 222 476 64. 0 46 462 149 46, 406 960, 255 277 89, 139	985 404 505 51, 3 76 720 45, 860 1, 765, 710 64, 695 2, 757, 992	346 133 181 52.3 32 287 117 69,824 784,826 142
4 5 6 7 8 9 10	(See definitions in Introduction)  FARM MORTGAGE DEBT, 1930  All farms operated by owners	408 97 284 69.6 27 153 45 13,204 475,580	146 74 55 37.7 17 135 68 19, 906 538, 810 52, 20, 75 555, 035 279, 620 47, 80	744 222 476 64. 0 46 462 149 46, 406 960, 265 277 89, 139 2, 511, 665 1, 074, 613 42, 78	985 404 505 51, 3 76 720 302 45, 860 1, 765, 710 64, 686 2, 757, 992 1, 057, 181	346 133 181 52.3 32 297 117 69,824 784,226 103,209 1,820,995 1,820,995 1,820,995 1,820,995 1,820,995
4 5 6 7 8 9 10	(See definitions in Introduction)  FARM MORTGAGE DEBT, 1930  All farms operated by owners	408 97 284 69.6 27 153 45 13,204 475,580	146 74 55 37.7 17 135 68 19,996 538,810 52 20,757 585,030 47.80 11,251 5,377	744 222 476 64. 0 46 462 149 46, 406 960, 265 277 89, 139 2, 511, 665 1, 074, 613 42, 78	985 404 505 51, 3 76 720 302 45, 860 1, 765, 710 64, 686 2, 757, 992 1, 057, 181	346 133 181 52.3 32 297 117 69,824 784,226 103,209 1,820,995 1,820,995 1,820,995 1,820,995 1,820,995
4 5 6 7 8 9 10	(See definitions in Introduction)  FARM MORTGAGE DEBT, 1930  All farms operated by owners	408 97 284 69.6 27 153 45 13,204 475,580	146 74 55 37.7 17 135 68 19,906 538,810 20,787 585,035 279,620 47.80	744 222 476 64. 0 46 462 149 46, 406 960, 255 277 89, 139	985 404 505 51.3 76 720 302 45,860 1,765,710 64,696 2,767,992 1,057,181 38,83 7,661 2,936 42,63 16,34	346 133 181 52.3 32 287 117 69,824 784,226 142 103,269 1,820,965 715,751 39,31
4 5 6 7 8 9 10	(See definitions in Introduction)  FARM MORTGAGE DEBT, 1930  All farms operated by owners	408 97 284 69. 6 27 1.53 45 13, 204 475, 580 92 34, 376 1, 245, 580 549, 545 44, 12 13, 539 5, 973 36, 23 15, 99 2	146 74 55 37.7 17 135 68 19,906 538,810 52 20,757 585,035 279,620 47.80 11,251 5,377 28,18 13,47	744 222 476 64. 0 46 462 149 46, 406 960, 255 2, 511, 665 1, 074, 613 42. 78 9, 067 3, 879 28. 18 12. 06	985 404 505 51.3 76 720 3802 45,860 1,765,710 64,686 2,757,922 1,057,92 1,057,181 38,38 7,661 2,936 42,63 16,34	346 133 181 52.3 32 287 117 69, 824 784, 226 118, 209 1, 820, 995 715, 751 39, 31 12, 824 5, 041 17. 63 6, 93 1, 705
4 5 6 7 8 9	(See definitions in Introduction)  FARM MORTGAGE DEBT, 1930  All farms operated by owners	408 97 284 69. 6 27 1.53 45 13, 204 475, 580 1, 245, 580 1, 245, 580 1, 245, 580 1, 589 1, 589 2, 23 15, 973 36, 23 15, 99 2, 23 35, 23	146 74 55 37.7 17 135 68 19, 996 538, 810 538, 810 55, 035 279, 620 47. 80 11, 261 1, 261 13, 47	744 222 476 64.0 46 46,40 960,255 277 89,139 2,511,665 1,074,613 42,78 9,067 3,879 28,18 12.08	985 404 505 51.3 76 720 302 45,860 1,765,710 64,696 2,767,992 1,057,181 38,83 7,661 2,936 42,63 16,34	346 133 181 52.3 32 287 117 69,824 784,226 142 103,269 1,820,965 715,751 12,824 5,041 17.63 6.93
4 5 6 7 8 9 10 11 12 13 14 15 16 17 18 19 20 21 22	(See definitions in Introduction)  FARM MORTGAGE DEBT, 1930  All farms operated by owners	408 97 284 69.6 27 153 45 13, 204 475, 580 92 34, 376 1, 245, 580 549, 545 549, 545 54, 580 549, 545 36, 23 15, 99 2 335 3, 750 14	146 74 55 37.7 17 135 68 19,906 538,810 52 20,757 585,035 279,620 47.80 11,261 5,377 28,18 13,47	744 222 476 64. 0 46 462 149 46, 406 960, 255 2, 511, 665 1, 074, 613 42. 78 9, 067 3, 879 28. 18 12. 06 18, 400	985 404 505 51.3 76 720 302 45,860 1,765,710 64,696 2,767,992 1,057,181 2,936 42,63 16,34 3,381 94,100 55	346 133 181 52.3 32 297 117 69,824 142 103,269 1,820,965 715,751 39,31 12,824 5,041 17.63 6,93 17.05 20,005 20,005
4 5 6 7 8 9 10 11 12 13 14 15 16 17 18 19 20 21 22	(See definitions in Introduction)  FARM MORTGAGE DEBT, 1930  All farms operated by owners	408 97 284 69.6 27 153 45 13, 204 475, 580 92 34, 376 1, 245, 580 549, 545 541, 12 13, 539 5, 973 36, 23 15, 99 2 335 3, 750 14 69 25, 287 88	146 74 55 37.7 17 135 68 19,906 538,810 52 20,757 585,035 279,620 47.80 11,261 5,377 28,18 13,47	744 222 476 64. 0 46 462 149 46, 406 960, 255 2, 511, 665 1, 074, 613 42. 78 9, 067 3, 879 28. 18 12. 06 18, 400	985 404 505 51.3 76 720 302 45,860 1,765,710 64,696 2,757,992 1,057,181 38.83 7,661 2,938 42.63 16.34 1,381 94,100 557	346 133 181 52.3 32 287 117 69, 827 142 103, 269 1, 820, 965 715, 751 39, 31 12, 824 5, 041 17. 63 6, 93 17. 63 6, 93 17. 63 17. 63 6, 93 17. 63 17.
4 5 6 7 8 9 10 11 12 13 14 15 16 17 18 19 20 21 22	(See definitions in Introduction)  FARM MORTGAGE DEBT, 1930  All farms operated by owners	408 97 284 69.6 27 153 45 13, 204 475, 580 934, 376 1, 245, 580 549, 545 44, 12 13, 589 5, 973 36, 23 15, 99 25, 287 888, 880 415, 945 446, 79	146 74 55 37.7 135 68 19,906 538,810 20,757 585,035 279,620 47.80 11,251 5,377 28,18 13,47 15	744 222 476 64.00 46 462 149 46,406 960,255 277 89,139 2,511,665 1,074,613 42.78 9,007 28.18 12.06 5 81 81 81 81 81 81 81 81 81 81 81 81 81	985 404 505 51.3 76 720 302 45,860 1,765,710 360 64,696 2,757,992 1,057,181 38.33 7,661 38.33 1,381 94,100 55 31,765 2,936 42.63 1,381 94,100 55 31,765 2,400,382 919,221 38.20	346 133 181 52.3 32 287 117 69, 824 784, 228 142 103, 269 1, 820, 965 715, 751 39, 31 12, 824 5, 041 17. 63 6, 93 1, 705 20, 000 27 123 39, 31 15, 824 1, 508, 665 606, 001 40, 17
4 5 6 7 8 9 10	(See definitions in Introduction)  FARM MORTGAGE DEBT, 1930  All farms operated by owners	408 97 284 69. 6 27 1.53 45 13, 204 475, 580 92 34, 376 1, 245, 580 549, 545 44, 12 13, 539 5, 973 36, 23 15, 99 2 2 335 3, 750 14 69 25, 287 888, 880 415, 945	146 74 55 37.7 17 135 68 19,906 538,810 52 20,757 585,035 279,620 47.80 11,261 5,377 28,18 13,47	744 222 476 64. 0 46 462 149 46, 406 960, 255 2, 511, 665 1, 074, 613 42. 78 9, 067 3, 879 28. 18 12. 06 18, 400	985 404 505 51.3 76 720 35.2 45,860 1,765,710 36,886 2,767,922 1,057,181 38,33 7,661 2,936 42,63 16,34 3,381 94,100 55 31,381 94,100	346 133 181 52.3 32 237 117 69, 824 784, 226 103, 269 1, 820, 905 1, 820, 905 1, 821, 905 39, 31 17, 63 6, 93 1, 705 20, 000 27 27 123 91, 524 1, 508, 565 606, 001
6 7 8 9 10 11 12 13 14 15 16 17 18 19 20 21 22 23 24 25 26 27 28 29	(See definitions in Introduction)  FARM MORTGAGE DEBT, 1930  All farms operated by owners	408 97 284 69. 6 27 153 45 13, 204 475, 580 34, 376 1, 245, 580 549, 545 44, 12 13, 539 5, 973 36, 23 15, 99 14 69 25, 287 888, 880 46, 79 25, 305 6, 08	146 74 55 37.7 17 185 8,90 538,810 52 20,787 585,035 279,620 47,80 11,261 5,377 23,18 13,47 15,377 460,035 225,120 48,94 15,479 6,88	744 222 476 64. 0 46. 462 149, 46, 408 960, 225 89, 139 2, 511, 665 1, 074, 613 42. 78 9, 067 38, 799 28. 18 12. 08 5 5 810 18, 400 31 198 61, 502 1, 772, 725 744, 133 41. 98 50, 714 6. 82	985 404 505 51.3 76 720 3822 45,860 1,765,710 36,88 2,757,922 1,057,181 38,38 7,661 2,936 42,63 16,34 3,381 94,100 55 31,381 94,100 55 2,400,382 919,221 38,20 62,933 6,85	346 133 181 52.3 32 297 117 69, 824 784, 226 142 103, 209 1, 820, 905 715, 751 39, 31 12, 824 5, 041 17. 63 6, 93 6, 93 1, 705 20, 000 27 123 91, 524 1, 508, 505 608, 001 40, 17 43, 336 7, 15
6 7 8 9 10 11 12 13 14 15 6 17 18 19 20 21 22 23 24 25 26 27 28 29 30 30 1	(See definitions in Introduction)  FARM MORTGAGE DEBT, 1930  All farms operated by owners	408 97 284 69. 6 27 1.53 45 13, 204 475, 580 1, 245, 580 5, 973 36, 23 15, 993 36, 23 15, 993 37, 750 14 69 25, 287 888, 880 415, 945 40, 79 25, 305 6, 08	146 74 55 37.7 17 185 69 52 99 538, 810 52 20, 757 585, 035 279, 620 47, 80 11, 251 5, 377 23, 18 13, 47 15 44 17, 317 460, 035 225, 120 48, 94 16, 88	744 222 476 64. 0 46 462 149 46, 406 960, 255 2, 511, 665 1, 074, 613 42. 78 9, 067 38. 79 28. 18 12. 06 18, 400 31 198 61, 802 1, 772, 725 744, 133 41, 98 50, 714 6. 82	985 404 505 51.3 76 720 35,22 45,860 1,765,710 64,696 2,767,921 1,057,181 38,33 7,661 2,936 42,63 16,34 3,381 94,100 55 31,381 94,100 55 2,400,382 919,221 38,20 62,933 6,85	346 133 181 52.3 32 287 117 69, 824 784, 226 103, 269 1, 820, 905 1, 820, 905 1, 821, 905 1, 705 20, 000 27 123 91, 524 1, 508, 565 606, 001 40, 17 43, 336 7, 15
6 7 8 9 10 11 12 13 14 15 6 17 18 19 20 21 22 23 24 25 26 27 28 29 30 30 1	FARM MORTGAGE DEBT, 1930  All farms operated by owners	408 97 284 69. 6 27 1.53 45 13, 204 475, 580 92 34, 376 1, 245, 580 549, 545 44, 12 13, 539 5, 973 36, 23 15, 99 2 2, 335 3, 750 14 69 25, 287 888, 880 415, 945 46, 79 26, 305 6, 08	146 74 55 37.7 17 185 69 99 538, 810 52 20, 757 585, 035 279, 620 47. 80 11, 261 5, 377 28. 18 13. 47 15 44 17, 317 460, 035 225, 120 48. 94 15, 479 6. 88	744 222 476 64. 0 46 462 149 46,406 960,255 277 89,139 2,511,665 1,074,613 42.78 9,067 38,18 12.06 15,400 118,400 31 108 61,802 1,772,723 41,98 50,714 6.82	985 404 505 51.3 76 720 302 45,860 1,765,710 64,696 2,757,931 38,33 7,661 2,938 42,63 16,34 1,381 94,100 55 31,381 94,100 64,696 2,757,93 65,552 2,400,382 99,100 63,933 6,85	346 133 181 52.3 32 297 117 69, 824 784, 226 103, 269 1, 820, 905 1, 821, 905 1, 824 105, 901 17.63 6.93 17.63 6.93 17.05 20, 000 27 123 91, 524 1, 508, 505 606, 001 40, 17 43, 336 7. 15
6 7 8 9 10 11 12 13 14 15 16 17 18 19 20 21 22 22 24 22 27 28 29 30 31 32 23 33 34 35	FARM MORTGAGE DEBT, 1930  All farms operated by owners	408 97 284 69. 6 27 1.53 45 13, 204 475, 580 92 34, 376 1, 245, 580 549, 545 44, 12 13, 539 5, 973 36, 23 15, 99 2 2, 335 3, 750 14 69 25, 287 888, 880 415, 945 46, 79 26, 305 6, 08	146 74 55 37.7 17 185 69 99 538, 810 52 20, 757 585, 035 279, 620 47. 80 11, 261 5, 377 28. 18 13. 47 15 44 17, 317 460, 035 225, 120 48. 94 15, 479 6. 88	744 222 476 64.0 64.0 462 149 46,00 960,255 277 89,139 2,511,665 1,074,613 42.78 9,007 38.18 12.06 18,400 18,400 18,400 18,400 18,400 18,400 18,400 18,400 18,400 18,400 18,400 18,400 18,400 18,400 18,400 18,400 31 198 61,522 462 377 81,6 81,6 116,588 61,433 3,211,710	985 404 505 51.3 76 720 302 45,860 1,765,710 360 64,696 2,757,992 1,057,131 38.33 7,661 38.33 1,381 94,100 55 31,7 54,552 2,400,382 919,221 38.29 62,933 6.85	346 133 181 52.3 32 237 117 69, 824 784, 220 142 103, 269 1, 820, 965 715, 751 39, 31 12, 824 5, 041 17, 63 6, 93 1, 705 20, 000 27 123 91, 524 1, 508, 565 606, 001 40, 17 43, 336 7, 15
6 7 8 9 10 11 12 13 11 15 16 17 18 19 20 21 22 22 22 25 26 27 28 29 30 31 32 33 34 35 36 37	FARM MORTGAGE DEBT, 1930  All farms operated by owners	408 97 284 69. 6 27 153 445, 580 92 34, 376 1, 245, 580 54, 545 44, 12 13, 593 36, 23 15, 99 25, 287 888, 880 416, 945 46, 79 25, 305 6, 08 153 121 179, 1 143, 365 6, 08	146 74 55 37.7 135 68 19,906 538,810 52,20,757 585,035 279,620 47.80 11,251 5,377 28,18 13,47 460,035 225,120 48,94 15,479 6,88 135 118 87.4 39,932 30,725 1,097,675 23,462 0,59	744 222 476 64.00 46 462 149 46,406 960,255 277 89,139 2,511,665 1,074,613 42.78 9,067 28.18 12.06 5 81.0 18,400 31 18,400 31 19,007 18,400 31 19,007 18,400 31 19,007 19,007 19,007 19,007 19,007 19,007 19,007 19,007 19,007 19,007 19,007 19,007 19,007 19,007 19,007 19,007 19,007 19,007 19,007 19,007 19,007 19,007 19,007 19,007 19,007 19,007 19,007 19,007 19,007 19,007 19,007 19,007 19,007 19,007 19,007 19,007 19,007 19,007 19,007 19,007 19,007 19,007 19,007 19,007 19,007 19,007 19,007 19,007 19,007 19,007 19,007 19,007 19,007 19,007 19,007 19,007 19,007 19,007 19,007 19,007 19,007 19,007 19,007 19,007 19,007 19,007 19,007 19,007 19,007 19,007 19,007 19,007 19,007 19,007 19,007 19,007 19,007 19,007 19,007 19,007 19,007 19,007 19,007 19,007 19,007 19,007 19,007 19,007 19,007 19,007 19,007 19,007 19,007 19,007 19,007 19,007 19,007 19,007 19,007 19,007 19,007 19,007 19,007 19,007 19,007 19,007 19,007 19,007 19,007 19,007 19,007 19,007 19,007 19,007 19,007 19,007 19,007 19,007 19,007 19,007 19,007 19,007 19,007 19,007 19,007 19,007 19,007 19,007 19,007 19,007 19,007 19,007 19,007 19,007 19,007 19,007 19,007 19,007 19,007 19,007 19,007 19,007 19,007 19,007 19,007 19,007 19,007 19,007 19,007 19,007 19,007 19,007 19,007 19,007 19,007 19,007 19,007 19,007 19,007 19,007 19,007 19,007 19,007 19,007 19,007 19,007 19,007 19,007 19,007 19,007 19,007 19,007 19,007 19,007 19,007 19,007 19,007 19,007 19,007 19,007 19,007 19,007 19,007 19,007 19,007 19,007 19,007 19,007 19,007 19,007 19,007 19,007 19,007 19,007 19,007 19,007 19,007 19,007 19,007 19,007 19,007 19,007 19,007 19,007 19,007 19,007 19,007 19,007 19,007 19,007 19,007 19,007 19,007 19,007 19,007 19,007 19,007 19,007 19,007 19,007 19,007 19,007 19,007 19,007 19,007 19,007 19,007 19,007 19,007 19,007 19,007 19,007 19,007 19,007 19,007 19,007 19,007 19,007 19,007 19,007 19,007 19,007 19,007 19,007 19,007 19,007 19,007 19,007 19,007 19,007 19,007 19,007 19,007 19,007 19,007 19,007 19,007 19,007 19,007 19,007 19,007 19,007 19,007 19,007 19,007 19,007 19,007 19,007 19,007 19,	985 404 505 51.3 302 45,860 1,765,710 360 64,696 2,757,992 1,057,181 38.83 7,661 38.33 16.34 42.63 16.34 194,100 94,100 94,100 919,21 919,21 62,933 680 987,55 108,378 67,846 4,431,367 57,181 0,53	346 133 181 52.3 32 287 117 69, 824 784, 228 142 103, 209 1, 820, 995 715, 751 39, 31 12, 824 15, 041 17, 63 6, 93 1, 71 70, 70, 70 27 123 1, 508, 565 606, 001 40, 17 43, 336 7, 15 287 242 242 284, 33 183, 923 38, 482 2, 296, 828 33, 225 0, 22
6 7 8 9 10 11 12 13 14 15 16 17 18 19 20 21 22 23 24 22 27 28 29 30 13 2 23 33 34 35 36 37 33	FARM MORTGAGE DEBT, 1930  All farms operated by owners	408 97 284 69. 6 27 153 45 13, 204 475, 580 92 34, 376 1, 245, 580 549, 545 44, 12 13, 539 5, 973 36, 23 15, 99 2, 2 33, 750 14 60 25, 287 888, 880 415, 945 46, 79 25, 305 6, 08 153 179, 1 143, 365 25, 799 1, 593, 480 20, 633 1, 245, 580 1, 245, 799 1, 593, 480 23, 054 0, 53 1, 45	1466 74 55 37.7 17 135 68 19,906 533,810 522,0,757 585,035 279,620 47.80 11,251 15,377 28,18 13,47 15 460,035 225,137 48,94 15,479 6.88 135 118 87.4 39,932 30,725 1,097,575 23,482 0.59 2.14	744 222 476 64.00 46 462 149 46,406 960,255 2,511,665 1,074,613 42.78 9,067 3,879 28.18 12.06 5 5 5 10 18,400 31 18,400 31 18,400 31 41,98 50,714 6.82 41,98 50,714 6.82 3,211,710 50,363 0,43 1,57	985 404 505 51.3 76 720 302 45,860 1,765,710 64,696 2,757,992 1,057,181 38.83 7,661 2,986 42.63 16.34 13.31 1,381 94,100 55 2,400,382 919,221 38.29 62,933 6.85 108,378 720 630 87.5 108,378 44,431,367 57,846 4,431,367 57,846 4,431,367 57,846	346 133 181 52.3 32 287 117 69, 824 784, 226 142 103, 269 1, 820, 905 715, 751 39, 31 12, 824 5, 041 17. 63 6, 93 1 705 20, 000 27 123 91, 524 1, 508, 565 608, 001 40, 17 43, 336 7, 15 287 242 84, 3 163, 923 48, 462 2, 286, 828 33, 225 0, 22 1, 45
6 7 8 9 10 11 12 13 14 15 16 17 18 19 20 1 22 23 24 22 27 28 29 30 13 2 23 33 34 35 36 37 33 39 40	FARM MORTGAGE DEBT, 1930	408 97 284 69. 6 27 1.53 45 13, 204 475, 580 34, 376 1, 245, 580 549, 545 44, 12 13, 539 5, 973 36, 23 115. 99 25, 287 888, 880 416, 79 25, 287 888, 80 416, 79 25, 287 888, 80 416, 79 25, 287 888, 80 417 40, 79 25, 799 1, 593, 480 25, 799 1, 593, 480 25, 054 0, 53 1, 45 1, 46 1,	146 74 55 37.7 135 68 19,906 538,810 532,810 520,757 585,035 279,620 47.80 11,251 15,377 28,18 13.47 15 48,94 15,479 6.88 135 118 87.4 39,932 30,725 1,097,575 23,402 0.59 2.14	744 222 476 64.00 64.00 64.00 64.02 149 960, 255 277 89, 139 2, 511, 665 1, 074, 613 42, 78 9, 087 38, 189 28, 18 12, 06 5 810 18, 400 31 198 61, 802 1, 772, 725 744, 133 41, 98 50, 714 6, 82 377 81, 6 116, 583 3, 211, 710 50, 383 0, 43 1, 57 276 88, 072	985 404 505 51.3 76 720 302 45, 860 1, 765, 710 36, 86 2, 757, 992 1, 057, 181 38, 83 7, 661 2, 936 42, 63 16, 34 16, 34 194, 100 55 31, 381 94, 100 55 2, 400, 382 919, 221 38, 29 62, 938 62, 938 62, 938 108, 378 108, 378 57, 181 0, 53 108, 378 57, 181 0, 53 1, 29 109, 21 109,	346 133 181 52.3 32 287 117 69, 824 784, 226 142 103, 289 1, 820, 995 715, 751 39, 31 12, 824 5, 041 17. 63, 693 1, 705 20, 000 27 123 91, 524 1, 508, 505 606, 001 40, 17 43, 336 7, 15 287 242 84, 3 153, 923 153, 923 153, 923 242 1, 45 197 134, 011
6 7 8 9 10 11 12 13 14 15 16 17 18 19 20 1 22 23 24 22 27 28 29 30 13 2 23 33 34 35 36 37 33 39 40	FARM MORTGAGE DEBT, 1930	408 97 284 69. 6 27 153 45 13, 204 475, 580 34, 376 1, 245, 580 549, 545 44, 12 13, 539 5, 973 36, 23 15, 99 14 69 25, 287 888, 880 46, 79 25, 305 6. 08 153 121 79. 1 43, 365 25, 799 1, 593, 480 20, 53 1, 595 1, 59	146 74 55 37.7 135 68 19,906 538,810 532,810 520,757 585,035 279,620 47.80 11,251 15,377 28,18 13.47 15 48,94 15,479 6.88 135 118 87.4 39,932 30,725 1,097,575 23,402 0.59 2.14	744 222 476 64. 0 46 462 149 46, 406 960, 225 89, 139 2, 511, 665 1, 074, 613 42. 78 9, 067 38. 79 28. 18 12. 08 5 810 18, 400 31 198 61, 802 1, 772, 725 744, 133 41. 98 50, 714 6. 82 462 377 81. 6 116, 558 61, 423 3, 211, 710 50, 383 0, 43 1, 57 276 88, 072 42, 520 2, 255, 480	985 404 505 51.3 76 720 38.2 45,860 1,765,710 64,686 2,757,922 1,057,181 38.38 7,661 2,936 42.63 16.34 1.381 94,100 55 2,400,382 919,221 38.20 62,933 6.85 720 630 87.5 108,784 4431,367 57,181 0.53 1.29 92,115 55,183 1.29	346 133 181 52.3 32 297 117 69, 824 784, 226 1, 820, 995 715, 751 39, 31 12, 824 5, 041 17.63 6, 93 6, 93 1, 705 20, 000 27 715, 751 39, 31 17, 63 6, 93 1, 524 1, 508, 565 608, 001 40, 17 43, 336 7, 15 287 242 84, 33 153, 923 48, 462 2, 286, 828 33, 225 0, 22 1, 45 1, 633 1, 985, 893
6 7 8 9 10 11 12 13 14 15 6 17 8 19 20 21 22 23 24 25 26 7 28 30 31 2 33 34 35 36 37 33 39	FARM MORTGAGE DEBT, 1930	408 97 284 69. 6 27 1.53 45 13, 204 475, 580 34, 376 1, 245, 580 34, 573 36, 23 35, 973 36, 23 37, 750 14 69 25, 287 888, 880 416, 945 46, 79 25, 608 153 121 79. 1 43, 365 25, 799 1, 593, 480 23, 054 0, 63 1, 44 0, 69 1, 1, 1, 1, 1, 1, 1, 1, 1, 1, 1, 1, 1, 1	1466 74 55 37.7 17 135 69 538,810 522,757 585,035 5279,620 47.80 11,261 5,377 23,18 13,47 460,035 226,120 48,94 15,479 6.88 135 118 87.4 125 135 118 87.4 125 135 118 87.4 125 135 135 135 135 135 135 135 135 135 13	744 222 476 64.00 64.00 64.00 64.02 149 960, 255 277 89, 139 2, 511, 665 1, 074, 613 42, 78 9, 087 38, 189 28, 18 12, 06 5 810 18, 400 31 198 61, 802 1, 772, 725 744, 133 41, 98 50, 714 6, 82 377 81, 6 116, 583 3, 211, 710 50, 383 0, 43 1, 57 276 88, 072	985 404 505 51.3 302 45,860 1,765,710 360 64,696 2,757,992 1,057,181 38,83 7,661 38,2936 42,63 1,381 94,100 55 31,7 54,552 2,400,382 919,221 38,20 62,933 6,85 720 630 87,54 44,1,367 57,181 0,53 1,29	346 133 181 52.3 32 287 117 69, 824 784, 229 142 103, 209 1, 820, 995 715, 751 39, 31 12, 824 5, 041 17. 63 6, 93 1, 705 20, 000 27 123 31, 524 1, 508, 565 606, 001 43, 336 7, 15 287 242 284, 3 153, 923 48, 462 2, 296, 828 33, 225 0, 22 1, 45 197 134, 011 41, 633

¹ See footnote, 1, p. 250.

² See footnote, 1, p. 252.

CHARGES ON MORTGAGE DEBT, AND TAXES, 1929—Continued

OTATOES	ON MOILI	=	EI, AND	IAAED,	T						<del></del>	_
Lincoln	Logan	Mesa	Mineral	Moffat	Montezuma	Montrose	Morg	an Ote	ero	Ouray	Park	
776 221 540 69. 6 15	968 295 631 65. 2 42	2, 052 1, 015 971 47.3 66	39 24 4 10.3	662 335 238 36. 0 89	719 323 310 43.1 86	48	817 887 95 88 88 88	882 226 618 70.1	720 278 375 52. 1 67	144 71 69 47. 9	191 103	1 2 3 4 5
314 96 38, 255 589, 460 113, 767 2, 075, 510 607, 530 32, 16 9, 883 3, 170 18, 24 5, 87 1, 205	433 161 52, 783 1, 513, 273 207 96, 677 3, 388, 485 1, 263, 613 37, 29 13, 185 4, 917 35, 05 13, 07	1, 766 889 96, 012 4, 760, 021 102, 260 5, 867, 049	31 19 6, 922 206, 250 2 2, 480 55, 000	494 263 129, 797 1, 286, 960 152 79, 891 990, 775	579 53, 142 1, 003, 651 46, 938 1, 288, 365 510, 927 39, 66 5, 436 27, 45 10, 89	60,7 1,555,0 59,3 2,043,5 890,1 43. 6,9 3,0	39 316 13 352 1, 17 92 124 9 30 4, 60 4, 60	509 137 8, 394 5, 050 347 6, 444 5, 359 2, 40	538 217 39, 677 20, 430 261 62, 354 84, 945 56, 632 42, 52 42, 52 4, 048 39, 85 16, 95	125 62 24, 936 399, 498 60 38, 161 631, 350 221, 020 35, 01 10, 523 3, 684 5, 79		6 7 8 9 10 11 12 13 14 15 16 17 18
32. 16 9, 883 3, 170 18. 24 5. 87 1	5	1, 766 889 96, 012 4, 760, 021 102, 260 5, 867, 049 1, 985, 743 33, 85 7, 225 2, 445 57, 37 10, 42 1, 008 24, 600	2,480 55,000 17,100 31.09 27,500 8,550 22.18 6.90	494 263 129, 797 1, 286, 960 152 79, 891 990, 775 337, 830 34, 10 6, 518 2, 223 12, 40 4, 23		1	8Ö	160	1,069	35. 01 10, 523 3, 684 16. 54 5. 79	640	14 15 16 17 18 19 20
205 7, 125 7	1,000 24 187		10	6,000 78 125	1	1	30	22	59, 100 - 52 - 215	3 54 35 056		20 21 22 23
102, 407 1, 830, 475 585, 970 32, 01 37, 020 6, 32	63, 177 2, 176, 115 871, 475 40. 05 58, 022 6. 66	666 84, 565 4, 549, 364 1, 544, 697 33, 95 109, 103 7, 06	2, 480 55, 000 17, 100 31, 09 1, 216 7, 11	125 67, 748 791, 745 248, 540 31, 39 15, 912 6, 40	186 34, 890 1, 003, 215 391, 792 30, 05 27, 378 6, 99	20 50, 4 1, 555, 7 670, 3 43, 1 50, 6 7.	80 3, 44 32 1, 49 09 22 9 55 9	7, 937 3, 704 6, 214 43, 45 8, 638 6, 59	215 55, 013 20, 625 27, 510 43, 09 54, 918 6, 64	54 35, 956 564, 350 195, 720 34, 68 14, 422 7, 37	699, 414 261, 213 37, 35 16, 409 6, 28	24 25 26 27 28 29
314 292 93. 0 147, 312 41, 384 2, 573, 030 34, 592 0. 23 1. 34	433 76.9 119,083 75,252 3,876,848 61,669 0.52 1.59	1, 766 1, 455 82. 4 181, 746 196, 874 9, 554, 839 157, 766 0, 87 1, 65	31 7 22, 6 3, 850 1, 508 140, 000 959 0, 25 0, 69	494 400 81. 0 206, 149 38, 932 2, 249, 114 26, 879 0. 13 1. 20	434 75. 0 83, 061 54, 887 2, 102, 660 35, 646		39 17 19 29 10 46 8 09 4,70 6 52 71	509 390 76. 6 6, 066 1, 890 1, 537 1, 372 0. 58 1. 31	538 396 73. 6 53, 687 73, 986 54, 980 60, 901 1, 13 1, 82	125 111 88. 8 60, 389 21, 007 972, 448 15, 680 0. 26 1. 61	220 159 69. 4 99, 743 15, 762 1, 335, 359 11, 425 0. 11 0. 86	30 31 32 33 34 35 36 37 38
249 128, 488 35, 111 2, 221, 795 29, 230 1, 32	243 78, 096 50, 760 2, 581, 018 41, 606 1. 61	1, 200 143, 381 151, 889 7, 460, 719 121, 914 1, 63	3, 163 1, 186 110, 000 748 0. 68	312 153, 664 27, 408 1, 662, 880 19, 878 1. 20				290 3, 212 2, 659 6, 082 1, 342 1, 29	279 40, 970 50, 022 97, 685 40, 939 1. 78	102 56, 028 18, 998 880, 448 13, 176 1, 50	131 77, 899 12, 750 1, 124, 659 0, 394	39 40 41 42 43 44
Rio Grande	Routt	Saguache	San Juan 3	San Miguel	Sedgwick	Summit	Teller	Washington	W	eld	Yuma	
437 153 265 60. 6 19	040 265 321 50. 2 54	357 175 149 41. 7 29		204 121 70 34.3 13	277 75 193 69. 7	51 23 26 51. 0	180 110 66 36. 7	1, 023 255 693 67. 7		2, 588 703 1, 685 65. 1 200	1, 254 426 795 63, 4 33	1 2 3 4 5
354 124 30,684 1,719,500 207 54,681,100 1,566,918 33,40 22,662 7,570	490 204 73, 630 1, 084, 391 239 84, 261 1, 887, 283 720, 057 38, 15 7, 897 3, 013 22, 40	278 144 50, 670 1,002,970 104 52,387 1,881,420 599,507 35,65 16,168 5,764 32,10		147 94 35, 967 376, 519 42 20, 663 286, 840 117, 310 40, 90 6, 830 2, 793 13, 88	131 45 14, 902 605, 475 78 25, 647 1, 250, 800 408, 275 408, 264 16, 036 5, 234 48, 77	41 10 5, 404 100, 400 23 11, 747 331, 500 148, 130 44, 68 14, 413 6, 440	147 87 24, 979 270, 015 56 31, 909 371, 540 135, 037 36. 34 6, 635 2, 411 11, 64	395 128 50, 677 828, 949 223 109, 379 1, 531, 676 606, 248 39, 58 6, 869 2, 719 14, 00	13 6	1, 668 485 109, 857 862, 165 1, 027 199, 849 191, 129 176, 132 46, 82 12, 844 6, 014 68, 01	626 250 107, 850 2, 101, 950 357 180, 603 3, 191, 560 1, 232, 763 38, 63 8, 940 8, 453 17, 10	6 7 8 9 10 11 12 13 14 15 16
85. 87 28. 68 6 1, 508 83, 500	8. 55 1 162 2, 500 46	11. 44 3 1, 040 32, 000 27		5. 68	15. 92 1 68 2, 000 7	28. 22 12. 61	4. 23	5. 54 5. 54 1, 226 30, 410	1	30. 90 16 5, 614 149, 970 140	6. 61 4 890 14, 560	16 17 18 19 20 21 22
37, 867 3, 166, 350 1, 101, 113 34. 78 70, 610 6. 41	199 72, 477 1, 500, 905 582, 974 88, 84 40, 820 7, 00	81 39, 447 1, 364, 760 496, 357 36, 37 32, 809 6, 61		31 16, 166 205, 340 82, 110 39, 99 5, 655 6, 89	18, 767 848, 770 292, 710 34, 49 18, 324 6, 26	22 11, 047 311, 500 142, 130 45. 03 8, 334 5. 86	46 23, 369 251, 006 78, 947 31, 45 5, 108 8, 47	182 92, 426 1, 257, 336 508, 275 40, 42 32, 552 6, 40	10, 4,	809 163, 118 005, 384 714, 577 47, 12 311, 546 6, 61	285 145, 578 2, 524, 925 973, 029 38, 54 63, 334 6, 51	23 24 25 26 27 28 29
354 274 77. 4	490 429	278 215		147 103 70, 1	131 119 90. 8	41 39 95. 1	147 107 72. 8	395 367 92. 9		1, 668 1, 355 81. 2	626 523 83. 5	30 31 32 33
70, 428 100, 257 5, 611, 050 82, 028 1, 16 1, 46	87. 6 151, 341 57, 378 2, 968, 664 41, 599 0. 27 1. 40	77. 3 95, 627 47, 152 2, 249, 700 30, 598 0. 32 1. 36		44, 116 14, 365 540, 154 9, 327 0. 21 1. 78	38, 626 28, 076 1, 795, 805 22, 056 0. 57 1. 23	16, 631 5, 789 422, 800 4, 063 0. 24 0. 96	43,796 7,570 504,386 5,907 0.13 1.17	166, 330 46, 119 2, 413, 420 38, 570 0. 23 1. 60	16,	282, 679 300, 637 756, 759 244, 365 0. 86 1. 46	254, 224 87, 883 4, 809, 340 73, 556 0, 29 1, 53	30 31 32 33 34 35 36 37 38

COUNTY TABLE XII.—COOPERATIVE MARKETING AND FARM EXPENDITURES, 1929; FARM MACHINERY, 1920; TENANTS RELATED TO LANDLORD AND CASH RENT PAID, 1930; AND

(See definitions in Introduction)	THE STATE	Adams	Alamosa	Arapa- boe	Archu- leta	Bace
COOPERATIVE MARKETING, 1929 Cooperative marketing:	0.000.417				40.700	
Cooperative marketing:  Value of farm products solddollars	8, 399, 417 6, 783	253, 665 139	300, 073 115	38, 754 32	19, 703 29	3, 7
Value of farm supplies purchased dollars.	- 804, 378	4,818	21, 409 92	2, 200	100	2
Value of all farm products 1 cn farms reporting cooperative salesdollars.	27, 331, 190	421, 654	779, 666	83, 507	63, 473	<b>2</b> 3, 6
FARM EXPENDITURES, 1929						
Expenditures for— Feed (hay, grain, mill feed, etc., "not raised on this farm")————————————————————————————————————	13, 829, 325 31, 212	434, 368	81, 262	441,677	41,082	83, 5
farms reporting- Fertilizer (incl. commercial fertilizer, manure, marl, lime, and ground limestone)dollars_	31, 212 165, 188	1, 124 9, 409	244 843	748 4, 792	197 42	4
formari na manti a a	1 1 101	46 52	11 8	33		
Commercial fertilizer (quantity purchased) tons.  Commercial fertilizer (quantity purchased) tons.  farms reporting.  dollars.  farms reporting.  farms reporting.  farms reporting.  farms reporting.  number.  Farm implements and machinery (including automobiles, trucks, tractors, ctc.) dollars.	749	16	8	30		
Farm labor, exclusive of housework (cash)	21, 549, 844 35, 016	746, 975 1, 114 279, 029	218, 340 321	455, 292 730	70, 260 180	383, 0
Days of labor employed number  Farm implements and machinery (including automobiles, trucks, tractors, etc.) dollars	7, 756, 160	279, 029 511, 206	86, 003 152, 160	164, 726 351, 366	31, 121 46, 285	124, 6 637, 8
farms reporting.	13, 699, 687 22, 834 422, 961	511, 206 728	227	473	92	(
Farm implements and machinery (including automobiles, trucks, tractors, etc.)dollars- farms reporting- Electric light and power (paid to a power company)	6, 548	23, 362 377	939 11	26, 325 290	457 7	7
FARM MACHINERY, FACILITIES, AND ROADS, 1930						
	50 050	1,820	400	1, 226	105	
Farm machinery: Automobilesnumber farms reporting.	52, 258 45, 546 16, 918	1,534	486 416	1,007	185 169	1, 4 1, 8
Motor trucks	16, 918   16, 052	956 865	196 186	389 358	32 30	
Tractorsnumber_	13, 334	602	125	372	15	
Ripotric motors for form work	3 900 1	522 241	114 26	319 170	15	•
farms reporting. Stationary gas engines	2, 289 11, 470	153 564	13 62	-99 252	22	
farms reporting.	9, 970	521	56	222	18	
Farm facilities:  Telephones farms reporting  Water piped into farmer's dwelling house farms reporting  Water piped into bathroom farms reporting  Farms reporting  Farms reporting  Farms reporting  Farms reporting	23, 877	788	181	635	114	
Water piped into farmer's dwelling house	12, 314 6, 183	504 308	187 89	448 282	27 10	
Farmer's dwelling house lighted by electricity	9, 393	468	49	434	15	
All farms number	59 956	1, 912	531	1, 225	389	1, 7
Farms located on— Concrete roadnumber	839	63		31		·
Brick roadnumber Asphalt roadnumber	.} ⊥			<u>2</u>		
Macadam roadnumber_	28 149		2			
Gravel roadnumber_ Sand-clay roadnumber_	14, 262 161	804 27	129	651 2	14	
Sand-clay road number Improved dirt road number Universal dirt road number	22, 602 18, 072	521 383	259 88	158 321	143 209	!
Unimproved dirt roadnumber All other (including not reported)number	3,842	114	53	60	23	
LAND OWNED AND RENTED BY PART OWNERS, 1930						
All land in farms operated by part owners	12,021,491	206, 688	43, 154	193, 220	37,435	465, 4 215, 9
Rented and operated by part ownersacresacresacresacresacresacresacresacresacresacresacresacresacresacresacresacresacresacresacresacresacresacresacresacresacresacresacresacresacresacresacresacresacresacresacresacresacresacresacresacresacresacresacresacresacresacresacresacresacresacresacresacresacresacresacresacresacresacresacresacresacresacresacresacresacresacresacresacresacresacresacresacresacresacresacresacresacresacresacresacresacresacresacresacresacresacresacresacresacresacresacresacresacresacresacresacresacresacresacresacresacresacresacresacresacresacresacresacresacresacresacresacresacresacresacresacresacresacresacresacresacresacresacresacresacresacresacresacresacresacresacresacresacresacresacresacresacresacresacresacresacresacresacresacresacresacresacresacresacresacresacresacresacresacresacresacresacresacresacresacresacresacresacresacresacresacresacresacresacresacresacresacresacresacresacresacresacresacresacresacresacresacresacresacresacresacresacresacresacresacresacresacresacresacresacresacresacresacresacresacresacresacresacresacresacresacresacresacresacresacresacresacresacresacresacresacresacresacresacresacresacresacresacresacresacresacresacresacresacresacresacresacresacresacresacresacresacresacresacresacresacresacresacresacresacresacresacresacresacresacresacres	5,438,509 6,582,982	85, 753 120, 935	17,580 25,574	103, 369 89, 851	23, 721 13, 714	210,
TENANCY						
Proportion of tenancy	34. 5	34. 8	36. 9	27. 8	23, 4	38
1925per cent 1920per cent	30, 9 23, 0	29. 8 27. 7	21.0 24.2	28, 6 23, 6	19. 5 11. 9	2
TENANTS RELATED TO LANDLORD AND CASH RENT PAID, 1939						
All tenants number.	20,692	661	196	341	91	
All tenantsnumber. Tenants related to landlordnumber. Proportion of all tenantsper cent.	3,437 16.6	93   14.1	24 12. 2	35 10. 3	22 24, 2	1
Cash tenants related to landlordnumber.  Cush tenants related to landlordnumber.	4,200	163	68	119	52 12	,
Cash tenants related to landlord	508 12.1	20 12.3	8. 8	5. 0	23, 1	
Cash tenants reporting amount of rentnumbernumbernumbernumbernumber	4,150 501	163 20	68 6	101 5	51 12	
land in farms agres	1 388 879 1	567	1,600	1, 838 2, 635	5,406	
rent per year, total_dollars_	187, 137 374	7,310 366	2, 810 468	2,635 527	3,775 315	
average rens per mini-donats	1.00 3,103	12, 89 124	1, 76 45	1. 43 72	0. 70 37	0
Not related to landlord	1 202 202	15,029	14, 587	17, 193	11,750	23,
Not related to landlord average rent per arm donars.  Not related to landlord number land in farms acres.	1,200,200	61, 757	28, 768 639	41,609 578	9, 664 261	8,
rent per year, total_dollars_average rent per farm_dollars_average rent per farm_dollars_average rent per acre_dollars_number_land in farmsacres_rent per year, total_dollars_average rent per farm_dollars_average rent per year, total_dollars_average rent per year, total_dollars_average rent per year, total_dollars_average rent per farm_dollars_average rent per fa	1,263,262 1,256,209 405	498	1, 97	2. 42 24	0.82	0.
average rent per farmdollars  Relationship not reported.  Average rent per farmdollars	405	4.11				i,
average rent per farmdollars  Relationship not reported average rent per acredollars	405	4. 11 19 408	17 128	222	39	
average rent per farmdollars  Relationship not reported	405	4. 11 19	17	222 29 13. 1	39 10 25, 6	
average rent per farmdollars  Relationship not reported.  Average rent per farmdollars	405	4. 11 19 498 78	17 128 18	222 29	10	
Relationship not reported average rent per farm dollars average rent per farm dollars.  Relationship not reported average rent per acre dollars.  All other tenants — number number Proportion of all other tenants — per cent MOVEMENT OF FARM POPULATION, APRIL 1, 1929, TO MARCH 31, 1930	405 0. 90 546 16, 492 2, 920 17. 8	4. 11 19 498 78 14. 7	17 128 18 14.1	222 29 13. 1	25. 6	1
Relationship not reported average rent per farm dollars. Relationship not reported average rent per acre_dollars. All other tenants — number. Other tenants related to landlord	405 0. 90 546 16, 492 2, 920 17. 8	4. 11 19 498 78 14. 7	17 128 18	222 29	10	1,

¹ Sold, traded, or consumed by operator's family.

FACILITIES, ROADS, AND LAND OWNED AND RENTED BY PART OWNERS, 1930; TENANCY, 1930, 1925, AND MOVEMENT OF FARM POPULATION, APRIL 1, 1929, TO MARCH 31, 1930

Bent	Boulder	Chaffee	Cheyenne	Clear Creek	Conejos	Costilla	Crowley	Custer	Delta	Denver	Dolores	Douglas	Eagle	Elbert	
38, 026 130 2, 900 20 676, 799	51, 942 51 2, 950 19 160, 095	23, 609 41 436 4 77, 578	45, 737 75 4, 007 17 218, 698	3,850 2 5,835	101, 012 124 13, 063 104 425, 322	39, 717 63 4, 687 28 108, 168	63, 614 170 5, 562 9 754, 022	198 2 40 1 2, 342	248, 669 353 24, 265 111 1, 009, 592	77, 341 44 4, 612 14 85, 104		12, 208 7 1, 180 3 32, 239	47, 789 20 4, 944 24 88, 363	101, 816 166 12, 419 76 482, 027	1 2 3 4 5
386, 311 463 1, 232 18 22	432, 504 987 3, 688 35 23 12	47, 834 170 216 6 4	107, 232 367	6, 920 24	99, 343 393 104 3	32, 417 261 1, 651 6	211, 263 398 1, 033 19 29	50, 600 213 645 4 16	277, 693 1, 036 2, 586 61 36	110, 423 115 14, 706 89 81	16, 527 99	145, 753 262 75 1 2	104, 702 205 131 5	163, 293 661 150 2	6 7 8 9
386, 311 403 1, 232 18 22 13 366, 376 459 147, 266 251, 036 2, 150 23	505, 540 945 169, 219 271, 543 525 21, 775 484	57, 011 188 25, 297 62, 665 123 2, 658 54	110, 282 350 42, 098 171, 934 318 1, 158	4, 168 13 1, 622 2, 711 7 193 6	385, 957 580 139, 030 139, 408 260 4, 234 95	2 121, 519 266 49, 692 103, 342 189 1, 537 33	211, 263 398 1, 033 19 29 19 375, 040 433 127, 545 129, 609 287 3, 995 72	101, 281 228 38, 905 123, 147 151 206 3	50 45 529, 976 1, 052 175, 119 214, 270 472 8, 858 295	110, 423 115 14, 706 89 81 23 175, 512 63, 863 20, 413 61 9, 357	12, 994 68 5, 727 44, 829 64 48	200, 616 277 81, 966 116, 249 192 7, 218 13	2 199, 795 249 69, 915 75, 975 149 2, 461 33	182, 624 665 87, 777 318, 238 593 447 9	6 7 8 9 10 11 12 13 14 15 16 17 18
862 744 107 102 141 131 19 17 254 232	1, 466 1, 197 498 476 307 283 144 113 275 237	232 201 92 80 40 36 25 14 66	611 541 149 148 204 176 2 2 126	33 24 10 10 1 1 3 3 16	821 753 219 212 143 132 17 14 97 84	348 315 96 94 80 69 5 4 02 50	562 515 118 112 85 82 32 24 77 70	260 232 148 142 57 48 10 3 107 84	1, 353 1, 241 397 384 80 79 60 41 242 203	156 128 113 105 13 13 67 48 39	105 101 36 35 33 31 	506 366 119 112 180 160 35 18 258	289 259 97 92 39 38 4 4 34 31	1, 269 1, 053 178 178 443 421 20 16 323 277	19 20 21 22 23 24 25 26 27 28
357 91 51 50 882	905 569 310 606 1, 473	118 88 59 75 307	117 55 14 13 625	17 14 9 13	186 150 102 150	95 42 23 39 648	147 112 43 87 626	114 49 17 14 406	1, 002 528 244 386 1, 744	135 136 94 138 257	32 1 1 3 194	283 158 85 41 438	112 89 49 44 374	548 191 78 57 1, 241	29 30 31 32 33
127 1 479 219 42	910 10 227 118 87	99 120 79 0	40 5 361 207 12	9 7 16 2	12 71 877 242 265	74 377 103 93	84 421 104 17	85 122 170 29	1 396 642 605 100	7 95 1 29 43 80	1 123 61 9	1 126 8 169 72 20	46 116 179 33	1 41 31 654 415 99	34 35 36 37 38 39 40 41 42
305, 090 97, 573 207, 517	42, 578 20, 519 22, 059	10, 183 5, 917 4, 266	209, 489 104, 994 104, 495	2, 139 640 1, 499	62, 038 29, 028 33, 010	15, 667 5, 609 10, 058	141, 562 47, 333 94, 229	87, 772 57, 058 30, 714	29, 849 15, 222 14, 627	795 48 747	31, 525 19, 133 12, 392	83, 288 50, 344 32, 944	42, 011 22, 508 19, 503	439, 129 234, 301 204, 828	43 44 45
42. 4 36. 4 21. 9	32. 5 35. 3 28. 7	29, 0 16, 6 22, 4	40. 2 29. 0 14. 1	14. 7 25, 0 22. 2	. 24. 3 21. 6 18. 6	32, 1 12, 2 25, 1	48. 7 45. 7 29. 1	21.9 13.1 13.6	29. 8 25. 9 25. 1	23. 3 11. 7 28. 0	14. 9 2. 8 1. 6	36. 8 28. 7 21. 2	20. 9 22. 9 19. 6	35, 9 32, 6 20, 1	46 47 48
374 49 18.1 54 6 11.1 53 6 1,505 1,326 221 0.88 35 21,404 17,659 505 0.83 12 320 43 13.4	479 99 20. 7 137 13 9. 5 137 13 1, 362 3, 740 288 2. 75 93 8, 080 43, 159 464 6. 34 31 342 86 25, 1	89 20 22, 5 41 3 7.3 41 1 1 24 41, 250 417 5.12 38 6, 989 14, 504 388 2.08	261 38 15.1 30 4 13.3 30 4 4,960 830 208 0.17 25 16,960 4,507 180 0.27 1 1 221 34 15.4	20.0 2 2 2 620 310 165 0.50	356 95 26.7 111 14 12.6 111 14 2,000 3,730 208 1.78 80 10,787 29,810 373 2.76 17 245 81 33.1	208 57 27. 4 69 8 11. 6 68 8 792 2, 832 354 3. 58 52 21, 738 22, 147 426 1. 02 8 139 49 35. 3	305 25 8.2 43 6 14.0 14.0 872 2,539 423 2,91 34 24,408 30,420 895 1.25 3 202 19	89 28 31.5 46 10 21.7 45 10 4,496 4,063 4,063 4,063 4,063 13,004 34 27,783 13,004 382 0.47 1 43 18	519 64 12.3 161 20 12.4 159 19 2,102 5,674 2299 2.70 122 9,371 85,939 295 3.84 18 358 44 12.3	60 9 15.0 47 6 12.8 47 6 37 2,980 497 80.54 30 464 7,831 261 16.88 113 3 28.1	29 8 27.6 12 16.7 27 727 215 108 0.28 9 1,962 492 55 0.25 17 6 35.3	161 80 18.6 104 16 15.4 106 9,184 6,395 400 0,70 80 0,70 80 4,41 239,810 498 0,90 8 57 14	78 11 14.1 20 20 20 10,095 531 1,71 1 58 81 11,19.0	446 116 25.8 86 11 12.8 86 11 9,828 5,535 603 0.56 72 63,991 31,183 433 0.49 360 104 28.9	49 50 51 52 53 54 55 56 57 58 59 60 61 62 63 64 65 66 67 68
372 106 188 57	395 113 249 71	121 34 79 23	140 54 44 19	12 4 6 3	127 42 68 27	94 28 29 9	117 38 46 24	65 34 66 28	139 51 119 53	110 26 10 4	95 28 27 14	148 49 131 41	60 26 50 19	220 84 174 68	70 71 72 73

COUNTY TABLE XII.—COOPERATIVE MARKETING AND FARM EXPENDITURES, 1929; FARM MACHINERY, AND 1920; TENANTS RELATED TO LANDLORD AND CASH RENT PAID, 1930; AND

(See definitions in Introduction)		El Paso	Fremont	Garfield	Gilpin	Grand	Gunnis
COOPERATIVE MARKETING, 1929							
Cooperative marketing: Value of farm products sold	dollars	44,740	15, 343	56, 070 30		4,000	2,04
Value of farm supplies purchased	farms reportingdollars	76 2, 177	25 260	4, 296			
Value of all farm products 2 on farms reporting cooperative sales	farms reporting	11 178, 978	88, 208	19 $127.341$		4,750	13, 2
Expenditures for—			24 604	100 400	2 2/5	<b>70.011</b>	
Expenditures for— Feed (hay, grain, mill feed, etc., "not raised on this farm")	farms reporting.	446, 937 799	211, 384 787	162, 406 459	3, 217 28	70, 911 175	88,
Fertilizer(incl. commercial fertilizer, manure, marl, lime, and ground	limestone)dollars	4, 144 27	12, 039 92	790 17	3 1	200	
Commercial fertilizer (quantity purchased)  Farm labor, exclusive of housework (eash)	tarms reportingtons	67	31	10	(³) 1	3	
Farm labor, exclusive of housework (cash)	farms reportingdollars	25 468, 269	38 202, 163	343, 025	2,902	118, 770	149,
Dans of labor applicated	farms reporting	666 180, 461	579 85, 387	613 126, 759	16 1, 762	172 50, 576	66,
Days of labor employed	ctors, etc.)dollars	246, 325	107,098	116, 058 311	5,659	39, 467 82	75,
Electric light and power (paid to a power company)	farms reportingdollars	489 6, 569	280 16, 118	4,011	17 75	31	2,
Electric light and power (paid to a power company)	farms reporting	93	474	73	1	1	
FARM MACHINERY, FACILITIES, AND ROADS, Farm machinery:	1930						
Automobiles	number	1, 331	873	760	18	188 165	
Farm machinery: Automobiles  Motor trucks	farms reporting number	1, 160 392	801 385	687 193	15 8	165 53 49	
Therefore	farms reporting	351 324	361 41	188 56	8	49 17	
Tractors	farms reporting	299	40	54	1	16	
Electric motors for farm work	farms reporting	64 38	34 29	24 20		. 10 5	
Electric motors for farm work  Stationary gas engines	number_	277	97 85	100 86	10 9	100 78	.
		230	i				
Telephones Water nined into farmer's dwelling house	farms reporting	526 337	446   329	483 259	13 6	116 41	
Water piped into bathroom  Farmer's dwelling house lighted by electricity.	farms reporting.	197	180	111 124	3	30 22	,
		156	523	- 1	1		
All farms	number	1, 463	1, 270	1, 015	34	229	
Farms located on— Concrete road	number	49					<b>-</b> -
Asphalt road	number	2					
Macadam road Grayel road	number	328	9 453	83	<u>-</u> -	24	ļ
Sand-clay road	number	3	423	602	12	124	
Improved dirt road. Unimproved dirt road. All other (including not reported)	number_	843 205	285	269	21	74	
	li-	33	100	61		7	
LAND OWNED AND RENTED BY PART OWNERS,		101		10 100	6 445	100 545	٣.
All land in farms operated by part owners	acres	404, 419   182, 342	149, 578 58, 801	42, 439 20, 041	2, 618 1, 138	103, 547 48, 585 54, 962	50, 29,
Owned and operated by part owners.  Rented and operated by part owners.	acres	222, 077	90, 777	22, 398	1, 480	54, 962	21,
· · · · · · · · · · · · · · · · · · ·							
Proportion of tenancy	1930per cent	37. 7	18.5	27. 3	23. 5	12.2	1
	1925per cent 1920per cent	31. 7 24. 0	17. 2 16. 5	23. 5 19. 0	21.3 24.4	14.9 15.8	
TENANTS RELATED TO LANDLORD AND CASH RENT							
		551	235	277	8	28	
All tenants Tenants related to landlord. Proportion of all tenants.	number_	112	42	46	1	. 7	
Cash tenants related to landlord	number.	20. 3 144	17. 9 130	16. 6 131	12.5	25.0 10	2
Proportion of all cash tenants	per cent	20	17	16 12. 2	20.0	30.0	. 2
Cash tanguts reporting amount of rent	numberl	13.9 144	13. 1 130	131	5	9	
Related to landlord	land in farmsacres	20 16, 786	17 1,694	16 2. 278	500	3 470	1,
		10, 145	3,903	2, 278 7, 850	150	1, 275	3,
rent averag averag Not related to landlord rent	ge rent per acre_dollars	507 0. 60	230 2.30	491 3. 45	150 0, 30	425 2.71	1
THOS TRIBUTED SO INDUSTRICT	land in farmsacres	115 73, 871	98 10, 450	94 13, 929	1,815	2, 039	9,
rent averag averag Beletienship not reported	per year, total_dollars	53, 148	26, 238	31, 799	796 199	1, 690 423	14,
Relationship not reported	e rent per acredollars	462 0. 72	268 2, 51	338 2. 28	0.44	0.83	1
		9 407	15 105	21 146	3	· 18	
All other tenants Other tenants related to landlord Proportion of all other tenants	number	92	25	30		4	
MOVEMENT OF FARM POPULATION, APRIL 1, 1929, TO M	· L	22. 6	23.8	20. 5		22. 2	1
MUVEMENT OF FARM POPULATION, APRIL 1, 1929, TO M  ersons who moved—	EEOH 01, 1990	. [					
To farms from cities, villages, or other incorporated places.	number_	282 98	266 92	180 62	20 7	20 13	
From farms to cities, villages, or other incorporated places	arms reporting	225 99	195 66	33 15	16 5	11 7	
Fight father to divide timesco, or other most person pareconnections.							

¹ See footnote, 1, p. 250.

FACILITIES, ROADS, AND LAND OWNED AND RENTED BY PART OWNERS, 1930; TENANCY, 1930, 1925, MOVEMENT OF FARM POPULATION, APRIL 1, 1929, TO MARCH 31, 1930—Continued

Hins- dale	Huerfano	Jackson	Jefferson	Kiowa	Kit Carson	Lake	La Plata ¹	Larimer	Las Animas	Lincoln	Logan	Mesa	Mineral	Moffat	_
	4, 900 5 30 1 12, 402		80, 312 44 8, 212 21 140, 547	33, 196 86 897 12 219, 601	291, 032 396 55, 881 323 918, 502		36, 452 58 843 16 161, 857	199, 876 68 834 13 784, 939	11, 720 12 2, 710 6 29, 594	94, 191 135 8, 223 57 392, 105	447, 279 292 12, 279 132 1, 294, 234	957, 790 901 186, 485 319 2, 343, 379		46, 049 96 7, 632 79 150, 836	1 2 3 4 5
3, 599 27	101, 721 390	108, 994 144	524, 717 1, 299 11, 531 198 85	79, 049 315	137, 616 595 175 4	13, 799 32 315 2	129, 954 677 263 9	1, 210, 434 1, 198 7, 897 94	260, 394 877 2, 426 25 39	192, 216 600	849, 825 831 1, 712 24 18	341, 616 1, 394 46, 847 282 182	7, 541 34	120, 938 415 125 2 4	6 7 8 9
12, 223 31 5, 531 8, 864 18 01	115, 180 342 57, 919 78, 322 205 1, 271 23	197, 609 155 77, 533 70, 496 112 873 4	520, 765 1, 061 189, 217 268, 088 518 37, 231 706	89, 918 291 35, 162 160, 813 232 777 10	189, 023 741 58, 635 343, 281 649 1, 392 22	16, 732 25 7, 154 5, 032 14 145	144, 188 536 67, 299 163, 386 338 3, 280 42	94 112 72 1, 163, 482 1, 249 380, 595 506, 296 739 27, 585 391	11 368, 646 746 175, 153 247, 103 456 1, 917 28	158, 811 663 64, 606 252, 362 497 831 13	773, 973 1, 269 265, 819 592, 622 863 4, 025 54	789, 873 1, 655 264, 804 335, 390 848 17, 727 500	21, 651 42 8, 069 5, 424 9	2 232, 099 376 91, 718 112, 058 272 573 12	6 7 8 9 10 11 12 13 14 15 16 17 18
35 28 10 9	508 462 168 162 100 91 13 9 68 55	182 161 32 31 10 9 10 97 78	1, 621 1, 346 774 688 240 220 206 146 323 293	548 492 101 94 133 118	1, 505 1, 359 407 391 548 480 8	24 20 21 18 	705 654 158 156 93 88 30 17 131	1, 950 1, 583 713 684 510 463 188 139 543 455	1, 138 1, 055 333 316 168 158	1, 169 1, 043 318 313 495 436 17 13 182	1, 904 1, 674 652 626 741 665	1, 988 1, 813 500 481 167 163 75 51 333 299	38 34 13 11 4 4	524 487 120 116 101 98 16	19 20 21 22 23 24 25 26 27 28
2 2 13 11	1				241 233	7		ſ	6 91 81	167	43 440 396 892			126 107	1
24 8 4 4	98 51 27 37	108 38 18 30	894 846 534 876	71 37 5 12	404 299 78 48	8 9 1 5	294 121 51 76	1, 146 626 399 555	160 102 28 100	480 170 67 57	371 143 173	1, 421 466 248 597	17 7 5 5	162 55 25 17	29 30 31 32
44	760	203	1, 817 52	579	1, 630	44	1, 161	1,838 89	1,758 13	1, 232	1, 845 5	2, 685 64	50	797	33 34 35
12	55	7 2	20 14 1, 145 2	17 14	101	28	102	4 987	255 14	59	379 22 810 515	74 580	22	31	34 35 36 37 38 39 40 41 42
7 20 5	202 472 31	7 2 85 102 7	206 249 129	282 220 46	975 509 45	6 8 2	561 457 41	304 330 124	255 14 588 796 92	858 232 83	810 515 114	843 941 163	1 18 9	209 519 38	40 41 42
4, 665 2, 741 1, 924	198, 645 99, 117 99, 528	137, 335 68, 644 68, 691	32, 873 14, 231 18, 642	180, 257 84, 265 95, 992	388, 276 177, 338 210, 943	5, 809 4, 629 1, 180	123, 211 47, 215 75, 996	274, 045 158, 628 115, 417	971, 727 396, 732 574, 995	689, 986 251, 009 438, 977	441, 333 205, 020 236, 313	80, 059 46, 363 33, 696	2, 646 1, 676 970	253, 201 103, 240 149, 961	43 44 45
11. 4 7. 9 2. 5	18. 2 15. 4 10. 1	9. <u>4</u> 10. 3 6. 6	21. 4 19. 1 23. 6	33. 3 32. 5 15. 9	46. 0 40. 2 22. 9	29, 5 22, 2 20, 0	33. 5 28. 0 21. 4	36. 0 36. 2 30. 4	28. 1 17. 3 15. 7	36. 4 27. 8 14. 3	46. 0 44. 9 32. 7	21. 1 20. 9 21. 3	12.0 18.5 17.6	16. 1 9. 4 7. 1	46 47 48
1,600 950 476 0.59	138 27 19.6 68 13 19.1 60 13 5,461 1,926 1,926 39 15,344 7,080 14 70 14 20.0	19 3 15.8 8 1 12.55 8 1 1,120 1,000 0.89 0.89 4,140 3,550 710 0.86 2 11 2 18.2	27	193 31 10.1 26 1 1 3.8 26 21 1,600 150 0.09 20 11,980 2,928 146 0.24 67 30 18.0	750 134 17.99 32 2 6.3 3 11 240 40 0.17 27 17, 845 7, 104 263 0.40 3 718 132 18.4	15. 4 12 2 16. 7 12 2 320 240	389 79 20.3 176 21 11.9 174 20 3,240 3,942 197 1.22 146 32,858 36,642 251 1.12 251 1.12 251 251 252 27.2	661 103 15. 6 101 16. 8 100 15. 4, 798 9, 879 2.06 20, 484 44, 638 4620 0.74 13. 560 87 15. 5	494 77 15. 6 164 18 11. 0 160 18 18, 213 6, 086 338 0. 33 125 125, 470 22, 137 0. 22 0. 22 17 330 59 17. 9	448 84 18.8 47 7 14.9 47 7 3,360 669 96 0.20 39 31,621 7,106 182 0.22 1 401 77 19.2	849 98 11. 5 60 8 13. 3 60 8 763 4, 770 596 6, 25 44 9, 911 21, 921 478 2, 12 8 789 90 11. 4	563 83 14.7 155 16 10.3 155 16 1, 943 3, 733 1, 92 118 8, 784 25, 463 216 2.90 21 408 67 16.4	6 1 16.7 7 3.1 33.3 1 160 100 0.63 2 326 535 208 1.64	128 10 7.8 50 3 6.0 50 3 1,430 905 102 0.21 46,176 17,928 437 0.39 78 79.0	49 50 51 52 53 54 56 69 69 69
10 5 5 2	180 59 61 21	17 7 17 10	355 136 133 59	61 25 53 18	215 87 176 73	1 1	330 108 181 66	424 144 350 111	404 141 122 49	95 38 97 37	291 96 238 85	544 205 210 99	29 15 27 12	110 45 59 24	70 71 72 73

COUNTY TABLE XII.—COOPERATIVE MARKETING AND FARM EXPENDITURES, 1929; FARM MACHINERY, AND 1920; TENANTS RELATED TO LANDLORD AND CASH RENT PAID, 1930; AND

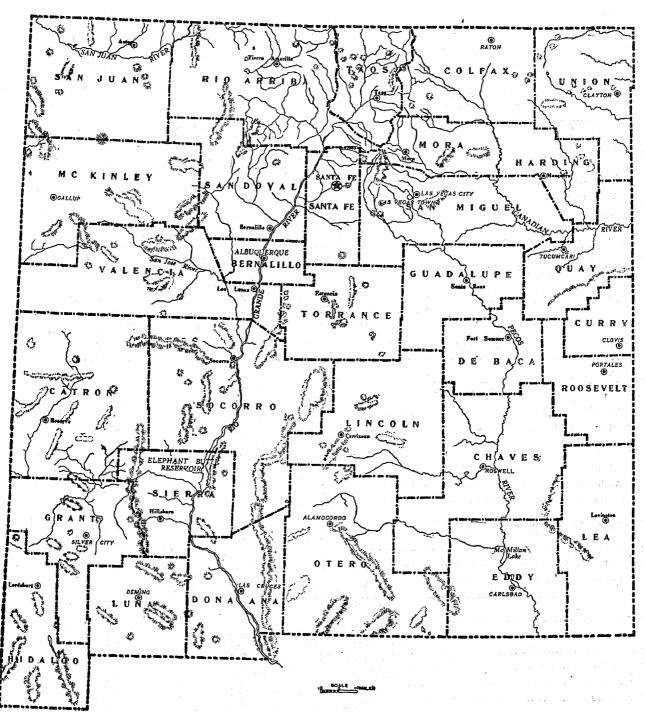
ITEM (See definitions in Introduction)		Monte- zuma	Mon- trose	Morgan	Otero	Ouray	Park
COOPERATIVE MARKETING, 1929							
Cooperative marketing: Value of farm products sold  Value of farm supplies purchased  Value of all farm products? on farms reporting cooperative sales	dollars	5, 730	387, 641	293, 620	85, 492	6, 161 14	19, 9
Value of form supplies purchased	farms reporting dollars	13 2, 275	359 39, 603	133 25, 551	217 1,820	618	
Value of all form products 2 on forms reporting connective sales	farms reporting	31, 327	25 <b>7</b> 1, 343, 112	46 1, 831, 399	874, 718	58, 513	77,5
FARM EXPENDITURES, 1929 Expenditures for—	3-11	85, 763	178, 610	878, 989	463, 073	34, 506	68, 8
Feed (hay, grain, mill feed, etc., "not raised on this farm")		402	658	878	767	101	1
Fertilizer (incl. commercial fertilizer, manure, marl, lime, and ground lim	estone)dollars farms reporting	25 1	2, 227 48	1, 604 18			•
Commercial fertilizer (quantity purchased)  Farm labor, exclusive of housework (cash)	farms reporting		12 25	3	52 31		
Farm labor, exclusive of housework (cash)	dollars	171, 843 452	390, 371 819	874, 520 1, 018	785, 457 856	39, 622 117	209,
Days of labor employed. Farm implements and machinery (including automobiles, trucks, tractor	rarms reporting.	72, 771 146, 667	167, 640	295, 568	287, 076	17, 574 28, 884	85,
Farm implements and machinery (including automobiles, trucks, tractor	s, etc.)dollars farms reporting	1 268	154, 871 414	511, 991 736	260, 665 504	65	53,
Farm implements and machinery (including automobiles, trucks, tractor  Electric light and power (paid to a power company)	ferms reporting	1, 624	7, 715 207	10, 530 105	20, 427 235	748 13	
FARM MACHINERY, FACILITIES, AND ROADS, 19		054	1 050	. , , ,	1 177	146	
Automobiles	farms reporting.	654 595	1, 056 975	1, 571 1, 385 570	1, 177 1, 036	129	
Motor trucks	farms reporting	134 132	309 304	570 541	273 255	22 21	
Tractors	number	119 113	304 77 71	460 431	180 169	10 9 5 5	
Electric motors for farm work	nizmber	19	63 44	87	87 71	5	
Stationary gas engines	iarms reporting	10 53	121	64 488 420	302	24	
		51	99		260	20	
Farm facilities: Telephones Water piped into farmer's dwelling house Water piped into bathroom Farmer's dwelling house lighted by electricity.	farms reporting	222 57	716 252	880 297	632 184	75 31	
Water piped into bathroom	farms reporting	21 56	115 249	172 205	90 306	17 19	ļ
Farmer's dwelling house lighted by electricity	iarms reporting			-			
All farms	number	978	1, 318	1, 569	1, 298	178	
Farms located on— Concrete road. Brick road. Asphalt road. Macadam road. Gravel road. Sand-clay road. Improved dirt road. Unimproved dirt road.	number			87	18.		
Asphalt road	number						
Macadam road	number.	82	684	280	401	42 1	
Sand-clay road	number number	411	109	574	454	97	
Improved dirt road. Unimproved dirt road. All other (including not reported)	number	447 38	474 50	530 95	323 101	35 3	ļ
LAND OWNED AND RENTED BY PART OWNERS, 19							
		80, 781	50, 165	299, 770	233, 613	24, 405	335,
All land in farms operated by part owners	acres	38, 170	29, 562	142, 915	113,970	9, 091	145
Rented and operated by part owners	acres	42, 611	20, 603	156, 855	119, 643	15, 314	189,
TENANCY			·	Ì	}		
Proportion of tenancy	1930per cent 1925per cent	26.1 22.5	36. 8 36. 4	43. 5 43. 4	43.8 31.6	18. 5 19. 1	
	1920per cent	17.1	27, 9	27. 2	31.0	18, 9	
TENANTS RELATED TO LANDLORD AND CASH RENT PA	LID, 1930						
All tenants	number_	255	485	683	568	33	
Tenants related to landlord	number per cent	28 11.0	48 9, 9	96 14.1	68 12. 0	12 36.4	
Cash tenants.  Cash tenants related to landlord.	number	97	77	39	112 10	12 5	
Proportion of all cash tenants	per cent	6. Ž	7, 8 76	5, 1 39	8. 9 112	41.7 10	
Proportion of all cash tenants	number	6	6	2	10	5	Į.
	er year, totaldollars	832	460 1,800	196	1, 309 6, 499	367 815	5 2
average 1	ent per farm_dollars	139	300 3, 91	98 0.45	650 4.96	163 2, 22	1: 1
Not related to landlord	and in farmsacres_	83 43, 057	5, 665	27 8, 434	78 17, 755	5 777	
rent p	er year, total_dollars_	19, 259 232	18, 119	12,432	43, 373	1,075	15
rent p average sverege	cent per sarm_dollars rent per acre_dollars	0.45	275 3. 20	460 1.47	556 2, 44	215 1.38	1.
Deletionship met venerted	namhar	8	408	10 644	24 456	21	1
All other tenants related to landlord.  Proportion of all other tenants	number.	13. 9	42 10. 3	94 14. 6		33. 3	
		10.8	10.0	12.0			
MANTEREDITE OF THE PROPERTY AND TO A 1000 MAY 3 F A 1	MAN 91, 1290	I	1		1 '		
MOVEMENT OF FARM POPULATION, APRIL 1, 1929, TO MAI			,	1	1		i
MOVEMENT OF FARM POPULATION, APRIL 1, 1929, TO MA:  Persons who moved—  To farms from cities, villages, or other incorporated places	number	237 74	179 56 90	311 89 184	262 98 232	16 10 6	

sold, traded, or consumed by operator's family.

FACILITIES, ROADS, AND LAND OWNED AND RENTED BY PART OWNERS, 1930; TENANCY, 1930, 1925, MOVEMENT OF FARM POPULATION, APRIL 1, 1929, TO MARCH 31, 1930—Continued

		1					<del></del>									=
Phillips	Pitkin	Prowers	Pueblo	Rio Blanco	Rio Grande	Routt	Saguache	San Juan i	Fan Miguel	Sedg- wick	Sum- mit	Teller	Washing- ton	Weld	Yuma	
438, 115 253 33, 724 180 977, 603	21, 625 14 2, 437 20 81, 282	51, 179 214 3, 555 27 1, 000, 388	86, 206 108 110 2 301, 237	3,700 4 1,017 2 7,937	928, 297 234 71, 410 201 2, 183, 455	21, 745 18 5, 245 4 85, 870	486, 539 84 31, 149 64 984, 324		3, 361 9 445 5 30, 403	65, 381 20 6, 580 19 127, 756	250 1 736	3, 100 3 50 1 5, 999	108, 832 185 9, 223 79 452, 178	453, 553 221 78, 738 116 1, 570, 856	1, 132, 423 873 90, 227 721 2, 945, 884	1 2 3 4 5
68, 594 313 190 2 5	14, 150 03	281,866 618 1,560 26 29	532, 402 769 7, 544 80 49	114, 063	248, 881 449 1, 623 12 9	125, 930 429 19 3	181, 150 343 15 1 (³)		47, 456 134	136, 564 307 840 5 7	9, 734 34	37, 012 142	233, 547	1, 489, 607 2, 805 10, 409 81 118	258, 232 1, 119 5 1	6 7 8 9 10
166, 750 496 53, 016 457, 198 479 1, 231 16	63, 263 115 26, 473 25, 131 42 566 15	371, 050 745 151, 051 363, 193 560 4, 978 41	49 25 696, 104 825 268, 754 302, 693 458 44, 363 877	211, 550 248 82, 266 75, 349 119 821 11	5 693, 308 605 246, 251 265, 491 340 6, 463 113	215, 116 561 79, 889 126, 464 275 1, 359 25	1 377, 293 375 139, 371 162, 026 237 2, 174 31		50, 735 123 20, 713 33, 614 73 271 6	281, 922 421 89, 217 290, 855 314 2, 366 38	25, 304 42 10, 089 10, 799 24	23, 411 118 10, 403 27, 343 73 60 2	255, 699 909 98, 365 375, 609 739 733 20	3, 887, 393 4, 041 1, 238, 057 1, 908, 980 2, 816 70, 372 820	478, 426 1, 357 144, 422 625, 133 1, 094 956 23	11 12 13 14 15 16 17 18
862 719 309 296 500 424 32 23 177 162	120 115 21 21 14 13 9 7 20	1, 345 1, 175 171 163 282 259 30 15 220 201	1, 215 1, 070 526 488 292 209 215 140 338 258	303 280 60 59 35 32 7 4 51	781 611 405 878 245 229 132 71 196	620 568 111 110 100 96 24 18 164	503 425 217 201 114 97 16 13 123		155 145 47 47 18 18 1 1 39 38	595 500 272 261 363 298 41 28 93	54 42 7 7 5 4	145 128 72 68 16 15 5 5	1, 655 1, 468 539 524 619 551 17 16 379 327	5,747 4,730 2,338 2,237 1,851 1,851 784 562 1,822 1,585	2, 038 1, 838 606 585 569 513 38 37 290 278	19 20 21 22 23 24 25 26 27 28
475 271 100 115 766	96 62 32 24 180	358 149 39 83 1,382	438 265 118 422 1, 473	180 68 35 28 433	435 282 181 190 730	398 136 55 62 928	279 176 86 63 557		58 35 14 9 263	222 171 61 90 560	24 5 3 2 61	33 29 14 17 238	647 313 85 69 1,753	2, 617 1, 089 631 1, 045 5, 457	1, 054 583 195 145 2, 113	29 30 31 32 33
			2		11									11		35 36 37
212	26 144	251 709	371 365 560	58 1 183	109 485 92	73 345	79 1 313		35 65	191 204 141	1 36	107 40	209 1 847	2,076 11 1,545	401 838	36 37 38 39 40 41 42
265 80	10	349 73	106	160 31	33 =====	471 39	109 55		156 7	24	22 2	40 81 10	614 59	1, 545 1, 413 302	838 789 85	42
174, 077 84, 424 89, 653	6, 058 4, 813 1, 245	209, 663 98, 250 111, 413	803, 936 227, 280 576, 658	77, 476 42, 511 34, 965	37, 251 20, 280 18, 971	179, 364 79, 794 99, 570	104, 744 52, 749 51, 995		83, 969 44, 969 39, 000	154, 294 75, 471 78, 823	7, 334 3, 455 3, 879	53, 737 20, 434 33, 303	648, 932 310, 807 338, 125	888, 563 414, 180 474, 383	580, 970 321, 449 259, 521	43 44 45
46. 2 44. 8 36. 8	18. 9 23. 5 16. 8	45, 2 87, 9 29, 1	31. 3 31. 2 19. 6	16. 6 13. 7 7. 3	38. 8 34. 8 31. 8	28. 9 23. 0 14. 3	30. 2 28. 3 26. 6		21. 7 7. 1 10. 5	50. 4 48. 3 34. 5	9.8 14.5 6.9	21. 4 16. 1 24. 0	41. 1 30. 3 18. 2	52. 0 50. 3 35. 4	39. 7 36. 5 21. 3	46. 47 48
354 102 28.8 22 2 9.1 22 2.2	34 8 23. 5 9 2 22. 2 9	625 68 10.9 64 7 10.9 63	461 64 13. 9 182 27 14. 8 182 27	72 13 18. 1 26 3 11. 5	283 62 21. 9 55 12 21. 8 55	268 42 15.7 94 9 9.6 90	168 32 19. 0 56 10 17. 9 55		57 7 12. 3 21 	282 48 17. 0 17 1 5. 9 17	6 1 16.7 3 1 33.3 3	51 6 11.8 20 2 10.0 20 20	720 129 17. 9 -29 5 17. 2 29	2, 837 453 16. 0 178 24 13. 5 176 24	838 218 26. 0 50 8 16. 0 49	49 50 51 52 58 54 55 56
480 415 208 0.86 20 7,940 9,140 457	687 750 375 1, 09 7 2, 723 3, 340 477	1, 396 5, 693 813 4. 08 51 23, 894 22, 615 443	10, 610 11, 361 421 1, 07 110 89, 059 69, 975 636 0, 79	3,593 948 316 0,26 20 18,773 13,465 673 0,72 46 10	2, 783 4, 455 371 1, 60 39 10, 648 29, 443 755 2, 77	2,880 2,840 316 0.99 65 48,959 34,274 527 0.70	3, 097 3, 943 394 1. 27 35 14, 175 16, 552 473 1. 17		20 8,139 4,384 219	1, 280 1, 360 1, 360 1, 06 10 2, 677 5, 162 516 1, 93	80 100 100 1. 25 2 840 900 450 1. 07	20 21,080 375 188 0.35 5,180 2,279 152 0.44 3	11, 560 3, 706 741 0. 32 22 17, 035 5, 520 251 0. 32	13. 5 176 24 8, 683 10, 555 440 1. 22 134 37, 101 68, 116 471 1, 70 18 2, 669 429 16. 1	12, 520 3, 704 529 0. 30 39 10, 200 18, 083 464	49 50 51 52 53 54 55 56 57 58 69 61 66 67 68
1. 15 332 100 30. 1	1, 23 25 6 24, 0	0, 95 5 561 61 10, 9	0, 79 45 279 37 13. 3	0, 72 3 46 10 21, 7	2.77 4 228 50 21.9	16 174 33 19. 0	1, 17 10 112 22 19, 6		0, 54 36 7 19, 4	1, 93 6 265 47 17, 7	3	0, 44 3 31 4 12, 9	0. 52 2 691 124 17. 9	18 2,659 429 16.1	0. 94 3 788 210 26. 6	66 67 68 69
35 14 50 16	24 14 20 11	310 100 210 60	475 138 168 63	98 40 61 25	240 78 146 43	216 81 290 102	95 39 111 46		23 11 9 6	30 14 40 16	27 10 28 7	26 13 16 9	222 79 146 61	1,596 465 1,081 300	194 68 95 36	70: 71 72: 73.

**NEW MEXICO**Counties, Principal Cities, Rivers, and Mountains



#### AGRICULTURE-NEW MEXICO

STATE TABLE 1 .-- FARMS AND FARM PROPERTY: 1930, 1925, 1920, 1910, AND 1900

[Figures not exactly comparable because of different dates of enumeration]

ITEM	1930	1925	1920	1910	1900
(See definitions in Introduction)	(April 1)	(January 1)	(January 1)	(April 15)	(Jụne 1)
Farms, totalnumber	31,404	31,687	29, 844	35, 676	12,311
Owners number. Full owners number. Part owners number. Managers number.	24, 740	26, 005	25, 756	33, 398	10, 674
	19, 930	21, 415	21, 533	30, 417	10, 176
	4, 810	4, 590	4, 223	2, 981	498
	334	256	433	321	483
Tenantsnumber  Cash tenants'number  Other tenantsnumber	6, 330	5, 426	3, 655	1, 957	I, 154
	1, 528	1, 082	1 894	1 440	1 271
	4, 802	4, 344	2, 761	1, 517	883
Approximate land area of Stateacres	78, 401, 920	78, 401, 920	78, 401, 920	78, 401, 920	78, 401, 920
Land in farms, totalacres	30, 822, 034	27, 850, 325	24, 409, 633	11, 270, 021	5, 130, 878
In farms operated by—         .acres.           Owners.         .acres.           Full owners.         .acres.           Part owners.         .acres.           Managers.         .acres.	21, 856, 825 6, 336, 817 15, 520, 008 5, 350, 383	19, 800, 356 6, 938, 511 12, 861, 845 4, 732, 575	17, 854, 006 8, 949, 423 8, 904, 583 3, 862, 989	7, 095, 901 (2) (2) (2) 3, 195, 759	2, 421, 403 1, 658, 637 762, 766 2, 282, 612
Tenants acres Cash tenants acres Other tenants acres	3, 614, 826	3, 317, 394	2, 692, 638	978, 361	426, 863
	1, 789, 190	2, 160, 188	1 1, 862, 612	(²)	1 334, 178
	1, 825, 636	1, 157, 206	830, 026	(²)	92, 685
Value of specified farm property:  Land and buildings	207, 859, 492	174, 916, 929	221, 814, 212	111, 830, 999	20, 888, 814
	180, 721, 208	152, 033, 329	196, 341, 050	98, 806, 497	17, 328, 709
	27, 138, 284	22, 883, 600	25, 473, 162	13, 024, 502	3, 565, 105
	12, 906, 727	8, 712, 473	9, 745, 369	4, 122, 312	1, 151, 610
Specified kinds of livestock:           Horses.         number.           Mules.         number.           Cattle.         number.           Milk cows.         number.           Swine.         number.           Chickens 3.         number.	141, 123	186, 573	182, 686	179, 525	131, 153
	22, 935	30, 837	20, 369	14, 937	5, 311
	1, 055, 327	1, 266, 688	1, 300, 335	1, 081, 663	991, 859
	57, 391	39, 383	37, 805	42, 445	16, 775
	65, 592	55, 431	87, 906	45, 409	20, 426
	961, 474	937, 041	713, 937	509, 890	4 156, 853

¹ Includes renters paying a fixed quantity of products ("standing renters" prior to 1925).
² Figures not available.

STATE TABLE 2.—SPECIFIED CROPS AND VEGETABLES HARVESTED FOR SALE; AND CHICKEN EGGS AND CHICKENS: 1929, 1924, 1919, 1909, AND 1899

(See definitions in Introduction)	1929	1924	1919	1909	1899
pecified crops:  Corn barvested for grain  Wheat threshed  Oats threshed for grain  Barley threshed  Barley threshed  acres  bushels  acres  bushels  acres  bushels  acres	216, 501 3, 822, 545 319, 808 4, 431, 748 20, 828 453, 362 7, 788	165, 354 2, 175, 042 207, 632 2, 331, 586 35, 034 548, 107 7, 648	227, 167 4, 737, 182 135, 185 2, 437, 213 40, 029 1, 085, 311 8, 976	85, 999 1, 164, 970 32, 341 499, 799 33, 707 720, 560 2, 131	41, 34 677, 30 37, 90 603, 30 15, 84 342, 77
Bushels    Hay	145, 976 173, 487 321, 921 136, 700 90, 805 4, 097 318, 991 1, 609 251, 085	90, 600 204, 780 475, 081 108, 488 58, 584 1, 198 51, 200 55, 60, 391	194, 059 223, 621 394, 007 10, 666 5, 309 3, 070 110, 740 605 67, 987	43, 490 177, 377 331, 683 790 206 6, 230 295, 255 211 18, 831	24, 16 82, 6- 186, 18 1, 12 72, 6
pecified vegetables harvested for sale: 1  Beans (snap or string) - acres.  Cabbages - value of cropdollars  Cantaloupes and muskmelons - acres.  Celery - value of cropdollars  acres  value of cropdollars  acres  value of cropdollars  acres  value of cropdollars  acres  value of cropdollars  acres  value of cropdollars  acres  value of cropdollars  acres  value of cropdollars  acres  value of cropdollars  acres  value of cropdollars	631 36, 093 857 94, 539 1, 516 170, 472 18, 538 412 22, 786	(3) (3) (3) (3) (4) (3) (4) (4)	70 8, 019 377 56, 828 1, 022 142, 481 9, 041 91 7, 272	386 6, 105 106 15, 034 491 38, 095 49 13, 500	(*) (5) (6) (7) (7) (7) (7) (7) (7) (7) (7) (7) (7
Lettuce	243 25, 521 426 57, 451 140 11, 202 1, 965 264, 028 880 108, 061 665	1, 239 (3) (4) (5) (6) (7) (7) (7) (7) (7) (7) (7) (7) (7)	30 6, 854 170 30, 049 90 9, 547 551 80, 629 373 39, 505 491	1 20 97 8, 640 16 396 260 17, 228 34 5, 466	(1) 27, 5 (2) (3) (4) (5)
Tomatoes value of crop_dollars	264, 028 880 108, 061	(3)	373 39, 595	34 5, 466	1

The data for 1909 are not comparable with other years; they include figures only for farms reporting 1 acre or more of vegetables raised for sale or for home use,
 Including green Lima beans prior to 1929.
 Not reported.

Over 3 months old, 1930, 1910, and 1900. Includes guinea fowls.

⁴ Muskmelons.
5 Including estimates for incomplete reports.
6 Poultry eggs.
7 Poultry of all kinds.

STATE TABLE 3.—TENANCY, VALUE OF FARM PROPERTY, FARM MORTGAGE DEBT, AND SPECIFIED KINDS OF LIVESTOCK: 1930, 1925, 1920, 1910, AND 1900

ITEM	1930	1925	1920	1910	1900
(See definitions in Introduction)	(April 1)	(January 1)	(January 1)	(April 15)	(June 1)
Tenancy: All farmsnumberper centper cent	31, 404	31, 687	29, 844	35, 676	12, 311
	20. 2	17. 1	12, 2	5. 5	9. 4
Value of farm property. dollars Land and buildings. dollars Implements and machinery. dollars Domestic animals, chickens, and bees ' dollars.	293, 137, 906	236, 300, 563	325, 185, 999	159, 447, 990	53, 767, 824
	207, 859, 492	174, 916, 929	221, 814, 212	111, 830, 999	20, 888, 814
	12, 996, 727	8, 712, 473	9, 745, 369	4, 122, 312	1, 151, 610
	72, 281, 687	52, 671, 161	93, 626, 418	43, 494, 679	31, 727, 400
Farm mortgage debt: All farms operated by owners. Free from mortgage debt. Mortgaged. Proportion of farms mortgaged No mortgage report. No mortgage report. No mortgage report.	5, 727 23, 1 3, 358	26, 005 (3) 6, 897 26. 5 (3)	25, 756 16, 650 6, 257 24, 3 2, 849	33, 398 31, 382 1, 775 5, 3 241	² 11, 469 10, 655 246 2. 1 568
Farms operated by full owners	19, 930 3, 623 1, 765, 797 32, 747, 651 10, 025, 523 30, 61	21, 415 4, 828 2, 583, 582 31, 214, 602 11, 578, 571 37, 09	21, 533 4, 331 (2) 43, 085, 327 11, 178, 034 25, 94	30, 417 1, 397 (3) 10, 683, 233 2, 590, 282 24, 25	00000
Average per mortgaged farm— Value of land and buildings	9, 039	6, 465	9, 948	7, 647	(3)
	2, 767	2, 398	2, 581	1, 854	(3)
Specified kinds of livestock:       number         Sheep and lambs       number         Goats and kids       number         Asses and burros       number         Bees (hives)       number	2, 291, 426	1, 743, 079	1, 640, 475	3, 346, 984	4, 899, 487
	296, 187	240, 087	226, 862	412, 050	224, 136
	3, 192	(³)	5, 937	11, 852	15, 902
	15, 803	(³)	15, 733	10, 052	6, 164

[&]quot;All livestock," prior to 1930.

STATE TABLE 4.—COOPERATIVE MARKETING; AND SPECIFIED FARM EXPENDITURES, CROPS, AND LIVE-STOCK PRODUCTS: 1929, 1924, 1919, 1909, AND 1899

(See definitions in Introduction)	1929	1924	1919	1909	1899
Cooperative marketing:					
Value of farm products solddollarsdollars	2, 531, 299	3, 253, 861	1, 047, 105	(1)	8
Value of farm supplies purchaseddollars	170, 487	138, 526	220, 026	(1)	(1)
Specified farm expenditures:  Fad (hav grein mill feed ata "not relead on this form")  dellare	8, 816, 339	3, 346, 644	5, 370, 823	1, 527, 037	(1)
Feed (hay, grain, mill feed, etc., "not raised on this farm")dollars	0, 010, 000	0, 510, 011	0, 010, 020	1, 021, 031	
ground limestone] dollars Farm labor, exclusive of housework (cash) dollars	98, 520	88, 101	113, 483	25, 371	2,880
Farm labor, exclusive of housework (cash)dollarsdollars	6, 556, 566	4, 933, 522	5, 259, 834	2, 985, 826	2 1, 951, 110
pecified crops:	167, 257	175, 033	112, 419	20, 766	3,349
Navy, pinto, kidney, Lima, and other ripe field beans 3acres_bushels_	1, 624, 842	(1)	850, 334	85, 795	36, 022
Broomcorn	38, 636	(i)	13, 113	4,470	14
Sorghums harvested for grainacres	12, 310, 950	Ö	13, 113 5, 275, 998	644, 892	5,800
Sorgnums harvested for grainacres	183, 343	134, 069	154, 505	63, 763	138
Apples trees not of bearing age number trees of bearing age number trees of bearing age number.	2, 857, 836 64, 381	2, 325, 993 80, 291	4 3, 845, 062 167, 097	4 544, 371 914, 254	(1) 4, 473
trees of bearing age number	444, 819	596, 603	687, 799	542, 528	483, 157
bushels harvested	1, 135, 652	750, 343	939, 102	417, 143	142, 332
Cherries not of bearing age number	13, 118	(1) (1) (1)	12, 544	26, 818	(1)
trees of bearing agenumber bushels harvested	27, 545	( <u>1)</u>	28, 173	21, 925	18, 296
Peaches trees of bearing agenumber  Peaches trees not of bearing agenumber  bushels harvested  trees of bearing agenumber  bushels harvested	11, 735 33, 266	١	11, 985 36, 923	6, 384 5 184, 466	5, 228
trees of bearing age number	92, 933	131,973	154, 968	⁵ 136, 191	117,003
bushels harvested	108, 783	54, 643	198, 346	5 32, 533	5 76, 204
	4,615	38, 846	ſ 19,428	100, 201	(1)
trees of bearing agenumbor bushels harvested	26, 883 58, 254	(1)	1 49,315 65,542	37, 220 29, 435	39, 877 14, 777
Plums and prunestrees not of bearing aga_number_	12, 882	1 ''	7 10,040	42, 351	(1) 14, 111
trees of bearing age_number_	36, 357	56, 431	1 43,766	51, 257	48, 296
Plums and prunestrees not of bearing aga_number_trees of bearing age_number_bushels harvested	23, 200	(1)	30,047	15, 528	18, 492
Grapesvines not of bearing age_number	106, 020		31,432	122, 387	(4)
vines of bearing age number.	625, 057	451,576	280, 419	250, 076	468, 951
pounds harvested	2, 165, 107	(i)	1, 003, 356	425, 415	1, 515, 900
Strawberriesacres					
Strawberriesacres_	44 19, 652	20	28	20 35, 634	15.400
inecified livestock products:	. 19, 652	(1)	14, 363	35, 034	15, 400
Dairy products—	100				
pecified livestook products:  Dairy products—  Milk produced 6	24, 490, 921	19, 026, 659	12, 737, 649	10, 959, 063	3, 009, 657
Whole milk sold gailons	4, 775, 948	3, 986, 956	1, 620, 479	1, 036, 922	633, 638
Butter churned on farms pounds Butter sold pounds	1, 320, 818 208, 807	1, 706, 880	1, 404, 138 332, 002	1, 477, 617 410, 634	313, 003 116, 816
Cream sold as butterfat pounds	3, 018, 601	1, 218, 835	682, 973	11, 248	(1)
Cream sold as butterfat pounds Cream sold not as butterfat gallons	93, 400	238, 964	198, 098	9, 679	3, 246
Wool				•	
Sheep and lambs shorn 6	1, 920, 706	1, 501, 072	1, 462, 180	7 3, 092, 784	7 3, 659, 417
Mahair—	13, 709, 145	9, 775, 521	8, 300, 804	16, 994, 017	15, 209, 199
Angora goats and kids clipped	186, 124	127, 235	116, 298	7 155, 980	7 55, 76
Mohair and kid hair clipped (unwashed)pounds	716, 519	462, 775	369, 711	394, 895	113, 548
Honey producedpounds_	001 050	m l	ron 000		120.000
money producedpounds	601, 252	(1)	593, 290	439, 528	139, 998

<sup>Not reported.
Includes value of board.</sup> 

² Farm homes occupied by their owners.

Not reported.

Schedule called for "Peaches and nectarines."
 Including estimates for incomplete reports.

¹ Fleeces.

Not including soybeans or velvetbeans.
 Includes grain and seed, which were reported separately.

# AGRICULTURE—NEW MEXICO

COUNTY TABLE I.—FARMS AND FARM ACREAGE, 1930, 1925, AND 1920, AND CROP LAND

=	ITEM (See definitions in Introduction)	THE STATE	Bernalillo	Catron 1	Chaves	Colfax	Curry	De Baca	Dona Ana	Eddy
	FARMS AND FARM OPERATORS									
1 2 3	Farms	31, 404 31, 687 29, 844	1,248 1,234 1,200	438 462	883 955 744	798 812 1,052	1, 263 1, 169 1, 174	352 396 477	2, 129 1, 537 1, 054	1, 054 1, 045 785
4 5 6	White 4 1930 number 1920 number 1930 numbe	28, 059 27, 969 3, 345	1,076 1,021 172	438	2	798 1,050	1, 263 1, 174	352 477	2, 055 1, 044 74	1, 046 784 8
7	1920number FARM ACREAGE AND LAND AREA	1,875	179		. 8	2			10	1
8	Approximate land area 1930 acres. Proportion in farms 1930 per cent.	78, 401, 920 39. 3	776, 960 10. 9	4, 506, 880 14. 4	3, 866, 880 59. 8	2, 430, 720 79. 3	899, 840 74. 6	1, 536, 000 99, 2	2, 445, 440 17. 4	2,716,800 50.4
10 11 12 13 14 15	All land in farms	30, 822, 034 27, 850, 325 24, 409, 633 30, 577, 683 24, 345, 274 244, 351 64, 359	84,876 219,082 220,708 81,760 218,938 3,116 1,770	648, 805 771, 440 648, 805	2, 314, 115 1, 702, 932 1, 924, 179 2, 318, 315 1, 917, 014 800 7, 165	1, 926, 848 1, 893, 759 1, 952, 760 1, 926, 848 1, 952, 136	671, 255 568, 487 740, 969 671, 255 740, 969	1, 524, 101 931, 611 1, 233, 305 1, 524, 101 1, 233, 305	426, 555 501, 283 195, 316 409, 900 194, 432 16, 655 884	1, 532, 391 720, 339 794, 543 1, 532, 147 794, 143 244 400
17 18 19	Average size of farm	981. 5 878. 9	68. 0 177. 5	1, 481. 3 1, 669. 8	2, 620. 7 1, 783. 2 2, 586. 3	2, 414. 6 2, 332. 2	531, 5 486, 3	4, 329, 8 2, 352, 6	200. 4 326. 1	1, 453, 9 689. 3
		817. 9 1, 799, 190	183. 9 21, 040	8, 613	2, 586. 3 56, 567	1, 856. 2 88, 516	631. 1 345, 685	2, 585. 5 8, 572	185. 3 84. 414	1, 012. 2
20 21 22 23	Crop land, total	1, 784, 851 1, 493, 998 1, 345, 705	24, 668 17, 865	9, 462 5, 554 6, 253	49, 509 48, 468 44, 167	100, 475 68, 802 69, 386	227, 385 305, 772 202, 795	21, 040 7, 588 6, 940	53, 785 78, 733	53, 035 56, 353 49, 112 48, 547
23 24 25 26 27	Idle or fallow land 1924acres	98, 108 249, 730 207, 084	20, 942 1, 182 1, 831 1, 993	1,416 2,821 1,643	2, 364 2, 880 5, 735	5, 254 19, 661 14, 460	24, 447 12, 172 15, 466	5, 282 784	2, 297 2, 804 3, 384 1, 529	688 4, 399 3, 235
	1924acres  Pasture land, total	189, 416	1,895	388	2,462	11, 428	12, 418	8, 818		8, 407
28 29 30 31 32 33 34 35	Plowable pasture 1924 acres 1929 acres	28, 494, 225 24, 049, 460 3, 198, 497	60, 487 165, 397 7, 724 18, 036 20, 653 29, 015 32, 110	582, 650 753, 860 47, 338 438, 258	2, 245, 662 1, 594, 524 718	1, 823, 881 1, 704, 431 254, 258	303, 792 311, 162 205, 490 287, 993	1, 513, 417 907, 589 14, 653	318, 644 435, 043 3, 167	1, 468, 544 623, 767 4, 860 3, 598
32 33	1924 acres. Woodland pasture 1929 acres. 1924 acres.	3, 198, 497 5, 358, 041 1, 752, 177 2, 144, 857	18, 036 20, 653 29, 015	285, 318 (	11, 018 972 855	208, 477 81, 629 185, 518	287, 993 33	208, 370 3, 063 1, 246	77, 574 6 602	3, 598 75 389
34 35	Other pasture 1929 acres 1924 acres	2, 144, 857 23, 543, 551 16, 546, 562	32, 110 118, 346	2, 658 249, 994 312, 944	2, 243, 972 1, 582, 651	1, 487, 994 1, 310, 436	98, 269 23, 169	1, 246 1, 495, 701 697, 973	352, 858 308, 785 4, 611	1, 463, 609 619, 780
36 37 38 39	Woodland not pastured 1929 acres 1924 acres All other land in farms 1929 acres	65, 957 170, 138	1,393 1,869 1,956	4, 502 3, 356	2, 420 2, 026 9, 466	1, 863 33, 516	130 73	10 40	10, 293 141	59 34, 718
39	1924 acres 1924 acres FARMS AND FARM ACREAGE, BY TENURE	462, 662 1, 845, 876	1, 956 27, 148	53, 040 4, 762	9, 466 56, 873	12, 588 55, 337	21, 648 29, 867	2, 102 2, 942	13, 204 12, 314	10, 753 5, 501
40	Farm operators, by 'enure: Full owners 1930 number									
41 42 43 44	1925number 1920number Part owners	19, 930 21, 415 21, 533 4, 810 4, 590	1, 027 1, 126 1, 078 58 31	346 393 46 37	853 410 333 229 215	325 369 590 190 182	525 585 714 307 211	143 212 254 125 104	1, 040 815 572 182	278 338 356 114
45 46 47 48	1920   number   1925   number   1925   number   1925   number   1925   number   1926   number   1920   numbe	4, 223 334 256 433	36 8 9 8	3 3	154 25 10 61	237 40 17 23	241 241 4 3	104 177 3 4	63 105 30 10 34	83 115 11 13 21
49 50 51	Tenants 1930 number 1925 number 1920 number 1920 number 1920 number 1920 number 1920 number 1920 number 1920 number 1920 number 1920 number 1920 number 1920 number 1920 number 1920 number 1920 number 1920 number 1920 number 1920 number 1920 number 1920 number 1920 number 1920 number 1920 number 1920 number 1920 number 1920 number 1920 number 1920 number 1920 number 1920 number 1920 number 1920 number 1920 number 1920 number 1920 number 1920 number 1920 number 1920 number 1920 number 1920 number 1920 number 1920 number 1920 number 1920 number 1920 number 1920 number 1920 number 1920 number 1920 number 1920 number 1920 number 1920 number 1920 number 1920 number 1920 number 1920 number 1920 number 1920 number 1920 number 1920 number 1920 number 1920 number 1920 number 1920 number 1920 number 1920 number 1920 number 1920 number 1920 number 1920 number 1920 number 1920 number 1920 number 1920 number 1920 number 1920 number 1920 number 1920 number 1920 number 1920 number 1920 number 1920 number 1920 number 1920 number 1920 number 1920 number 1920 number 1920 number 1920 number 1920 number 1920 number 1920 number 1920 number 1920 number 1920 number 1920 number 1920 number 1920 number 1920 number 1920 number 1920 number 1920 number 1920 number 1920 number 1920 number 1920 number 1920 number 1920 number 1920 number 1920 number 1920 number 1920 number 1920 number 1920 number 1920 number 1920 number 1920 number 1920 number 1920 number 1920 number 1920 number 1920 number 1920 number 1920 number 1920 number 1920 number 1920 number 1920 number 1920 number 1920 number 1920 number 1920 number 1920 number 1920 number 1920 number 1920 number 1920 number 1920 number 1920 number 1920 number 1920 number 1920 number 1920 number 1920 number 1920 number 1920 number 1920 number 1920 number 1920 number 1920 number 1920 number 1920 number 1920 number 1920 number 1920 number 1920 number 1920 number 1920 number 1920 number 1920 number 1920 number 1920 number 1920 number 1920 number 1920 number 1920 number 1920 number 1920 number 1920 numbe	6, 330 5, 426 3, 655	155 - 68 78	43 29	276 320 196	243 244	427 870	81 76	877 649	651 611
50 51 52 53 54 55	Cash tenants1930number 1925number	1, 528 1, 082 894	65 32 44 90	9 5	56 56 58	202 53 39 46	210 59 41 29	37 32 40 22	343 128 111 57	298 74 35 50
56 57	1920 number   1930 number   1930 number   1935 number   1920 number   1920 number   1920 number   1920 number   1920 number   1920 number   1920 number   1920 number   1920 number   1920 number   1920 number   1920 number   1920 number   1920 number   1920 number   1920 number   1920 number   1920 number   1920 number   1920 number   1920 number   1920 number   1920 number   1920 number   1920 number   1920 number   1920 number   1920 number   1920 number   1920 number   1920 number   1920 number   1920 number   1920 number   1920 number   1920 number   1920 number   1920 number   1920 number   1920 number   1920 number   1920 number   1920 number   1920 number   1920 number   1920 number   1920 number   1920 number   1920 number   1920 number   1920 number   1920 number   1920 number   1920 number   1920 number   1920 number   1920 number   1920 number   1920 number   1920 number   1920 number   1920 number   1920 number   1920 number   1920 number   1920 number   1920 number   1920 number   1920 number   1920 number   1920 number   1920 number   1920 number   1920 number   1920 number   1920 number   1920 number   1920 number   1920 number   1920 number   1920 number   1920 number   1920 number   1920 number   1920 number   1920 number   1920 number   1920 number   1920 number	4, 802 4, 344 2, 761	90 36 34	84 24	220 264	190 205	368 829	49 36	749 538	577 576
58 59	All land in farms, by tenure: Full owners 1930 acres	6, 336, 817	47, 236	327, 731	138 330, 476	156 215, 372	181 200, 469	61, 489	286 209, 050	243 102, 649
60 61	1925acres	6, 938, 511 8, 949, 423 15, 520, 008 12, 861, 845	86, 677 136, 788 26, 959	159, 104 298, 679	150, 429 191, 504 1, 376, 053	280, 495 681, 900 746, 462	266, 729 320, 982 259, 932	139, 449 171, 511 1, 130, 154	41, 954 38, 606 35, 799	110, 967 108, 294 814, 313
62 63 64	1925acres. 1920acres. Managers1930acres.	12, 861, 845 8, 904, 583	26, 959 104, 019 41, 072 2, 566	607, 094	1, 414, 111 883, 316	771, 549 508, 723	137. 315 i	522, 630 748, 600	89, 188 74, 032	340, 214 302, 417
65 66	1925acres 1920acres	8, 904, 583 5, 350, 383 4, 732, 575 3, 862, 989	24, 454 3, 070	1,040	426, 218 1, 963 666, 692	771, 549 508, 723 742, 738 705, 886 442, 244	292, 213 2, 270 5, 760 24, 560	23, 460 115, 520 170, 117	126, 178 338, 104 58, 120	268, 715 167, 358 182, 063
67 68	Tenants 1930 acres 1925 acres 1925 acres 1925 acres 1925 acres 1925 acres 1925 acres 1925 acres 1930 acres 1930 acres 1930 acres 1930 acres 1930 acres 1930 acres 1930 acres 1930 acres 1930 acres 1930 acres 1930 acres 1930 acres 1930 acres 1930 acres 1930 acres 1930 acres 1930 acres 1930 acres 1930 acres 1930 acres 1930 acres 1930 acres 1930 acres 1930 acres 1930 acres 1930 acres 1930 acres 1930 acres 1930 acres 1930 acres 1930 acres 1930 acres 1930 acres 1930 acres 1930 acres 1930 acres 1930 acres 1930 acres 1930 acres 1930 acres 1930 acres 1930 acres 1930 acres 1930 acres 1930 acres 1930 acres 1930 acres 1930 acres 1930 acres 1930 acres 1930 acres 1930 acres 1930 acres 1930 acres 1930 acres 1930 acres 1930 acres 1930 acres 1930 acres 1930 acres 1930 acres 1930 acres 1930 acres 1930 acres 1930 acres 1930 acres 1930 acres 1930 acres 1930 acres 1930 acres 1930 acres 1930 acres 1930 acres 1930 acres 1930 acres 1930 acres 1930 acres 1930 acres 1930 acres 1930 acres 1930 acres 1930 acres 1930 acres 1930 acres 1930 acres 1930 acres 1930 acres 1930 acres 1930 acres 1930 acres 1930 acres 1930 acres 1930 acres 1930 acres 1930 acres 1930 acres 1930 acres 1930 acres 1930 acres 1930 acres 1930 acres 1930 acres 1930 acres 1930 acres 1930 acres 1930 acres 1930 acres 1930 acres 1930 acres 1930 acres 1930 acres 1930 acres 1930 acres 1930 acres 1930 acres 1930 acres 1930 acres 1930 acres 1930 acres 1930 acres 1930 acres 1930 acres 1930 acres 1930 acres 1930 acres 1930 acres 1930 acres 1930 acres 1930 acres 1930 acres 1930 acres 1930 acres 1930 acres 1930 acres 1930 acres 1930 acres 1930 acres 1930 acres 1930 acres 1930 acres 1930 acres 1930 acres 1930 acres 1930 acres 1930 acres 1930 acres 1930 acres 1930 acres 1930 acres 1930 acres 1930 acres 1930 acres 1930 acres 1930 acres 1930 acres 1930 acres 1930 acres 1930 acres 1930 acres 1930 acres 1930 acres 1930 acres 1930 acres 1930 acres 1930 acres 1930 acres 1930 acres 1930 acres 1930 acres 1930 acres 1930 acres 1930 acres 1930 acres 1930 acres 1930 acres 1930 acres 1930 acres 193	3, 614, 826 3 317 394	8, 115 3, 932	21, 355 5, 239	181, 368 136, 429	222, 276	208, 584	308, 998	55, 528	346, 714
69	Cash tenants 1930 acres 1925 acres 1925 acres	2, 692, 638 1, 789, 190 2, 160, 188	39, 778 2, 501 929	2, 730 2, 920	182, 667 129, 795 97, 545	185, 829 819, 893 97, 646 54, 748	158, 683 103, 214 56, 850 28, 500 22, 801	154, 012 143, 077 68, 771	82, 037 24, 558 25, 136	101, 800 201, 769 254, 272
70 71 72 73 74 75	Other tenants 1920 acres 1920 acres 1925 acres 1925 acres 1925 acres 1920 acres 1920 acres 1920 acres 1920 acres 1920 acres 1920 acres 1920 acres 1920 acres 1920 acres 1920 acres 1920 acres 1920 acres 1920 acres 1920 acres 1920 acres 1920 acres 1920 acres 1920 acres 1920 acres 1920 acres 1920 acres 1920 acres 1920 acres 1920 acres 1920 acres 1920 acres 1920 acres 1920 acres 1920 acres 1920 acres 1920 acres 1920 acres 1920 acres 1920 acres 1920 acres 1920 acres 1920 acres 1920 acres 1920 acres 1920 acres 1920 acres 1920 acres 1920 acres 1920 acres 1920 acres 1920 acres 1920 acres 1920 acres 1920 acres 1920 acres 1920 acres 1920 acres 1920 acres 1920 acres 1920 acres 1920 acres 1920 acres 1920 acres 1920 acres 1920 acres 1920 acres 1920 acres 1920 acres 1920 acres 1920 acres 1920 acres 1920 acres 1920 acres 1920 acres 1920 acres 1920 acres 1920 acres 1920 acres 1920 acres 1920 acres 1920 acres 1920 acres 1920 acres 1920 acres 1920 acres 1920 acres 1920 acres 1920 acres 1920 acres 1920 acres 1920 acres 1920 acres 1920 acres 1920 acres 1920 acres 1920 acres 1920 acres 1920 acres 1920 acres 1920 acres 1920 acres 1920 acres 1920 acres 1920 acres 1920 acres 1920 acres 1920 acres 1920 acres 1920 acres 1920 acres 1920 acres 1920 acres 1920 acres 1920 acres 1920 acres 1920 acres 1920 acres 1920 acres 1920 acres 1920 acres 1920 acres 1920 acres 1920 acres 1920 acres 1920 acres 1920 acres 1920 acres 1920 acres 1920 acres 1920 acres 1920 acres 1920 acres 1920 acres 1920 acres 1920 acres 1920 acres 1920 acres 1920 acres 1920 acres 1920 acres 1920 acres 1920 acres 1920 acres 1920 acres 1920 acres 1920 acres 1920 acres 1920 acres 1920 acres 1920 acres 1920 acres 1920 acres 1920 acres 1920 acres 1920 acres 1920 acres 1920 acres 1920 acres 1920 acres 1920 acres 1920 acres 1920 acres 1920 acres 1920 acres 1920 acres 1920 acres 1920 acres 1920 acres 1920 acres 1920 acres 1920 acres 1920 acres 1920 acres 1920 acres 1920 acres 1920 acres 1920 acres 1920 acres 1920 acres 1920 acres 1920 acres 1920 acres 1920 acres 1920 acres 1920 acr	1, 862, 612 1, 825, 636 1, 157, 206	38, 287 5, 614 3, 003	18, 625 2, 319	151, 293 51, 573	54, 748 268, 343 124, 630 81, 081	101, 734 1	144, 774 135, 554 245, 227 9, 238 7, 523	5, 514 5, 374 30, 392 26, 523	49, 049 166, 842 92, 442 52, 751 34, 927
76	Full owners1929acres	830, 026 588, 420	1, 491 13, 343	3 790	38, 884 31, 374 14, 467	51, 550	130, 183 80, 413		19, 184	i
77 78 79	Part owners 1924 acres 1929 acres	657, 345 454, 291	17, 223 1, 498	4, 524 522	14, 803 12, 808 10, 296	18, 126 20, 719 21, 036	104, 939 93, 860 108, 681	2, 184 2, 608 3, 246	37, 262 23, 391 9, 257	12, 491 13, 667 5, 435
80 81	Managers 1929 acres 1924 acres	329, 213 34, 320 46, 588	864 586 1, 587	978 28	10, 296 3, 196 1, 055	21, 107 9, 230 5, 792	50, 598 700 340	2, 793	2, 844 5, 316 1, 247	5, 540 1, 159 1, 401
82 83	Tenants	416, 967 312, 559	2, 438 1, 268	1, 214 751	17 997	l.	91, 452 57, 997	2, 158	26, 898	30, 027 27, 939
84 85 86	Other tenants 1929 acres 1924 acres 1924 acres 1924 acres 1924 acres 1924 acres 1929 acres 1929 acres 1929 acres 1929 acres 1929 acres 1929 acres 1929 acres 1929 acres 1929 acres 1929 acres 1929 acres 1929 acres 1929 acres 1929 acres 1929 acres 1929 acres 1929 acres 1929 acres 1929 acres 1929 acres 1929 acres 1929 acres 1929 acres 1929 acres 1929 acres 1929 acres 1929 acres 1929 acres 1929 acres 1929 acres 1929 acres 1929 acres 1929 acres 1929 acres 1929 acres 1929 acres 1929 acres 1929 acres 1929 acres 1929 acres 1929 acres 1929 acres 1929 acres 1929 acres 1929 acres 1929 acres 1929 acres 1929 acres 1929 acres 1929 acres 1929 acres 1929 acres 1929 acres 1929 acres 1929 acres 1929 acres 1929 acres 1929 acres 1929 acres 1929 acres 1929 acres 1929 acres 1929 acres 1929 acres 1929 acres 1929 acres 1929 acres 1929 acres 1929 acres 1929 acres 1929 acres 1929 acres 1929 acres 1929 acres 1929 acres 1929 acres 1929 acres 1929 acres 1929 acres 1929 acres 1929 acres 1929 acres 1929 acres 1929 acres 1929 acres 1929 acres 1929 acres 1929 acres 1929 acres 1929 acres 1929 acres 1929 acres 1929 acres 1929 acres 1929 acres 1929 acres 1929 acres 1929 acres 1929 acres 1929 acres 1929 acres 1929 acres 1929 acres 1929 acres 1929 acres 1929 acres 1929 acres 1929 acres 1929 acres 1929 acres 1929 acres 1929 acres 1929 acres 1929 acres 1929 acres 1929 acres 1929 acres 1929 acres 1929 acres 1929 acres 1929 acres 1929 acres 1929 acres 1929 acres 1929 acres 1929 acres 1929 acres 1929 acres 1929 acres 1929 acres 1929 acres 1929 acres 1929 acres 1929 acres 1929 acres 1929 acres 1929 acres 1929 acres 1929 acres 1929 acres 1929 acres 1929 acres 1929 acres 1929 acres 1929 acres 1929 acres 1929 acres 1929 acres 1929 acres 1929 acres 1929 acres 1929 acres 1929 acres 1929 acres 1929 acres 1929 acres 1929 acres 1929 acres 1929 acres 1929 acres 1929 acres 1929 acres 1929 acres 1929 acres 1929 acres 1929 acres 1929 acres 1929 acres 1929 acres 1929 acres 1929 acres 1929 acres 1929 acres 1929 acres 1929 acres 1929 acres 1929 acres 1929 acres 1929 acr	64, 586 33, 975 352, 381	588 334 1, 850	100 60 1, 114	18, 013 1, 218 1, 569 16, 779	20, 410 21, 768 2, 877 2, 119 17, 583	9, 625 3, 926 81, 827	1, 529 477 391	21, 970 3, 851 3, 723	1,081
87	1924acres	278, 584	934	691	16, 444	19, 649	54, 071	1, 681 1, 138	23, 047 18, 247	28, 946 27, 248

¹ Organized from part of Socorro in 1921.

² Organized from parts of Mora and Union in 1921.

HARVESTED, 1929 AND 1924, BY COLOR AND BY TENURE OF FARM OPERATOR

Grant	Guadalupe	Harding 2	Hidalgo	Lea	Lincoln	Luna	McKinley	Mora 3	Otero	Quay	Rio Arriba	Roosevelt	Sandoval	
576 560	596 865	628 765	335 301	610 766	569 677	235 233	996 386 668	1, 318 1, 576 1, 911	537 565	1, 176 1, 356 1, 423	2, 492 2, 420 2, 063	1, 579 1, 279 1, 117	1, 309 965	2
545 574 543 2	982 596 982	628	238 335 238	686 610 686	. 567 639 2	287 232 285 3	668 75 107 921	1, 911 1, 318 1, 909	459 398 457 139	1, 423 1, 175 1, 423 1	2, 063 2, 286 1, 902 206	1, 117 1, 579 1, 117	1, 110 742 730 567	4 5
2, 547, 840	1 939 840	1 352 060	2, 206, 080	2, 801, 920	1	1, 904, 640	561	1 190 500	2		161	1 501 600	380	= 67
52. 1 1, 327, 076 632, 740	1, 939, 840 33. 0 641, 088	1, 352, 960 71. 0 960, 981	34. 2 753 947	71. 8 2, 011, 573	3, 058, 560 43. 0 1, 316, 403	31. 1 591, 752	3, 523, 840 24, 3 857, 423	1, 186, 560 77. 3 917, 409	4, 280, 960 5. 0 213, 308 493, 132	1, 859, 200 88. 6 1, 647, 291	722, 305 479, 855	1, 591, 680 80. 6 1, 282, 244	2, 477, 440 9. 6 238, 128	10
474, 169 1, 327, 006 474, 002 70 167	1, 418, 784 986, 406 641, 088 986, 406	958, 018 960, 981	696, 246 242, 479 753, 947 242, 479	1, 803, 672 1, 690, 776 2, 011, 573 1, 690, 776	1, 316, 403 1, 088, 882 495, 543 1, 315, 803 495, 223 600 320	277, 988 1, 032, 827 591, 336 1, 032, 760 416 61	828, 137 177, 952 765, 325 149, 538 92, 098 28, 414	612, 799 1, 013, 981 917, 400 1, 013, 913	493, 132 251, 796 208, 533 251, 626 4, 775 170	1,647,291 1,402,150 1,331,897 1,646,931 1,331,897 360	479, 855 364, 881 682, 363 363, 767 39, 942 1, 114	964, 131 1, 205, 920 1, 282, 244 1, 205, 920	238, 128 501, 779 135, 595 215, 420 131, 912 22, 708 3, 683	11 12 13 14 15
2, 304. 0 1, 129. 9 870. 0	1, 075. 7 1, 640. 2 1, 004. 5	1, 530. 2 1, 252. 3	2, 250. 6 2, 313. 1 1, 018. 8	3, 297. 7 2, 354. 7 2, 464. 7	2, 313. 5 1, 608. 4 774. 3	2, 518. 1 1, 193. 1 3, 598. 7	860. 9 2, 145. 4 266. 4	696. 1 388. 8 530. 6	397. 2 872. 8 548. 6	1,400.8 1,034.0 936.0	289. 8 198. 3 176. 9	812.1 753.8 1,079.6	181. 9 520. 0 122. 2	17 18 19
13, 080 14, 227 10, 543 7, 631 552 2, 956 1, 985 3, 640	15, 102 25, 089 9, 720 14, 812 1, 690 6, 171 3, 692 4, 106	90, 273 97, 527 67, 312 73, 028 4, 501 14, 892 18, 460 9, 607	4, 573 5, 448 4, 069 3, 374 151 673 353 1, 401	25, 332 37, 629 18, 547 18, 520 2, 492 11, 978 4, 293 7, 131	14, 411 18, 901 9, 807 7, 748 616 7, 270 3, 988 3, 883	9, 531 4, 390 8, 249 3, 692 649 335 633 363	11, 474 21, 462 7, 928 15, 947 1, 575 3, 117 1, 971 2, 398	39, 408 48, 938 31, 768 37, 866 1, 798 8, 111 5, 842 2, 961	14, 079 15, 904 9, 872 10, 060 1, 464 2, 058 2, 743 3, 786	188, 494 157, 682 158, 445 140, 548 9, 844 11, 473 20, 205 5, 661	44, 083 45, 411 31, 900 28, 225 3, 684 10, 894 8, 499 6, 292	174, 832 142, 735 160, 438 104, 483 6, 430 15, 572 7, 964 22, 680	19, 237 25, 259 14, 270 15, 330 2, 431 5, 154 2, 536 4, 775	20 21 22 23 24 25 26 27
1, 298, 977 573, 011 5, 565 8, 600 17, 991 32, 534 1, 275, 421 531, 877	616, 094 1, 369, 206 88, 122 152, 555 45, 936 69, 293 482, 036 1, 147, 358	861, 832 806, 973 248, 173 204, 051 22, 750 4, 694 590, 903 598, 228	731, 184 411, 942 9, 246 47, 141 2, 703 152 719, 235 364, 649	1, 983, 135 1, 758, 515 83, 666 505, 293 28, 380 34, 935 1, 871, 089 1, 218, 287	1, 296, 828 1, 052, 354 23, 347 95, 057 216, 320 276, 162 1, 057, 161 681, 135	577, 129 80, 913 14, 742 789 397 400 561, 990 79, 724	831, 050 770, 559 2, 877 7, 674 26, 495 115, 240 801, 678 647, 645	859, 560 476, 041 48, 128 133, 985 126, 411 67, 721 685, 021 274, 385	197, 192 473, 230 4, 906 671 118, 661 38, 539 73, 625 434, 020	1, 422, 605 1, 095, 467 290, 701 703, 918 9, 114 9, 505 1, 122, 730 382, 044	661, 798 375, 260 31, 854 12, 032 132, 897 158, 676 497, 047 204, 552	1, 090, 509 777, 591 500, 686 722, 013 955 51 588, 868 55, 527	214, 029 466, 746 22, 753 6, 669 41, 432 150, 838 149, 844 309, 239	28 29 30 31 32 33 34 35
378 1, 075 14, 641 44, 427	6, 914 10, 226 2, 978 14, 263	852 11, 234 8, 024 42, 284	699 1, 445 17, 491 .277, 411	6, 027 3, 106 1, 501	407 540 4,757 17,087	5, 092 192, 685	20 865 14, 879 35, 251	9, 960 3, 673 8, 481 84, 147	25 2 2,012 3,996	3, 734 1, 835 32, 458 147, 106	1, 604 21, 470 14, 820 37, 714	32 62 16, 871 43, 743	916 2, 356 3, 946 7, 418	36 37 38 39
315 378 340 83 82 70 19 13	497 646 809 59 165 121 2 12	230 396 227 217 2 5	217 189 186 86 70 24	217 383 455 263 284 174 14 8	334 487 451 94 129 76 19 6	132 144 185 52 43 41 11	936 313 416 38 34 20 3 7	903 1, 233 1, 410 242 196 341 11	408 330 353 19 84 39 8 18	399 709 901 426 420 376 14 5	2, 214 2, 078 1, 909 166 192 69 10 9	575 637 648 340 300 320 26 6 14	1, 182 853 1, 006 63 40 37 12 8	40 41 42 43 44 45 46 47 48
159 87 123 37 24 27 122 63 96	38 42 44 10 15 28 27 29	169 147 23 18 146 129	32 40 24 11 13 14 21 27 10	116 91 39 65 48 14 51 43 25	122 55 90 44 15 37 78 40 53	40 40 52 11 28 26 20 12 28	19 32 225 13 20 12 6 12 213	162 147 148 39 18 22 123 129 126	102 183 54 87 38 14 65 95	337 222 136 107 77 47 230 145 89	102 141 73 31 29 14 71 112 59	638 336 135 161 55 34 477 281 101	52 64 57 27 20 11 25 44 46	49 50 51 52 53 54 56 56 57
308, 567 163, 263 215, 872 300, 808 245, 361 100, 745 698, 023 158, 882 125, 880	256, 457 247, 367 277, 586 321, 277 606, 264 464, 104 55, 000 80, 480 224, 561	110, 941 168, 115 733, 974 639, 963 16, 360 42, 600	109, 917 80, 405 156, 085 630, 894 304, 233 43, 978 298, 533 3, 480	194, 075 321, 906 421, 458 1, 498, 058 1, 060, 714 901, 738 139, 247 221, 980 193, 558	250, 359 276, 411 298, 017 593, 188 580, 499 126, 359 407, 924 178, 083 47, 096	50, 153 36, 015 727, 767 388, 620 156, 817 251, 090 .25, 800 50, 897 39, 208	49, 820 209, 173 71, 050 232, 338 362, 489 39, 924 535, 855 105, 151 59, 895	371, 062 361, 272 532, 859 201, 615 173, 183 242, 940 275, 361	123, 922 55, 276 151, 003 40, 627 102, 609 32, 105 25, 824 314, 418 54, 812	223, 680 380, 868 509, 902 1, 019, 403 809, 046 642, 282 120, 202 27, 200 36, 470	505, 182 375, 719 290, 840 107, 173 79, 695 50, 455 5, 886 5, 861 14, 997	222, 925 270, 283 488, 064 548, 545 497, 839 527, 164 212, 410 14, 380 52, 380	127, 022 182, 615 74, 820 70, 538 23, 499 3, 363 31, 513 119, 265 27, 047	58 59 60 61 62 63 64 65 66
24, 678 65, 234 31, 672 11, 376 58, 494 24, 713 13, 302 6, 740 6, 959	8, 354 484, 673 20, 155 4, 138 474, 809 12, 375 4, 216 9, 864 7, 780	99, 706 107, 340 26, 465 55, 520 73, 241 51, 820	13, 146 13, 075 38, 936 7, 680 6, 302 37, 728 5, 466 6, 773 1, 208	180, 193 199, 072 174, 022 154, 998 138, 949 57, 225 25, 195 60, 123 116, 797	64, 932 53, 889 24, 071 43, 179 37, 062 19, 671 21, 753 16, 827 4, 400	127, 179 34, 259 14, 762 70, 240 12, 201 9, 516 56, 939 22, 058 5, 246	39, 410 151, 324 7, 083 27, 050 147, 156 4, 692 12, 360 4, 168 2, 391	69, 371 78, 344 124, 969 44, 342 16, 547 68, 344 25, 029 61, 797 50, 625	22, 035 20, 829 13, 876 9, 924 5, 785 5, 367 13, 011 15, 044 8, 509	284, 006 185, 036 143, 243 165, 986 113, 916 100, 808 118, 020 71, 120 42, 435	104, 164 18, 580 8, 589 14, 126 7, 167 2, 554 90, 038 11, 413 6, 035	298, 364 181, 629 188, 312 137, 361 86, 055 60, 346 161, 003 95, 574 77, 966	9, 055 176, 400 30, 365 5, 458 173, 786 26, 429 3, 597 2, 614 3, 936	67 68 69 70 71 72 73 74 75
4, 316 5, 019 1, 700 1, 163 1, 202 219	7, 814 8, 155 1, 163 5, 155 20 452	17, 534 26, 949 33, 342 32, 083 740	2,078 1,446 1,429 1,088	5, 024 8, 383 8, 929 7, 944 601	4, 163 3, 912 1, 391 2, 578 1, 309 315	4, 252 1, 401 1, 872 1, 131 767 6	5, 670 7, 004 1, 543 1, 724 180 6, 430	17, 693 23, 675 8, 788 8, 470 673	7, 120 4, 479 405 1, 631 101 1, 587	49, 549 65, 749 76, 272 54, 919 1, 095 103	24, 886 18, 909 3, 516 2, 317 1, 593 4, 384	52, 358 44, 633 45, 075 31, 993 2, 215 375	11, 682 8, 241 1, 189 616 788 5, 544	76 77 78 79 80 81
3, 325 1, 230 704 209 2, 621 1, 021	723 1,050 119 206 604 844	16, 436 13, 256 1, 505 480 14, 931 12, 776	562 626 168 139 394 487	3, 993 2, 193 1, 398 557 2, 595 1, 636	2, 944 943 652 263 2, 292 680	1, 358 1, 154 270 710 1, 088 444	535 789 377 515 158 274	4, 614 5, 721 1, 166 470 3, 448 5, 251	2, 246 2, 363 499 315 1, 747 2, 048	31, 529 19, 777 6, 621 3, 414 24, 908 16, 363	1, 905 2, 615 659 412 1, 246 2, 203	60, 790 27, 482 11, 355 3, 144 49, 435 24, 338	611 929 335 403 276 526	82 83 84 85 86 87

¹ Part taken to form part of Harding in 1921. "White" includes Mexicans and "Colored" includes Negroes, Indians, Chinese, Japanese, and all other nonwhite races.

COUNTY TABLE I.—FARMS AND FARM ACREAGE, 1930, 1925, AND 1920, AND CROP LAND HARVESTED, 1929 AND 1924, BY COLOR AND BY TENURE OF FARM OPERATOR—Continued

	ITEM		San	C 4 73		ATOR—		<u> </u>	·	
	(See definitions in Introduction)	San Juan	Miguel	Santa Fe	Sierra	Socorro 1	Taos	Torrance	Union 2	Valencia
1	FARMS AND FARM OPERATORS Farms1930number	1,422	1, 670	687	449	849	1, 423	1, 055	1, 454	1, 274
:2 3	1925number 1920number	783 874	2, 186 1, 643	1, 120 896	343 395	1, 070 1, 191	1, 190 1, 116	1, 514 1, 365	1, 796 2, 652	1,361 1,097
4 5	Farm operators, by color:  White \$	712 694	1, 668 1, 638	637 859	449 390	830 1, 190	1, 266 1, 003	1, 055 1, 365	1, 452 2, 648	986
6	Colored 3	710 180	2 5	50 37	5	1, 133	157	1, 300	2, 046 2 4	878 308 219
	FARM ACREAGE AND LAND AREA	0. 504.040		4		-				
8 9	Approximate land area 1930 acres. Proportion in farms 1930 per cent.	3, 504, 640 3. 7	3, 132, 160 60. 9	1, 262, 720 35. 0	1, 995, 520 44. 4	5, 137, 920 17. 9	1, 441, 280 10. 2	2, 156, 160 56. 0	2, 481, 280 78. 4	3, 621, 760 17. 3
10 11	All land in farms 1930 acres 1925 acres	131, 401 124, 101	1, 908, 753 1, 767, 957	441, 895 370, 838	886, 399 565, 275 330, 872 886, 399 330, 737	917, 770 1, 436, 859	147, 247 118, 417	1, 207, 071 1, 033, 052	1, 945, 856 1, 567, 663	625, 768 1, 398, 917
12 13	Of white operators ³ acres	78, 877 112, 151 70, 804	1, 452, 379 1, 908, 450 1, 448, 959	522, 788 441, 544	330, 872 886, 399	1, 180, 546 909, 594	84, 873 143, 746	776, 789 1, 207, 071	12, 515, 522 1, 945, 056	1, 000, 985 595, 582
14 15 16	1920acres Of colored operators 3	19, 250 8, 073	1, 448, 959 303 3, 420	522, 312 351 476	330, 737 	1, 180, 544 8, 176	82, 964 3, 501 1, 909			996, 921 <b>30</b> , 186
17 18	Average size of farm	92. 4 158. 5	1, 143. 0 808. 8	643. 2 331. 1	1, 974. 2 1, 648. 0	1, 081. 0 1, 342. 9	103.5 99.5	1, 144. 1 682. 3	1, 440 1, 338. 3 872. 9	4, 064 491. 2 1, 027. 9
19	Farm land, according to use: 1920 acres.  Crop land, total 1929 acres.	90. 2	884.0	583. 5	837.7	991. 2	76.1	569. 1	948.5	912. 5
20 21	Crop land, total	27, 456 27, 397 22, 369	52, 026 65, 631 39, 032	13, 701 55, 266 10, 224	5, 568 6, 252	17, 543 14, 677	27, 741 23, 221 22, 186	97, 360 143, 751 87, 552	206, 061 218, 515	21, 383 26, 862
23 24	Crop failure 1924 acres	23, 828 1, 076	47, 422	17, 923	4, 483 3, 614 341	9, 165 10, 559 2, 185	22, 186 18, 018 869	87, 552 109, 824 3, 184	157, 949 166, 116 9, 029	16, 276 18, 655 1, 302
20 21 22 23 24 25 26 27	Idle or fallow land	1,089 4,011 2,480	3, 774 9, 709 9, 220	13, 222 2, 854 24, 121	464 744	3, 242 6, 193	2,358 4,686	26, 674 6, 624	36, 299 39, 083	4, 169 3, 805
	1924acres Pasture land, total1929acres	2, 480 90, 775	8, 500 1, 823, 025	24, 121 421, 921	2, 174 860, 942	876 897, 999	2, 845	7, 253	16, 100	4, 038
28 29 30 31 32 33	1924 acres - 1929 acres - 1924 acres - 1929 acres - 1924 acres - 1924 acres - 1924 acres - 1924 acres - 1924 acres - 1924 acres - 1924 acres - 1924 acres - 1924 acres - 1924 acres - 1924 acres - 1924 acres - 1924 acres - 1924 acres - 1924 acres - 1924 acres - 1924 acres - 1924 acres - 1924 acres - 1924 acres - 1924 acres - 1924 acres - 1924 acres - 1924 acres - 1924 acres - 1924 acres - 1924 acres - 1924 acres - 1924 acres - 1924 acres - 1924 acres - 1924 acres - 1924 acres - 1924 acres - 1924 acres - 1924 acres - 1924 acres - 1924 acres - 1924 acres - 1924 acres - 1924 acres - 1924 acres - 1924 acres - 1924 acres - 1924 acres - 1924 acres - 1924 acres - 1924 acres - 1924 acres - 1924 acres - 1924 acres - 1924 acres - 1924 acres - 1924 acres - 1924 acres - 1924 acres - 1924 acres - 1924 acres - 1924 acres - 1924 acres - 1924 acres - 1924 acres - 1924 acres - 1924 acres - 1924 acres - 1924 acres acres acres acres acres acres acres acres acres acres acres acres acres acres acres acres acres acres acres acres acres acres acres acres acres acres acres acres acres acres acres acres acres acres acres acres acres acres acres acres acres acres acres acres acres acres acres acres acres acres acres acres acres acres acres acres acres acres acres acres acres acres acres acres acres acres acres acres acres acres acres acres acres acres acres acres acres acres acres acres acres acres acres acres acres acres acres acres acres acres acres acres acres acres acres acres acres acres acres acres acres acres acres acres -	85, 100 2, 282	1, 675, 905 340, 674	306, 099 31, 387	368, 989 2, 482	1, 190, 380 8, 646	78, 114 45, 734 11, 218	1, 063, 002 734, 950 309, 427	1, 711, 389 1, 296, 349 559, 551	588, 059 1, 362, 373 19, 796
31 32	woodland pasture1929acres	2, 154 427	580, 318 252, 132	124, 312 61, 511	368, 989 2, 482 2, 698 5, 062	43, 638 56, 980	1, 630 22, 946 5, 952	304, 259 64, 073	426, 263 37, 303 35, 175	19, 047 62, 860
34 35	1924acres Other pasture	1, 375 88, 066 81, 571	144, 368 1, 230, 219 951, 219	75, 643 329, 023 106, 144	5, 000 853, 398 361, 291	51, 137 832, 373 1, 095, 605	43, 950	233, 441   689, 502	1, 114, 535	61, 487 505, 403
36	Woodland not pastured1929ncres	19	8, 315	490	625	441	38, 152 1, 308	197, 250 4, 213	834, 911 1, 633	1, 281, 839 2, 702
37 38 39	All other land in farms 1924 acres 1929 acres	17 13, 151	6, 760 25, 387 19, 661	2, 284 5, 783 7, 189	113 19, 264	1,610 1,787	5, 734 40, 084 43, 728	11, 144 42, 496	1, 633 2, 063 26, 773	2, 702 3, 864 13, 624
-98	FARMS AND FARM ACREAGE, BY TENURE	11, 587	19, 001	7, 189	189, 921	230, 192	43,728	143, 207	50, 736	5, 818
40	Farm operators, by tenure: Full owners	1, 134	1, 260	586	274	700	1, 246	601	522	1, 011
41 42 43 44 45 46	1925 - number - 1920 - number - Part owners - 1930 - number -	528 683 59	1, 866 1, 401 190	900 727 64	225 316	835 814	986 1,016	1, 035 1, 056	938 1, 670	1, 078 884
44 45	1925number	47 32	157 137	143 122	90 52 46	85 129 183	120 119 55	219 217 135	410 374 612	164 170 128
46 47 48	Managers 1930 number 1930 number 1925 number 1925 number 1926 number 1920 number 1920 number 1920 number 1920 number 1920 number 1920 number 1920 number 1920 number 1920 number 1920 number 1920 number 1920 number 1920 number 1920 number 1920 number 1920 number 1920 number 1920 number 1920 number 1920 number 1920 number 1920 number 1920 number 1920 number 1920 number 1920 number 1920 number 1920 number 1920 number 1920 number 1920 number 1920 number 1920 number 1920 number 1920 number 1920 number 1920 number 1920 number 1920 number 1920 number 1920 number 1920 number 1920 number 1920 number 1920 number 1920 number 1920 number 1920 number 1920 number 1920 number 1920 number 1920 number 1920 number 1920 number 1920 number 1920 number 1920 number 1920 number 1920 number 1920 number 1920 number 1920 number 1920 number 1920 number 1920 number 1920 number 1920 number 1920 number 1920 number 1920 number 1920 number 1920 number 1920 number 1920 number 1920 number 1920 number 1920 number 1920 number 1920 number 1920 number 1920 number 1920 number 1920 number 1920 number 1920 number 1920 number 1920 number 1920 number 1920 number 1920 number 1920 number 1920 number 1920 number 1920 number 1920 number 1920 number 1920 number 1920 number 1920 number 1920 number 1920 number 1920 number 1920 number 1920 number 1920 number 1920 number 1920 number 1920 number 1920 number 1920 number 1920 number 1920 number 1920 number 1920 number 1920 number 1920 number 1920 number 1920 number 1920 number 1920 number 1920 number 1920 number 1920 number 1920 number 1920 number 1920 number 1920 number 1920 number 1920 number 1920 number 1920 number 1920 number 1920 number 1920 number 1920 number 1920 number 1920 number 1920 number 1920 number 1920 number 1920 number 1920 number 1920 number 1920 number 1920 number 1920 number 1920 number 1920 number 1920 number 1920 number 1920 number 1920 number 1920 number 1920 number 1920 number 1920 number 1920 number 1920 number 1920 number 1920 number 1920 number 1920 number 1920 number 1920 number 1920 numb	4 11	23 16	9	5 3	9 12	2 1	1	10 19	3 10
49	Tenants1930number	10 225	25 197	5 35	3 80	31 55	2 55	4 234	26 512	10 98
50 51	1925number 1920number Cash tenants	197 149	147 80	68 42	63 30	94 163	84 43	261 170	465 344	103 75
52 53 54	1925number	110 80	64 26 23	10	16 12 12	11 23 39	21 39	22   33	150 58	32 26 20
55 56	1920 number Other tenants	52 115 117	133 121	18 25 60	64 51	39 44 71	16 34	38 212 228	83 362	20 64 77
57	All land in forms, by tenure:	97	57	24	18	124	27	132	261	55
58 59 60	Full, owners 1930 acres 1925 acres 1920 arres 1920 arres 1920 arres 1920 acres  74, 755 61, 838 55, 520	494, 370 467, 471	97, 821 255, 884 187, 095	61, 225 51, 191	171, 273 359, 848 328, 870	106, 022 100, 467	291, 596 396, 369	360, 251 537, 683	281, 000 343, 268	
61 62	Part owners 1930 acres 1925 acres	16, 736 18, 265	507, 474 570, 838 313, 626	247, 371 95, 694	86, 591 394, 049 295, 601 204, 644	604.707.1	100, 467 72, 518 33, 771 11, 829	437, 495 806, 835 428, 533	1, 155, 442 1, 169, 240 699, 010	253, 510 301, 062 812, 650
63 64	Managers 1920 acres 1930 acres	4, 054 238	144, 357	278, 869	417, 363	558, 276 325, 984 113, 319	8,060   98	241, 391 640	888, 358 50, 380 63, 840	532, 246 1, 445
65 66	1925acres 1920ncres	10, 480 1, 738	889, 417 727, 555	1, 835 1, 001	203, 825 31, 380	372, 500 236, 174	600 104	320 2, 400	63, 840 179, 718	212, 980 143, 456
67 68	Tenants	39, 672 33, 518	214, 425 97, 443 72, 993	96, 463 17, 425	13, 762 14, 658	28, 471 146, 235	7, 356 5, 521	108,000 207,830	365, 985 267, 100	42, 261 30, 019
69 70	1920acres Cash tenants1930acres	17, 585 24, 341	177. 285	55, 823 9, 249	14, 658 8, 257 1, 853 7, 032	289, 518   9, 470	4, 191 4, 230 3, 717	05 503 1	292, 004 144, 945	71,773 34,912
71 72 73 74	1925acres 1920acres Other tenants1930acres	24, 374 9, 105 15, 331	69, 702 15, 775 37, 140 27, 741	1, 786 48, 971 87, 214	5 919	122, 546 285, 061 19, 001	3,717 2,514 3,126	27, 881 138, 752 40, 847 80, 119	52, 798 169, 320 221, 040	21,753 66,838 7,349
74 75	1925acres	9, 144 8, 400	27, 741 57, 218	15, 639 6, 852	11, 909 7, 626 2, 338	23, 689 4, 457	1, 804 1, 677	69, 078 54, 656	214, 302 122, 684	8, 266 4, 935
76 77	Crop land harvested, by tenure:  Full owners 1929 acres	13, 191	23, 167	6, 403	2, 092 2, 318	8.015	17, 489	39, 943	46, 523	10,856
78 79	1924   acres	11, 836 2, 406 1, 672	35, 633 6, 519 5, 982	11,729 3,032 8,365	2,318 1,118 477	8,099 530 1,165	14, 311 3, 509 2, 149	67, 954 24, 654 21, 057	77, 151 60, 895 43, 032	9, 564 2, 531 2, 482
80 81	1924   acres   1929   ncres   1929   acres   1929   acres   1924   acres	5,050	5,982 1,765 1,518	8,365 115 913	114	156	75 80	250 50	1, 115 1, 881	20 5, 139
82 83	Tenants 1929 acres 1924 acres	6, 677	7.581	674	1, 159 819	608	1, 113 1, 478 394	22, 705	49, 416 44, 052	2, 869
84 85 86	Cash tenantsacres	5, 270 2, 401 1, 628	4, 289 2, 392 1, 205	1, 916 87 91	490 124	1, 139 133 506	1, 478 394 773	20, 763 528 1, 125	11,770   4,078	1, 470 748 395
	Other tenants	4, 276	5, 189	587	669	475	719	22, 177	37, 646	2, 123

Part taken to form Catron in 1921.
"White" includes Mexicans and "Colored" includes Negroes, Indians, Chinese, Japanese, and all other nonwhite races.
The excess of farm acreage over approximate land area is due to the fact that the entire acreage of a farm is tabulated as in the county in which the headquarters are located, even though a part of the farm may be situated in an adjoining county.

County Table II.—FARMS AND FARM ACREAGE, 1930, 1925, AND 1920, AND CROP LAND HARVESTED, 1929 AND 1924, BY SIZE OF FARM

(See definitions in Intr	oduction)	THE STATE	Bernalillo	Catron	Chaves	Colfax	Curry	De Baca	Dona A
FARMS AND FARM ACRE	AGE, BY SIZE							9 43	
Farms, by size:  Under 3 acres	1020 street how	1, 268	16	7	6	8	2	7	İ
Under a acres	1925number 1920number	326 396	10	19		2	6	2	İ
3 to 9 acres	1930 num ber	3, 978 3, 984	448 410	7	23 32 45 27 25	13	30 16	2	
	1925num ber 1920num ber	3, 725	421		25	3	4	2	
10 to 19 acres	1930number 1925number	3, 643 3, 007	299 223	9 7	59 68	14 5	15 10	10 9	
20 to 49 acres	1920num ber	2, 668 4, 211	204 202	32	56 136	10 37	4 14	3 43	
20 10 10 0010032	1925 num ber 1920 num ber	3, 728 3, 095	223 202	32	175 92	29 39	8	28 17	
50 to 99 acres	1930number	2, 524	103	35	144	80 85	28 16	24	
	1925num ber 1920num ber	2, 503 2, 008	123 105	47	. 143 68	83	7	19 14	
100 to 174 acres	1925number	3, 472 4, 735	111 168	72 101	103 109	116 132	193 215	20 32	
	1920number	4, 929	169		83	199 72	231	46	-
175 to 259 acres	1925number 1920number	1, 138 1, 102 1, 170	22 25 23 35	11 12	34 39 39	68 85 152	93 68 66		
260 to 499 acres	1930number 1925number	4, 008 5, 171	35 32	35 44	78 90	152 199	509 528	32 58	
	1920number	5, 845	35		118	317	493	119	.4
500 to 999 acres	1930number 1925number	3,726 4,202	7 21	169 156	90 116	142 138	285 239	75 112	
1,000 to 4,999 acres	1090 mumber	3, 196 2, 509	14	41	83 88	157 121	236 86	117 76	
	1925num ber	2, 205 2, 134	4 2 10	25	101 80	97 118	56 108	87 103	
5,000 acres and over	1930number	927 724	1 6	20 10	100 64	48 44	8 7 13	60 37	
All land in farms, by size of farm:	1920num ber	678	6		68	40	13	45	
Under 3 scres	1930 acres 1925 acres	1,349 374	25 1	7 20	8 23	10 2	3 6	7 2	
3 to 9 acres	1000 0000	769 24, 121	22 2,654	44	63 271	2 49	3 164	12	 1,
a to v acres	1925 acres 1920 acres	22, 260 20, 493	2, 224 2, 166	55	160 134	64 14	77 26	17 12	î,
10 to 19 acres		48, 590	3,886	117	690	172	184	121	. : 6,
	1925acres	39, 747 35, 217	2, 923 2, 664	94	819 664	68 120	122 50	124 34	3,
20 to 49 acres	1930acres	131, 263 117, 637	5, 905 6, 724	1, 130 1, 054	4, 418 5, 682	1, 386 1, 016 1, 393	458 257	1, 416 830	20, 16,
	1920acres	96, 741	6,098	0.501	2, 849	+	367	609	10,
50 to 99 acres	1925acres	184, 554 178, 444	7, 299 8, 664	2, 501 3, 397	10, 381 10, 191	7, 077 6, 424	2, 174 1, 183	1, 666 1, 309 1, 015	22, 16,
100 to 174 acres	1920acres	144, 016 508, 403	7, 238 15, 886	10, 619 15, 245	4, 988 13, 877 14, 998	6, 204 16, 879 18, 976	489 29, 165 33, 313	1, 015 3, 105 4, 599	11, 20, 19,
	1920acres	709, 790 745, 904	24, 755 24, 594	10, 220	11, 651	29, 389	36, 324	7, 065	18,
175 to 259 acres	1930acres	245, 327 236, 588	4, 586 5, 169	2, 469 2, 523	7, 314 8, 285 8, 436	15, 271 14, 441	20, 245 14, 852	622 1, 731	11, 5,
260 to 499 acres	1090 90740	236, 588 254, 962 1, 464, 292	4,749 12,053	13,914	8, 436 27, 015	18, 650 55, 236	15,424 189,076	2, 548 11, 915	7, 10,
200 00 200 11010001	1925acres 1920acres	1,841,123 2,064,321	10, 927 11, 342	15, 933	31, 174 41, 346	69, 412 109, 822	195, 611 183, 973	20, 962 41, 508	8, 10,
500 to 999 acres	1930acres		4.751	110, 333 101, 922			206, 610	50 353	38, 6,
	1005 00705 1	2, 891, 957 2, 235, 058	14, 355 8, 935		60, 749 80, 488 58, 391 213, 893 231, 557 154, 877	101, 783 94, 262 109, 647 236, 920 171, 528 259, 958	166, 850 169, 162	77, 614 83, 729 165, 198	9,
1,000 to 4,999 acres	1925acres	0, 118, 110 4, 389, 636	5, 226 6, 760 19, <b>6</b> 65	86, 750 44, 765	215, 893 231, 557	250, 920 171, 528	137, 176 93, 576 183, 713	185, 198 185, 969 217, 288	24, 9, 5
5,000 acres and over	1920acres	2, 607, 968 2, 891, 957 2, 235, 058 5, 118, 110 4, 389, 636 4, 382, 828 20, 488, 057 17, 422, 769 14, 429, 324	22, 605	420, 921 586, 432	1, 975, 499 1, 319, 555 1, 640, 780	1, 492, 065 1, 517, 566 1, 417, 561	86, 000 62, 640 151, 438	1, 289, 686 638, 454 879, 499	270, 413,
Crop land harvested, by size of farm:	1920acres	14, 429, 324	136, 580 133, 235	000, 402	1, 640, 780	1, 417, 581	151, 438	879, 499	118,
Under 3 acres	1929acres	152	12		4	 4	2		
3 to 9 acres	1924acres	73 18, 576	2,018	34	185	1 28	1 73	7	<u></u>
10 to 19 acres	1929acres	16, 043 34, 088	1, 605 2, 740	38 87	104 473	16 83	44 107	11 98	6,
20 to 49 acres	1924acres	26, 500 77, 060	1, 887 3, 315	81 510	611 3, 497	29 734	79 191	62 1, 027	3, 17, 12,
and the second second second second second second second second second second second second second second second second second second second second second second second second second second second second second second second second second second second second second second second second second second second second second second second second second second second second second second second second second second second second second second second second second second second second second second second second second second second second second second second second second second second second second second second second second second second second second second second second second second second second second second second second second second second second second second second second second second second second second second second second second second second second second second second second second second second second second second second second second second second second second second second second second second second second second second second second second second second second second second second second second second second second second second second second second second second second second second second second second second second second second second second second second second second second second second second second second second second second second second second second second second second second second second second second second second second second second second second second second second second second second second second second second second second second second second second second second second second second second second second second second second second second second second second second second second second second second second second second second second second second second second second second second second second second second second second second second second second second second second second second second second second second second second second second second second second s	1924acres	65, 628	3, 581	424	4, 606	397	119	496	
50 to 99 acres		83.560 76,108	2, 504 2, 891	731 975	7, 603 7, 347	3, 288 3, 509	1,448 892	1, 133 734	17, 11, 14, 11,
100 to 174 acres		144, 927 157, 577	3, 597 5, 375	1, 189 1, 370	9,000 8,108 4,038	6, 543 6, 970 5, 416	16,636 19,042	930 708 46	14 11 8
175 to 259 acres		75, 692 63, 850 362, 991	783 900 1,791	146 404 599	4, 038 3, 881 0, 528	5, 416 5, 353 9, 654	14,083 7,972 104,142	160 1,061	3
	1924acres	362, 991 389, 705	1, 791 1, 584	558 558	9, 528 8, 735	15, 626	88, 725	1, 115	5 4
500 to 999 acres	1994 00000	366, 499 307, 503	435 1,603	1,083 1,196	7, 027 4, 908	14, 906 13, 930	110, 281 65, 307	888 1, 406	3 1
1,000 to 4,999 acres	1924acres	271, 517 185, 541	570 100	489 598	5, 531 4, 649	15, 197 9, 316 12, 949	57, 119 19, 984	1, 886 1, 808	3 1
5,000 acres and over	1929acres 1924acres	58, 936	100	686	1,584	12 949	1,690	512	I

# AGRICULTURE—NEW MEXICO

COUNTY TABLE II. FARMS AND FARM ACREAGE, 1930, 1925, AND 1920, AND

(See definitions in Intro	oduction)	Eddy	Grant	lupe	Harding	Hidalgo	Lea	Lincoln	Luna	McKin
FARMS AND FARM ACRE. Farms, by size:	AGE, BY SIZE				-71 A	+ * # W	nter est	1 E. F		
Under 3 acres		19 11	4	16	4		4	13	2	' '
0.41.0	1925number 1920number	30	19	11 19		18	1 2	6	24 1	
3 to 9 acres	1930number	25	21 19	65 89	1	8 2	5	47 20	3 4	
	1920number_	20	34	46		10	1	35	9	} :
10 to 19 acres	1925number	67	41 25	31 44	2 1	14 4	2 3	23 26	8	
20 to 49 acres	1920number 1930number	52 283	25 86	64 71	15	30	4 8	26 37 53	7 25	
	1925number 1920number	304 132	46	60 93	12	29 31	5	37 44	18 19	
50 to 99 acres	1930number	218	38	24	15	27	10	ļ	1	
00 00 00 actos	1925number 1920number	219 88	40 32	31	10	21 18	3	29 38	26 18	
100 to 174 acres	1930number	185	63	36 55	74	21	5 31	45 77	26 48 56	١.
	1925number 1920number	187 174	111 128	67 168	120	31 61	32 28	94 155	56 84	•
175 to 259 acres	1930number	50	21	23	33	4	5	30	7	
.*	1925number 1920number	46 48	31 31	29 41	36	6	6	36 32	7	
260 to 499 acres	1930number_ 1925number_	55 80	54 85	103 161	175 285	27 36	135 186	57 106	34 37	
	1920number	117	115	260		60	216	158	65	ĺ
500 to 999 acres	1930number 1925number	31 38	136 106	109 198	164 164	123 100	150 256	100	30	
1,000 to 4,999 acres	1920number	50 69	48 77	142	[	25	177	204 83 95	26 25	
1,000 10 4,888 80105	1925number	34	55	85 144	115 111	58 44	177 203	95 81 37	25 26 22 26	1
5,000 acres and over	1920number 1930number	44 52	40 35	98 14	30	18 23	167 83	37 45 29	26 30 13	
	1925number_ 1920number_	16 30	23 20	31 15	26	10 5	83 73 80	29 14	13 18	
All land in farms, by size of farm:			"		43 - 43					
Under 3 acres	1925acres	22 17	4 19	16 12	4	18	5 1	14 7	3 26	[
3 to 9 acres	1920acres 1930acres	59 150	8 119	37 447	4	2 51	4 23	282	1 11	
	1925acres 1920acres	195 118	110 174	495 266		17 30	3	124 216	22 29	1,
10 to 19 acres		890	547	479	32	199	20	314	40	1,
10 10 10 40105	1925acres 1920acres	1,024	345	570	15	50	48	330	94	
20 to 49 acres	1930acres	688 9, 554	351 2,700 1,417	1, 005 2, 230	540	55 991	70 l 292	497 1, 744	70 765	1, 1,
	1925acres 1920acres	10, 005 4, 223	2, 100	2,230 1,958 3,648	420	1, 088 1, 058	176	1, 328 1, 382	515 595	1,
50 to 99 acres		17, 099	2, 772	1,714 2,253	1, 164	1, 948	735	2, 187	2, 583	
en en en en en en en en en en en en en e	1925acres 1920acres	15, 361 6, 377	2, 870 2, 306 9, 190	2,540	800	1, 336 1, 201	230 385	2,796 3,469	1, 415 1, 929	1,
100 to 174 acres	1930acres 1925acres 1920acres	25, 941 26, 215	9, 190 16, 704	8, 621 10, 166	11,078 18,594	3, 104 4, 596	4, 732 5, 106	11, 421 14, 103	7, 539 8, 887	4, 33,
		26, 215 25, 707	19, 669	26, 254		9, 472	4, 372	23, 346	13, 342	18,
175 to 259 acres	1930acres 1925acres	10, 797 9, 981	4, 441 6, 648	5, 023 6, 102	7, 140 8, 283	837 1, 251	1, 138 915	6, 517 7, 886	1, 500 1, 441	1, 1,
260 to 499 acres	1920acres 1930acres	10, 291 19, 283	6, 503 19, 615	8, 853 36, 388	64, 992	1,067 11,077	1, 337 46, 700	7, 370 21, 392	1, 547	i, 11,
	1925acres	27, 888 40, 600	29, 307	57, 550	100, 952	13, 876	63, 433	37, 928	12, 448 13, 429	12,
500 to 999 acres	1020	51 11	89, 228	90, 530	110.000	20, 114	76, 219	56, 834	22, 054	12,
	1925acres	29, 490 26, 033	90, 119 72, 077	74, 297 135, 430	118, 052 116, 612	82, 109 68, 222	110, 826 185, 739	69, 657 134, 959	27, 742 17, 567	30, 38, 12,
1,000 to 4,999 acres	1920acres 1930acres	35, 151 150, 606 74, 295	33, 517 183, 669	100, 806 178, 605	211,960	17, 340 123, 027	125, 020 409, 014	54, 347 207, 570	16, 365 54, 422	59,
in the state of the state of the state of the state of the state of the state of the state of the state of the state of the state of the state of the state of the state of the state of the state of the state of the state of the state of the state of the state of the state of the state of the state of the state of the state of the state of the state of the state of the state of the state of the state of the state of the state of the state of the state of the state of the state of the state of the state of the state of the state of the state of the state of the state of the state of the state of the state of the state of the state of the state of the state of the state of the state of the state of the state of the state of the state of the state of the state of the state of the state of the state of the state of the state of the state of the state of the state of the state of the state of the state of the state of the state of the state of the state of the state of the state of the state of the state of the state of the state of the state of the state of the state of the state of the state of the state of the state of the state of the state of the state of the state of the state of the state of the state of the state of the state of the state of the state of the state of the state of the state of the state of the state of the state of the state of the state of the state of the state of the state of the state of the state of the state of the state of the state of the state of the state of the state of the state of the state of the state of the state of the state of the state of the state of the state of the state of the state of the state of the state of the state of the state of the state of the state of the state of the state of the state of the state of the state of the state of the state of the state of the state of the state of the state of the state of the state of the state of the state of the state of the state of the state of the state of the state of the state of the state of the state of the state of th	1925acres 1920acres	74, 295 93, 810	107, 292 81, <b>428</b>	178, 605 281, 290 216, 742	207, 751	123, 027 81, 392 46, 420 530, 604	446, 896 368, 725	163, 236 66, 013	55, 561 64, 692	29, 11,
5,000 acres and over	1925acres	93, 810 1, 268, 559 529, 325	183, 669 107, 292 81, 428 1, 013, 900 395, 951 288, 885	922, 958	546, 017 504, 591	530, 604 524, 400 145, 720	110, 826 185, 739 125, 020 409, 014 446, 896 368, 725 1, 438, 088 1, 101, 128	995, 305	484, 699 179, 031	59, 29, 11, 745, 711, 117,
Crop land harvested, by size of farm:	1920acres	577, 519	288, 885	535, 725		145, 720	1, 114, 641	726, 177 282, 069	912, 203	117,
Under 3 acres		3	1				165.1			160
3 to 9 acres	1924 acres acres acres	10 99	106	335	4	40	7	206	1	
10 to 19 acres	1924acres 1929acres	153 748	97 408	291 301	16	13 152	10	64 213	13 12	
20 to 49 acres	1004 00000	870 8, 292	233 1, 496	315 1,031	259	34 680	18 121	182 842	26 304	
	1924acres	8, 975	634	719	178	582	49	417	212	
50 to 99 acres	100/ 00-00	12, 258 12, 177	836 824	448 468	596 283	975 674	128 106	368 582	1, 118 359	
100 to 174 acres	1929acres	12, 177 13, 567 12, 274	1, 268	1,032	2, 137	494	515	1, 549 1, 097	1, 702	Į.
175 to 259 acres	1929acres	4, 429	1, 604 496	586 383	4, 464 2, 107	604 35	581 64	925	808 469	2,
260 to 409 acres	1924acres	4, 692 5, 409	702 1, 135	315 1, 691	2, 328 16, 860	183 201	125   4,377	502 1, 181	524 1, 906	1,
	1924acres	6, 440	1, 677	2, 322	23, 590	338	5, 162	949	931	2,
500 to 999 acres		2, 338 1, 938	1, 384 953	2, 180 4, 521	22, 687 22, 635	347 340	5, 988 6, 757	1,681 1,613	193 830	1, 2,
1,000 to 4,999 acres	1929acres!	1, 485 803	1, 429 480	2, 059 4, 692	18, 729 16, 745	775 82	5, 709   4, 488	2, 050 1, 831	646 400	
5.000 acres and over	1929 acres	484	1, 984	260	3, 917	370	1, 628	792	1, 262	İ

### AGRICULTURE—NEW MEXICO

CROP LAND HARVESTED, 1929 AND 1924, BY SIZE OF FARM—Continued

Mora	Otero	Quay	Rio Arriba	Roosevelt	Sandoval	San Juan	San Miguel	Santa Fe	Sierra	Socorro	Taos	Torrance	Union	Valencia	1
9 1 2 102 117 64	25 38 2 50 54 42	7	12 14 5 765 841 755	1 10 24 2	27 12 4 474 209 415	414 2 137 130 52 44	13 25 142 213	5 3 9 279 379 243	15 7 5 58 45 28	40 63 55 105 277 163	10 5 325 392 286	4 1 10 9 4 10	7 3	32 16 21 363 437 423	2 3 4 5
151 200 135 277 370 319	46 41 40 82 55 41	3 2 2 13 13 19	494 416 373 354 301 278	45 31 4 102 46 12	317 160 184 170 155 142	226 88 82 224 188 212	121 300 101 225 259 158	140 135 150 70 82 76	47 37 30 74 47 53	137 228 204 139 142 162	370 284 314 349 232 230	14 21 18 93 98 110	2 1 1 14 18 19	321 271 289 267 199 157	10 11
203 238 216 174 228 336	55 58 40 109 143 150	33 24 15 118 185 168	158 157 137 265 363 344	84 64 14 267 194 111	79 103 95 101 160 193	167 173 168 143 146 151	182 206 121 321 519 458	30 51 65 38 158 125	30 25 42 47 67 97	45 51 95 84 80 236	117 102 108 93 79 103	101 100 94 174 227 291	22 22 54 112 194 334	87 67 40 71 177 56	16 17
85 102 110 132 148 420	20 30 34 48 54 57	58 45 62 346 447 531	54 21 41 182 115 68	86 60 45 477 410 372	24 15 13 46 45 40	45 42 30 30 63 35	106 119 91 259 286 309	12 19 11 28 153 129	17 9 13 27 29 45	13 13 23 53 48 74	15 14 19 44 26 35	61 62 69 256 542 465	68 87 152 507 774 1,094	8 17 18 30 53 33	19 20 21 22 23 24
75 84 186 94 69 96 16 19 27	48 49 26 41 31 14 7 12	267 320 318 272 278 268 58 42 36	124 163 30 65 23 24 19 6	301 276 316 168 146 201 37 28	49 92 17 17 9 3 5 4	20 27 8 20 11 7 3	150 131 112 114 107 82 38 33 20	40 111 52 33 23 25 12 6 11	64 38 38 48 26 35 22 13 9	173 92 114 27 36 50 33 40 26	79 48 12 20 6 8 1 2	207 357 192 107 80 80 29 22 26	361 412 568 299 251 364 62 39 64	52 60 17 27 26 18 16 38 25	25 26 27 28 29 30 31 32 33
9 2 4 670 744 413	25 54 3 303 267 209	31	13 17 10 4,570 4,497 4,031	2 66 133 11	29 15 8 3, 038 1, 146 2, 242	423 3 272 743 320 247	15 14 47 839 1, 178 926	7 3 15 1, 618 2, 046 1, 319	20 8 10 342 268 148	40 63 107 664 1, 640 846	12 9 2, 051 2, 258 1, 854	4 1 19 68 30 64	7 3	32 21 39 2, 201 2, 529 2, 471	34 35 36 37 38 39
2, 151 2, 782 1, 910 8, 799 11, 629 9, 997	590 557 513 2, 430 1, 745 1, 351	35 21 20 426 427 691	6, 590 5, 238 4, 694 11, 040 9, 303 8, 182	631 369 46 3, 118 1, 408 385	4, 007 2, 173 2, 501 5, 115 4, 494 4, 221	2, 776 1, 116 1, 032 6, 893 6, 353 6, 822	1, 656 4, 129 1, 322 7, 376 8, 482 5, 058	1, 819 1, 740 1, 955 2, 082 2, 493 2, 314	586 507 344 2, 258 1, 455 1, 710	1, 893 3, 112 2, 777 4, 080 4, 306 4, 843	5, 065 3, 632 4, 170 10, 377 6, 880 6, 829	200 303 273 3, 055 3, 283 3, 610	26 15 17 550 480 646	4, 404 3, 566 3, 735 7, 996 5, 769 4, 514	40 41 42 43 44 45
15, 019 16, 383 15, 087 23, 562 32, 028 49, 311	3, 895 4, 200 3, 061 16, 081 21, 495 22, 896	2, 433 1, 689 1, 162 17, 796 29, 130 26, 568	11, 111 11, 332 9, 886 39, 596 54, 588 52, 099	6, 898 4, 708 994 40, 756 29, 850 17, 473	5, 618 7, 147 6, 802 14, 331 23, 270 28, 499	11, 797 12, 416 12, 042 20, 255 20, 580 21, 266	13, 329 15, 247 8, 904 48, 133 79, 507 70, 841	2, 121 3, 669 4, 631 5, 603 24, 429 18, 509	2, 167 1, 792 2, 991 7, 099 10, 309 14, 777	3, 138 3, 723 6, 665 12, 828 11, 993 35, 924	8, 011 7, 189 7, 516 12, 992 11, 024 14, 804	7, 231 7, 091 6, 912 25, 291 34, 406 45, 111	1, 671 1, 653 4, 205 17, 351 30, 358 51, 925	6, 089 4, 500 2, 696 10, 661 27, 347 7, 995	46 47 48 49 50 51
17, 979 21, 556 23, 328 47, 417 52, 078 146, 218	4, 053 6, 344 7, 256 16, 317 18, 235 20, 295	12, 782 10, 158 13, 850 129, 892 164, 478 196, 422	11, 804 4, 320 8, 281 70, 526 39, 114 22, 780	18, 552 12, 898 9, 731 175, 257 151, 067 139, 193	4, 939 3, 030 2, 760 17, 809 15, 901 13, 671	9, 726 8, 796 6, 254 10, 053 17, 729 11, 882	22, 639 25, 246 19, 352 94, 232 99, 261 105, 930	2, 558 4, 351 2, 430 10, 520 54, 697 45, 133	3, 525 1, 879 2, 588 9, 539 10, 311 15, 972	2, 788 2, 739 4, 947 17, 959 15, 871 25, 053	3, 182 2, 852 3, 968 15, 554 8, 954 11, 304	13, 617 13, 329 15, 040 92, 400 191, 548 158, 762	15, 327 19, 281 35, 285 183, 243 273, 342 384, 210	1, 670 3, 569 3, 657 10, 932 19, 173 11, 429	52 53 54 55 56 56
51, 215 54, 652 132, 456 186, 768 125, 864 180, 560 563, 820 295, 081 454, 697	31, 828 33, 492 17, 738 74, 143 58, 163 25, 474 63, 643 348, 590 153, 000	191, 075 231, 348 223, 301 552, 828 545, 386 524, 532 739, 992 419, 513 345, 333	82, 712 106, 782 18, 930 134, 648 48, 568 53, 932 349, 695 196, 096 182, 056	213, 891 198, 403 221, 238 311, 753 282, 744 385, 625 511, 320 282, 551 431, 222	32, 812 60, 074 11, 552 25, 388 19, 983 7, 283 125, 042 364, 546 56, 056	13, 281 19, 055 4, 580 34, 954 27, 733 14, 480 20, 500 10, 000	104, 230 89, 712 79, 118 236, 191 199, 311 265, 501 1, 380, 113 1, 245, 870 895, 382	28, 939 73, 608 37, 973 67, 613 43, 915 47, 109 319, 015 159, 887 361, 400	42, 586 26, 275 26, 260 105, 817 55, 266 66, 472 712, 460 457, 205 199, 600	112, 973 60, 859 76, 073 58, 025 83, 952 107, 391 703, 382 1, 248, 601 915, 920	52, 129 30, 697 7, 516 32, 842 10, 052 13, 042 5, 032 34, 870 13, 870	155, 349 238, 555 131, 875 210, 135 176, 918 159, 673 699, 721 367, 588 255, 450	254, 492 291, 676 400, 591 585, 665 461, 853 699, 131 887, 524 489, 002 939, 504	34, 450 39, 422 11, 921 53, 505 59, 406 42, 238 493, 828 1, 233, 615 910, 290	58 59 60 61 62 63 64 65
2 445 483 1, 144 1, 522 3, 516 4, 164	1 21 212 154 379 246 1, 251 689	15 13 20 140 151	2 3, 510 8, 306 4, 087 3, 184 4, 546 4, 133	37 89 479 267 2, 118 983	3 6 2, 752 762 3, 159 1, 080 2, 300 1, 640	18 2 663 227 2,354 730 4,098 3,235	5 2 609 834 980 3, 054 3, 047 3, 720	1, 297 1, 329 1, 199 1, 069 1, 051 839	12 240 225 302 398 832 741	280 1, 121 755 1, 973 966 1, 778	4 9 1, 737 2, 026 3, 950 2, 933 6, 243 4, 438	64 25 165 208 1, 952 1, 934	1 15 168 222	7 1, 539 1, 645 2, 685 2, 205 4, 170 2, 931	67 68 69 70 71 72 73 74
4, 055 4, 126 3, 972 4, 443 2, 347 2, 946 4, 685 5, 343	1, 155 1, 097 2, 313 2, 756 958 955 1, 408 1, 501	683 893 6, 467 9, 957 3, 533 3, 321 37, 748 40, 967	2, 534 2, 275 4, 294 5, 139 957 359 3, 088 1, 949	3, 904 2, 869 17, 915 11, 578 8, 431 5, 501 56, 551 37, 166	1, 497 1, 305 1, 303 2, 035 475 403 1, 054 1, 761	4, 701 4, 724 5, 496 5, 787 2, 610 2, 230 1, 173 1, 889	3, 612 4, 269 6, 899 9, 338 3, 221 3, 282 7, 623 7, 082	468 931 533 2, 352 305 629 1, 223 5, 490	568 512 808 838 263 244 266 196	549 823 446 596 396 310 1, 106	3, 176 2, 673 2, 601 2, 096 712 545 1, 002	3, 156 3, 174 9, 172 11, 025 5, 009 4, 247 27, 970 49, 869	578 717 5,036 10,296 4,336 6,798 49,946 69,930	2, 190 1, 453 2, 342 1, 807 139 445 862 864	75 76 77 78 79 80 81 82
3, 163 4, 375 4, 914 6, 041 3, 527 4, 421	1,530 955 661 1,257 4 429	50, 216 44, 558 54, 385 36, 796 5, 245 3, 885	3, 246 3, 573 4, 400 2, 930 1, 236 1, 370	42, 491 28, 764 23, 683 15, 053 4, 829 2, 213	1, 158 3, 218 295 3, 046 274 74	693 674 353 4, 330 220	5, 069 4, 045 4, 795 6, 383 3, 163 5, 413	2, 282 4, 039 1, 538 1, 233 326 12	532 231 247 164 413 63	4, 584 2, 595 45 260 37 448	1, 872 1, 047 857 403 32 1, 091	26, 655 32, 915 11, 608 5, 522 1, 801 910	44, 026 44, 024 44, 724 29, 445 9, 134 4, 669	1, 303 1, 696 866 4, 615 180 987	83 84 85 86 87 88

COUNTY TABLE III.—VALUE OF FARM LAND AND BUILDINGS, AND IMPLEMENTS AND MACHINERY, 1930, 1925, AND 1920, BY COLOR AND BY TENURE OF FARM OPERATOR

(See definitions in Introductio		THE STATE	Bernalillo	Catron	Chaves	Colfax	Curry	De Baca	200
Value of land and buildings, total	1920 dollars	207, 859, 492 174, 916, 929 221, 814, 212	5, 155, 594 4, 891, 383 5, 971, 057	2, 695, 734 2, 700, 361	11, 931, 606 10, 214, 684 15, 785, 341	14, 376, 712 13, 358, 010 20, 234, 873	14, 095, 412 9, 962, 562 13, 887, 095	3, 538, 175 3, 224, 728 5, 286, 539	20, 3 10, 8 8, 0
Land (excluding buildings)	1930dollars1925dollars1	180, 721, 208 152, 033, 329	3, 901, 110 3, 817, 146	2, 428, 564 2, 389, 431	10, 290, 009 8, 580, 993	12, 983, 666 12, 268, 158	12, 490, 434 8, 845, 910 12, 513, 383	3, 262, 360 2, 928, 173	17, 7 9, 2
Land (excluding buildings)	1920dollars 1930dollars 1925dollars	180, 721, 208 152, 033, 329 196, 341, 050 27, 138, 284 22, 883, 600 25, 473, 162 16, 516, 597	5,028,895 1,254,484 1,074,237 942,161	267, 170 310, 930	14, 347, 971 1, 641, 597 1, 633, 686	17, 835, 304 1, 393, 046 1, 089, 852	12, 513, 383 1, 604, 978 1, 116, 652	4, 932, 314 275, 815	7, 0 2, 6 1, 6
Farmers' dwellings	1920dollars 1930dollars	25, 473, 162 16, 516, 597 27, 771	942, 161 890, 388 1, 032	143,830 395	1, 437, 370 993, 645 840	2, 399, 569 710, 493 771	1, 373, 712 822, 082 1, 131	296, 555 354, 225 162, 477 326	1,7
Average values: Land and buildings, per farm	1930dollars	6, 619 5, 520	4, 131 3, 964	6,155 5,845	13, 513	18, 016	11, 160	10,052	
Land and buildings, per acre	1920dollars 1930dollars 1925dollars	7, 432 6, 74 6, 28 9, 09	4, 976 60. 74 22. 33 27. 05	4. 15 3. 50	10, 696 21, 217 5. 16 6. 00 8. 20	16, 451 19, 235 7, 46 7, 05 10, 36	8, 522 11, 829 21, 00 17, 52 18, 74	8, 143 11, 083 2, 32 3, 46 4, 29	
Value of implements and machinery	1930dollars 1925dollars	12, 996, 727 8, 712, 473 9, 745, 369	353, 883 285, 797 258, 887	148, 814 85, 933	767, 126 494, 127 697, 236	459, 287 511, 271	1, 374, 394 538, 020	147, 608 83, 890 149, 549	1, C
Value, by color of farm operator: Land and buildings	1930 dollars 2	204 741 701	4.944.474	2, 695, 734		629, 710 14, 376, 712	715, 056 14, 095, 412	149, 549 3, 538, 175	19,7
	1920 dollars 2	3, 117, 791 2, 370, 274	5, 257, 657 211, 120		15, 725, 641 3, 500	20, 227, 673	13, 887, 095	5, 286, 539	7,9
Values, by tenure of farm operator: Land and buildings— Full owners.	1920dollars	2, 370, 274	713, 400		59, 700	7, 200			. 1
Full owners.	1925 dollars i	77, 094, 408 74, 341, 561	3, 814, 481 3, 737, 394 399, 295	1,690,678 1,057,346	3, 883, 230 3, 368, 590 4, 116, 155 3, 834, 724 1, 404, 306 196, 600 2, 523, 915 2, 814, 770 411, 000 421, 400	2, 333, 000 2, 944, 426	4, 928, 585 4, 936, 547	399, 851 701, 202 2, 363, 468	10, 8 5, 5
Part owners	1925 dollars	69, 086, 377 52, 057, 918 21, 204, 505	376, 936	1,690,678 1,057,346 811,961 1,554,670	4, 115, 155 3, 834, 724	2, 333, 000 2, 944, 426 4, 702, 956 5, 641, 619 5, 332, 785 3, 053, 353 2, 007, 971	4, 928, 585 4, 936, 547 5, 200, 645 2, 199, 345 51, 840	2, 363, 468 1, 592, 585 65, 300	2, 1 8 1, 2
Tenants	1925dollars	16, 347, 190 40, 474, 202	428, 978 403, 128 512, 840	13,000	1,404,306 196,600 2,528 015	5, 332, 785 3, 053, 353 2, 007, 071	51, 840 36, 200 3, 914, 342 2, 790, 470	65, 300 323, 360 709, 556	1, 2 3 6, 0
Cash tenants	1925 dollars 1930 dollars	16, 347, 190 40, 474, 202 32, 170, 260 10, 985, 918	512, 840 373, 925 342, 830	88, 345 23, 200	2, 814, 770 411, 000	1, 718, 612 590, 090	2, 790, 470 656, 460	I 607.581 I	4.2
Other tenants	1920dollars	9, 841, 579 29, 488, 284 22, 328, 681	194, 680 170, 010	11, 545 156, 895	421, 400 2, 117, 915 2, 393, 370	1, 718, 612 590, 090 367, 225 1, 417, 881 1, 351, 387	656, 460 305, 400 3, 257, 882	180, 496 413, 200 529, 060	1, 0 8 5, 0
Implements and machinery— Full owners. Part owners. Managers. Tenants. Cash tenants. Other tenants.	1930,dollars	6, 267, 610	179, 245 284, 920	76,800 104,235	ł		2, 485, 070 534, 741	194, 381	3, 4 5
Part owners Managers	1930dollars	3, 694, 564 423, 825	25, 530 10, 800	34, 430 1, 525	315, 265 224, 591 45, 320 181, 950	141, 150 167, 023 37, 940 113, 174 26, 558 86, 616	534, 741 476, 491 3, 200 359, 962	41,877 79,190 1,000	1
Cash tenants Other tenants	1930 dollars	2, 610, 728 583, 132 2, 027, 596	32, 633 24, 100 8, 533	8,624 1,550 7,074	181, 950 28, 397 153, 553	113, 174 26, 558	359, 962 39, 860 320, 102	1,000 25,541 7,984 17,557	1
(See definitions in Introductions of land and buildings, total		Eddy  10, 343, 9 8, 621, 9 8, 941, 1	_	пире	Harding	_	Lea 9,476,896 8,854,550	Lincoln 4, 349, 498 3, 215, 738 5, 394, 701	2,8 1,2
	1920dollar	8, 941, 1		36 5, 316, 6	313	1, 461, 176	8, 392, 602		-
Land (excluding buildings)	1930dollar 1925dollar	9, 117, 8 7, 508, 3 7, 894, 4 1, 226, 0 1, 113, 5 28 1, 046, 7	77 5,418,5 70 3,184,1 54 3,943,5	586 1,923,9 50 5,008,6 539 4,908,6	5,817,06 022 4,632,51	3 2, 133, 435 1, 416, 904 1, 250, 436	8, 766, 106 8, 222, 604 7, 765, 302	3, 740, 758 2, 816, 603	2,4
Buildings (including dwellings)	1930dollar 1925dollar	1, 226, 0 S 1, 113, 5	38 1,008,9 55 697,5 38 703,2	4, 908, 6 42 234, 4 40 428, 8	163   451, 373 305   468, 52	2   278,040 0   169,670	710,790 631,955	4, 833, 498 608, 740 399, 135	6, 3 41 28
Land (excluding buildings)  Buildings (including dwellings)  Farmers' dwellings Farms reporting  Average values:	1920dollar 1930dollar 1930numbe	769, 3 0r	00   4/8,4	126,	02	210,740   167,085	627, 300 413, 190	561, 203	6
Average values: Laud and buildings, per farm Laud and buildings, per acre.	1930dollar 1925dollar	9,8 5 9,8	14 11,1 51 6,9 90 8,5	59 3, 6 32 6, 2	9, 981 85 6, 661	5, 271	11.559	7, 644 4, 750	
	1925dollar 1920dollar	S 11. S 11.	75 4. 97 6.	84 3. 13 3.	37 6. 5 83 5. 3 39	6, 139 3, 20	12, 234 4. 71 4. 91	8, 429 3, 30 2, 95	
Value of implements and machinery	1925dollar.	S. 555, 2	71 325, 8 89 212, 7 37 262, 8	30 117, 8 65 127, 4 40 157, 2	357, 63 83 320, 55 80	5 140, 370 75, 575 59, 021	287, 015 195, 781 190, 906	265, 065 145, 433 277, 356	1! 1! 4'
Value, by color of farm operator:  Land and buildings	ite 11930dollar 1920dollar	s 10, 302, 9	Į.		1	2, 411, 475	1	4. 346. 248	2.8
	ored 11930dollar	S 41,00	00 1 25.0	22   0, 316, 6 00   14	13			5, 392, 701 3, 250 2, 000	7,00
Values, by tenure of farm operator: Land and buildings— Full owners									1
Part owners	1925dollar 1925dollar	s 2,920,06 s 3,203,68 s 1,683,79		$\begin{array}{c c} 08 & 1,347,6\\ 08 & 702.9 \end{array}$	19   1,011,398 25   1,266,840 19   4,388,879	823, 255 487, 480 1, 428, 490	1, 275, 360 2, 088, 651 6, 305, 431 5, 255, 088 787, 490	1, 377, 698 1, 340, 971 1, 479, 980 1, 374, 247 921, 160 309, 500	50
Managers	1930 dollar	s. 1,027,74 s. 714.8	1, 158, 0 42   1, 167, 9 75   2, 775, 3 45   744, 3	87 1,833,5 39 253,0	02   2,997,356 00   61,100	599, 164	5, 255, 088 - 787, 490	1, 374, 247	3, 5t 35
Tenants	1925dollar:	S. 764, 44 S. 5, 025, 31	744,3 11 517,9	20   81.5	00   184.940	333,000 159,730	1, 108, 615	570, 660	89 56 1, 56 12 8 34 22 13 14 26
Comb damanda	1925dollar 1930dollar	S 3,626,08 S 589,43	53 292, 5 36 184, 2 00 169, 1	95   17, 1	92   651, 860 92   139, 723 00   213, 100	47, 980	862, 840	191,020 203,722 93,300 366,938 97,720	22
Cash tenants		4 435 8	75 333, 6 53 123, 4	25   1, 323, 1	50   667, 346	43, 330 111, 750	245, 775	366, 938	20
Other tenants	1930dollar	s. 3, 434. 8	53   123.4	01   80, 1	00   438,760	123,600	210.090	97,720	4 .
Other tenants	1930dollar	3, 434, 86 s 247, 15	171 8	24 79.1	28 88, 157	75, 215	79, 813	122, 512	1 4
Other tenants.  Implements and machinery— Full owners. Part owners. Managers. Tenants. Cash tenants. Other tenants.	1930dollar	3, 434, 86 s- 247, 15 s- 121, 29 s- 17, 15 s- 372, 39	32 171, 8 02 75, 2 50 52, 0	24 79.1	28 88, 157 10 174, 978	75, 215 55, 140	79, 813 159, 502 5, 300	122, 512 68, 115	(

t "White" includes Mexicans and "Colored" includes Negroes, Indians, Chinese, Japanese, and all other nonwhite races.

COUNTY TABLE III.—VALUE OF FARM LAND AND BUILDINGS, AND IMPLEMENTS AND MACHINERY, 1930, 1925, AND 1920, BY COLOR AND BY TENURE OF FARM OPERATOR—Continued

			<u> </u>					1	
	ITEM (See definitions in Introduction)	McKinley	Mora	Otero	Quay	Rio Arriba	Roosevelt	Sandoval	San Juan
1 2 3	Value of land and buildings, total 1930dollars. 1925dollars. 1920dollars.	_ 2, 246, 898	5, 088, 539 4, 443, 569 10, 115, 711	2, 711, 324 3, 492, 524 2, 806, 704	12, 552, 112 9, 206, 837 9, 777, 411	6, 524, 687 4, 153, 389 5, 126, 854	13, 598, 649 9, 567, 790 8, 720, 657	3, 195, 010 3, 051, 221 2, 820, 867	3, 483, 482 4, 039, 290 3, 220, 109
4	Land (excluding buildings) 1930 dollars	1 024 657	4, 417, 486		11 050 051		12, 138, 116		2, 482, 357 3, 281, 925
5 6 7 8	Buildings (including dwellings)	1, 469, 831 - 352, 275 266, 910	3, 969, 797 9, 041, 199 671, 053 478, 772	2, 194, 659 500, 970 607, 290	8, 160, 937 8, 794, 361 1, 176, 057 1, 045, 900 983, 050 674, 945 1, 118	5, 224, 948 3, 298, 274 4, 194, 551 1, 299, 739 855, 115	8, 680, 240 7, 990, 052 1, 460, 533 887, 550	2, 567, 277 2, 469, 806 2, 292, 021 627, 733 581, 415	3, 281, 925 2, 607, 694 1, 001, 125 757, 365
9 10 11	Farmers' dwellings 1930 dollars Farms reporting 1930 number	224, 290	1, 074, 512 366, 840 1, 199	612, 045 327, 590 461	983, 050 674, 945 1, 118	855, 115 932, 303 947, 536 2, 260	730, 605 929, 621 1, 502	581, 415 528, 846 455, 543 1, 216	612, 415 714, 539 1, 165
12 13 14	Average values:  Land and buildings, per farm	2, 196 5, 821	3, 861 2, 820 5, 293	5, 049 6, 181	10, 674 6, 790 6, 871 7, 62	2,618 1,716 2,485 9.03	8, 612 7, 481 7, 807	2, 441 3, 162 2, 541	2, 450 5, 159
15 16 17	Average values:  Land and buildings, per farm	2, 196 5, 821 2, 547 2, 55 2, 71 9, 56	5, 298 5, 55 7, 25 9, 98	6, 115 12, 71 7, 08 11, 15	7. 62 6. 57 7. 34	9, 03 8, 66 14, 05	10. 61 9. 92 7. 23	13. 42 6. 08 20. 80	3, 684 26. 51 32. 55 40. 82
18 19 20	Value of implements and machinery 1930 dollars 1925 dollars	131, 367 188, 765	236, 370 179, 573 548, 179	222, 248 127, 420 130, 267	1, 031, 819 483, 949 404, 471	421, 283 344, 771 393, 888	839, 674 381, 939 303, 401	215, 474 175, 211 224, 812	406, 521 207, 635 182, 946
	Value, by color of farm operator:  Land and buildings White 1 1930 dollars	1, 574, 925	1 1		12, 549, 282 9, 777, 411	6, 269, 973	13, 598, 649 8, 720, 657	i I	3, 339, 197
21 22 23 24	1920dollars. Colored 11930dollars. 1920dollars. 1920dollars.	1,574,925 1,111,200 612,007 590,036	5, 088, 539 10, 112, 711 3, 000	2, 567, 579 2, 804, 404 143, 745 2, 300	9, 777, 411 2, 880	5, 019, 802 254, 714 107, 052	8, 720, 657	2, 462, 555 2, 552, 158 782, 455 268, 709	3, 134, 889 144, 285 85, 220
	Values, by tenure of farm operator:  Land and buildings—	280,030			1, 1, 1, 1, 1, 1, 1, 1, 1, 1, 1, 1, 1, 1	107,002	1 12 12	200, 108	80, 220
25 26 27 28 29 30 31 32	Values, by tenure of farm operator:  Land and buildings— Full owners	661, 502 654, 034	2, 808, 244 2, 815, 369	2, 110, 136 1, 289, 405 124, 760	2, 554, 701 3, 165, 906	5, 137, 996 3, 144, 935	3, 744, 510 3, 588, 439	2, 396, 092 1, 919, 675	1, 921, 412 2, 389, 870
27 28	Part owners 1930 dollars. 1925 dollars. 1925 dollars. Managers 1930 dollars.	- 007,000	1, 203, 589 1, 009, 505 668, 028	124, 750 452, 851 126, 300	7, 185, 216 4, 715, 046 531, 740	776, 654 420, 245 89, 663	3, 588, 439 4, 541, 344 4, 016, 336 1, 037, 848	460, 631 123, 620 181, 832	378, 970 316, 400
30 31	1930   1930   1930   1930   1930   1930   1930   1930   1930   1930   1930   1930   1930   1930   1930   1930   1930   1930   1930   1930   1930   1930   1930   1930   1930   1930   1930   1930   1930   1930   1930   1930   1930   1930   1930   1930   1930   1930   1930   1930   1930   1930   1930   1930   1930   1930   1930   1930   1930   1930   1930   1930   1930   1930   1930   1930   1930   1930   1930   1930   1930   1930   1930   1930   1930   1930   1930   1930   1930   1930   1930   1930   1930   1930   1930   1930   1930   1930   1930   1930   1930   1930   1930   1930   1930   1930   1930   1930   1930   1930   1930   1930   1930   1930   1930   1930   1930   1930   1930   1930   1930   1930   1930   1930   1930   1930   1930   1930   1930   1930   1930   1930   1930   1930   1930   1930   1930   1930   1930   1930   1930   1930   1930   1930   1930   1930   1930   1930   1930   1930   1930   1930   1930   1930   1930   1930   1930   1930   1930   1930   1930   1930   1930   1930   1930   1930   1930   1930   1930   1930   1930   1930   1930   1930   1930   1930   1930   1930   1930   1930   1930   1930   1930   1930   1930   1930   1930   1930   1930   1930   1930   1930   1930   1930   1930   1930   1930   1930   1930   1930   1930   1930   1930   1930   1930   1930   1930   1930   1930   1930   1930   1930   1930   1930   1930   1930   1930   1930   1930   1930   1930   1930   1930   1930   1930   1930   1930   1930   1930   1930   1930   1930   1930   1930   1930   1930   1930   1930   1930   1930   1930   1930   1930   1930   1930   1930   1930   1930   1930   1930   1930   1930   1930   1930   1930   1930   1930   1930   1930   1930   1930   1930   1930   1930   1930   1930   1930   1930   1930   1930   1930   1930   1930   1930   1930   1930   1930   1930   1930   1930   1930   1930   1930   1930   1930   1930   1930   1930   1930   1930   1930   1930   1930   1930   1930   1930   1930   1930   1930   1930   1930   1930   1930   1930   1930   1930   1930   1930   1930   1930   1930   1930	622,840	408, 678	1, 279, 000	98, 940 2, 280, 455	304, 347 520, 374	85, 920 4, 274, 947 1, 877, 095	569, 310 156, 455	35, 500 393, 100 1, 147, 600
32 33 34	1925dollars_ Cash tenants1930dollars_	327, 960 86, 314	618, 695 137, 682	471, 268 109, 220	1, 226, 945 1, 001, 718	283, 862	1, 877, 095 1, 256, 559	438, 616 99, 945	939, 920 469, 550
35	1925dollars. Other tenants	282, 270 26, 720	97, 590 270, 996	471, 268 109, 220 106, 720 240, 918	595, 900 1, 278, 737 631, 045	76, 094 55, 665 444, 280	1, 256, 559 574, 820 3, 018, 388	312, 236 56, 510	370, 020 678, 050
36	Implements and machinery—	45, 690	521, 105	304, 048	. 1	228, 197	1, 302, 275	126, 380	569, 900
37 38 39	Implements and machinery—	95, 684 19, 588 6, 200	134, 396 67, 354	180, 011 10, 450 6, 455	314, 531 526, 060 10, 110	353, 273 43, 866 11, 482	328, 787 246, 298	177, 210 18, 799 14, 120	289, 691 38, 095
40 41	Tenants	9, 895 6, 645	6, 290 28, 330 9, 035 19, 295	25, 332 6, 002	181. 118	12, 612 3, 885 8, 727	10, 810 253, 779 66, 499	5, 345 1, 440 3, 905	250 78, 485 34, 745
42	Other tenants 1930 dollars	8, 250	19, 295	19, 330	52, 016 129, 102	8,727	66, 499 187, 280	8,905	43,740
	(See definitions in Introduction)	San Migue	Santa Fe	Sierra	Socorro	Taos	Torrance	Union	Valencia
1 2 3	Value of land and buildings, total 1930 doll 1925 doll 1920 doll	ars 8, 937, 4 ars 9, 303, 0 ars 14, 268, 1	509 2, 488, 026 024 3, 173, 368 149 4, 018, 811	3, 015, 472 1, 510, 341 2, 531, 134	2, 574, 115 3, 101, 986 5, 981, 829	2, 976, 870 2, 105, 023 2, 816, 449	4, 634, 553 5, 956, 156 5, 790, 336	14, 140, 699 11, 269, 755 27, 311, 671	3, 332, 347 5, 068, 233 4, 403, 113
4 5	Land (excluding buildings)doll	7, 826, 8 8, 159, 8 12, 043, 6	318 1, 849, 388 500 2, 184, 484	2, 696, 452 1, 300, 836 2, 206, 764	2, 151, 718 2, 673, 553	2, 276, 858 1, 712, 987	4, 030, 949 5, 276, 264	12, 591, 118 9, 924, 320	2, 594, 851 4, 201, 263
6 7 8 9	Land (excluding buildings)	12,043,6 1,110,6 1,143,6 1,2,224,8	524   988, 632	2, 206, 764 319, 020 209, 505 324, 370	422, 397 428, 433 841 197	2, 276, 858 1, 712, 987 2, 365, 101 700, 012 392, 036 451, 348	4, 030, 949 5, 276, 264 5, 152, 411 603, 604 679, 892 637, 925 344, 390	12, 591, 118 9, 924, 320 24, 964, 995 1, 549, 581 1, 345, 435 2, 346, 676 744, 934	2, 594, 851 4, 201, 263 3, 796, 187 737, 496 866, 970 606, 926
10 11	Farmers' dwellings 1920 doll Farms reporting 1930 doll Average values:	er 654, 9	101 020	139, 553	/122	1, 200	844, 390 881	744, 934 1, 399	549, 937 1, 097
12 13	Land and buildings, per farm 1980 doll		352 3, 622 256 2, 833	6, 716 4, 403	3, 032 2, 899	2, 092 1, 769 2, 524	4, 393 3, 934	9, 725 6, 275	2, 616 3, 724
14 15 16 17	1920doll Land and buildings, per acre	nrs 8,6	384 4, 485 68 5, 63 26 8, 56	6, 408 3 3, 40 3 2, 67	5,023 2,80 2,16	17.78	4, 242 3, 84 5, 77	10, 299 7, 27 7, 19	4, 014 5. 33 3. 62
18 19	Value of implements and machinery	ars 356, 3	7. 69 379 200, 86 365 192, 236 353 197, 363		1	236, 290	7. 45 543, 489 877, 653 389, 442	10. 86 845, 266 490, 215 1, 044, 464	4. 40 253, 827 298, 376 168, 696
20	Value, by color of farm operator:  Land and buildings	ire   337.2				ı		1, 044, 464	1.
90	nang and nanguigadoing	ars. 14, 246, 3	559 2, 463, 616 349 3, 991, 581 950 24, 416 27, 230	2, 521, 334	2, 565, 680 5, 981, 519 8, 435 310	2, 692, 886 79, 231 123, 563	4, 634, 553 5, 790, 336	27, 289, 271 4, 000 22, 400	3, 053, 539 4, 218, 148 278, 808 184, 965
23 24	Colored 11000doll	ars 1, 9	27 230	n a soor	1 210	1 123 563			
21 22 23 24	Colored 11000doll	I 01 0							
	Colored 11920doll  Values, by tenure of farm operator:  Land and buildings—  Full owners—doll.	urs 3.080.4	135 1, 596, 715	850 306	1 163 671	2, 350, 680			
	Colored   1   1920	3, 080, 4 4, 262, 0 ars 2, 471, 5	135 1, 596, 711 147 2, 418, 400 167 682, 683	2 659, 328 0 686, 488 3 1 620 576	1, 163, 671 1, 542, 710 991, 834 593, 448	2, 350, 680 1, 695, 495 469, 014 261, 634	1, 772, 646 3, 234, 057 2, 012, 621 1, 548, 769		
	Colored   1   1920   doll	3, 080, 4 4, 262, 0 471, 2 471, 2 471, 2 471, 2 473, 2 473, 2 473, 2 473, 2 473, 2 473, 2 473, 2 473, 2 473, 2 473, 2 473, 2 473, 2 473, 2 473, 2 473, 2 473, 2 473, 2 473, 2 473, 2 473, 2 473, 2 473, 2 473, 2 473, 2 473, 2 473, 2 473, 2 473, 2 473, 2 473, 2 473, 2 473, 2 473, 2 473, 2 473, 2 473, 2 473, 2 473, 2 473, 2 473, 2 473, 2 473, 2 473, 2 473, 2 473, 2 473, 2 473, 2 473, 2 473, 2 473, 2 473, 2 473, 2 473, 2 473, 2 473, 2 473, 2 473, 2 473, 2 473, 2 473, 2 473, 2 473, 2 473, 2 473, 2 473, 2 473, 2 473, 2 473, 2 473, 2 473, 2 473, 2 473, 2 473, 2 473, 2 473, 2 473, 2 473, 2 473, 2 473, 2 473, 2 473, 2 473, 2 473, 2 473, 2 473, 2 473, 2 473, 2 473, 2 473, 2 473, 2 473, 2 473, 2 473, 2 473, 2 473, 2 473, 2 473, 2 473, 2 473, 2 473, 2 473, 2 473, 2 473, 2 473, 2 473, 2 473, 2 473, 2 473, 2 473, 2 473, 2 473, 2 473, 2 473, 2 473, 2 473, 2 473, 2 473, 2 473, 2 473, 2 473, 2 473, 2 473, 2 473, 2 473, 2 473, 2 473, 2 473, 2 473, 2 473, 2 473, 2 473, 2 473, 2 473, 2 473, 2 473, 2 473, 2 473, 2 473, 2 473, 2 473, 2 473, 2 473, 2 473, 2 473, 2 473, 2 473, 2 473, 2 473, 2 473, 2 473, 2 473, 2 473, 2 473, 2 473, 2 473, 2 473, 2 473, 2 473, 2 473, 2 473, 2 473, 2 473, 2 473, 2 473, 2 473, 2 473, 2 473, 2 473, 2 473, 2 473, 2 473, 2 473, 2 473, 2 473, 2 473, 2 473, 2 473, 2 473, 2 473, 2 473, 2 473, 2 473, 2 473, 2 473, 2 473, 2 473, 2 473, 2 473, 2 473, 2 473, 2 473, 2 473, 2 473, 2 473, 2 473, 2 473, 2 473, 2 473, 2 473, 2 473, 2 473, 2 473, 2 473, 2 473, 2 473, 2 473, 2 473, 2 473, 2 473, 2 473, 2 473, 2 473, 2 473, 2 473, 2 473, 2 473, 2 473, 2 473, 2 473, 2 473, 2 473, 2 473, 2 473, 2 473, 2 473, 2 473, 2 473, 2 473, 2 473, 2 473, 2 473, 2 473, 2 473, 2 473, 2 473, 2 473, 2 473, 2 473, 2 473, 2 473, 2 473, 2 473, 2 473, 2 473, 2 473, 2 473, 2 473, 2 473, 2 473, 2 473, 2 473, 2 473, 2 473, 2 473, 2 473, 2 473, 2 473, 2 473, 2 473, 2 473, 2 473, 2 473, 2 473, 2 473, 2 473, 2 473, 2 473, 2 473, 2 473, 2 473, 2 473, 2 473, 2 473, 2 473, 2 473, 2 473, 2 473, 2 473, 2 473, 2 473, 2 473, 2 473, 2 473, 2 473, 2 473, 2 473	135 1, 596, 712 2, 418, 400 267 682, 683 341 518, 288 306 22, 000	659, 328 686, 488 3 1, 620, 576 378, 361 499, 492	1, 163, 671 1, 542, 710 991, 834 593, 448 807, 715	2, 350, 680 1, 695, 495 469, 014 261, 634 8, 600 4, 000	1,772,646 3,234,057 2,012,621 1,548,769 6,400 3,200		
.	Colored   1   1920   doll	ars 3, 080, 4 4, 282, 0 4, 282, 0 1, 300, 2 4, 2471, 2 1, 300, 4 1, 252, 2 693, 6 485 801, 7	135 1, 596, 712 147 2, 418, 400 158, 268 1518, 288 1518, 288 1518, 288 1518, 288 1518, 288 1518, 268 1518, 268	2 659, 328 686, 488 3 1, 620, 576 378, 361 6 499, 492 6 236, 076 1 85, 890	1, 163, 671 1, 542, 710 991, 834 593, 448 807, 715 711, 152 110, 895 254, 676	2, 350, 680 1, 695, 495 469, 014 261, 634 8, 600 4, 000 148, 576 143, 884	1,772,646 3,234,057 2,012,621 1,548,769 6,400 3,200 842,886 1,170,130		
	Colored   1, 1920,doll   1920,doll   1920,doll   1920,doll   1920,doll   1920,doll   1920,doll   1920,doll   1920,doll   1925,doll	3, 080, 4 315 4, 262, 6 315 1, 300, 6 315 2, 133, 6 315 2, 133, 6 315 3, 046, 4 1, 252, 2 315 693, 6 315 801, 7	135 1, 596, 712 147 2, 418, 400 687 682, 683 141 518, 28, 106 22, 000 126 79, 133 101 186, 62/ 100 157, 544 183 58, 95/ 100 11, 900	2 659, 328 686, 488 3 1, 620, 576 378, 361 6 499, 492 6 236, 076 1 85, 890	1, 163, 671 1, 542, 710 991, 834 593, 448 807, 715 711, 152 110, 895 254, 676	2, 350, 680 1, 695, 495 469, 014 261, 634 8, 600 4, 000 148, 576 143, 884	1,772,646 3,234,057 2,012,621 1,548,769 6,400 3,200 842,886 1,170,130		
25 26 27 28 29 30 31 32 33 34 35 36	Colored   1   1920   doll	3, 080, 4 4, 262, 6 175 1, 300, 6 175 1, 300, 6 175 2, 133, 6 1, 252, 2 175 693, 6 175 801, 7 175 304, 1	13.5 1, 596, 711 147 2, 418, 400 1807 682, 683 181 518, 288 181 518, 288 182, 000 186, 622 191 186, 622 191 157, 541 183 58, 956 110 117, 900 118 127, 677 145, 644	2 659, 328 686, 488 3 1, 620, 576 378, 361 499, 492 259, 602 5 236, 076 6 185, 890 6 45, 660 0 45, 665 5 171, 076 5 140, 230	1, 163, 671 1, 542, 710 991, 834 593, 448 307, 715 711, 152 254, 676 39, 240 167, 980 71, 655 96, 696	2, 350, 680 1, 995, 495 469, 014 281, 634 8, 500 4, 000 148, 576 143, 894 63, 800 78, 024 84, 776 65, 870	1,772,646 3,234,067 2,012,621 1,548,769 6,400 3,200 842,886 1,170,130 89,475 397,860 753,411 772,270	3, 677, 240 4, 805, 052 6, 693, 217 3, 763, 388 290, 280 3, 479, 962 2, 391, 795 1, 147, 065 398, 690 2, 332, 897 1, 993, 105	2, 120, 382 2, 500, 951 730, 144 1, 321, 140 20, 800 1, 014, 124 452, 021 232, 018 131, 796 86, 880 320, 225 145, 138
25 26 27 28 29 30 31 32 33 34 35 36 37	Colored   1, 1920,doll   1920,doll   1920,doll   1920,doll   1920,doll   1920,doll   1920,doll   1920,doll   1920,doll   1920,doll   1925,doll	ars. 3,080,4 ars. 4,282,6 ars. 2,471,2 ars. 1,300,6 ars. 3,046,4 ars. 1,262,2 ars. 1,262,2 ars. 460,4 ars. 304,1 ars. 460,4 ars. 389,8 ars. 389,8 ars. 389,8	135 1,596,712 147 2,418,400 167 682,683 141 518,281 106 22,000 126 79,133 101 186,622 110 157,544 183 58,956 110 127,676 110 127,686 110 127,686 110 127,686 110 127,644	659, 322 686, 488 3 1, 620, 576 5 378, 361 499, 492 6 259, 602 6 185, 890 6 171, 076 6 140, 230 4 52, 080 6 3, 115 6 3, 115	1, 163, 671 1, 542, 710 991, 834 503, 448 807, 715 711, 152 110, 895 264, 676 39, 240 167, 980 96, 696	2, 350, 680 1, 695, 495 469, 014 261, 634 8, 600 148, 576 143, 894 63, 800 78, 024 84, 776 65, 870 192, 113 33, 462 1, 550	1,772,646 3,234,627 2,012,621 1,548,769 6,400 3,200 842,886 1,170,130 89,475 397,860 753,411 772,270 251,476 187,543	3, 677, 240 4, 805, 052 6, 693, 217 3, 763, 388 290, 280 3, 479, 962 2, 391, 795 1, 147, 065 398, 690 2, 332, 897 1, 993, 105	2, 120, 382 2, 500, 951 730, 144 1, 321, 140 20, 800 1, 014, 124 452, 021 232, 018 131, 796 86, 880 320, 225 145, 138
	Colored   1   1920   doll	AIRS. 3,080,4 AIRS. 4,202,4 AIRS. 2,471,2 AIRS. 1,300,6 AIRS. 3,046,4 AIRS. 3,046,4 AIRS. 304,1 AIRS. 304,1 AIRS. 304,1 AIRS. 460,4 AIRS. 214,8 AIRS. 389,8 AIRS.	135 1,596,712 147 2,418,400 167 682,683 141 518,281 106 22,000 126 79,133 101 186,622 110 157,544 183 58,956 110 127,676 110 127,686 110 127,686 110 127,686 110 127,644	659, 322 686, 488 1, 620, 576 378, 361 490, 492 8 259, 602 236, 076 5 186, 880 6 45, 680 6 47, 665 6 171, 076 6 140, 230 4 22, 080 1 2, 680 1 11, 158 1 2, 3 3, 115 1 12, 680 1 3, 3 3, 3 3, 3 3, 3 3, 3 3, 3 3, 3 3,	1, 163, 671 1, 542, 710 991, 834 503, 448 807, 715 711, 152 110, 895 264, 676 39, 240 167, 980 96, 696	2, 350, 680 1, 695, 495 469, 014 281, 634 8, 600 4, 000 148, 576 143, 894 63, 800 78, 024 84, 778 65, 870 192, 112 33, 462 1, 550 9, 165	1,772,646 3,234,067 2,012,621 1,548,769 6,400 3,200 842,886 1,170,130 89,475 397,860 753,411 772,270	3, 677, 240 4, 805, 527 6, 693, 217 3, 763, 388 290, 280 3, 479, 962 2, 391, 795 1, 147, 065 398, 690 2, 332, 897 1, 993, 105	2, 120, 382 2, 500, 951 730, 144 1, 321, 140 20, 800 1, 014, 124 452, 021 232, 018 131, 796 86, 880 320, 225 145, 138

^{1 &}quot;White" includes Mexicans and "Colored" includes Negroes, Indians, Chinese, Japanese, and all other nonwhite races.

COUNTY TABLE IV.—HORSES, MULES, CATTLE, AND SWINE ON FARMS, 1930, 1925,

(Other classes of livestock and livestock

1	ITEM (See definitions in Introduction)	THE STATE	Bernalillo	Catron	Chaves	Colfax	Curry	De Baca	Dona Ana
	DOMESTIC ANIMAIS	, t			-				
1 2	Horses on farms, Apr. 1, 1930, totalnumber_ Colts born between Jan. 1 and Apr. 1, 1930number_ farms reporting_	141, 123 3, 016	2, 813 52	2, 642 41	5, 344 115	4, 960 81	5, 821 101	3, 548 100	4, 879 44
3	Colts born in 1929 (yearlings)	1, 523 8, 877	39 138	19 222	52 397	42 367	$\frac{62}{224}$	22 311	26 108
5 6	farms reporting	, 0,104	65 150	96 217	135 337	144 323	119 1 <u>34</u>	62 221	50 52
. 7 8 9	Horses born before 1928	3, 296 121, 048	62 2, 473 1, 013	90 2, 162 351	99 4, 495 665	132 4, 189 634	77 5, 362 946	2, 916 283	27 4, 475 1, 481
10 11	farms reporting Horses and colts on farms, Apr. 1, born before Jan. 1, 1930number Horses and colts on farms, Jan. 1, 1935number	25, 210 138, 107 186, 573	2, 761 3, 533	2,601 4,112	5, 229 6, 369	4, 879 6, 177	5, 720 5, 986	3, 448 2, 619	4, 635 4, 834
12 13	1020 number	182, 686 24, 459	3, 497 341	605	8, 388 746	7, 511 603	6,831 469	3, 214 388	4,627 374
14 15	Colts under 2 years of age, 1925 number. 1920 number. Horses 2 years old and over, 1925 number. 1920 number.	31, 240 162, 114	333 3, 192	3, 507	1, 358 5, 623	1,444 5.574	1, 014 5, 517 5, 817	379 2, 231 2, 835	802 4, 460 3, 825
16 17		151, 446 22, 935	3, 164 269	309	7, 030 1, 242	6, 067 507	I, 567	562	2, 107
18 19	Mules on farms, Apr. 1, 1930, total number.  Mule colts born between Jan. 1 and Apr. 1, 1930 number.  farms reporting.	258 150	1 1		6 5	. 9	26 18	26 2	1
20 21	Mule colts born in 1929 (yearlings)number	1, 111 452	1	6	61 19	34 22	114 57	62	6.
23	Mule colts born in 1928 (2-year-olds) Iarms reporting  Mules born before 1928	1, 019 403 20, 547	8 4 259	6 4 297	58 21 1, 117	16 9 448	97 37 1, 330	8 49 9 425	2, 096
25 26	Mules born before 1928	6, 669 22, 677	106 268	125 309	296 1, 236	130 498	355 1, 541	120 536	725 2, 108
27 28	Mules and mule colts on farms, Jan. 1, 1925number 1920number	30, 837 20, 369	213 197	333	1, 512 835	740 770	3, 174 2, 059	501 474	977 556
18 19 20 21 22 23 24 25 26 27 28 29 30 31	Mule colts under 2 years of age, 1925number	4, 918 4, 265	10 29	14	305 367	100 115	450 665	96 142	44 51
31 32	Mules 2 years old and over, 1925 number 1920 number	25, 919 16, 104	203 168	319	1, 207 468	640 655	2, 724 1, 394	405 332	933 505
33 34	Farms reporting horses and (or) mules, 1930number  1925number	26, 590 27, 922	1,071 1,018	366 415	730 831	674 758	997 1, 050	295 360	1,693 1,163
35 36 37 38 39 40	Cattle on farms, Apr. 1, 1930, total number.  Calves born between Jan. 1 and Apr. 1, 1930. number.  farms reporting.	1,055,327 132,083	5, 690 647	24, 940 1, 173	74, 371 11, 075	63, 995 4, 769	19, 911 3, 310	30, 526 5, 150	16, 104 1, 832
38	Store and halls have in 1000 (wearlings) number (	11, 562 113, 894	167 526	177 3, 503	426 6, 439	8, 490	822 1, 884	233 4, 119	341 1,369 100
40	Haifare born in 1999 (Waselings) number 1	7, 425 138, 220 10, 710	95 668 161	187 3, 663 229	285 9, 143 405	306 9, 645 397	2, 752 672	3, 681 184	2, 077 237
42 43 44	Bulls born before 1929number	21, 861 5, 046	141	578 121	1, 540 194	1, 069 191	336 224	484 127	371 64
45	Steers born in 1928 (2-year-olds)number	30, 705 1, 316	133 30	1, 145 62	2, 732 54	3, 220 58	339 31	1, 342 27	96 13
46 47	Bulls born before 1929number_ farms reporting Steers born in 1928 (2-year-olds)iarms reporting Steers born before 1928number mumber_ farms reporting farms reporting	21, 535 605	170 20	1, 160 31	2, 425 13	3, 125 25	246 10	171 6	8
48 49	Steers born before 1923	12, 507 3, 880	291 76	320 73	535 176	828 184	908 340	233 64	353 99
50 51	Kept mainly for beef production number farms reporting	80, 184 3, 563	243 40	1, 891 100	5, 420 123	4, 291 119	1, 149 83	2, 367 92	1, 341 33
52	Cows and helfers born before 1928— Kept mainly for milk production————————————————————————————————————	57, 391	1,790	524	2, 652	3, 152	5, 178	916	2, 843
53 54	Kept mainly for milk production number  Kept mainly for beef production number  Kept mainly for beef production number  Cattle on farms, Apr. 1, born before Jan. 1, 1930 number  Cattle on farms, Jan. 1, 1925 number  1920 number	13, 905 446, 947 7, 925	376 1,081 97	174 10, 983 166	32, 410 184	525 25, 406 198	1, 041 3, 809 126	182 12,063 144	1, 213 5, 815 36
55 56 57	Cattle on farms, Apr. 1, born before Jan. 1, 1980 number	923, 244 1, 266, 688	5, 043 9, 536	23, 767 42, 555	63, 296 78, 250	59, 226 65, 192	16, 601 18, 721	25, 376 28, 875	14, 272
58	1920number Cows and heifers 2 years old and over—	1, 300, 335	7, 180		106, 339	73, 304	30, 538	34, 702	23, 754 22, 692
59 60	Kept mainly for milk production, 1925	39, 383 37, 805	1, 765 1, 608	22, 888	1,606 1,406	3, 786 2, 600	3, 430 3, 674	653 604	2, 856 1, 772 13, 617
61 62	Rapt mainly for beef production, 1925number	691, 672 664, 329	4, 615 2, 189	22, 888	43,061 54,383	35, 732 33, 950	5, 302 11, 063	16, 747 16, 885	10, 889
83 64	Swine on farms, Apr. 1, 1930, total number. Pigs born between Jan. 1 and Apr. 1, 1930 number.	65, 592 22, 780	1, 505 348	831 222	1,869 710	3, 478 948	5, 579 2, 020	558 215	2, 029 619
65 66	Sows and gilts farrowing bet. Jan 1 and June 1, 1930 number	3, 487 6, 809	28 140	32 84	83 136	102 430	256 522 251	36 69 40	126 204 47
67 68 69	Other swine born before Jan. 1, 1930 farms reporting number farms reporting	3, 023 36, 003	1, 017 250	39 525 132	71 973 163	160 2,100 234	3, 037 527	274 69	1, 206 512
70 71 72	Swine on farms, Apr. 1, born before Jan. 1, 1930number Swine on farms, Jan. 1, 1925number	8,833 42,812 55,431	1, 157 1, 360	609 761	1, 159	2, 530 3, 800	3, 559 5, 355	343 484	1, 410 875
72	1920number_	87, 906	2, 229		1, 269 4, 244	5, 548	6, 106	620	5, 985
79	CHICKENS AND CHICKEN EGGS	007.454	00.000	7 800	20.467	37, 558	107, 561	15, 322	64, 854
73 74 75	Chickens over 3 months old, on farms, Apr. 1, 1930number_ farms reporting	961, 474 21, 148 6, 790, 634	28, 626 592 181, 500	7, 800 341 54, 884	39, 487 740 281, 828	663 258, 320	1, 101 754, 843	260 112, 441	1,610 489,607
75 76 77 78	1924	4, 075, 394 3, 062, 790	149, 573 141, 250	17, 299	281, 828 148, 704 109, 750	170, 474 183, 478	532, 278 273, 286	50, 657 37, 006	229, 618 174, 097 261, 042
78	Chicken eggs sold in 1929	3, 778, 872 8, 846	116, 255 222	10, 829 93	163, 044 384	138, 845   294	547, 110 829	55, 457 133	430 1
1	Chicken eggs produced   in 1929   farms reporting   1924   dozens   dozens   dozens   dozens   dozens   dozens   dozens   dozens   dozens   dozens   dozens   dozens   farms reporting   dozens   farms reporting   dozens   farms reporting   dozens   farms reporting   dozens   farms reporting   dozens   farms reporting   dozens   farms reporting   farms reporting   farms reporting   farms reporting   farms reporting   farms reporting   farms reporting   farms reporting   farms reporting   farms reporting   farms reporting   farms reporting   farms reporting   farms reporting   farms reporting   farms reporting   farms reporting   farms reporting   farms reporting   farms reporting   farms reporting   farms reporting   farms reporting   farms reporting   farms reporting   farms reporting   farms reporting   farms reporting   farms reporting   farms reporting   farms reporting   farms reporting   farms reporting   farms reporting   farms reporting   farms reporting   farms reporting   farms reporting   farms reporting   farms reporting   farms reporting   farms reporting   farms reporting   farms reporting   farms reporting   farms reporting   farms reporting   farms reporting   farms reporting   farms reporting   farms reporting   farms reporting   farms reporting   farms reporting   farms reporting   farms reporting   farms reporting   farms reporting   farms reporting   farms reporting   farms reporting   farms reporting   farms reporting   farms reporting   farms reporting   farms reporting   farms reporting   farms reporting   farms reporting   farms reporting   farms reporting   farms reporting   farms reporting   farms reporting   farms reporting   farms reporting   farms reporting   farms reporting   farms reporting   farms reporting   farms reporting   farms reporting   farms reporting   farms reporting   farms reporting   farms reporting   farms reporting   farms reporting   farms reporting   farms reporting   farms reporting   farms reporting   farms reporting   farms reporting   farms reporting   farms	1, 112, 958 447, 984	80, 388 11, 830	3,722	45, 675 20, 542 738	69, 505 17, 344 662	139, 060 45, 551 1, 099	9, 879 7, 570 260	75, 437 31, 666 1, 603
3 1	hickons raised 1 in 1000	21, 080 1, 485, 609	587 41,881 582	341 13, 043 346	68, 211 723	59, 497 674	146, 799 1, 096	23, 657 261	108, 902
5 6	1924	21, 103 1, 122, 742 920, 979	32, 204 57, 147	8, 344	54, 711 20, 558	42, 340 52, 696	123, 365 89, 506	18, 458	56, 804 40, 170
7 8	Chickens sold alive or dressed in 1929number	408, 588 5, 534	12, 550 130	2, 947 69	25, 668 272	17,048	40, 632 503	5, 442 95	30, 922 304
9 0   1	1924 farms reporting number 1919 number 1919 number 1919 number 1919 number 1919 number 1919 farms reporting 1919 number 1919 number 1919 number 1919 number 1919 number 1919 number 1919 number 1919 farms reporting number 1919 number 1919 number 1919 number 1919 number 1919 number 1919 number 1919 number 1919 number 1919 number 1919 number 1919 number 1919 number 1919 number 1919 number 1919 number 1919 number 1919 number 1919 number 1919 number 1919 number 1919 number 1919 number 1919 number 1919 number 1919 number 1919 number 1919 number 1919 number 1919 number 1919 number 1919 number 1919 number 1919 number 1919 number 1919 number 1919 number 1919 number 1919 number 1919 number 1919 number 1919 number 1919 number 1919 number 1919 number 1919 number 1919 number 1919 number 1919 number 1919 number 1919 number 1919 number 1919 number 1919 number 1919 number 1919 number 1919 number 1919 number 1919 number 1919 number 1919 number 1919 number 1919 number 1919 number 1919 number 1919 number 1919 number 1919 number 1919 number 1919 number 1919 number 1919 number 1919 number 1919 number 1919 number 1919 number 1919 number 1919 number 1919 number 1919 number 1919 number 1919 number 1919 number 1919 number 1919 number 1919 number 1919 number 1919 number 1919 number 1919 number 1919 number 1919 number 1919 number 1919 number 1919 number 1919 number 1919 number 1919 number 1919 number 1919 number 1919 number 1919 number 1919 number 1919 number 1919 number 1919 number 1919 number 1919 number 1919 number 1919 number 1919 number 1919 number 1919 number 1919 number 1919 number 1919 number 1919 number 1919 number 1919 number 1919 number 1919 number 1919 number 1919 number 1919 number 1919 number 1919 number 1919 number 1919 number 1919 number 1919 number 1919 number 1919 number 1919 number 1919 number 1919 number 1919 number 1919 number 1919 number 1919 number 1919 number 1919 number 1919 number 1919 number 1919 number 1919 number 1919 number 1919 number 1919 number 1919 number 1919 number 1919 number 1919 number 1919 number 1	154, 123 500, 802	19, 210   - 22, 895	2, 034 18	9, 386 27, 046 132	8, 559 33, 152 153	15, 739 55, 250 215	1, 771 8, 264 58	12, 132 53, 907 194
h   h,	farms reporting	2, 507	133	18	134	199	210	30	

¹ Including estimates for incomplete reports. A successful and evaluation of the second of the second of the second of the second of the second of the second of the second of the second of the second of the second of the second of the second of the second of the second of the second of the second of the second of the second of the second of the second of the second of the second of the second of the second of the second of the second of the second of the second of the second of the second of the second of the second of the second of the second of the second of the second of the second of the second of the second of the second of the second of the second of the second of the second of the second of the second of the second of the second of the second of the second of the second of the second of the second of the second of the second of the second of the second of the second of the second of the second of the second of the second of the second of the second of the second of the second of the second of the second of the second of the second of the second of the second of the second of the second of the second of the second of the second of the second of the second of the second of the second of the second of the second of the second of the second of the second of the second of the second of the second of the second of the second of the second of the second of the second of the second of the second of the second of the second of the second of the second of the second of the second of the second of the second of the second of the second of the second of the second of the second of the second of the second of the second of the second of the second of the second of the second of the second of the second of the second of the second of the second of the second of the second of the second of the second of the second of the second of the second of the second of the second of the second of the second of the second of the second of the second of the second of the second of the second of the second of the second of the secon

The Control of the Control of the Control of the Control of the Control of the Control of the Control of the Control of the Control of the Control of the Control of the Control of the Control of the Control of the Control of the Control of the Control of the Control of the Control of the Control of the Control of the Control of the Control of the Control of the Control of the Control of the Control of the Control of the Control of the Control of the Control of the Control of the Control of the Control of the Control of the Control of the Control of the Control of the Control of the Control of the Control of the Control of the Control of the Control of the Control of the Control of the Control of the Control of the Control of the Control of the Control of the Control of the Control of the Control of the Control of the Control of the Control of the Control of the Control of the Control of the Control of the Control of the Control of the Control of the Control of the Control of the Control of the Control of the Control of the Control of the Control of the Control of the Control of the Control of the Control of the Control of the Control of the Control of the Control of the Control of the Control of the Control of the Control of the Control of the Control of the Control of the Control of the Control of the Control of the Control of the Control of the Control of the Control of the Control of the Control of the Control of the Control of the Control of the Control of the Control of the Control of the Control of the Control of the Control of the Control of the Control of the Control of the Control of the Control of the Control of the Control of the Control of the Control of the Control of the Control of the Control of the Control of the Control of the Control of the Control of the Control of the Control of the Control of the Control of the Control of the Control of the Control of the Control of the Control of the Control of the Control of the Control of the Control of the Control of the Control of the Control of the Co

AND 1920; CHICKENS ON FARMS, 1930; AND CHICKEN EGGS, 1929, 1924, AND 1919

products are shown in Table IX]

				24.7	1 1 1	4 10			4.00							
Eddy	Grant	Guada- lupe	Harding	Hidalgo	Lea	Lincoln	Luna	Mc- Kinley	Mora	Otero	Quay	Rio Arriba	Roose- velt	Sando- val	San Juan	
5, 290 248 58 385 89 357 68 4, 302 737 5, 044 5, 095 8, 073 5, 54 1, 492 5, 141 6, 581	4, 267 72 35 227 71 264 62 3, 704 446 4, 195 4, 763 4, 534 742 4, 227 3, 792	2, 137 76 40 178 95 137 70 1, 746 442 2, 061 4, 429 4, 034 681 869 3, 748 3, 365	4, 051 74 48 256 115 246 96 3, 475 518 3, 977 5, 263 596 4, 667	1,838 44 41 117 44 149 47 1,528 257 1,794 4,524 2,640 955 505 3,569 2,135	3, 855 188 68 299 97 267 90 3, 101 505 3, 667 5, 544 5, 869 757 752 4, 787 4, 617	3, 462 135 38 285 86 275 66 2, 767 4, 563 4, 563 888 4, 334 8, 675	1, 313 18 13 46 21 54 24 1, 195 160 1, 295 2, 290 4, 486 393 393 1, 904 4, 093	5, 906 38 22 278 171 290 149 5, 300 913 5, 868 15, 709 7, 993 3, 284 1, 502 12, 425 6, 491	4, 816 56 270 175 225 123 4, 253 1, 154 4, 748 5, 258 8, 583 1, 491 4, 675 7, 092	3, 030 115 28 225 39 265 40 2, 425 447 2, 915 9, 723 4, 818 1, 705 1, 092 8, 018 3, 726	6, 232 122 68 335 151 274 108 5, 501 7, 408 7, 995 649 1, 191 6, 759 6, 804	7, 365 129 102 451 288 444 232 6, 341 2, 106 7, 236 9, 843 8, 285 1, 581 1, 503 8, 262 6, 782	7, 837 212 124 499 232 258 6, 858 1, 334 7, 625 6, 401 1, 016 5, 484 5, 385	4, 554 50 27 279 123 482 239 3, 743 1, 130 4, 504 4, 775 4, 487 730 4, 231 3, 757	7, 039 139 78 378 170 467 180 6, 055 1, 084 6, 990 7, 303 6, 217 1, 309 907 5, 994 5, 310	1 2 3 4 5 6 7 8 9 10 11 12 13 14 15 16
1,809 16 8 39 14 68 12 1,686 481 1,793 1,933 1,020 314 1,737 706	380 4 8 8 5 13 355 133 376 403 344 22 24 381 320	533 11 5 33 16 39 13 450 172 577 576 122 63 655 513	792 11 8 34 17 59 27 688 207 781 1,099	235 1 19 3 19 3 199 68 234 351 177 57 45 294 132	640 11 8 40 19 51 17 538 186 629 1,249 814 34 118 915	435 5 2 38 11 26 12 306 121 430 531 414 133 62 398 352	267 1 1 8 6 15 4 243 78 266 298 301 82 216 269	342 7 20 4 315 88 342 754 320 216 35 538 285	282 1 12 5 9 4 200 95 281 435 783 62 109 373 674	597 4 1 31 324 6 538 187 593 1,104 342 350 56 754 286	1, 459 18 13 109 38 69 33 1, 263 444 1, 441 3, 109 1, 925 523 496 2, 586 1, 429	404 4 3 10 6 18 10 372 164 400 364 125 56 36 36 38 89	2, 258 49 30 124 63 68 39 2, 017 630 2, 209 2, 975 1, 368 560 463 2, 415 903	341 4 1 6 3 277 12 304 123 337 294 260 18 35 276 225	462 2 2 18 8 8 26 9 416 170 460 482 262 93 77 389 185	17 18 19 20 21 22 23 24 25 26 27 28 29 30 31 32
849 848 34, 784 4, 070 2, 912 173 4, 385 200 978 102 453 29 1, 343 16	100, 272 8, 797 286 10, 595 12, 457 248 2, 736 43 1, 629 43 586 20	463 790 17, 465 1, 956 2, 077 115 2, 676 236 383 100 703 30 317 17	544 724 32, 073 5, 000 392 1, 909 207 4, 605 329 554 174 450 42 177	264 268 25, 897 2, 825 2, 844 134 3, 222 194 066 99 414 23 359 0	519 715 74, 603 11, 973 409 6, 511 344 12, 141 443 1, 472 294 1, 059 25 24 8	439 589 39, 946 5, 350 1, 177 6, 317 239 908 1, 361 52 382 25	174 192 43, 949 6, 797 128 5, 201 98 5, 034 117 1, 106 70 484 24 1, 310	929 376 9, 439 719 60 1, 076 74 1, 058 94 183 51 313 27 624 17	1, 183 1, 415 23, 844 3, 482 2, 954 2, 984 2, 984 2, 984 2, 350 26 81 7	471 450 20, 770 2, 910 2, 94 2, 389 147 2, 526 215 424 108 199 23 504	1, 006 1, 287 64, 638 11, 475 501 501 6, 970 705 992 418 2, 498 477 459 14	2, 152 2, 161 15, 950 1, 270 495 1, 404 320 2, 029 2, 029 335 155 645 48 148 22	1, 417 1, 191 54, 600 10, 313 1, 177 5, 059 6, 900 921 744 361 1, 103 49 405	1, 190 893 9, 369 396 114 1, 185 192 272 290 132 202 47 253 30	1,111 640 12,723 1,158 278 1,297 208 1,569 306 188 105 473 61 251	33 34 35 36 37 38 39 40 41 42 43 44 45 46
280 95 2, 862 93 1, 565	233 51 6, 991 125 956 176	118 41 1, 334 52 466 172	370 120 2,690 130 1,566 294	163 58 2, 479 99 491 126	441 139 5, 689 183	250 69 3, 657 104 912	121 43 3, 189 59	101 20 797 61 221	368 62 1,583 93	178 65 2,687 78	971 292 4, 817 186 4, 633	305 132 957 168 1, 514	1, 781 529 3, 687 151 8, 848 1, 331	143 56 673 115 509 223	370 134 1,076 104 1,519 475	48 49 50 51
553 15, 936 133 30, 714 41, 851 60, 643	55, 292 261 91, 475 125, 831 81, 872	7, 435 190 15, 509 38, 637 35, 305	14, 662 249 27, 073 38, 935	12, 434 141 23, 072 57, 046 27, 851	33, 551 356 62, 630 76, 729 80, 569	229 15, 702 187 34, 595 52, 919 46, 332	20, 185 84 37, 152 32, 819 93, 144	48 4, 347 227 8, 720 28, 269 13, 825	352 8, 687 405 20, 362 19, 339 35, 362	269 8,037 172 17,860 52,982 36,684	26, 082 404 53, 163 53, 608 57, 559	763 7, 343 768 14, 680 22, 311 19, 262	15, 760 231 44, 287 41, 475 49, 510	4, 302 312 8, 973 13, 387 8, 960	4, 822 263 11, 565 15, 730 12, 016	53 54 55 56 57 58
1, 165 1, 135 22, 839 32, 253	827 981 73, 985 43, 555	142 332 20, 095 14, 952	1, 011 19, 152	276 304 37, 269 16, 467	1, 151 105 44, 974 51, 668	611 655 33, 523 27, 148	889 620 19, 359 51, 671	115 220 16, 632 6, 992	1, 100 11, 411 16, 900	789 513 28, 486 21, 311	1, 823 2, 404 29, 088 25, 876	315 800 12, 572 10, 415	3, 454 3, 815 20, 021 24, 180	194 366 8, 286 5, 458	871 1,584 7,250 4,863	59 60 61 62
1, 048 458 88 142 69 448 123 590 673 3, 749	1, 361 511 58 161 42 689 120 850 1, 716 2, 576	413 119 59 26 15 268 129 294 409 661	2, 403 866 103 228 83 1, 309 239 1, 537 8, 031	671 202 20 69 21 400 70 469 1, 479 1, 503	986 344 66 87 38 555 145 642 440	1,499 558 60 138 29 803 102 941 862 2,026	266 93 22 25 11 148 35 173 330 1,264	773 225 29 78 25 470 81 548 662 613	1, 985 768 184 195 116 1, 022 459 1, 217 1, 712 4, 790	1,176 359 50 114 47 703 152 817 986 1,594	4, 609 1, 444 212 425 214 2, 740 520 3, 165 4, 851 8, 212	3, 707 1, 417 300 331 175 1, 959 961 2, 290 2, 509 4, 457	6,820 2,483 350 708 363 3,629 700 4,337 3,065 3,517	697 154 83 80 50 463 228 543 569 1,586	2,124 805 68 223 94 1,096 1,319 2,722 3,321	63 64 65 66 67 68 69 70 71 72
33, 556 689 284, 775 158, 353 124, 905 142, 107 45, 872 16, 159 688 70, 422 63, 372 23, 059 178 6, 180 13, 390 84	18, 955 374 138, 599 89, 622 91, 045 16, 044 8, 940 21, 923 20, 039 8, 839 8, 793 17, 580 44	9, 975 378 70, 038 64, 544 34, 194 26, 639 9, 127 4, 956 378 14, 196 15, 095 13, 187 1, 508 1, 150 1, 376 1, 631 22	29, 085 500 199, 061 121, 312 108, 905 290 39, 731 40, 126 8, 385 145 10, 028 77	11, 339 84, 651 43, 117 26, 519 54, 423 100 6, 945 5, 701 15, 586 12, 958 9, 427 6, 298 70 1, 971 11, 522 39	23, 531 163, 463 73, 261 43, 261 46, 172 10, 842 10, 842 44, 080 34, 080 12, 181 179 3, 792 2, 069 25	11, 999 86, 959 50, 841 58, 278 36, 109 102 9, 009 5, 518 19, 424 17, 417 18, 430 4, 944 58 2, 141 6, 807	14, 395 113, 257 67, 383 71, 149 75, 471 35, 032 7, 131 12, 247 12, 407 12, 347 7, 297 7, 72 7, 78 11, 810 54	2, 685 117 17, 385 34, 221 24, 256 5, 976 32 1, 921 1, 325 1, 325 1, 116 7, 810 3, 880 1, 921 1, 076 925 6	20, 081 138, 667 83, 070 187, 383 46, 052 210 53, 511 9, 585 20, 595 25, 370 38, 140 4, 036 137 4, 381 2, 991	13, 179 107, 777 120, 505 64, 767 61, 540 182 24, 827 6, 480 343 16, 440 23, 723 8, 195 4, 671 79 2, 761 3, 274 20	79, 244 1, 050 562, 322 404, 942 177, 943 354, 050 03, 322 34, 955 1, 049 124, 681 1, 053 109, 631 65, 380 496 7, 548 50, 971	34, 893 1, 697 218, 897 74, 773 58, 9911 291, 875 31, 104 18, 104 1, 691 47, 996 1, 647 20, 993 20, 280 16, 723 147, 590 52	111, 057 1, 435 807, 736 300, 671 149, 383 547, 182 1, 039 65, 702 50, 348 11, 434 171, 737 1, 437 101, 601 62, 553 689 9, 646 43, 259 199	10, 825 75, 893 49, 165 16, 690 1, 690 1, 192 1, 192 1, 193 1, 192 1, 193 1, 192 1, 193 1, 192 1, 193 1, 19	25, 732 194, 632 113, 215 84, 290 99, 754 38, 009 13, 187 39, 889 13, 702 15, 706 5, 948 10, 396 57	73 74 75 76 77 78 79 80 81 82 83 84 85 86 87 88 89 90

COUNTY TABLE IV.—HORSES, MULES, CATTLE, AND SWINE ON FARMS, 1930, 1925, AND 1920; CHICKENS ON FARMS, 1930; AND CHICKEN EGGS, 1929, 1924, AND 1919—Continued

[Other classes of livestock and livestock products are shown in Table IX]

	NTEM (See definitions in Introduction)	San Miguel	Santa Fe	Sierra	Socorro	Taos	Torrance	Union	Valencia
1 2 3 4 5 6 7 8 9 10 11 12 13 14 15 16	DOMESTIC ANIMALS  Horses on farms, Apr. 1, 1930, total	7, 822 173 84 746 355 679 316 6, 224 1, 419 7, 649 8, 761 7, 540 926 1, 236 1, 236 6, 304	2, 043 64 35 173 82 167 79 1, 049 550 1, 979 3, 117 2, 843 373 389 2, 744	2, 733 64 29 149 45 55 2, 375 362 2, 669 3, 290 6, 438 499 1, 267 2, 791 5, 171	2, 428 20 18 127 43 106 51 2, 175 568 2, 408 5, 606 10, 294 4, 834 8, 344	3, 740 106 83 149 121 124 89 3, 361 1, 219 3, 634 3, 578 644 3, 657 265 644 3, 657 2, 934	4, 700 75 45 323 143 228 101 4, 074 882 4, 625 5, 981 945 4, 812 5, 036	10, 201 155 89 654 296 564 238 8, 828 1, 259 10, 046 11, 409 17, 669 1, 058 3, 656 10, 351 14, 013	4, 657 99 52 281 129 291 106 3, 986 4, 558 7, 787 5, 797 1, 026 6, 761 4, 847
17 18 19 20 21 22 23 24 25 26 27 28 29 30 31	Mules on farms, Apr. 1, 1930, total	738 5 5 28 15 24 17 681	231 1 15 9 28 12 187 66 230 443 303 47 37 396 266	273 2 2 8 4 4 256 95 271 248 227 48 27 200 200	213 7 2 14 3 192 73 213 248 492 37 34 221 458	84 4 3 1 1 3 2 76 40 80 70 56 9 2 61 54	1, 635 94 25 69 21 1, 456 400 1, 659 1, 289 133 191 1, 526 1, 098	1, 743 11 6 119 52 76 40 1, 537 1, 732 3, 458 3, 251 535 2, 937 2, 716	219 8 5 19 8 12 8 180 68 211 406 308 97 45 309 203
33 34 35 36 37 38 39 40 41 42 43 44 45 46 47	Farms reporting horses and (or) mules, 1930	1,501 2,019 51,635 3,348 511 7,738 443 6,384 600 1,209 303 2,987 52 2,054	571 922 8, 769 1, 100 210 854 117 992 166 193 87 54 19 35	377 312 30, 106 2, 577 190 3, 466 110 4, 026 178 1, 031 115 142 13 67 6	582 873 26, 909 1, 888 244 3, 008 191 3, 306 204 463 156 833 55 1, 029	1, 236 1, 087 4, 444 455 208 299 148 465 247 99 75 109 56 39	973 1, 216 13, 434 1, 617 376 2, 029 267 1, 520 313 119 433 57 991	1, 307 1, 633 87, 400 13, 762 1, 046 10, 388 10, 625 11, 836 470 2, 568 143 2, 547 91	1, 040 1, 238 16, 781 899 198 1, 421 173 254 424 116 246 50 246 24
48 49 50 51 52 53 54 55 56 57 58	Heifers born in 1928 (2-year-olds)— Kept mainly for milk production number.  Kept mainly for beef production farms reporting.  Cows and heifers born before 1928— Kept mainly for milk production number.  Kept mainly for milk production number.  Kept mainly for beef production farms reporting.  Kept mainly for beef production number.  Cattle on farms, Apr. 1, born before Jan. 1, 1930 number.  Cattle on farms, Jan. 1, 1925 number.  1920 number.	422 130 4, 222 289 1, 695 539 21, 476 537 48, 187 72, 702 51, 083	245 69 519 72 934 266 3,843 206 7,669 7,091 17,023	30 16 3, 022 118 384 118 15, 361 204 27, 529 31, 078 35, 789	74 23 2, 193 124 360 162 13, 845 283 25, 111 53, 205 88, 252	151 75 311 76 1, 031 477 1, 485 387 3, 989 4, 845 4, 872	471 169 771 57 1,859 569 3,430 109 11,817 16,135 23,320	1, 289 417 5, 489 286 5, 942 975 32, 328 532 73, 648 68, 771 123, 446	164 63 1, 787 147 786 374 9, 035 273 15, 882 33, 510 22, 901
59 60 61 62 63 64	Cows and heifers 2 years old and over—  Kept mainly for milk production, 1925	1, 760 1, 169 38, 974 25, 967 1, 837 622	831 610 3, 739 5, 479 804 330	210 145 17, 397 22, 083 754 258	161 653 28, 182 47, 949 388	193 623 2, 707 2, 227 4, 165 1, 974	2, 542 2, 039 6, 889 11, 270 622 142	5, 734 5, 577 27, 488 52, 776 9, 655 3, 131	415 391 19, 392 13, 530 980 343
65 66 67 68 69 70 71 72	Sows and gilts farrowing bet. Jan. I and June 1, 1930	134 168 86 1,047 406 1,215 1,616 2,084	67 95 53 879 220 474 721 1,853	46 102 69 394 103 496 657 1,591	30 54 21 242 86 296 568 1,682	345 468 225 1, 723 756 2, 191 2, 003 4, 220	59 71 33 409 203 480 846 2,009	334 1, 096 464 5, 428 713 6, 524 8, 061 12, 448	107 90 39 547 220 637 1,030 1,364
73 74 75 76 77 78 79 80 81 82 83 84 85 86 87 88 89 90	CHICKENS AND CHICKEN EGGS  Chickens over 3 months old, on farms, Apr. 1, 1930	30, 518 1, 110 207, 922 115, 444 72, 619 100, 787 284 14, 447 14, 232 1, 114 43, 947 1, 117 46, 761 22, 502 8, 465 193 2, 643 13, 142 71	11, 933 87, 190 81, 279 54, 726 35, 703 170 16, 554 5, 802 19, 248 19, 248 19, 248 15, 262 5, 600 101 2, 557 4, 974 25	8, 413 65, 933 26, 429 25, 058 21, 113 73 6, 236 4, 167 323 12, 901 5, 573 10, 780 92 1, 171 2, 229 21	9, 081 398 62, 703 26, 269 59, 512 17, 545 76, 272 4, 214 9, 884 18, 336 1, 029 38 1, 198 3, 432 42	18, 385 120, 998 49, 159 68, 672 41, 793 10, 860 8, 903 21, 972 11, 823 16, 042 1, 710 64 457 3, 893 3, 893	27, 412 188, 329 166, 081 107, 421 89, 992 38, 945 13, 208 40, 169 30, 830 7, 940 4, 025 14, 575 106	85, 975 1, 298 533, 984 384, 873 475, 833 298, 873 199, 789 38, 491 1, 297 135, 867 1, 296 106, 790 143, 260 28, 359 447 17, 999 45, 314	17, 990 126, 184 78, 302 38, 902 41, 452 171 6, 862 7, 955 883 28, 167 7, 799 15, 859 16, 597 7, 446 240 1, 902 7, 884

¹ Including estimates for incomplete reports.

COUNTY TABLE V.—ACREAGE OF GRAIN AND FORAGE CROPS, HAY CROPS, COTTON, SUGAR BEETS, AND POTATO CROPS, 1929, 1924, AND 1919, WITH PRODUCTION AND NUMBER OF FARMS REPORTING, 1929

[Additional crops are shown in Tables VI, VII, and VIII]

(See definitions in Introduction)	THE STATE	Bernalillo	Catron	Chaves	Colfax	Curry	De Bac
CROPS							
Corn, total 1929 acres	248, 357	4, 173	2, 202 166	4, 403 299	11, 559	30, 861 846	2,
Harvested for grain	16, 559 216, 501	852 2,026	1,829	3, 785	354 9, 152	29, 336	1.
hishels	3, 822, 545 14, 628	34, 745 493	36, 541 137	104, 820 270	169, 831 291	431, 889 802	48,
Cut for silageacres	2,415	432	6 36	18 125	85 340	417	
tons farms reporting	14,694 231	3, 672 46	2	2	. 4	1,472 9	
Cut for fodder farms reporting  Cut for fodder acres  Hogged or grazed off  Corn, total 1924 acres	17, 514 11, 927	556 1,159	322 45	286 314	1,022 1,300	597 511	
Corn, total1924acres	215, 811	4, 949	2, 978	2, 281	15, 467	11, 425	
Wheat threshed, total	319,803 4,431,748	1, 206 30, 384	63 700	29 1,027	8, 745 115, 297	149, 863 1, 966, 449	
Winter wheatacres_	238, 150	229	5	. 22	6, 095	148, 177	
bushels farms reporting	3, 917, 953 2, 230	6,244	25 1	765 2	77, 273 139	608	
Spring wheat, other than durum or macaroniacres_bushels_	23, 734 414, 712	865 21, 916	58 675		1, 670 27, 093	41 400	
forme reporting	4, 495	264	10		70	1	
Durum or macaroni wheatacres bushels	7, 924 99, 033	112 2,224		262	980 10, 931	1,650 27,620	
Wheat, totalacres	399 207, 632		28	108	9, 023	5	
1919 Refer 1	135, 185	2,723		1, 253	14, 057	25, 414	
Oats threshed 1929 acres	20, 823	28	228	573	5, 342	1, 443	
bushels	453, 362 1, 635	976 15	5,041 15	28, 062 26	113, 997 177	1 00 1	
1924	35, 034 40, 029	219 798	213	828 1, 147	7, 150 10, 639	8, 313 2, 305	
Oats cut and fed unthreshed1929acres	9, 913	215	291	78	2,682	232	
farms reporting	960 19, 433	61 317	29 799	9 152	95 1, 617	4, 306	
1924	7, 788	9 57	139 2, 210	191 5, 287	2, 529 53, 368		
forms reporting	145, 976 714	2	13	8	126	· 13	
1924BCTCS	7, 648 8, 976	44	52	107 365	1, 737 2, 444	1, 370 15	
1919 acres 1929 acres 1929 acres 1929 acres 1929 acres 1929 acres 1929 acres 1929 acres 1929 acres 1929 acres 1929 acres 1929 acres 1929 acres 1929 acres 1929 acres 1929 acres 1929 acres 1929 acres 1929 acres 1929 acres 1929 acres 1929 acres 1929 acres 1929 acres 1929 acres 1929 acres 1929 acres 1929 acres 1929 acres 1929 acres 1929 acres 1929 acres 1929 acres 1929 acres 1929 acres 1929 acres 1929 acres 1929 acres 1929 acres 1929 acres 1929 acres 1929 acres 1929 acres 1929 acres 1929 acres 1929 acres 1929 acres 1929 acres 1929 acres 1929 acres 1929 acres 1929 acres 1929 acres 1929 acres 1929 acres 1929 acres 1929 acres 1929 acres 1929 acres 1929 acres 1929 acres 1929 acres 1929 acres 1929 acres 1929 acres 1929 acres 1929 acres 1929 acres 1929 acres 1929 acres 1929 acres 1929 acres 1929 acres 1929 acres 1929 acres 1929 acres 1929 acres 1929 acres 1929 acres 1929 acres 1929 acres 1929 acres 1929 acres 1929 acres 1929 acres 1929 acres 1929 acres 1929 acres 1929 acres 1929 acres 1929 acres 1929 acres 1929 acres 1929 acres 1929 acres 1929 acres 1929 acres 1929 acres 1929 acres 1929 acres 1929 acres 1929 acres 1929 acres 1929 acres 1929 acres 1929 acres 1929 acres 1929 acres 1929 acres 1929 acres 1929 acres 1929 acres 1929 acres 1929 acres 1929 acres 1929 acres 1929 acres 1929 acres 1929 acres 1929 acres 1929 acres 1929 acres 1929 acres 1929 acres 1929 acres 1929 acres 1929 acres 1929 acres 1929 acres 1929 acres 1929 acres 1929 acres 1929 acres 1929 acres 1929 acres 1929 acres 1929 acres 1929 acres 1929 acres 1929 acres 1929 acres 1929 acres 1929 acres 1929 acres 1929 acres 1929 acres 1929 acres 1929 acres 1929 acres 1929 acres 1929 acres 1929 acres 1929 acres 1929 acres 1929 acres 1929 acres 1929 acres 1929 acres 1929 acres 1929 acres 1929 acres 1929 acres 1929 acres 1929 acres 1929 acres 1929 acres 1929 acres 1929 acres 1929 acres 1929 acres 1929 acres 1929 acres 1929 acres 1929 acres 1929 acres 1929 acres 1929 acres 1929 acres 1929 acres 1929 acres 1929 acres 1929 acres 1929 acres 1929 acres 1929 acres 1929 acres	173, 487	4, 136	1,896 3,325	12, 290 31, 637	2,444 27,132 39,843	26 22	1, 3,
1924acres	321, 921 204, 780	11,022 6,108	1, 510	15, 594 17, 316	25, 837	3, 265	1,
1919acres	223, 621	7,355		17, 316	35, 187 2, 419	2,015	1,
Timothy and (or) timothy and clover mixed1929acrestons	10, 656 13, 358	3 5	102 133		2, 419 2, 501		
farms reporting 1924acres	795 7, 231	13	12 8	53	74		<del>-</del>
Clovers—red, alsike, and mammoth 1929 acres.	8,716	3		185	1,768		,i
Clovers—red, alsike, and mammoth 1929 tons	138 307			25 25			
farms reporting	19	1		1 10			
Clovers—sweet, crimson, and Japanacres	262 599		4	63	176		
forms reporting	707 49		4 2	90 3	264 5		
	1, 279	56	5	147	390 300	1	
1924   acres	1, 469 101, 597	3, 527	428	13 11, 540	14, 446		1,
tons farms reporting	245, 179 9, 195	9,836 575	1, 348 50	30, 706 321	25, 021 253		3,
1024 00705	117, 537	4,773	671	15, 086	11, 108	47	1, 1,
1919   acres   1919   acres   1929   acres   1929   acres   1929   acres   1929   acres   1929   acres   1929   acres   1929   acres   1929   acres   1929   acres   1929   acres   1929   acres   1929   acres   1929   acres   1929   acres   1929   acres   1929   acres   1929   acres   1929   acres   1929   acres   1929   acres   1929   acres   1929   acres   1929   acres   1929   acres   1929   acres   1929   acres   1929   acres   1929   acres   1929   acres   1929   acres   1929   acres   1929   acres   1929   acres   1929   acres   1929   acres   1929   acres   1929   acres   1929   acres   1929   acres   1929   acres   1929   acres   1929   acres   1929   acres   1929   acres   1929   acres   1929   acres   1929   acres   1929   acres   1929   acres   1929   acres   1929   acres   1929   acres   1929   acres   1929   acres   1929   acres   1929   acres   1929   acres   1929   acres   1929   acres   1929   acres   1929   acres   1929   acres   1929   acres   1929   acres   1929   acres   1929   acres   1929   acres   1929   acres   1929   acres   1929   acres   1929   acres   1929   acres   1929   acres   1929   acres   1929   acres   1929   acres   1929   acres   1929   acres   1929   acres   1929   acres   1929   acres   1929   acres   1929   acres   1929   acres   1929   acres   1929   acres   1929   acres   1929   acres   1929   acres   1929   acres   1929   acres   1929   acres   1929   acres   1929   acres   1929   acres   1929   acres   1929   acres   1929   acres   1929   acres   1929   acres   1929   acres   1929   acres   1929   acres   1929   acres   1929   acres   1929   acres   1929   acres   1929   acres   1929   acres   1929   acres   1929   acres   1929   acres   1929   acres   1929   acres   1929   acres   1929   acres   1929   acres   1929   acres   1929   acres   1929   acres   1929   acres   1929   acres   1929   acres   1929   acres   1929   acres   1929   acres   1929   acres   1929   acres   1929   acres   1929   acres   1929   acres   1929   acres   1929   acres   1929   acres   1929	116, 926 14, 072	3,434	59	15, 967 252	11, 625 1, 537	17 9	1,
tons farms reporting	15, 114 1, 001	74 9	48 7	355 13	1, 993 56	5 1	
1924acres	25, 893	143	91	56	2, 155	2,616	
Wild grasses cut on farms 1919 acres 1929 acres	23, 420 23, 084	169 235	666	262 125	3, 347 4, 311	1, 101	
tons	20,078	426 23	1, 043	165 8	4, 419 65		
farms reporting 1924acres	809 32, 075	950	525	201	7, 273	205	
Small grains cut for hay 1919 acres 1929 acres	42, 880 22, 724	2, 105 290	637	441 285	13, 026 4, 209	731 17	
tonst	26, 690	506	749	296 20	5, 632 133	17	
farms reporting 1924acres_	1, 836 19, 971	64 173	54 210	30	3, 792	323	
Annual legumes saved for hay 1919 acres acres	26, 784 617	1, 117		440	4, 930 34	123	
LODS{	488				13		
farms reportingacres	95 532			11	45	74	
1919acres	3, 426	477		8	191	42	Contract of
Other field crops: Cotton, lintacres	136, 700			24, 927		177	
bales farms reporting	90, 805 3, 738			428		50 8	
1924acres	108, 488 10, 666			18, 739		2, 834	L:
Cottonseed 1919 acres tons	42, 380			7,709		22	
Sugar beets, for sugar	389 3, 081				167 1,541		
farms reporting	30				19 1, 372		
1924acres 1919acres	1,419 189				189		
Potatoes (Irish or white) 1929 acres bushels	4, 097 318, 991		1 172		338 18, 564		
farms reporting	1, 444		4		107		
1924acres	1, 198 3, 070	15	27	6	24 593	13 5	
Sweetpotatoes and yams 1919 acres 1929 acres	1,609	12	4	7	57	1	10
Sweethoratoes and Aure	AP4 AA-	^^ '					
bushels	251, 085 337	884 19	80 1	610 5	1,042	(1)	12,

COUNTY TABLE V.-ACREAGE OF GRAIN AND FORAGE CROPS, HAY CROPS, COTTON, SUGAR BEETS, AND

[Additional crops are shown

ITEM (See definitions in Intro	duction)	Dona Ana	Eddy	Grant	Guada- lupe	Harding	Hidalgo	Lea	Lincoln	Lun
Grain and forage crops:										
Corn, total	forme ranartina	3,868 614	1, 594 159	4, 673 260	4, 131 346	13, 995 418	592 67	3, 679 218	2, 351 254	2
Harvested for grain	acres bushels	2,671 94,465	1,554 46,380	3, 841 93, 860	3, 524 51, 386	12, 449 225, 712	579 18, 410	3, 393 39, 136	1, 556 35, 507	4, 5
Cut for silage.	farms reportingacres	475 361	149	241   37	301 26	378 49	65 4	198 5	176 29	
•	tons	3,435 30		514 4	101	220 4	18 1	50 1	140	1
Cut for fodder Hogged or grazed off Corn, total	acresacres	441 395	36	673 122	395 186	1, 231 266	9	118 163	729 37	
Wheat threshed, total	1924acres	3, 257 198	888 43	3, 935 373	4, 201	16, 957 33, 222	843 108	1, 766	2, 059 19	:
Winter wheat	hnehale	4,834 114	845 43	9, 413 283	345 14	469, 943 32, 037	2, 550 33		435 3	
	bushels farms reporting	3, 173 28	845 3	7, 220 13	145 2	452, 143 248	740 6			
Spring wheat, other than durum o	bushels	82 1,645		2, 068	20 200	230 2, 300	75 1, 810			]
Durum or macaroni wheat	farms reportingacres	8 2		5 10	1	3 955	10		16	
	bushels farms reporting	16		125		15, 500 4			375	
Wheat, total	1919 acres acres	466 5, 320	623	276 821	75 77	30, 903	428 317	112	23 211	
Oats threshed	1929acres bushels	58 3, 860	422 19,500	121 3, 045		362 7,890	8 300		1,600	
	farms reporting 1924acres	7 21	12 122	6 38	5	11 348	3 43		• 1 95	[
Oats cut and fed unthreshed	acres acres	451 31	399 110	167 45	76 25	349	181	347	189 158	
	farms reporting	58 58	103	6 22	2 48	15 <b>342</b>	5		17 57	 
Barley threshed	acres acres	12 345		51 1, 140		407 4, 837	1, 581		3,030	
	farms reporting 1924acres	25	35	5 24	10	13 107	10 39		143	
Hay crops, total 3	1919acres 1929acres	516 12,822	546 8, 645	3, 509	1, 400	4, 111	26 1,806	5	303 3, 196	2,
	tons 1924acres	45, 038 15, 204	25, 764 13, 602	7, 687 1, 875	1, 704 1, 981	3, 794 2, 148	2, 716 - 995	20 79	6, 720 2, 285	2, 2, 1,
Timothy and (or) timothy and clover i	1919acres	16, 208	16, 940	2, 912	3, 678 336	727	2, 048	296		3,
Zanomy and (or) timorny and cover t	tons		1	16	228 9	619				
	farms reportingacresacresacres	7		38 28						
Clovers-red, alsike, and mammoth.	1929acres					and the second second	,			ı
	farms reporting 1924acres			10		128				
Clovers—sweet, crimson, and Japan.	tons		5							
Clover alone, all kinds	farms reportingacres	14	15 15			16				
Alfalfa		12, 363	15 8, 513	7   2, 155	862	83	532	 5	19	
	tons farms reporting	44, 566 1, 157	25, 573 273	6, 440 138	1, 304 125	184 9	1, 861 63	20 3	5, 470 127	1,
Other tame grasses	1024 geres	14, 665 14, 510	13, 299 15, 927	1, 314 1, 746	1,098 1,460	27	598 455	5 64	1, 316 2, 023	Ì
Other tame grasses	tons	284 272	68 95	188 233	138 128	1, 114 1, 131			109 159	
	farms reporting 1924acres	17 304	203	10 262	11 151	39 1, 186	38	63	10 68	
Wild grasses cut on farms	1919acresacres	323 63	59 2	844 950	274 55 36	1, 814	196 1, 256 832	187	45 555 450	1,
	farms reporting	54 3	1 1	779 19 165	9	1, 463 46	832 26 353		450 9 480	1,
Small grains cut for hay	1924	40 240 112	75 125 42	165 52 198	665 814 9	614 357	1, 388 18	40	470 621	2,
The state of the second second second second second second second second second second second second second second second second second second second second second second second second second second second second second second second second second second second second second second second second second second second second second second second second second second second second second second second second second second second second second second second second second second second second second second second second second second second second second second second second second second second second second second second second second second second second second second second second second second second second second second second second second second second second second second second second second second second second second second second second second second second second second second second second second second second second second second second second second second second second second second second second second second second second second second second second second second second second second second second second second second second second second second second second second second second second second second second second second second second second second second second second second second second second second second second second second second second second second second second second second second second second second second second second second second second second second second second second second second second second second second second second second second second second second second second second second second second second second second second second second second second second second second second second second second second second second second second second second second second second second second second second second second second second second second second second second second second second second second second second second second second second second second second second second second	forms reporting	146 146	74 4	219 13	8 2	389 27	23		641 57	
	1924acres	174 684	10 788	78 106	64 125	177	6 7	4	421 1, 140	
Annual legumes saved for hay	1929acres		11 16			16 8				
	farms reporting 1924acres_		2	8	3	i				
Other field crops:	1919acres	39	26	129	113		2	1	2	
Cotton, lint	1929acres_bales farms reporting	60, 527 42, 881	35, 641 26, 349	20 6		159 46	643 426	719 183		1,
	farms reporting 1924acres 1919acres	26, 407	736 32, 286	2 59	36	466	52 244	5, 331	2	
Cottonseed	1929tons	20, 329	10, 029 11, 853	3		22	210	475 92		
Sugar beets, for sugar	tons of beets									
	farms reporting 1924acres									
Potatoes (Irish or white)	1919acres 1929acres	40		38	<u>-</u> i	5	421	2	43	10
	bushels farms reporting	2, 833 18		3, 563 24	34 2	245 14	50, 220 55	195 8	3, 800 16	12,
Consolvation on the	1924acres 1919acres	(3) 2	4	14 58		3 	55 39	7	56	l
Sweetpotatoes and yams	1929acres bushels	23, 636	88 88	3 134	1 15	25	(3)	689	11 465 2	1,
	farms reporting	39	3 [	3	1 1	7	1 1	11	. 2	1

¹ Not exactly comparable, see text, p. 5.

² See text, "Hay," p. 5.

POTATO CROPS, 1929, 1924, AND 1919, WITH PRODUCTION AND NUMBER OF FARMS REPORTING, 1929—Con. in Tables VI, VII, and VIII]

		l					ľ	Miguel					Torrance		
1, 768 291 1, 195 19, 403 249 62 395 3 407 104 3, 202	8, 791 922 6, 808 139, 599 837 37 205 5 1, 516 430 8, 997	1,704 193 1,409 41,503 153 18 100 2,128	15, 241 673 13, 890 197, 583 630 3 30 1 8,57 491 8, 493	4, 065 1, 224 2, 943 47, 682 1, 046 	34, 275 1, 138 31, 900 441, 187 1, 100 209 2, 076 10, 303	4, 310 971 3, 749 99, 225 908 145 548 14 167 249 3, 767	7, 661 722 7, 174 193, 808 700 27 222 6 347 113 7, 874	9, 692 1, 212 8, 065 112, 091 1, 092 316 1, 089 37 956 355 14, 427	1, 966 521 1, 495 19, 730 441 10 50 1 326 135 4, 398	1, 235 227 1, 109 34, 867 214 105 4 43 69 1, 124	1, 746 202 1, 596 27, 492 257 2 6 1 135 13 1, 973	1, 482 664 1, 309 16, 754 612 35 373 10 108 30 1, 138	8, 763 659 6, 776 106, 987 521 39 126 3 1, 648 300 19, 976	50, 276 1, 049 45, 239 830, 018 1, 012 2, 379 2, 658 48, 129	5, 049 790 4, 190 58, 439 723 180 825 25 572 107 4, 348
927 7, 984 23 81 8 882 7, 583 110 22 320 2 3 578	5, 651 85, 611 970 12, 183 34 4, 083 68, 699 653 598 4, 729 40 6, 873	137 1, 649 105 1, 460 9 29 157 5 3 32 1	83, 134 1, 201, 880 82, 974 1, 196, 580 310 300 1 150, 5, 000 1 55, 670	3, 059 46, 836 251 3, 156 70 2, 704 42, 285 921 104 1, 395 34	5, 539 61, 326 5, 539 61, 326 34	2, 571 56, 900 274 6, 265 68 2, 197 48, 744 608 100 1, 891 24	1, 568 39, 266 431 12, 697 30 1, 104 26, 158 67 33 411 7 707	2, 877 39, 708 1, 031 13, 509 63 1, 628 23, 271 225 218 2, 928 2, 928 4, 146	447 5, 686 13 126 3 414 5, 168 208 20 392 13 665	359 10, 382 55 992 11 302 9, 365 75 2 25 1 548	825 17, 819 187 3, 806 40 621 13, 653 129 17 360 4	4, 300 85, 513 709 12, 430 116 3, 088 65, 393 705 503 7, 690 124 3, 779	137 1, 953 24 249 3 113 1, 704 8	10, 138 91, 201 6, 630 68, 778 100 1, 139 6, 278 18 2, 369 16, 145 49 11, 902	4, 231 75, 812 1, 879 37, 253 2, 299 37, 847 390 53 712 9 2, 848
3, 578 728 1, 852 33, 120 27 2, 649 2, 133 172 8 332 79 1, 450	25, 157 2, 599 48, 831 392 4, 636 6, 373 917 118 834 232 3, 848	358 1,455 23,086 82 1,620 1,755 198 21 199 535 9,576	18, 856 46 950 3 1, 308 1, 580 	3, 233 5, 482 1, 419 24, 756 173 1, 028 2, 224 938 147 413 1,21 1, 830	358 35 1,050 1	2, 420 2, 696 650 13, 499 94 557 773 429 54 374 125 2, 446	880 375 14, 167 33 305 344 186 28 117 407	2, 717 1, 523 26, 144 147 2, 653 2, 230 985 131 3, 995 449 8, 519	065 1, 329 51 560 14 31 222 66 17 349 1	527 28 2, 455 2 6 23 7 1 5 30 1, 234	1, 218 1, 562 3 773 17 4 24 4 60	4,571 858 17,270 256 1,010 930 350 78 672 557	1, 118 38 535 4 29 684 77 9 971	14, 094 1, 018 19, 656 40 1, 320 2, 819 1, 081 43 1, 336 908 8, 962 43 539 552	3, 248 205 5, 097 36 484 384 255 51 630
7 53 155 2,706 2,210 3,896 1,750 15 20	75 209 519 9, 027 11, 990 11, 048 16, 057 1, 096	3, 597 5, 091 3, 865 3, 452 50 50	1, 993 1, 993 1, 082 1, 064 1, 109 1, 021 1, 065 722 759 21	16, 803 25, 067 15, 497 13, 137 2, 750 4, 024 234 2, 743 2, 268	116 840 1,582 6,730 527	4, 668 10, 480 6, 722 4, 811 233 286 67	11, 735 33 159 80 8, 132 17, 550 11, 571 10, 140 47 110	9, 393 11, 985 10, 112 12, 517 1, 218 1, 371 94	2, 684 4, 470 2, 281 4, 169 38 61 18	1, 390 2, 877 1, 096 1, 033	66 3 12 116 1, 467 2, 793 3, 947 5, 622 12 17	12, 259 168 288 388 8, 900 14, 944 9, 199 7, 709 810 1, 524 180	1, 659 1, 718 4, 093 6, 735 45 45	12, 191 12, 961 12, 788 14, 695	655 12 24 114 4, 412 9, 714 8, 208 6, 333
1	85 1, 038 1, 354 7 16 3 10	80 80 2 1 6	19	2,743 2,268 2,268 76 70 11 54	100	8. 11 3. 8. 8. 8. 8. 8. 8. 8. 8. 8. 8. 8. 8. 8.	3 12 	1,890 1,500 2 4 8 1	19 21	5 5 1	69 28 	317 52 86 12 2 3 3 1 17 20	52	12 59 17 129 118 9 478 277	11 12 3 11 101
1, 184 1, 156 174 1, 490 543 142 121 6 125 122 478	3, 304 5, 771 270 3, 944 5, 276 1, 849 1, 966 194 916 3, 463	949 2, 467 89 1, 721 2, 005 67 65 3 521 184	10 17 2 94 103 242 231 10 433 522 70	7, 295 13, 093 1, 314 6, 361 5, 671 1, 636 2, 011 218 1, 070	444 1, 032 68 139 147 352 512 15 3, 632 282	3, 380 8, 997 618 4, 299 3, 143 97 141 14 517 218	7, 175 16, 360 615 11, 174 9, 708 85 105 10 113 112	4, 152 6, 979 367 4, 582 3, 345 293 320 30 929 1, 599	1, 707 3, 775 419 1, 839 1, 991 275 267 24 343 965	1, 082 2, 410 183 969 877 36 33 6 65 36	1, 167 2, 420 227 2, 217 2, 897 188 182 26 379 553 30	5, 920 10, 913 900 4, 698 4, 147 935 1, 041 88 1, 652 718	131 226 16 223 326 642 659 26 955 1,827	2, 598 4, 353 57 3, 362 3, 783 2, 910 2, 422 129 6, 209 3, 806 3, 818	3, 294 8, 288 693 5, 017 3, 530 66 80 7 314 535 735
168 10 639 371 892 745 56 1,640 680	1, 382 1, 152 61 3, 583 3, 684 1, 341 1, 466 173 1, 549 1, 699 48	212 2,451 2,429 140 1,618 887	85 150 522 316 366 20 17	1,510 1,321 1,632 2,045 1,533 3,471 4,485 425 2,369 2,115 65	2, 839 92 20 20 1 3 6 24 18	125 144 15 972 711 813 888 52 859 605 8	354 50 30 30 458 594 55 221 293 5	1, 366 850 88 1, 268 1, 804 2, 330 2, 368 196 1, 319 3, 449 30	605 302 29 14 786 57 63 23 368 2 1	229 384 10 8 16 20 22 5 54 98 11 21	50 1, 252 613 68 123 11 30 1, 418 2	418 400 925 1, 267 641 123 1, 765 1, 161 121 139 28 60 79	293 264 10 1, 483 2, 654 538 514 39 1, 422 1, 843 10	3, 818 3, 015 88 2, 080 4, 613 2, 507 2, 960 118 630 1, 884 210	735 871 63 2, 208 1, 597 306 463 24 659 411
2 31	16 8 508	158 768 443 25 127	2 9 152 1, 694 393 75 6, 223 20 185	18 182 169	8, 870 2, 904 431 14, 534 72 1, 347	1	2	11 122 786	35	6 767 387 46 309	1 64 1 2 1 3	28 60 79	33	263 3 1 1	25 41
111 6, 791 48 435 222	11 107 8, 016 82 7 26 19	139 15, 230 68 19 25	2 91 6	990 57, 380 353 303 671	10 1, 092 13 1 12 1, 196 203, 664 150 329 197	76 7,374 40 31 119 13	81 6, 194 145 78 192	1, 535 10 36 93 2, 117 23 4 34	(8)	31 1, 358 12 8 52 13	6 240 1	1, 411 115, 547 285 85 178	2 18	37 2, 994 61 20 619	25 2,561 14 38 8 672 21 2

## COUNTY TABLE VI.-VEGETABLES HARVESTED FOR SALE-ACREAGE,

{This table does not include vegetables grown under glass.

(See definition	rem s in Introduction)	THE STATE	Bernalillo	Catron	Chaves	Colfax	Curry	De Baca	Dona A
4	RVESTED FOR SALE	-							
Total	value of crops_dollars_ 1919acres_	8, 458 978, 264 3, 932	148, 507 292	14 1, 165	228 46, 566 1 <b>3</b> 9	340 15, 015 38	6 440 20	75 8, 106 39	1, 9 230, 9 1, 1
Asparagus	1929acres value of cropdollars farms reporting	50 9, 143 68	2, 869 18		2 515 7	1 150 1			2, 8
Beans (snap or string)	1919 acres_ 1929 acres_ Value of crop_dollars_	22 631 36, 093	2 11 1,431	3 316	16 1,417	20 658		1 227	5, 7
Beans, Lima (green)	farms reporting 1919 (green beans)acres 1929acres	459 70 4	39 7	9	26 12	5 2			
Beets	value of crop_dollars farms reporting acres	400 2 12			2				
Cabbarra	value of crop_dollars farms reporting 1919acres	1, 109 13 10			219 4 2 6				
Cadbages	value of crop_dollars_ farms reporting_ 1919acres_	94, 539 783 377	5, 711 82 33	310 7	1, 906 18 10	70 3, 222 13 12	299 3 7	165 4 2	13,
Cantaloupes and muskmelons	1929 acres acres value of crop dollars	1,516 170,472	104 15, 602		28 5, 283		· 	18 2, 160	1, 123,
Carrots	farms reportingacresacres	739 1,022 15	202 20 1		28 12 2	1		21 3	
<b></b>	value of crop_dollars_ farms reporting_ 1919acres_	2,452 18 9	225 2 2		4				
Cauliflower	value of crop_dollars farms reporting	28 6, 265 20 4	300 2						
Celery	1919 acres acres acres 1929 acres value of crop dollars farms reporting.	75 18, 538 63	7, 373 30		21 6, 304 17	5 200 1			
Corn, sweet	1919acres 1929acres value of crop_dollars_	26 412 22,786	12 75 5, 802	1 20	3 17 1,322	1 21 572		5 167	2,
	farms reportingacres	427 91	80 13	2	15 11	6 1		4 2	
Cucumbers	value of crop_dollars_ farms reporting_	48 6, 283 176	10 1, 954 39	1 23 4	3 540 13	3 173 5		60 2	
Lettuce	1919acres_ acres_ value of crop_dollars_ farms reporting_	19 243 25, 521 227	3 15 2, 788 33	1 166 4	3, 924 19	132 6, 784 15			2,
Okra	1919acres 1929acres value of crop_dollars	30   2 235	16		1	2		(²) 25	 
Onions (dry)	farms reportingacres value of crop_dollars	7 426 57, 451	69 11, 943	1 70	17 5, 202	51 1, 595		1 1 85	8,
Peas (green)	farms reporting	706 170 140	119 35 13	5	26 4 1	4 1 6		(2)	
	value of cropdollars farms reporting 1919acres	11, 202 240 90	1, 221 41 9		160 6 3	200 2 1		25 1	3,
Peppers (inc ading pimentos)	value of crop_dollars_ farms reporting_	1, 965 264, 028 1, 742	33, 994 258	115 3	195 4			100 1	51,
Pumpkins	value of crop_dollars	551 9 767	72 1 130						
Spinach	farms reporting	23 93 72 9, 210	18 2,486	(²) 26	9 2, 046	2 1 105	1	8	1,
Squashes	farms reporting	25 6	26	3	17	2			
	value of crop_dollars farms reporting 1919acres	440 8 67				8			
Tomatoes	value of crop_dollars- farms reporting-	880 108, 061 900	99 14, 983 206 19	1 39 4	4,625 40 41	5 140 2 1	 1	2,003 19 5	4,
Turnips	value of crop_dollars	378 24 2, 227	19		(²) 20	1		ن 	
Watermelons	farms reportingacres	20 11 665	4 111		45 5 221	2	3 141	36 2, 964	4,
	value of crop_dollars farms reporting 1919acres	63, 555 856 491	16, 926 182 26		5, 221 37 27	1	141 4 10	30 18	3,
Mixed vegetables	value of cropdollars farms reporting	59, 270 199	21, 705 30	30 1	5, 877 12	$\begin{array}{c}1\\31\\2\\\end{array}$		$\begin{smallmatrix}2\\125\\1\end{smallmatrix}$	5,
Other vegetables 3	1919 acres 1929 acres value of crop_dollars	371 129 8, 217	15   1 64	1 50	8 19 1, 390	1 24 1, 185	1		
	1919acres_	10	2			1			

 $^{^{\}rm I}$  Where less than 1 acre was grown in a county in 1919, no acreage is shown for that year.

Less than 1 acre.
 Not including white potatoes or sweetpotatoes and yams.

# VALUE, AND NUMBER OF FARMS REPORTING, 1929; AND ACREAGE, 19191

Additional crops are shown in Tables V, VII, and VIII]

Eddy	Grant	Guada- lupe	Harding	Hidalgo	Lea	Lincoln	Luna	Me- Kinley	Mora	Otero	Quay	Rio Arriba	Roose- velt	Sandoval	San Juan	
137 17, 083 190	203 26, 481 129	186 5, 535 133	44 1, 990	34 2, 600 29	4, 338 37	553 42, 869 35	136 18, 234 270	29 10, 018 132	135 6, 656 47	148 24, 075 66	2, 486 90	842 102, 636 154	662 71, 307 26	219 21, 293 16	324 27, 671 96	1 2 3
90 2	3 385 3		100 1			1 90 2	400 4		(2) 35 1	(2) 30 1		(2) 38 3	(2) 50 1	(²) 47 3	185 6	5 6 7
25 1, 383 14 2	4 470 9	13 428 12		6 686 3	3 533 5 1	16 624 18 3	2 6 181 7	1 180 4	3, 979 27 3	1, 405 7 4	3 91 5 2	11 348 28	61 6, 369 45	35 1, 460 47	49 1, 158 33	5 6 7 8 9 10 11
	6						50 1									12 13 14
	200 2						200 1	130 1		200 1		1 125 2 2				16 16 17 18
1	26 4, 065 13 11	6 175 11 5	(²) 34 3	2 164 3 13	1 181 3 1	380 33, 426 114 7	3 79 3 2	5 2, 305 6 7	1, 291 25 15	80 13, 533 39 12	1 137 3 4	17 1,363 62 8	2 556 6 1	30 2, 280 35 6	1, 255 28 6	15 16 17 18 19 20 21 22
19 2, 792 22 6	4 645 5 2	16 887 30 15	2 155 4	3 85 3 1	438 4	5 270 3 1	477 11 26 (2)	52	1 1 <i>5</i> 0 1	1 115 1 8	6 203 6 5	23 2,277 81 5	21 2, 152 28 1	1,006 28 2 1	49 5, 199 69 24	23 24 26 26 27 28 29 30 31 32 33 34 36 37 38 39 40 41 42
	330 3						20 1	880 1 5	87 2		60 I			80 1	100	28 29 30
	2, 035 5							200 1		3, 640 8 3						31 32 33 34
	2, 180 2					130 2						90 1		1, 555 3	(2) 66 3	35 36 37 38
17 767 12 1	9 17 805 9	1, 080 26 1		2 85 3		51 1,899 31 2	1 40 4 12	1	1 100 1	250 250 2	1	14 979 35 2	2 115 3	3 295 8	38 2, 129 43 5	39 40 41 42
2 114 5	2 141 7 1	1 49 4			1 158 3	2 97 6	(2) 35 2 1	2 534 1 1		260 1 1	1 22 3 1	2 141 13 1	403 7	97 6	377 10	43 44 45 46 47 48 49
i	3, 240 11 2		200 1	300 1	52 2	1 8 780 17	(2) 40 2	1,031 4	1 1 308 2 1	705 4 1		1 7 409 17	(2) 36 4	315 17	1 142 7 2	47 48 49 50
155 3 5	39	18	i			11	(2) 25 1 (2)	i	2 276	1	1	13	30   2 16	10	13	52 53 54
530 11 3 3	6, 015 25 9 7	794 21 4 8	20 1	2 560 2 5 1	534 4 1 1	398 21 2 2	62 3 8	1 71 3 7	276 10 7	185 4 4 2	69 4 1 1	13 1, 325 63 7 8	2, 650 18 4 10	10 781 33 1 9	18 2, 690 25 5 3 281 12	50 51 52 53 54 55 56 57 58 59 60
270 8	515 8 3	98 6		100	36 2	163 .6 1	1	62 4 2	9	655 3 1	70 2 1	385 30	410 11	854 12		61
530 3	2, 088 21 57	47 1, 205 23 23	67 4		250 1	190 4	95 3 11	3		13		699 91, 240 630 96 1	2, 380 12	74 6, 073 82	60 3	62 63 64 65 66
	1 6	29				7	1	2	1 122 3 7	90 2	4	70 3 1			1 85 3	67 68 69
1 1 165 3	492 3					7 9 592 13	(*) 1 28 2	(²) . 50 1	1 30 1	155 3		1 106 4	65 2	509 4	1 107 2	70 71 72 73
								245 3 3		50 1					1 120 3	74 75 76
23 4, 306 28 150	1 5 990 10 3	8 2 111 11 1	1 79 4	1 120 3 2	3 1,085 5 1	3 12 719 22	4 71 4, 938 19 89	2		3 2 665 5 3	1 3 200 10 4	1, 312 57 1	495 53, 589 128 7	3 14 2, 203 48 2	1 120 3 12 26 4, 453 60 16	66 66 67 68 69 70 71 72 73 74 75 77 78 79 80
						13 1, 185 7 1				737 8			1 25 1	240 2		83 84 85
31 5, 586 27 22	1 8 1, 130 8 9	12 678 25 43	33 1, 088 13	11 435 8 4	621 4 1	3 153 6 4	25 1, 329 20 79	36	1 150 1	1,000 5 10	27 1, 634 22 61	13 1, 134 53 14	33 2, 402 37 12	6 324 27 1	119 7, 734 97 26	82 83 84 85 86 87 88 89
235 6 3	4 455 4 13	2 30 1 4	2 247 3	4	5 400 1 32	25 1,829 18 3	14 10, 060 5 30	4, 230 2 11	1 28 2 4	400 3	5	530 8 15	(2) 45 3	3, 146 20 1	1, 200 9	90 91 92 93
2 160	3 300	*		1 65	1 50	10 324	2 175	1 100	100	1		13 764	1 30	(²) 28	4 330	94 95 96

COUNTY TABLE VI.—VEGETABLES HARVESTED FOR SALE—ACREAGE, VALUE, AND NUMBER OF FARMS REPORTING, 1929; AND ACREAGE, 1919 1—Continued

[This table does not include vegetables grown under glass. Additional crops are shown in Tables V, VII, and VIII]

(See definitions in Introduction)	San Miguel	Santa Fe	Sierra	Socorro	Taos	Torrance	Union	Vale
VEGETABLES HARVESTED FOR SALE							,	
Total 1929 value of crops 1919	dollars 23, 19	2 41, 316	155 10, 392 145	4, 246 136	109 8, 615 3	891 35	18 1, 248 87	ı
Asparagus 1929 value of crop- farms rej	dollars 60	3 9 4	. 1 55 2	5 800 1				
Beans (snap or string) 1919 value of crop- farms rej	dollars 1,97	1 10	9 327 9	1 88 4	17	1 15 1	8	
Beans, Lima (green) 1919 (green beans) 1929 value of crop-	_acresdollars	3 3						
Beets	dollars 3	1 5 2						
Cabbages 1919	dollars 3, 94	1, 216 38	1 4 217 6	77 5	8 1,652 41	155 4	185 12	
Cantaloupes and muskmelous 1929. value of crop.	_acres dollars 51	7 15 1 1,757	11 12 457	3 142	287		105	
Carrots 1919 farms rej 0029 talue of crop	dollars 25	5	6 8	9	(2) 20		7	
Cauliflower 1919 1929. value of crop.	_acres _acres dollars				1 1 90	1		
farms rej 1919	acres _acres dollars 30			1	4			
Corn, sweet 1919 rarms rej 2019 1929 value of crop	porting. _acres _acres 2	13	4		3 222	1	1 60	
farms reg	porting 3'	37 37 3	1 1	3 2	16	2	1 2	
value of erop_ farms rep	dollars 33 porting 1	108 11 1	1		6		8	
Lettuce 1929 value of crop farms rep	dollars 1,000 porting 3	106	(2) 20 2 1		2 221 10	117 4		
Okra         1929           value of crop         farms rej           Onions (dry)         1920           value of crop         value of crop	dollars		7	2	9	(2)	1	
value of crop farms rep 1919 - 1929 Peas (green) - 9229 - 941ue of crop	orting 11	59 6	344 10 13 1	528 9 5	1, 131 36 1 14	65 2 2 2	42 6 2	+ 1,5 . + 1 k
value of crop farms rep 1919	orting 3-	322	20 2 2 2	2	780 9	155 3 6		
Peppers (including pimentos) 1929 value of crop. (farms rep	dollars 494 forting 11 acres 17	223	87 7, 164 28 25	10 902 15 19	896 10	150 1	4	ŧ
Pumpkins. 1929.   value of cropc farms rep 1919   1929   1929   1929   1929   1929   1929   1929   1929   1929   1929   1929   1929   1929   1929   1929   1929   1929   1929   1929   1929   1929   1929   1929   1929   1929   1929   1929   1929   1929   1929   1929   1929   1929   1929   1929   1929   1929   1929   1929   1929   1929   1929   1929   1929   1929   1929   1929   1929   1929   1929   1929   1929   1929   1929   1929   1929   1929   1929   1929   1929   1929   1929   1929   1929   1929   1929   1929   1929   1929   1929   1929   1929   1929   1929   1929   1929   1929   1929   1929   1929   1929   1929   1929   1929   1929   1929   1929   1929   1929   1929   1929   1929   1929   1929   1929   1929   1929   1929   1929   1929   1929   1929   1929   1929   1929   1929   1929   1929   1929   1929   1929   1929   1929   1929   1929   1929   1929   1929   1929   1929   1929   1929   1929   1929   1929   1929   1929   1929   1929   1929   1929   1929   1929   1929   1929   1929   1929   1929   1929   1929   1929   1929   1929   1929   1929   1929   1929   1929   1929   1929   1929   1929   1929   1929   1929   1929   1929   1929   1929   1929   1929   1929   1929   1929   1929   1929   1929   1929   1929   1929   1929   1929   1929   1929   1929   1929   1929   1929   1929   1929   1929   1929   1929   1929   1929   1929   1929   1929   1929   1929   1929   1929   1929   1929   1929   1929   1929   1929   1929   1929   1929   1929   1929   1929   1929   1929   1929   1929   1929   1929   1929   1929   1929   1929   1929   1929   1929   1929   1929   1929   1929   1929   1929   1929   1929   1929   1929   1929   1929   1929   1929   1929   1929   1929   1929   1929   1929   1929   1929   1929   1929   1929   1929   1929   1929   1929   1929   1929   1929   1929   1929   1929   1929   1929   1929   1929   1929   1929   1929   1929   1929   1929   1929   1929   1929   1929   1929   1929   1929   1929   1929   1929   1929   1929   1929   1929   1929   1929   1929   1929   1929   1929   1929   1929   1929	dollars 2 orting 2	3			200 8	11	5	
value of cropc farms rep 1919	dollars 75 orting 3	50		(2) 25 1	(3) 68 2	(²) 30 1		
Squashes	acres dollars erting acres			2	1	1	(2) 25 1 3	
Tomatoes	acres 24 dollars 2, 693 orting 71	437	5 455 9 6	1 91 6	3 440 20	(2) 25 1	192 13 5	
Turnips	acres 1 follars 20							
Watermelons 1919 1929 value of crop_d	_acres 1 _acres 12 iollars 682 orting 30	9 630 26	1 19 1, 103 15	7 384 20	1 157 6	1 167 4	6 395 10	
Mixed vegetables 1919 1929 value of crop_d	_acres 16 lollars 1,345	2 22 1, 392	9	4	1 63	4	18	
farms rep. 1919	acres 13	17 3 2	62 6	88 13	2	1	32 (²)	
value of crop_d	ioliars 530		143	1, 179	220		20	

 $^{^{\}rm 1}$  Where less than 1 acre was grown in a county in 1919, no acreage is shown for that year.

Less than 1 acre.
 Not including white potatoes or sweetpotatoes and yams.

COUNTY TABLE VII.—SPECIFIED CROPS, SWEETCLOVER FOR PASTURE, FARM GARDENS, FOREST PRODUCTS, AND NURSERIES AND GREENHOUSES, 1929

[Additional crops are shown in Tables V, VI, and VIII]

(See definitions in Introduction)	THE STATE	Berna- Iillo	Catron	Chaves	Colfax	Curry	De Baca	D A
CROPS, 1929				7				
Annual legumes: Peanuts, for all purposes	124					4	6	
grown alone_acres	515 63					20	3	
grown with other crops_acres_ bushels_ Soybeans, for all purposesfarms reporting_	19, 374					27	128	
Soybeans, for all purposesgrown aloneacres	110 287		i					
grown with other crops_acres_	16 2, 340	20	4		136			
Cowpeas, for all purposesfarms reporting	728	Ĩ	1	2	3	2		
grown aloneacres grown with other cropsacres	1, 710 237	1	1	3 20	5	44		
bushels	13, 340 597	4	.1	- 5	4.8	407		
Canada, marrowfat, Scotch, and other ripe field peas 1farms reporting grown alone_acres	2, 243				î		3	
grown with other crops_scres_ bushels_	96 30, 501						$\frac{2}{22}$	
Navy, pinto, kidney, Lima, and other ripe field beans 2farms reporting.	6, 548 164, 735	312 6,355	46 195	37 400	239 7, 048	64 1,317	22 29 190	
grown alone_acres_ grown with other crops_acres_	2, 522	25	57	91	465	2	13	
Other field crops:	1, 624, 842	65, 841	1, 849	4, 783	77, 302	9, 280	1, 975	.1
Buckwheat threshedacres	161	5 50	2 30		j			
bushels	2, 433 33	1	1					
Rye threshedacres bushels	611 5, 619		16 177		55 385			
for many many and former	48		5 12		3			
Sweet sorghum, or sorgo, harvested for sirup gallons gallons	366 22, 308	50 50	622	300		40	45 4, 106	
Tobaccofarms reportingacres	122	1 15	8	1		1	16	
pounds	20, 600	13, 500						
Broomcorn farms reporting acres.	38. 636	3				6,069		
pounds	12, 310, 950					2, 139, 400 83		
Emmer and spelt threshed farms reporting acres.	898 148					126		
bushels	1,608 8					1,420		
Sorghums harvested for grain acres	183, 343		6	696	7	85, 125	1, 464	
bushels ferms reporting	2,857,836 3,080		30 1	16,829 47	. 2	842	18, 371 60	2
Sorghums cut for silage, hay, or fodder	149, 540 187, 548	45 68	233 341	3,456 5,900	1,312 2,001	27, 147 42, 488	2, 062 3, 888	
entral and a second and a second and a second and a second and a second and a second and a second and a second	5, 223	13	48	199	79	771	80	
Pop corn	68 876			30				
forms reporting	26 1,450	29		1 20	296	17		
Mixed grains not separated in harvestingacresbushels_	30, 981	530		500	4,411	350	10 400	
Root crops for forageacres	167 17	3		1	13	2	1	
LODS LODS	124							
Crops grazed or hogged off 3 farms reporting acres farms reporting farms reporting farms reporting acres.	11 850					133	35	
farms reporting	57			. 4		. 20	1	
	l						11.11	
A lfalfa seed	3,671 11,572	1 2		1, 912 5, 640	20 60			
Other grass seeds	121	1		60	1	1 705		
Other grass seeds bushels bushels	2,858 23,185					1, 785 13, 007		
bushels farms reporting Other seeds:	100					69		
Millet seedacres	536				40			
bushels	6, 341 31				665			
Sunflower seedacresbushels	1, 614 22, 617				153 1,458			
farms reporting	62				1, 458			
Sweetolover for pastureacres	1,510	19	181	177	131		43	1
farms reporting	114	5	3	10	11		4	
Farm garden vegetables grown for home use only 4farms reporting	9, 634	750	96	182	190	382	98	
FOREST PRODUCTS, 1929		<b>  </b>		<del></del>	<del></del>			-
							day to	
Forest products, cut on farms, for home use and for sale: Saw logs and veneer logsthousands of board feet	2, 772		79		653			]
farms reporting farms reporting cords	57 50, 770	1,494	1,603	1, 125	650		24	;
Firewood farms reporting cords cords	3,762	132	7,000	65	59			
Pulpwoodcords	1, 696 178							
Fence postsnumber	211,880	6, 045 24	15,720 45	4, 025 15	4, 520 11			2
Railroad tiesnumber_	20, 284	4						.)
Poles and piling farms reporting number number	106 22, 116		1, 441					
farms reporting	146		13					
NURSERIES AND GREENHOUSES, 1929								\ <u> </u>
Wangarian graenhouses bathouses at remorting-				1.56.			1 1 1	
Nurseries, greenhouses, hothouses, etc., reporting— Receipts from sales of trees, plants, vines, etc., in nurseries; flower			1					
Receipts from sales of trees, plants, vines, etc., in nurseries; flower and vegetable seeds; and bulbs.  Receipts from sales of flowers, plants, and vegetables grown under	26	2		4		1 2		1
glass, and flowers grown in the open	_  18	1 3	1	5	1	) 1	1	_1

[!] Not including cowpeas.
! Not including soybeans or velvetbeans.

Not including corn, annual legumes, sweetclover, or alfalfa.
 Not including white potatoes or sweetpotatoes and yams.

#### COUNTY TABLE VII.—SPECIFIED CROPS, SWEETCLOVER FOR PASTURE, FARM

[Additional crops are shown

(See definitions in Introduction)		Eddy	Grant	Guada- lupe	Hard- ing	Hidal- go	Lea	Lincoln	Lu
CROPS, 1929									
Pecnits for all nurnoses	farms reporting	ı l		2			7		
mount.	grown aloneacres with other cropsacres			3			2		
				155			87		
Soybeans, for all purposes.	grown alone_acres_	2 2	1 3						
grown '	with other crops_acres	2							
Compact for all purposes	bushels	3 1	60			·	1	210	
Cowpeas, for all purposes	grown alone acres	6					° 3Õ		
	with other cropsacres bushels		1				300		
Canada, marrowiat, Scotch, and other ripe field peas !	farms reporting			4	1	.		30	
rown.	grown aloneacres with other crops_acres			28	1			80	
are the left of the second selection of the bound	with other crops_acres_ bushels_	15	127	91 256			15	190 153	
Navy, pinto, kidney, Lima, and other ripe field beans 2	grown aloneacres	87	658	2,613	199 6, 432	168	15 30	1,977	2,
grown	with other crops. acres bushels	I	162 9, 282	9	471	3	162	21,802	36.
Other field crops:		Į.	1	1	1 '		l .	,	
Other field crops:  Buckwheat threshed	acres					.			
Rye threshed	acres bushels				60 680				
					. 3			2	
Sweet sorghum, or sorgo, harvested for sirup	eres		247	660	1 4	95			
						2			
Tobacco	acres pounds								
	forms reporting		1	1	1				
Broomcorn	acres pounds				249, 500				
	forms reporting	1		1	22	1	i	1	1
Emmer and spelt threshed	bushels								
Sorghums harvested for grain.	forms reporting	i.					1 672	10	
Sorghums harvested for grain.	bushels	164 3, 715		125 1,757	1, 308 21, 497	1,470	1,673 19,071	13 95	6,
Sorghums cut for silage, hay, or fodder	farms reporting.	10	3	15	51	8	90	2	1,
	tons	2, 108	451	993	6, 182	304	8, 407	1, 179	3,
Pop corn	farms reporting.	108	39		215		315		
	Dushels				10				
Mixed grains not separated in harvesting	farms reporting		6						
Mixed grains not separated in parvesting	bushels		75						
Root crops for forage	farms reporting.		1		- 1	1			
Root crops for forage	LODS			.	.				
Crops grazed or hogged off	farms reporting.	39			18	40			
	farms reporting	1 3				2			
All other cropsGrass seeds:	acres				·				
Alfalfa seed	acres							1	
	bushels farms reporting	. 50			.	.		1	
Other grass seeds.	acres			l	.]			]	
And the second of the second of the second of the second of the second of the second of the second of the second of the second of the second of the second of the second of the second of the second of the second of the second of the second of the second of the second of the second of the second of the second of the second of the second of the second of the second of the second of the second of the second of the second of the second of the second of the second of the second of the second of the second of the second of the second of the second of the second of the second of the second of the second of the second of the second of the second of the second of the second of the second of the second of the second of the second of the second of the second of the second of the second of the second of the second of the second of the second of the second of the second of the second of the second of the second of the second of the second of the second of the second of the second of the second of the second of the second of the second of the second of the second of the second of the second of the second of the second of the second of the second of the second of the second of the second of the second of the second of the second of the second of the second of the second of the second of the second of the second of the second of the second of the second of the second of the second of the second of the second of the second of the second of the second of the second of the second of the second of the second of the second of the second of the second of the second of the second of the second of the second of the second of the second of the second of the second of the second of the second of the second of the second of the second of the second of the second of the second of the second of the second of the second of the second of the second of the second of the second of the second of the second of the second of the second of the second of the second of the second of the second of the second of the second of the second of the second o	bushels farms reporting								
Other seeds:					-				
Millet seed	bushels				47				
	forme reporting				. 1				
Sunflower seed	harchale	1,000			29 183				
	farms reporting	2			2				
Sweetclover for pasture	acres	66	3			27			]
	farms reporting	- 3	1			2			1
Farm garden vegetables grown for home use only 5	farms reporting	184	59	88	93	30	128	111	
FOREST PRODUCTS, 1929					1				-
	ſ	l '	1	1 13 15 1	1	1		1	1
Forest products, cut on farms, for home use and for sale: Saw logs and veneer logs.	thousands of hoard feet	l		8				3	
	forms reporting	I		l i				1	
Firewood	farms reporting	198 18	1,661	1,479 104	222 22	378 35		1,301	
Pulpwood	Cords			13		18			
Fence posts	farms reporting	650	18, 600	4,645	290	3,808		31, 365	
Railroad ties.	farms reporting	3	31	13	3	16		32	1
			100						
Poles and piling	number.				50				
	farms reporting				1				
NURSERIES AND GREENHOUSES, 1929									
						1	1		
	To annual to	i '	1	1 .	1		1	1	
Receipts from sales of trees, plants, vines, etc., in nurseries; f	lower	٠	1	1		1			
Nurseries, greenhouses, hothouses, etc., reporting— Receipts from sales of trees, plants, vines, etc., in nurseries; fi and vegetable seeds; and bulbs. Receipts from sales of flowers, plants, and vegetables grown t	lower					-			1

Not including cowpeas.
 Not including soybeaus or velvetbeaus.
 Less than 1 acre.

⁴ Not including corn, annual legumes, sweetclover, or alfalfa.
5 Not including white potatoes or sweetpotatoes and yams.

GARDENS, FOREST PRODUCTS, AND NURSERIES AND GREENHOUSES, 1929—Continued in Tables V, VI, and VIII]

Mc- Kinley	Mora	Otero	Quay	Rio Arriba	Roose- velt	Sando- val	San Juan	San Miguel	Santa Fe	Sierra	Socorro	Taos	Torrance	Union	Valen-	Ī
			6 4 6 42		87 469 11 17,687		1 1 8					5 16 1 21		5 1 10 219	1 12	1 2 3 4
	3 30 195	5 52		18 34 452	i	12 28 52	16 1 1 115	12 35 3 273	1 2 40		4 0 2 65	33 33 1 250			1, 000 11 35 413	
	196 226 62 2, 533		3 11 55	113 239 56 1,819	13 52 52 166	40 52 1 359	40 2	42 63 4 303	3 2 10			300 914 42 7,266		13 22	1 8 40	10 11 12
37	101 133 2 1,346 315	39	1 5 15 151	154 266 20 4, 761	29 1 1,102 214	109	2 2 9 79 116	27 51 1 301 866	180	79	154	294 1,436 41 21,759 408	115 400 883	3 155 513 610	179	1 2 3 4 4 5 6 6 7 7 8 9 10 11 12 13 14 15 16 17 18 19 20
102 1 545	3, 052 160 30, 040	154 1 1,008	5, 468 27 38, 933	1,700 113 14,681	1,676 39 13,704	437 35 4, 334	1, 832 24 38, 672	10, 615 98 91, <b>2</b> 91	4, 103 3 30, 588	176 21 2, 362	4, 406 25 48, 467	1, 268 219 17, 945	74, 713 84 733, 486	23, 732 260 225, 825	172 1, 324 5 13, 728	ł
54 277	5 68 2 41 995	15 102 2 6 33	10 100	1, 153 17 94 820			28 700	52 630 5 75 471				28 402 5 16 255		150 645		21 22 23 24
5	6	1	1 2 200 1	5 1 95 3	194 12, 824 14		589 4	5 56 1, 860 30	5 175 9		5 135 6	6		2		21 222 24 25 26 27 28 29 30 31 33 34 35 36 37 38 40 41 42 43 44 45 46 51 51 55 55 56
			8, 704 2, 394, 940	1,000	16, 409 4, 902, 960 439									6, 497 2, 624, 150 127	6, 100 2	31 32 . 33
			227 5 26	6 50 1				5 100 1						12		36 36 37 38
	308 450 29	33 627 3 83 143 19	20, 556 277, 785 536 21, 533 29, 340	1 4 1 235 276	53, 099 722, 685 975 37, 192 35, 658 1. 068	16 90 2 25 67 4	5 12 1 42 55 8 2	94 897 15 1, 890 2, 533	10 220 2 45 46 7	34 1, 080 10 50 109	367 373		39 410 5 2,040 2,777 191	18, 405 282, 566 360 28, 924 37, 755 719 48 591	2 43 2 11 17 7	40 41 42 43
	29 	19 1 20 1 35	663 1 6 2	236 276 31 4 34 1 82	1.068 2 30 1	4 	8 2 95 3 27	229 1 10 1 382	7	(*) 19 7 1	55 	62	191 1 15 2 21	719 48 591 11	8 28	44 45 46 47
	6, 234 50	1, 860 2		1, 317 25 16 94		269 4	444 3	10, 374 24	126 4	120 2	160 1	1, 123 23	340 2		38 1, 542 3	49 50 51 52
			20 1	10	259 15	3	10 1				3 1	17 1		207 5		53 54 55 56
	3 9 1			1 6 1	45 470		30 36 6					30 24 2		887 2, 753 16 1, 028	2 11 2	57 58 59 60 61
					470 2								15 83	9,708 29 476 5,546		62
													i	476 5, 546 25 1, 402 19, 976 48	**	63 64 65 66 67 68
114	425	6 1 188	31 3 216	126 11 949	10 1 449	16 3 803	50 7 443	49 5 415	4 2 420	125 7 195	50	184 10 315	12 3 210	114 8 516	590	69 70 71
				<del></del>		<del></del>										
466 8 5, 133 385	222 15 6, 108 565	983 5 2, 051 130	 δ 1	49 5 2, 963 283		135 3 2, 130 176 10	30 1 4,718 330	137 9 8, 578 588 1, 364	254 16	600 65	1, 384 160	11 2 2, 619 76	1 1 1, 239 57	219 12	927 75	72 73 74 75 76 77 78 79 80 81 82 83
10, 885 37 4, 000 2 286 4	222 15 6, 108 565 291 29 3, 348 23 9, 720 60 3, 878 20	860 5	800 2	22, 076 58	150	5, 217 23 300	7,748 69 75	8, 578 588 1, 364 146 40, 074 132 5, 389	700	5, 944 15	2, 080 6	3, 535 33 700 2	4, 800 14	5,000 1	6, 089 13	77 78 79 80
286 4	3, 878 20	1, 040 2		580 11		1 158 2	5, 447 47	38 8,334 88		37 3		265 4	600			81 82 83
		••••			1		1	1	1	1		1		2	1	84
		1				2								1		85

COUNTY TABLE VIII.—LAND IN ORCHARD FRUITS, VINEYARDS, AND PLANTED NUT TREES, WITH NUMBER

[Additional crops are shown

ITEM (See definitions in Introduction)	THE STATE	Berna- lillo	Catron	Chaves	Colfax	Curry	De Bace
Land in orchard fruits, vineyards, and planted nut trees (nurseries excluded)acres	13, 083 8, 572	679 411	46 59	1, 569 221	656 145	246 367	4
ORCHARD FRUITS AND GRAPES  Apples	1, 135, 652 961	349 8, 395 13, 025 26, 479 33	54 256 1,435 2,345	181 2, 433 63, 479 244, 663 10	135 1, 990 26, 170 22, 059	218 519 2,397 190	1, 0 20, 4 1, 9
trees not of bearing age. trees of bearing age. bushels harvested. Cherries. trees of bearing age. trees not of bearing age. trees of bearing age. bushels harvested.	1 5.964	141 212 303 224 802 1,121 838	13 27 25 53	35 111 74 308 937 586	68 166 836 583	281 1,409 2,699 243	4
Figsfarms reporting_ trees not of bearing age_ trees of bearing age_ pounds harvested_	116 246 406 4,665	1 3 40	1 2 10				
Nectarines farms reporting trees not of bearing age trees of bearing age trees of bearing age trees of bearing age.  Peaches farms reporting farms reporting	4 6 79 5 5, 955	353	75 75		22		
trees not of bearing age  trees of bearing age  bushels harvested	33, 266 92, 933 108, 783	3, 611 6, 092 8, 246	138 488 1,334	319 2,503 6,207	41 77 11	1, 448 5, 354 705	2,7
Pears	3, 306 4, 615 26, 883 58, 254 4, 430 12, 882 36, 357	220 475 1,269 1,460 232 549 1,186	24 11 67 252 31 47 417	73 48 1, 352 2, 607 44 131 246	24 29 116 28 38 196 313	108 146 327 27 201 710 1,351	1 8 3
Quinces bushels harvested bushels harvested farms reporting trees not of hearing agotrees trees of bearing agotrees bushels harvested.	23, 200 129 159 439 474	1, 867 22 30 23 54	830	271	115	105	
Other orchard fruitsfarms reportingtrees not of bearing agetrees of bearing age	21 31 82	11 11				1 13 4	
Grapesfarms reporting vines not of bearing age vines of bearing age pounds harvested NUTS	2, 643 106, 020 625, 057 2, 165, 107	383 38, 395 214, 648 779, 174	12 35 227 1, 114	30 240 2,862 5,747	6 45	1, 228 1, 349 3, 106	5, 9, 38,
Almonds	5 3 19 500						
Pecans (cultivated or wild)  farms reporting  trees not of bearing age  trees of bearing age  pounds harvested.  Walnuts, English or Persian  farms reporting.	215 2, 753 790 3, 356 21	1 2 20	2 3 2	26 666 24 135		40	
trees not of bearing age trees of bearing age pounds harvested  Other nuts	217 176 5, 771						
trees of bearing age	2, 100 53	4		1			
acres	3, 153 40 9 2, 629	(1)	(¹) ₅₀	(1) 150 3 1 600			
Gooseberries farms reporting acres. Quarts. Raspberries farms reporting acres. carms reporting acres.	22 3 941 70 15	13 4		1 1 300	(1)		(1)
quarts_ Strawberriesfarms reporting_ acres quarts	9, 290 157 44 19, 652	1, 648 18 15 3, 308	3 3 1,550		130 2 (¹) 194	5 1 276	
Other small fruitsfarms reporting acres quarts	3 1 400		1 1 350				

t Less than I acre.

OF FRUIT AND NUT TREES, AND GRAPEVINES, 1930, WITH PRODUCTION, 1929; AND SMALL FRUITS, 1929 in Tables V, VI, and VII]

Dona Ana	Eddy	Grant	Guada- lupe	Hard- ing	Hidalgo	Lea	Lincoln	Luna	Mc- Kinley	Mora	Otero	Quay	Rio Arriba	Roose- velt	Sando- val	San Juan
816 549	755 134	364 165	100 152	73 89	21 76	178 304	906 221	26 80	77 77	185 441	908 214	169 266	740 804	412 521	433 293	1,441 431
468 4,378 27,054 161,095 77 250 498 1,296 98 424 210 108	97 1,021 26,382 131,534 15 128 39 104 61 156 437 433	152 897 13, 769 33, 241 7 1 23 11 43 12 225 42	107 270 3, 324 740 5 13 16 69 174 927 38	72 354 689 474 9 9 35 20 58 290 254	54 170 314 787 10 6 24 27 20 10 34	233 671 2,096 3,020 19 15 78 92 160 408 1,005	215 6, 611 37, 517 59, 551 9 36 6 87 89 806 201	36 1,085 155 290 6 24 13 10 9	9 13 115 118 	421 573 7, 710 14, 398 2 2 3 1 151 123 614 306	198 4, 388 52, 242 157, 089 34 71 231 1, 867 116 1, 064 1, 532 1, 257	184 615 2,332 693 10 3 52 40 177 748 1,975	765 10,445 23,065 8,010 274 289 690 331 447 992 1,931 477	244 844 6, 649 3, 719 95 76 6 34 1, 669 4, 160 618	222 2, 252 7, 093 9, 045 16 200 79 67 138 1, 496 1, 306 868	385 2, 199 53, 244 180, 373 115 39 446 1, 271 167 1, 664 2, 192
31 50 53 118	6 21 1	9 6 22 550 1	6		4 7 1	6 2 26	2 12 2 1 6	3 6		21 20	24 118 127 3,819		1	2 1 4	5	
443 1, 984 4, 317 11, 437	89 1, 150 2, 785 8, 507	131 188 2, 099 5, 701	118 299 959 38	83 392 1,023 900	69 106 510 1,392	282 881 4,465 5,262	162 288 2,007 1,204	70 224 819 865	66 32 1,733 1,136	35 27 101 108	169 799 6, 481 18, 560	217 968 3,060 124	635 8, 139 8, 407 2, 561	453 1, 522 10, 233 3, 474	212 1,448 6,063 4,452	273 2, 450 4, 505 7, 666 252
247 547 3, 489 13, 144 256 903 1, 629 1, 574 37 59 175	72 132 1,794 4,870 61 371 976 969 2 32	101 34 1, 341 3, 421 86 47 886 534 10	68 49 502 135 76 215 649 86 4	42 104 140 123 59 250 303 202	45 38 116 259 57 80 249 235	94 105 296 236 208 567 2, 132 1, 221	142 379 1, 250 1, 227 114 170 1, 752 471	25 48 58 22 44 126 167 144	2 2 11 4 4 2 13	42 341 326 249 371 3,280 1,370	130 142 2,342 8,835 121 615 1,314 1,585	63 87 229 79 142 579 966 103	365 788 1,545 732 468 1,250 4,300 2,094	111 175 506 301 300 1,233 2,931 670	124 128 1,012 1,333 224 1,631 2,415 815	252 123 4,004 11,501 185 114 1,218 1,757 5
59 175 174	32 6 20	47 77	8 20		2 14	1 2 2	3			5 6	23 21 1	2	4	1 1	26 20	3
288 5, 542 44, 103 271, 695	32 914 658 3, 114	42 1, 143 915 3, 655	38 1, 143 3, 553 12, 103	30 235 149 344	39 570 682 4,035	187 485 3, 636 21, 844	25 55 389 1,440	71 939 2, 528 15, 242	3	17 1	44 217 7, 705 29, 572	86 978 1, 468 4, 382	148 4, 322 8, 675 6, 224	197 4, 837 8, 793 34, 807	183 18, 492 238, 340 440, 892	170 4 1, 278 4 26, 187 4 285, 134 4
	1 3	13 500	 								1					4
63 1, 278 461 2, 558 2 10	23 227 40 287	5 127 9	6		11 38 31 66	34 196 77 170	1 16 1	7 21 4 10			7 79 1	2 6 12	1 50	5 32 19 20		5.55
											125					6 5 41 5 2,100 6
7 9 600 4 1 180					(1) 2 (1) 60	9 1 900 1 (¹) 50	(1) 1 50 2 (1) 80	5 1 208	S 2			4 2 160	1 1 250	7 1 150 10 1 54		19 6 3 6 879 6 6
(1) 120 15		i				12	4	16			1 100	(1) 1 50 9	3 1 69 3 1 700 4 2	(1) 172	6	41 7 8 7 2,676 7
2, 355		(1)				1,850	150	1, 570			486	118	495 495	335	1116	4,049 7 7 7 7 7 7 7 7 7 7 7 7 7 7 7 7 7 7 7

COUNTY TABLE VIII.—LAND IN ORCHARD FRUITS, VINEYARDS, AND PLANTED NUT TREES, WITH NUMBER OF FRUIT AND NUT TREES, AND GRAPEVINES, 1930, WITH PRODUCTION, 1929; AND SMALL FRUITS, 1929—Continued

[Additional crops are shown in Tables V, VI, and VII]

	[Additional crops are shown in Tames v	, , , , ,	,,					<del></del>	
	ITEM (See definitions in Introduction)	San Miguel	Santa Fe	Sierra	Socorro	Taos	Tor- rance	Union	Valencia
1 2	Land in orchard fruits, vineyards, and planted nut trees (nurseries excluded)acres_ Fruit treesfarms reporting_	182 392	498 314	141 188	136 159	361 527	37 45	163 414	285 429
	ORCHARD FRUITS AND GRAPES								
3 4 5 6	Applesfarms reportingtrees not of hearing agetrees of bearing agebushels harvested	360 1,379 5,030 7,798	304 4, 805 23, 027 10, 322	158 495 2, 863 7, 586	136 281 3, 391 6, 771	509 2, 118 10, 786 15, 311	39 457 1, 758 2, 820 2	238 1, 295 1, 614 1, 189	346 2,071 4,731 16,451
7 8 9	Apricotsfarms reportingtrees not of bearing agetrees of bearing age	7 3 17	97 96 277	55 18 133	35 10 107	37 56 139	2 5 2	33 378 215	15 5 24 11
6 7 8 9 10 11 12 13	bushels harvested	1 146 225 785 357	7 159 429 749 75	134 44 43 112 171	88 25 7 225 169	158 180 298 646 343	24 62 74 2	282 1, 306 1, 519 284	11 124 172 305 330
15 16	Figs								2
17 18 19 20 21 22 23 24 25	trees of bearing age pounds harvested Nectarines			108			2 	115	4
21 22	trees not of pearing age trees of bearing age bushels harvested							1 5 313	
24 25 26	Peaches Dusnels narvested.  Farms reporting.  trees not of bearing age. trees of bearing age. bushels harvested.	200 544 1,358 1,709	247 1, 855 3, 129 1, 846	173 308 1, 619 3, 402	122 148 1, 869 2, 904	295 403 641	151 186 42	1, 432 3, 854 1, 763	364 1, 432 3, 654 6, 641
27 28 29 30	Pearsfarms reportingtrees not of bearing agetrees of bearing agebushels harvested	117 106 403 675	137 130 1, 351 592	105 41 415 1, 083	84 43 379 600	111 120 277 397	14 17 24 7	106 125 253 94	167 219 789 3, 524
27 28 29 30 31 32 33 34 35	Plums and prunesfarms reporting	165 286 907 922	137 164 1, 444 716	126 181 805 901	71 161 426 405	278 578 1, 943	12 79	197 781 991 204	207 343 799 1, 131
35 36 37 38	Quinces	1	δ	15	11 24 23				3 2 6
39	Other prohest fruits ferms reporting						1	1	1
40 41	Other orchard fruits					2 4	2	12	8
42 43 44 45	Grapes   farms reporting   vines not of bearing age   vines of bearing age   vines of bearing age   pounds harvested	29 72 104 592	2, 789 11, 098 12, 770	53 1,883 9,227 45,990	2, 537 6, 920 32, 931	19 63 423 2,845	9 80 76 50	74 711 1, 220 1, 725	187 10, 726 19, 630 105, 685
	NUTS								
46 47 48 49	Almondsfarms reporting trees not of bearing age trees of bearing age pounds harvested			3					
50 51	Pecans (cultivated or wild)  trees not of bearing age trees of bearing age pounds harvested  Welmuts English or Parsian								
52 53 54 55	trees of bearing age  pounds harvested  @ Barnested	-		16	10 80	10		1	
56 57	trees of bearing age trees of bearing age pounds harvested	.		100					
58 59 60	Other nutsfarms reporting trees of bearing age pounds harvested								
61 62	SMALL FRUITS  Blackberries and dewberries				(1)			4	
63 64 65 66	quarts	4 - 1 305 -		2 1 502	65 1 (¹) 130			232	
67	Gooseberries farms reporting acres.							7	
68 69 70 71 72	Raspberriesfarms reporting acres		6 1	3				162	
72 73 74 75	Strawberries quarts	9 2 991	2, 995 2 1 210	1, 021 8 1 1, 224	1 (¹) 100	4 1 175			
76 77 78	Other small (ruitsfarms reportingacres								
	quarts								<del></del>

¹ Less than 1 acre.

County Table IX.—SPECIFIED CLASSES OF LIVESTOCK ON FARMS, 1930; AND LIVESTOCK PRODUCTS, 1929
[Other classes of livestock and livestock products are shown in Table IV]

	[Other classes of investock and investock	products are	Janowii III	1 (41)10 1					
	(See definitions in Introduction)	THE STATE	Berna- lillo	Catron	Chaves	Colfax	Curry	De Baca	Dona Ans
1	Domestic animals on farms, Apr. 1, 1980farms reporting	29, 358	1,159	399	830	759	1, 163	330	1, 863
2 3 4 5 6 7 8 9 10 11 12 13 14	Cattle and dairy products:  Cattle on farms, Apr. 1, 1930, total  Cows and heifers milked, 1929, total  Of beef or dual-purpose breeding  Cows and heifers milked daily, April, 1930  Daily production of milk, April, 1930  Milk produced, 1929  Whole milk sold, 1929  Butter churned, 1929  Double of the farms reporting farms reporting gallons.  Garns reporting  Farms reporting  Garns reporting  farms reporting  gallons  gallons  farms reporting  gallons  milk produced, 1929  gallons  gallons  farms reporting  pallons	1, 055, 327 20, 627 62, 510 15, 824 17, 094 4, 924 47, 261 13, 782 81, 812 24, 490, 921 4, 775, 946 1, 516 1, 320, 818	5, 690 403 2, 158 376 220 41 1, 571 297 3, 544 1, 111, 572 913, 570 115 7, 160	24, 940 313 726 249 406 149 383 206 473 160, 429 10, 824 17 15, 360	74, 371 733 2, 791 683 436 141 2, 155 637 4, 005 1, 279, 651 341, 229 67 113, 121	63, 995 632 3, 158 530 1, 040 177 2, 297 502 3, 945 1, 282, 320 177, 288 34 48, 675	19, 911 1, 126 4, 972 1, 084 443 119 4, 360 1, 014 8, 303 2, 323, 899 199, 042 60 151, 410	30, 526 296 985 212 264 62 779 216 1, 242 396, 976 60, 116 22 35, 777	16, 104 1, 283 2, 910 1, 193 166 57 2, 361 1, 051 6, 617 1, 979, 683 1, 151, 079
15 16 17 18 19 20 21	Butter sold, 1929 farms reporting pounds.  Cream sold as butterfat, 1929 farms reporting pounds.  Cream sold not as butterfat, 1929 farms reporting gallons.  Cream sold not as butterfat, 1929 farms reporting.	3, 018, 601 4, 124 93, 400 212	2,931 21 2,668 4,817	176 1,997 23 3,221 7 35	558 30, 454 162 108, 963 172 5, 024	9, 307 9, 367 34 215, 777 222 5, 373	873 50, 976 104 410, 657 600 16, 263	179 12,989 38 49,209 87 752	475 13, 503 104 2, 294 9 857
22 23 24 25 26 27 28 29 30	Sheep and wool:  Sheep and lambs on farms, Apr. 1, 1930, total	2, 291, 420 5, 448 232, 291 83, 471 428, 363	19, 043 66 1, 261 464 3, 456 13, 862 17, 898 37 156, 634	5, 209 2, 752 16, 971 62, 314 71, 310	120, 143 90 23, 076 4, 893 22, 935 69, 239 98, 273 68 868, 852	74, 906 185 5, 743 2, 200 11, 614 55, 349 68, 293 158 511, 350	4, 545 23 1, 375 50 166 2, 954 3, 187	65, 867 55 7, 809 1, 947 12, 854 43, 247 56, 462 51 525, 291	7, 375 56 1, 206 1, 162 1, 048 3, 959 4, 362 37 31, 882
31 32 33 34 35 36	Goats and mohair: Goats and kids on farms, Apr. 1, 1930, total number. Angora goats and kids (all ages) number. Other goats and kids (all ages) number. Angora goats and kids clipped, 1929 number. Mohair and kid hair clipped (unwashed), 1929 pounds. Asses and burros on farms, Apr. 1, 1830 number.	296, 187 193, 639 102, 548 186, 124	2,056 21 2,035 13 13 55	95 40 55 67 256 262	11, 960 11, 906 54 11, 476 39, 555 62	5, 603 2, 878 2, 725 3, 027 15, 090	858 792 66 767 2,550	1,773 453 1,320 517 2,059	2, 498 934 1, 564 1, 113 2, 354
37 38 39 40 41 42 43 44	Bees and honey:  Hives of bees owned, on farms or elsewhere, Apr. 1, 1930	601, 252 124, 361 4, 301 3, 382 471 2, 162	233 22 5, 196 2, 348 74 421 19 149	57 19 330 472 35 3 1 21	2, 605 54 93, 566 8, 988 215 191 17 573	708 6, 902 7, 459 216 231 28 113	7 1 220 9,037 330 132 22 189	61 13 693 4,502 88 60 15	4, 627 88 249, 308 5, 604 508 247 47 97

¹ Including estimates for incomplete reports.

 $\begin{array}{c} \textbf{County Table X.-VALUE OF CROPS, 1929; VALUE OF LIVESTOCK, 1930; AND VALUE OF LIVESTOCK PRODUCTS, \\ 1929 \end{array}$ 

	1929								
2	ITEM (See definitions in Introduction)	THE STATE	Berna- lillo	Catron	Chaves	Colfax	Curry	De Baca	Dona Ana
1 2 3 4 5 6 7 8	VALUE OF CROPS, 1929 Field and orchard crops, vegetables, and farm gardens, total value Cereals. Other grains and seeds. Hay and forage Vegetables (including all potatoes and sweetpotatoes) Fruits and nuts. All other field crops Farm garden vegetables (excluding potatoes and sweetpotatoes) grown for	9, 441, 039 4, 397, 789 6, 236, 867 1, 801, 271 1, 797, 306	Dollars 767, 792 65, 822 161, 385 215, 150 150, 187 98, 824 2, 750	42, 752 5, 374 50, 490 1, 558 8, 124	Dollars 2, 753, 984 116, 123 64, 716 530, 921 47, 603 273, 833 1, 711, 669	Dollars 1, 158, 634 360, 832 188, 203 515, 531 42, 004 25, 827 10, 787	Dollars 3, 653, 270 3, 110, 752 46, 178 359, 340 457 2, 693 116, 155	49, 424 5, 962 84, 429 29, 165 5, 376	Dollars 6, 036, 280 104, 747 5, 696 746, 651 273, 067 257, 094 4, 587, 104
9 10 11	home use only Receipts from sales of nursery, greenhouse, and hothouse products, etc.: Trees, plants, vines, flower and vegetable seeds, bulbs, etc. Flowers, plants, and vegetables grown under glass, and flowers grown in the open Value of forest products, cut on farms, for home use and for sale.	36, 088	73, 674 9, 350 2, 500 9, 810		9, 119 7, 150 23, 610 6, 269	15, 450 19, 838 8, 869	17, 695 12, 170 16, 151	6, 585	61, 921 3, 002 573 8, 654
12 13 14 15 16 17 18 19 20 21 22	VALUE OF LIVESTOCK ON FARMS, APRIL 1, 1930  Domestic animals, chickens, and bees, total value  Domestic animals, total value.  Horses and coits.  Mules and mule colts.  Asses and burros.  Cattle.  Swine.  Sheep and lambs.  Goats and kids.  Chickens.  Bees.  VALUE OF LIVESTOCK PRODUCTS, 1929	1, 216, 269 42, 626 47, 925, 522 741, 406 15, 212, 166 1, 232, 982 726, 645	579, 093 556, 178 105, 248 14, 568 715 282, 973 18, 490 127, 168 7, 016 21, 470 1, 445	1, 841, 849 91, 977 16, 731 2, 620	4, 561, 250 4, 517, 307 196, 461 70, 045 682 3, 392, 938 20, 324 781, 911 54, 946 29, 815 14, 328	3, 840, 843 169, 471 25, 789	206, 294 78, 621 465	1, 948, 032 1, 938, 051 119, 262 26, 866 252 1, 343, 137 6, 248 433, 714 6, 572 11, 645 336	1, 242, 560 1, 165, 232 182, 784 124, 011 189 777, 477 23, 576 47, 738 9, 457 48, 641 28, 687
23 24 25 26 27 28 29 30 31 32 33 34 35	Dairy products sold and butter churned:  Butter, cream, and whole milk sold, total value.  Butter sold.  Cream sold as butterfat.  Cream sold not as butterfat.  Whole milk sold  Butter churned.  Wool shorn (unwashed)  Mohair and kid hair clipped (unwashed)  Poultry raised, total value.  Chickens.  Turkeys  Ducks.  Geese.	141, 028 1, 237, 997 150, 908 1, 452, 923 622, 676 3, 087, 784 304, 330 1, 413, 152 1, 099, 186 306, 437	284, 843 1, 436 1, 147 8, 189 274, 071 3, 504 32, 893 5 43, 042 35, 509 6, 809 358 276	6, 221 999 1, 482 60 3, 680 7, 680 116, 125 11, 087 1, 416 3	187, 121 14, 618 47, 944 8, 541 116, 018 54, 298 191, 147 17, 009 78, 070 54, 569 22, 470 143 888	150, 105 4, 402 92, 784 8, 597 44, 322 22, 877 122, 724 5, 683 60, 660 41, 648 18, 648 173 181	268, 016 22, 939 160, 156 25, 208 59, 713 68, 135 6, 073 944 123, 908 102, 759 20, 785 99 265	46, 828 5, 975 21, 652 1, 166 18, 035 16, 457 120, 817 824 27, 011 16, 560 10, 355 45	354, 571 6, 752 1, 124 1, 371 345, 324 39, 203 7, 014 1, 012 96, 037 81, 677 14, 010
36 37 38 39	Chicken products; Chicken eggs produced Chicken eggs sold Chickens sold Honey produced	2, 003, 137 1, 097, 869 322, 159 70, 856	67, 155 43, 014 11, 295 650	19, 758 3, 898 2, 652 30	78, 912 45, 652 20, 534 11, 228	77, 496 41, 654 13, 638 863	188, 711 136, 778 30, 068 28	29, 235 14, 419 4, 027 87	171, 362 91, 365 24, 738 29, 917

#### COUNTY TABLE IX.—SPECIFIED CLASSES OF LIVESTOCK ON

[Other classes of livestock and livestock  $% \left( \frac{1}{2}\right) =\left( \frac{1}{2}\right) \left( \frac{1}{2}$ 

						10ther c	aubbes of it	restock and	
	ITEM (See definitions in Introduction)	Eddy	Grant	Guada- lupe	Harding	Hidalgo	Lea	Lincoln	Luna
1	Domestic animals on farms, Apr. 1, 1930farms reporting_	938	522	545	595	305	589	522	217
2 3	Cattle and dairy products: Cattle on farms, Apr. 1, 1930, total	34, 784 664	100, 272 401	17, 465 383	32, 073 519	25, 897 264	74, 603 567	39, 946 385	43, 949 196
4	Cows and heifers milked, 1929, totalnumber	1,605 620	1, 125 $224$	762 282	2, 069 414	608 187	2, 135 507	1,082 298	552 167
6	Of beef or dual-purpose breedingnumber	372 158	211 83	471 185	1, 197 231	222 89	755 244	462 145	128 58
8	Cows and heifers milked daily, April, 1930number	1,390 578	838 195	458 222	1, 529 361	472 168	1, 748 454	726 259	414 148
10 11 12	Daily production of milk, April, 1980gallons  Milk produced, 1929gallons  Whole milk sold, 1929gallons	2, 680 768, 228 88, 762	1,809 585,714 291,909	553 167, 019 22, 570	2, 455 757, 559 17, 938	842 237, 716 41, 840	2, 148 585, 491 30, 632	1, 074 361, 827 126, 606	802 242, 485 95, 011
13 14	Butter churned, 1929pounds	53 113, 991	25 18, 531	22, 570 22 6, 237	17, 936 14 24, 256	25 15, 834	26 52, 868	29 25, 698	19
15 16	Butter sold, 1929 farms reporting.	446 36, 643	124 3,992	54 1, 898	251 1, 668	139 903 19	343 8, 528	170 4,632 29	5, 906 30
17 18 19	Cream sold as butteriat, 1929	140 36,746 52	13, 880 17	3, 865 5	18 156, 375 212	22, 609 53	55 66, 152 109	11, 128 18	6, 840
20 21	Cream sold not as butterfat, 1929gallonsfarms reporting	780 4	19, 791 4	13 2	959 3	418 6	- 80 1	376 3	805 8
22	Sheep and wool: Sheep and lambs on farms, Apr. 1, 1930, totalnumber	106, 197	7, 891	99, 296	29, 568	13, 616	77, 260	131, 645	6, 969
23 24	farms reporting	171 21,922 3,826	28 495 409	146 15, 154 2, 280	71 7, 528 350	3, 324 561	9, 742 1, 336	110 17,425 4,442	19 1,604 145
25 26 27	Yearling ewes born between Oct. 1, 1928, and Oct. 1, 1929number Ewes born before Oct. 1, 1928number	17, 591 62, 858	3, 436 3, 551	18, 652 63, 210	5, 176 16, 514	1,639 8,092	17, 030 49, 152	28, 830 80, 948	875 4, 345
28 29	Sheep and lambs shorn, 1929number	76, 086 130	4, 845 19	84, 905 132	24, 831 67	11, 119	62, 987 123	122, 142 97	4, 545
30	Wool shorn 1 (unwashed), 1929pounds	692, 503	35, 615	722, 520	191, 195	86, 743	560, 997	1, 124, 400	39, 491
31 32	Goats and kids on farms, Apr. 1, 1930, totalnumber	14,340 14,197	19, 020 18, 879	2, 434 980	438 43	17, 960 16, 950	2, 078 2, 002	18, 389 15, 188	2, 160 1, 879
33 34	Other goats and kids (all ages)number	143 13,690	141 18, 186	1, 454 508	395 35	1,010 17,916	76 1, 784	3, 201 15, 420	281 874
35 36	Mohair and kid hair clipped (unwashed), 1929pounds Asses and burros on farms, Apr. 1, 1930number	57, 888 81	70, 050 71	1, 571 47	118 30	84, 157 20	4, 074 66	49, 895 76	2,008 22
37 38	Bees and honey: Hives of bees owned, on farms or elsewhere, Apr. 1, 1930number	2,690 71	65 13	40		619 8	2	209 19	2
39 40	Hives of bees owned, on farms or elsewhere, Apr. 1, 1930number  Honey produced, 1929pounds  Turkeys raised, 1929number  farms reporting	96,651 5,793	830° 1, 163	316 517	1, 501	2, 291 1, 099	10, 190	2, 350 1, 497	90 1,820
41 42	farms reporting.  Ducks raised, 1929number.	165 164	77	31 10	109	46 39	183	67	62 199
43 44	Geese raised, 1929	18 24	21 77	3 5	11 72	8	17	390	18 12
45	farms reporting.	Ĝ	17	ĭ	18	ĭ	ĭ	1	ĩ

¹ Including estimates for incomplete reports.

County Table X.—VALUE OF CROPS, 1929; VALUE OF LIVESTOCK,

	ITEM (See definitions in Introduction)	Eddy	Grant	Guada- lupe	Harding	Hidalgo	Lea	Lincoln	Lupa
1 2 3 4 5 6 7 8	VALUE OF CROPS, 1929  Field and orohard crops, vegetables, and farm gardens, total value  Other grains and seeds  Hay and forage.  Vegetables (including all potatoes and sweetpotatoes)  Fruits and nuts  All other field crops.  Farm garden vegetables (excluding potatoes and sweetpotatoes) grown for home use only.	56, 332 31, 643	Dollars 375, 365 117, 504 27, 056 133, 264 32, 081 58, 917 863	Dollars 148, 850 42, 596 61, 122 33, 041 5, 609 2, 138 660 3, 684	Dollars 901, 436 625, 922 160, 629 88, 213 2, 378 3, 450 17, 659 3, 185	Dollars 208, 156 28, 399 5, 525 43, 965 80, 498 4, 326 43, 918	Dollars 197, 523 43, 485 1, 382 101, 539 5, 713 19, 218 18, 378	Dollars 330, 718 32, 155 58, 751 114, 727 48, 980 68, 311	Dollars 295, 633 11, 230 104, 928 76, 755 38, 658 3, 245 50, 269
9 10	Receipts from sales of nursery, greenhouse, and hothouse products, etc.:  Trees, plants, vines, flower and vegetable seeds, bulbs, etc.  Flowers, plants, and vegetables grown under glass, and flowers grown in the								6
11	openValue of forest products, cut on farms, for home use and for sale		13, 027	8, 971	1,367	2, 976		11, 544	352
12 13 14 15 16 17 18 19 20 21 22	VALUE OF LIVESTOCK ON FARMS, APRIL 1, 1936  Domestic animals, chickens, and bees, total value.  Domestic animals, total value.  Horses and coits.  Mules and mule colts.  Asses and burros.  Cattle.  Swine.  Sheep and lambs.  Goats and kids.  Chickens.  Bees.  VALUE OF LIVESTOCK PRODUCTS, 1929	103, 590 729 1, 637, 396 11, 115 670, 333 65, 778 25, 167	4, 801, 284 4, 786, 665 152, 232 20, 319 4, 462, 412 15, 068 52, 391 83, 533 14, 216 403	71, 539 26, 827 658	1, 852, 364 139, 325 40, 288 540	1, 378, 729 64, 399 12, 104 180	4, 001, 698 3, 984, 040 138, 212 35, 111 594 3, 284, 488 10, 932 505, 243 9, 460 17, 648	2, 892, 141 2, 881, 846 124, 025 23, 793 836 1, 777, 293 16, 321 859, 150 80, 428 8, 999 1, 296	1, 992, 477 1, 981, 669 47, 784 14, 178 1, 883, 662 2, 959 43, 318 9, 570 10, 796
23 24 25 26 27 28 29 30 31 32 33 34 35	Dairy products sold and butter churned:  Butter, cream, and whole milk sold, total value  Butter sold  Cream sold as butterfat.  Cream sold not as butterfat.  Whole milk sold  Butter churned  Wool shorn (unwashed)  Mohair and kid hair clipped (unwashed)  Poultry raised, total value  Chickens.  Turkeys  Ducks  Geese  Chicken products:	18, 322 15, 801 1, 248 28, 404 56, 996 152, 351 24, 892 67, 457 52, 817	138, 713 2, 076 6, 662 33, 645 96, 330 9, 636 7, 835 30, 122 30, 251 26, 536 3, 489 84 142	9, 610 854 1, 739 20 6, 997 2, 807 166, 180 628 11, 246 9, 937 1, 293 8	71, 407 784 64, 114 1, 486 5, 023 11, 400 43, 975 44 81, 748 27, 812 3, 763 71 112	24, 594 479 10, 852 711 12, 552 8, 392 19, 083 36, 188 16, 567 13, 231 3, 297 33 6	41, 758 4, 093 27, 122 128 10, 415 25, 377 123, 419 1, 752 60, 117 34, 560 25, 475 69 13	50, 814 2, 270 4, 886 602 43, 046 12, 592 247, 868 21, 455 19, 018 14, 508 3, 743 44 663	38, 754 2, 953 3, 078 1, 369 31, 354 9, 322 8, 688 24, 722 19, 526 5, 005 169 22
36 37 38 39	Chicken eggs produced	45, 474 18, 447	52, 668 34, 597 7, 955 75	18, 910 7, 193 1, 131 40	51, 756 28, 315 6, 085	29, 628 19, 048 5, 666 206	45, 770 22, 740 9, 745	28, 696 11, 916 3, 955 282	39, 640 26, 415 6, 517 10

FARMS, 1930; AND LIVESTOCK PRODUCTS, 1929-Continued

products are shown in Table IV]

products a																
Mc- Kinley	Mora	Otero	Quay	Rio Arriba	Roosevelt	Sandoval	San Juan	San Miguel	Santa Fe	Sierra	Socorro	Taos	Torrance	Union	Valencia	
990	1, 252	515	1,129	2, 349	1, 542	1, 237	1, 350	1, 580	649	415	681	1,323	1, 029	1, 412	1, 169	1
9, 489 275 246 58 122 31 200 48 83, 043 39, 650 6 4, 117 1, 235 7 1, 300	23, 844 778 1, 163 723 313 640 319 247, 070 22, 302 17 10, 427 12 667 12 17, 670 726 5	20,770 380 1,058 310 321 99 784 280 1,326 423,059 56,976 42 39,277 259 7,859 48 35,036 48 1,877 6	64, 638 1, 053 4, 826 958 1, 011 3, 845 901 1, 729, 577 83, 242 47 104, 676 19, 136 335, 749 3, 500 9	15, 950 1, 489 1, 768 924 701 432 1, 072 649 1, 583 479, 387 57, 330 84 18, 909 202 2, 586 2, 572 9 2, 826 10	54, 600 1, 462 8, 777 1, 405 1, 263 1, 263 7, 235 1, 267 12, 239 3, 489, 182 181, 099 1, 135 19, 411 71 735, 017 850 3, 350 6	9, 369 519 484 203 188 66 328 156 509 168, 548 24, 320 27 5, 827 43 2, 781 18 3, 081 61, 100	12, 723 710 1, 473 479 283 86 1, 194 440 2, 550 749, 609 90, 925 48 57, 333 363 13, 714 178 2, 229	51, 535 1, 052 2, 372 686 959 303 1, 318 522 1, 985 662, 051 181, 999 7, 36 19, 137 149 8, 736 53 38, 668 53 12, 261 17	8, 769 433 1, 012 297 375 110 722 237 1, 189 374, 180 135, 242 84 13, 382 2, 777 2, 777 26, 630 43 1, 600 7	30, 108 311 546 208 287 127 391 164, 516 45, 346 5, 346 5, 180 177 2, 170 3 1	26, 999 462 417 182 189 96 309 136 479 119, 739 31, 590 1, 104 12 265 6 300 1 547	4, 444 859 878 455 255 134 638 357 260, 412 35, 724 44 7, 634 64 3, 173 65 5, 584 6 2, 259 7	13, 434 603 1, 950 95 1, 465 527 2, 163 619, 227 69, 369 47, 695 47, 695 18, 274 109 3, 208	87, 400 1, 309 7, 130 1, 189 3, 093 5, 044 1, 125 7, 750 2, 454, 778 80, 769 5, 924 7, 924 7, 924 7, 924 7, 924 7, 924 7, 924 7, 924 7, 924 7, 924 7, 924 7, 924 7, 924 7, 924 7, 924 7, 924 7, 924 7, 924 7, 924 7, 924 7, 924 7, 924 7, 924 7, 924 7, 924 7, 924 7, 924 7, 924 7, 924 7, 924 7, 924 7, 924 7, 924 7, 924 7, 924 7, 924 7, 924 7, 924 7, 924 7, 924 7, 924 7, 924 7, 924 7, 924 7, 924 7, 924 7, 924 7, 924 7, 924 7, 924 7, 924 7, 924 7, 924 7, 924 7, 924 7, 924 7, 924 7, 924 7, 924 7, 924 7, 924 7, 924 7, 924 7, 924 7, 924 7, 924 7, 924 7, 924 7, 924 7, 924 7, 924 7, 924 7, 924 7, 924 7, 924 7, 924 7, 924 7, 924 7, 924 7, 924 7, 924 7, 924 7, 924 7, 924 7, 924 7, 924 7, 924 7, 924 7, 924 7, 924 7, 924 7, 924 7, 924 7, 924 7, 924 7, 924 7, 924 7, 924 7, 924 7, 924 7, 924 7, 924 7, 924 7, 924 7, 924 7, 924 7, 924 7, 924 7, 924 7, 924 7, 924 7, 924 7, 924 7, 924 7, 924 7, 924 7, 924 7, 924 7, 924 7, 924 7, 924 7, 924 7, 924 7, 924 7, 924 7, 924 7, 924 7, 924 7, 924 7, 924 7, 924 7, 924 7, 924 7, 924 7, 924 7, 924 7, 924 7, 924 7, 924 7, 924 7, 924 7, 924 7, 924 7, 924 7, 924 7, 924 7, 924 7, 924 7, 924 7, 924 7, 924 7, 924 7, 924 7, 924 7, 924 7, 924 7, 924 7, 924 7, 924 7, 924 7, 924 7, 924 7, 924 7, 924 7, 924 7, 924 7, 924 7, 924 7, 924 7, 924 7, 924 7, 924 7, 924 7, 924 7, 924 7, 924 7, 924 7, 924 7, 924 7, 924 7, 924 7, 924 7, 924 7, 924 7, 924 7, 924 7, 924 7, 924 7, 924 7, 924 7, 924 7, 924 7, 924 7, 924 7, 924 7, 924 7, 924 7, 924 7, 924 7, 924 7, 924 7, 924 7, 924 7, 924 7, 924 7, 924 7, 924 7, 924 7, 924 7, 924 7, 924 7, 924 7, 924 7, 924 7, 924 7, 924 7, 924 7, 924 7, 924 7, 924 7, 924 7, 924 7, 924 7, 924 7, 924 7, 924 7, 924 7, 924 7, 924 7, 924 7, 924 7, 924 7, 924 7, 924 7, 924 7, 924 7, 924 7, 924 7, 924 7, 924 7, 924 7, 924 7, 924 7, 924 7, 924 7, 924 7, 924 7, 924 7, 924 7, 924 7, 924 7, 924 7, 924 7, 924 7, 924 7, 924 7, 924 7, 924 7, 924 7, 924 7, 924 7, 924 7, 924 7, 924 7, 924 7, 924 7, 924 7, 924 7, 924 7, 924 7, 924 7, 924 7, 924 7, 924 7, 924 7, 924 7, 924 7, 924 7, 924 7, 924 7, 924 7,	16, 781 637 763 400 161 81 595 284 283 235, 974 71, 648 90 6, 346 90 6, 346 90 8 4, 705 9 47	2 3 4 5 6 7 8 9 10 11 12 13 14 15 16 17 18 19 20 21
154, 269 795 5, 348 5, 667 30, 145 113, 109 144, 001 778 613, 413	108, 810 330 7, 443 4, 165 18, 952 78, 250 88, 765 276 621, 840	26, 898 134 921 830 4, 779 20, 368 19, 095 121 144, 229	15, 714 64 4, 327 257 2, 207 8, 923 10, 983 53 94, 876	177, 290 593 7, 310 5, 271 36, 156 128, 553 157, 288 475 888, 254	18, 075 52 2, 046 504 2, 709 12, 816 13, 621 37 114, 673	64, 995 143 14, 479 2, 710 8, 664 39, 142 49, 825 115 311, 574	230, 992 708 18, 020 15, 074 38, 581 159, 317 187, 762 782 894, 597	53, 862 141 4, 818 1, 331 12, 754 34, 959 38, 915 115 296, 761	44, 678 77 2, 543 1, 119 9, 079 31, 937 32, 736 64 267, 914	11,679 45 1,912 217 1,569 7,981 10,460 29 75,229	126, 024 116 6, 847 2, 474 21, 591 95, 112 110, 968 99 905, 081	94, 371 368 3, 034 5, 667 18, 002 67, 688 83, 071 339 497, 388	76, 157 119 5, 117 1, 352 14, 609 55, 079 66, 790 103 574, 664	88, 374 126 12, 571 2, 378 16, 165 52, 260 66, 719 113 494, 257	152, 681 265 12, 682 7, 638 30, 128 102, 233 128, 462 241 812, 675	22 23 24 25 26 27 28 29 30
46, 135 10, 440 35, 695 9, 924 20, 436 149	4, 852 337 4, 515 174 693 41	28, 703 28, 597 106 30, 926 168, 480 80	292 107 185 90 270 48	18, 446 9, 107 9, 339 7, 122 14, 463 382	2, 602 2, 514 88 2, 280 5, 700 47	10, 854 3, 347 7, 507 2, 699 8, 544 115	41, 336 29, 850 11, 486 24, 344 57, 707 186	9, 480 805 8, 675 642 1, 751 132	2, 127 362 1, 765 299 968 156	16,874 16,846 28 19,471 94,361	2, 041 1, 452 589 930 3, 461 855	3, 192 699 2, 493 424 1, 144 115	3, 117 1, 657 1, 460 1, 253 6, 240 74	1,810 83 1,727 3 8	2,664 294 2,370 150 655 352	31 32 33 34 35 36
326 34 11 4	85 5 3,095 1,392 142 18 7 20 4	365 34 9, 603 649 41 19 1 5	1 70 9, 861 322 95 16 33 8	831 43,023 2,068 161 63 15 18	24 4 170 17,040 432 239 46 28	197 14 5,840 465 24 21 5	882 54 30, 175 14, 743 237 213 24 131	59 10 504 1, 025 93 163 19 11	689 19 34, 223 235 14 45 4 18	95 23 1,078 1,832 58 40 9	98 4 1,610 208 28 7 4	480 37 9, 793 539 69 25 9 46	1,473 40 21 4 4 2	9 1 300 8, 082 296 295 43 68 18	63 3 30 2, 933 95 67 9 6	37 38 39 40 41 42 48 44 45

## 1930; AND VALUE OF LIVESTOCK PRODUCTS, 1929—Continued

															and the same of the same of the same of the same of the same of the same of the same of the same of the same of the same of the same of the same of the same of the same of the same of the same of the same of the same of the same of the same of the same of the same of the same of the same of the same of the same of the same of the same of the same of the same of the same of the same of the same of the same of the same of the same of the same of the same of the same of the same of the same of the same of the same of the same of the same of the same of the same of the same of the same of the same of the same of the same of the same of the same of the same of the same of the same of the same of the same of the same of the same of the same of the same of the same of the same of the same of the same of the same of the same of the same of the same of the same of the same of the same of the same of the same of the same of the same of the same of the same of the same of the same of the same of the same of the same of the same of the same of the same of the same of the same of the same of the same of the same of the same of the same of the same of the same of the same of the same of the same of the same of the same of the same of the same of the same of the same of the same of the same of the same of the same of the same of the same of the same of the same of the same of the same of the same of the same of the same of the same of the same of the same of the same of the same of the same of the same of the same of the same of the same of the same of the same of the same of the same of the same of the same of the same of the same of the same of the same of the same of the same of the same of the same of the same of the same of the same of the same of the same of the same of the same of the same of the same of the same of the same of the same of the same of the same of the same of the same of the same of the same of the same of the same of the same of the same of the same of the same of the same of the same of the same of th	
Mc- Kinley	Mora	Otero	Quay	Rio Arriba	Roose- velt	Sandoval	San Juan	San Miguel	Santa Fe	Sierra	Socorro	Taos	Torrance	Union	Valencia	
Dollars 111, 374 51, 357 1, 444 33, 384 18, 507 2, 203	Dollars 524, 731 229, 915 83, 826 155, 979 19, 200 20, 880	Dollars 491, 837 58, 561 3, 091 76, 141 45, 669 246, 691 46, 789	Dollars 1, 918, 754 1, 411, 953 103, 420 225, 236 2, 698 2, 376 161, 536	Dollars 722, 533 116, 989 54, 079 314, 633 168, 927 22, 789 330	Dollars 2, 241, 671 806, 746 68, 404 348, 194 308, 643 15, 213 586, 262	Dollars 468, 761 171, 991 11, 636 155, 766 35, 274 40, 699 23	Dollars 946, 304 253, 131 105, 436 259, 090 34, 794 258, 564 589	Dollars 661, 060 163, 360 225, 825 191, 872 26, 050 17, 291 12, 605	Dollars 271, 586 25, 165 68, 940 76, 625 41, 316 23, 050 175	Dollars 200, 416 47, 695 6, 868 46, 136 13, 587 25, 089 39, 960	Dollars 244, 720 42, 034 128, 588 47, 361 4, 611 16, 564 341	Dollars 641, 852 127, 609 121, 654 197, 515 153, 638 30, 106	Dollars 1, 951, 448 88, 534 1, 798, 160 45, 493 891 3, 003	Dollars 2, 120, 371 907, 080 648, 869 402, 319 5, 290 5, 820 128, 667	Dollars 471, 518 130, 844 38, 999 154, 132 50, 994 48, 087 1, 220	1 2 3 4 5 6 7
4, 479	14, 931	14, 895	11, 535	44, 786	18, 209	53, 372	34,700	24, 057	86, 315	21,081	5, 221	_11, 330	15, 367	22, 326	41, 242	8
					148		100	100	717	100		10		3, 085	150	. 8
39, 070	53, 303	3, 000 19, 354	156	21,792	, 24	350 14, 908	35, 110	83, 301	1,622	4, 588	8, 637	17, 111	8, 790	158 2,005	6, 414	10 11
1, 926, 872 1, 924, 588 223, 220 18, 207 1, 937 446, 005 9, 091 1, 054, 048 172, 350 2, 014	2, 038, 215 2, 022, 485 167, 806 14, 684 779 1, 067, 220 21, 725 733, 370 16, 901 15, 262 468	1, 424, 757 1, 412, 610 109, 660 33, 646 720 989, 887 13, 627 183, 174 181, 896 9, 884 2, 263	3, 396, 143 3, 336, 913 216, 754 73, 767 864 2, 893, 962 53, 320 96, 135 1, 121 60, 225	2, 468, 041 2, 487, 300 291, 825 21, 418 7, 258 766, 116 39, 913 1, 232, 456 78, 314 26, 170 4, 571	3, 104, 186 3, 019, 663 270, 653 115, 559 564 2, 425, 207 76, 439 119, 288 11, 863 84, 403	1, 116, 895 1, 107, 555 177, 481 17, 889 1, 840 449, 980 8, 757 409, 187 42, 421 8, 119 1, 221	2, 700, 657 2, 684, 890 279, 011 24, 292 2, 976 614, 407 23, 211 1, 570, 828 170, 165 19, 299 5, 468	3, 204, 651 3, 181, 184 260, 317 38, 427 2, 112 2, 468, 196 20, 809 358, 075 33, 198 23, 192 325	827, 749 814, 527 73, 136 11, 672 2, 496 409, 005 8, 624 301, 575 8, 019 8, 950 4, 272	1, 617, 329 1, 610, 430 97, 189 14, 608 520 1, 387, 043 8, 700 74, 786 77, 584 6, 310 589	2, 188, 882 2, 181, 463 87, 744 11, 288 3, 550 1, 219, 660 4, 891 845, 707 8, 623 6, 811 608	1, 067, 627 1, 051, 438 150, 943 4, 379 2, 185 219, 794 41, 870 619, 828 12, 439 2, 400	1, 404, 716 162, 223 83, 962 962	5, 044, 145 4, 978, 769 362, 276 88, 680 777 3, 876, 770 112, 649 541, 203 6, 394 65, 341	2, 061, 540 2, 047, 656 171, 338 10, 950 3, 520 827, 114 10, 884 1, 014, 557 9, 293 13, 493 391	12 13 14 15 16 17 18 19 20 21 22
13, 085 618 572 11, 895 2, 059 128, 817 8, 279 3, 868 2, 897 962 9	15, 078 287 7, 421 1, 125 6, 245 4, 484 143, 023 256 23, 479 18, 617 3, 480 1, 350	41, 501 3, 930 15, 766 3, 003 18, 802 19, 638 81, 730 72, 446 13, 975 12, 330 1, 623 14 8	178, 534 8, 611 141, 015 5, 600 23, 308 47, 104 21, 821 1000 111, 553 87, 277 24, 159 71 46	21, 853 1, 293 1, 132 4, 522 14, 906 9, 455 213, 181 5, 980 43, 314 37, 487 5, 790 54	304, 076 8, 735 294, 007 5, 193 56, 141 70, 739 26, 375 2, 280 159, 626 120, 216 39, 192 179	11, 851 1, 391 1, 294 1, 870 7, 296 2, 914 65, 481 3, 503 13, 541 12, 254 1, 256 18	76, 503 6, 583 41, 804 3, 566 24, 550 205, 757 23, 660 76, 487 32, 522 43, 492 181 242	93, 777 3, 931 16, 241 19, 005 54, 600 8, 612 68, 255 648 33, 466 30, 763 2, 563 122 18	56, 638 1, 361 11, 984 2, 720 40, 573 6, 557 56, 262 397 16, 084 15, 414 599 38	18, 450 2, 486 998 2 14, 964 6, 660 16, 550 40, 575 14, 018 10, 321 3, 663 84	11, 617 127 135 930 10, 425 530 199, 118 1, 488 10, 076 9, 498 572 6	16, 627 1, 491 2, 234 3, 614 9, 288 3, 558 110, 373 469 19, 085 17, 578 1, 401 21	60, 377 8, 223 20, 372 4, 972 20, 810 21, 463 132, 173 2, 496 34, 127 30, 127 3, 977 16	239, 580 2, 671 214, 352 2, 365 20, 192 39, 566 123, 564 114, 016 95, 107 18, 589 221 99	26, 179 338 2, 117 80 23, 644 3, 110 170, 662 269 24, 098 23, 942 88 85 57	23 24 25 26 27 28 29 30 31 32 33 34 35
6, 259 2, 151 411	41, 570 13, 816 3, 065 387	37, 722 21, 539 3, 970 1, 152	151, 827 95, 594 30, 672 9	74, 425 31, 238 13, 365 5, 063	201, 934 136, 796 39, 263 21	25, 045 5, 508 964 642	64, 229 32, 919 13, 401 2, 716	58, 218 28, 220 6, 349 63	27, 903 11, 425 4, 760 4, 278	23, 077 7, 390 2, 938 118	20, 692 5, 790 875 177	39, 929 13, 792 1, 454 1, 175	56, 499 26, 998 6, 352	138, 836 77, 707 20, 986 38	44, 147 14, 508 6, 881 3	36 37 38 39

COUNTY TABLE XI.—FARM MORTGAGE DEBT, 1930; AND CHARGES ON MORTGAGE DEBT, AND TAXES, 1929

-	men	1	11		1	1		1	
	(See definitions in Introduction)	THE STATE	Bernalillo	Catron	Chaves	Colfax	Curry	De Baca	Dona Ana
1 2 3 4 5	FARM MORTGAGE DEBT, 1930   All farms operated by owners	24, 740 15, 655 5, 727 23. 1 3, 358	1,085 908 135 12,4 42	392 278 25 6. 4 89	582 282 272 46.7 28	515 228 210 40.8 77	832 219 549 66. 0 64	268 135 97 36. 2 36	1, 222 475 610 49. 9 137
6 7 8 9 10 11 12 13 14 15 16 17 18	Farms operated by full owners	32, 747, 051 10, 025, 523 30, 61 0, 039 2, 767 18, 55 5, 68	1, 027 859 2, 611, 865 1, 161, 921 9, 037 1, 161, 921 396, 183 34, 10 0, 149 3, 120 128, 57 43, 84	346 250 234, 929 1, 420, 941 17 28, 997 81, 160 32, 775 40, 38 4, 774 1, 928 2, 80 1, 13	353 176 268, 344 1, 654, 637 152 48, 782 2, 126, 050 647, 193 30, 44 13, 987 4, 258 43, 58 13, 27	374, 905 28, 72 10, 877 3, 124 12, 51 3, 59	340 146, 591 3, 590, 630 985, 388 27, 44 10, 561 2, 898 24, 49 6, 72	143 81 36, 281 194, 233 31 9, 761 148, 180 54, 650 36, 88 4, 780 1, 763 15, 18 5, 60	1, 040 411 141, 22, 882, 402 2, 882, 402 35, 631 7, 628, 363 2, 674, 672 33, 75 15, 046 5, 078 214, 09 72, 20 8
20 21 22	Value of land and buildings dollars	182, 085 1, 210, 029 3, 042	9,000 38	79	1, 114 2, 800 23	2, 294 7, 565 48	17, 500 33	1, 280 30	197, 700 114
23 24 25 26 27 28 29	Farms operated by full owners owning no other farm land:   Reporting both mortgage debt and charges	2, 790 1, 351, 595 23, 877, 780 7, 085, 729 29, 67 520, 901 7, 35	114 7, 475 1, 034, 721 357, 333 34, 53 26, 400 7, 39	13 10, 677 43, 160 20, 775 48, 13 1, 806 8, 69	96 39, 276 1, 069, 925 285, 125 26, 65 23, 684 8, 31	90 61, 354 826, 720 247, 925 29, 99 15, 354 6, 19	252 97, 048 2, 593, 585 681, 786 26, 29 48, 318 7, 09	8. 038 93, 540 41, 050 43, 88 3, 187 7, 76	406 24, 334 5, 241, 531 1, 777, 529 33, 91 135, 764 7, 64
30 31 32 33 34 35 36 37 38	Farms operated by full owners	19, 930 12, 315 61, 8 4, 139, 326 877, 530 59, 366, 608 654, 500 0, 16 1, 10	1, 027 764 74. 4 38, 842 34, 208 3, 358, 215 29, 324 0, 75 0, 87	346 173 50. 0 224, 016 25. 174 1, 277, 052 14, 435 0. 06 1. 13	353 263 74.5 243, 601 54.751 3, 166, 228 42, 685 0, 18 1, 35	325 262 80. 6 162, 122 26, 181 1,799, 765 19,891 0. 12 1, 11	525 411 78. 3 154, 293 49, 266 3, 967, 780 37, 585 0, 24 0, 95	143 75 52.4 20,062 6,592 294,017 5,210 0.26 1,77	1, 040 862 82. 9 46, 676 153, 465 9, 681, 771 125, 680 2, 69 1, 30
39 40 41 42 43 44	Farms operated by full owners owning no other farm land: Reporting both total taxes and real-estate taxes	10, 448 3, 343, 934 662, 865 47, 344, 837 490, 918 1, 04	698 35, 981 30, 086 2, 999, 205 25, 770 0, 86	118 157, 249 18, 024 1, 099, 887 10, 259 0. 93	180 188, 276 33, 607 2, 107, 503 24, 872 1, 18	205 131, 562 20, 656 1, 442, 520 15, 919 1, 10	295 105, 112 29, 789 2, 792, 140 24, 288 0. 87	47 17, 704 3, 119 174, 887 2, 626 1, 50	709 33, 308 111, 410 7, 141, 556 88, 629 1, 24
	ITEM (See definitions in Introduction)	Eddy	Grant C	Guada-	Harding	Hidalgo	Lea	Lincoln	Luna
1 2 3 4 5	FARM MORTGAGE DEBT, 1930  All farms operated by owners	392 154 194 49.5	398 261 85 21, 4 52	556 408 67 12. 1 81	457 213 222 48. 6 22	303 193 71 23.4 39	480 230 238 49. 6 12	428 241 102 23. 8 85	184 118 51 27, 7
6 7 8 9 10 11 12 13 14 15 16 17 18 20 21 22	Farms operated by full owners	278 104 66, 408 758, 124 25, 031 1, 939, 805 591, 327 30, 48 14, 380 4, 380 23, 62 23, 62 28, 000	64		230 119 40, 734 223, 838 96 67, 841 708, 523 183, 805 25, 94 7, 380 1, 915 10, 52 2, 73	217 132 76, 575 395, 341 48 22, 628 308, 920 114, 675 37, 36 6, 394 2, 389 13, 56 5, 07 10 3, 000	217 61, 100 525, 355 94 120, 108 636, 910 176, 840 27, 77 6, 776 1, 881 5, 30 1, 47 2, 4, 520 40, 400	334 197 117, 328 688, 305 64 78, 303 456, 100 178, 476 39, 13 7, 127 2, 789 5, 82 2, 28 16, 600 63, 160	132 80 28, 715 387, 202 39 17, 095 439, 400 141, 102 32, 11 11, 267 3, 618 25, 70 8, 25 1 320 16, 000
23 24 25 26 27 28 29	Farms operated by full owners owning no other farm land: Reporting both mortgage debt and charges number acres.  Value of land and buildings dollars. Amount of mortgage debt dollars. Ratto of debt to value. Charges on mortgage debt (interest, etc.), 1929 dollars. Ratio of charges to debt per cent.	82 15, 907 1, 305, 480 343, 966 26, 35 26, 343 7, 66	46	47 70, 728 315, 799 63, 104 19, 98 4, 450 7, 05	72 54, 503 545, 395 133, 780 24, 53 8, 965 6, 70	38 18, 592 235, 920 72, 580 30, 76 5, 216 7, 19	84 109, 148 589, 090 153, 415 26, 04 11, 079 7, 22	33, 943 230, 000 84, 761 36, 85 5, 833 6, 88	27 10, 624 295, 900 93, 502 31, 60 -7, 226 7, 73
30 31 32 33 34 35 36 37 38	FARM TAXES, 1929  Farms operated by full owners	278 193 69. 4 81, 660 32, 616 2, 309, 874 1 28, 497 0, 35 1, 28	315 211 67. 0 240, 632 24, 215 , 615, 324 14, 709 0. 06 0. 91	497 296 59. 6 184, 361 14, 628 820, 976 8, 412 0. 05 1. 02	230 175 76. 1 85, 628 12, 287 787, 008 9, 486 0. 11 1. 20	217 123 56. 7 58, 386 8, 810 580, 861 5, 669 0. 10 0. 98	217 175 80. 6 105, 276 14, 915 942, 445 10, 641 0. 10 1. 13	334 181 54, 2 134, 382 15, 958 691, 799 9, 709 0, 07 1, 40	132 96 72.7 35,388 8,333 704,095 4,373 0.12 0.62
39 40 41 42 43 44	Farms operated by full owners owning no other farm land: Reporting both total taxes and real-estate taxesnumber acres Taxes on all farm propertydollars Value of land and buildingsdollars Taxes on land and buildings onlydollars Ratio of taxes to valueper cent	120 62, 524 17, 152	161 167,741 16 165	239 170, 689 13, 228 740, 991 7, 536 1. 02	70, 152 9, 582 613, 778 7, 396 1, 20	93 49, 428 6, 320 428, 111 4, 084 0. 95	154 84, 829 12, 421 833, 300 8, 589 1. 03	124 87, 022 9, 431 470, 151 6, 082 1, 29	74 27, 820 6, 106 544, 355 3, 471 0, 64

COUNTY TABLE XI.—FARM MORTGAGE DEBT, 1930; AND CHARGES ON MORTGAGE DEBT, AND TAXES, 1929—Con.

	ITEM	McKinley	Mora	Otero	Quay	Rio Arriba	Roosevelt	Sandoval	San Juan
· ·	(See definitions in Introduction)  FARM MORTGAGE DEBT, 1930								
1	All farms operated by ownersnumbernumbernumbernumber	974 475	1, 145 946	427 269	825 277	2, 380	915 291	1, 245	1,193 423
2 3 4	Mortgaged unumber number Proportion of farms mortgaged per cent.  No mortgage report number	21 2, 2	101 8.8	95 22, 2	521 63. 2	2, 184 113 4. 7	581 63. 5	779 42 3, 4	184 15, 4
5	·	1	98	63	27	. 83	43	424	586
6 7 8 9	Farms operated by full ownersnumbernumbernumber	936 449	903 761	408 257	399 152	2, 214 2, 030	575 194	1, 182 727	1,134
8 9 10	Value of land and buildingsdollars	37, 654 561, 803	131, 790 1, 512, 157 70	82, 124 1, 442, 466 86	88, 350 894, 725 229	264, 037 3, 925, 176 97	70, 002 1, 105, 470 354	115, 859 1, 723, 918 39	30, 952 838, 899 164
11 12	Value of land and buildings dollars	5, 306 62, 700	61, 834 447, 863	30, 727 507, 105	128, 349 1, 607, 836	67, 325 430, 245	137, 848 2, 441, 636	5, 245 170, 379	23, 472 884, 058
11 12 13 14	Value of land and buildingsdollars  Amount of mortgage debtdollars  Ratio of debt to valueper cent.	00,300	153, 341 34. 24	169, 027 27. 84	420, 631 26. 16	149, 954 34. 85	604, 377 24. 75	36, 666 21, 52	296, 153 33, 50
15 16	Ratio of debt to value per cent A verage value per farm (land and buildings) dollars A verage amount of mortgage debt, per farm dollars A verage value per acre (land and buildings) dollars A verage amount of mortgage debt, per acre dollars A verage amount of mortgage debt, per acre dollars Mortgaged (amount of debt not reported) number	5, 700 2, 580 11, 82	6,398 2,191	7, 059 1, 965	7, 021 1, 837	4, 436 1, 546	6, 897 1, 707	4, 369 940	5,391 1,806
16 17 18 19	Average amount of debt not reported	5, 35	7. 24 2. 48	19.76 5.50	12.53 3.28 2	6. 39 2. 23 5	17.71 4.38 2	32. 48 6. 99	37. 66 12. 62
20 21 22	value of land and buildings		150, 015 750, 500 70	79 10, 700 63	380 3, 155 16	839 21, 300 82	332 6,004 25	416	581
nn	Farms operated by full owners owning no other farm land: Reporting both mortgage debt and chargesnumber		5.0		100	78	238		101
23 24 25 26 27 28 29	Reporting both mortgage debt and chargesnumber acres	5, 306 62, 700	56, 521 404, 049	75 22, 437 546, 930	189 108,667 1,333,392	76 58, 654 337, 855	95, 645 1, 677, 531	28 4, 199 121, 949	121 18, 937 672, 758
26 27	Amount of mortgage debt debt delars Ratio of debt to value per cent	62, 700 28, 382 45, 27	142, 601 35, 29	154, 727 28, 29	318, 956 23, 77	130, 754 38, 70	376, 167 22. 42	32, 237 26, 43	218, 418 32, 47
28 29	Value of land and buildings acres.  Value of land and buildings dollars.  Amount of mortgage debt dollars.  Ratio of debt to value per cent.  Charges on mortgage debt (interest, etc.), 1929 dollars.  Ratio of charges to debt per cent.	1, 831 6, 45	8, 396 5. 89	10, 825 7. 00	23, 262 7. 34	10, 038 7, 68	25, 901 6. 89	2, 678 8. 31	18, 477 7, 54
30	FARM TAXES, 1929		903	408	399	2, 214	575	1, 182	1 134
31 32 33	Farms operated by full owners number Reporting both total taxes and real-estate taxes number per cent reporting	1 2.0	795 88. 0	228 55, 9	357 89. 5	1, 375 62, 1	467 81. 2	343 29. 0	1,134 324 28.6
34		6, 549 1, 037	322, 705 31, 311	109, 470 22, 219	205, 856 36, 427	182, 200 39, 157	191, 022 39, 907	82, 992 7, 750	44, 432 34, 292
35 36 37	Taxes on all farm property acres. Value of land and buildings dollars. Taxes on land and buildings only dollars. Average, per acre dollars. Ratio of taxes to value per cent.	90, 500 782 0. 12	2, 506, 065 21, 012 0. 07	1, 867, 765 14, 413 0. 13	2, 370, 985 26, 537 0, 13	3, 052, 322 28, 579 0, 16	3, 177, 150 31, 944 0, 17	804, 142 6, 274 0. 19	1,502,804 25,868 0.58
38		0.86	0.84	0. 77	1. 12	0. 94	1. 01	0.78	1.72
39	Farms operated by full owners owning no other farm land:  Reporting both total taxes and real-estate taxesnumber	19	729	198	291	1, 264	350	296	250
40 41 42	Taxes on all farm property dollars.  Value of land and buildings dollars.  Taxes on land and buildings only dollars.  Ratio of taxes to value per cent.	6, 549 1, 037 - 90, 500	294, 664 27, 585 2, 328, 303	87, 485 19, 180 1, 601, 290	158, 773 27, 486 1, 936, 465	165, 141 34, 504 2, 722, 467	142, 976 28, 014 2, 383, 410	30, 596 6, 809 727, 627	37, 419 25, 960 1, 163, 354
43	Taxes on land and buildings only dollars	782	18,905	12, 144	19, 286	25, 045	22, 291	5, <b>44</b> 9	19,630
44	Ratio of taxes to valueper cent	0.86	0.81	0.76	1.00	0.92	0, 94	0.75	1.69
	ITEM	San	0.81   Santa Fe	0.76   Sierra	1.00 Socorro	0. 92 Taos	O, 94 Torrance	Union	Valencia
						İ			]
1	(See definitions in Introduction)  FARM MORTGAGE DEBT, 1980  All farms operated by owners	San Miguel			Socorro 785 661	İ	Torrance 820 604		Valencia 1,175 876
1 2 3 4	(See definitions in Introduction)  FARM MORTGAGE DEBT, 1980  All farms operated by owners	San Miguel	Santa Fe 650 541 84 12.9	Sierra 364 274 44 12. 1	Socorro 785 561 18 2.3	Taos  1, 366 1, 257 62 4. 5	Torrance 820	Union 932 311 578 62.0	Valencia 1,175 876 38 3.2
1 2 3 4 5	(See definitions in Introduction)  FARM MORTGAGE DEBT, 1930  All farms operated by owners	San Miguel 1,450 1,245 110 7.6 95	Santa Fe 650 541 84 12.9 25	364 274 44 12, 1 46	785 561 18 2.3 206	Taos  1, 366 1, 257 62 4, 5 47	820 604 207 25, 2	932 311 578 62, 0 43	Valencia
1 2 3 4 5	(See definitions in Introduction)  FARM MORTGAGE DEBT, 1980  All farms operated by owners	San Miguel 1,450 1,245 110 7.6 95 1,260	Santa Fe 650 541 84 12.9 25 586 496 36,850	364 274 44 12.1 46 274 206 45,459	785 561 18 2.3 206 700 513 137,052	1, 366 1, 257 62 4. 5 47 1, 240 1, 149 95, 481	820 604 207 25, 2 9 601 469 215, 782	932 311 578 62. 0 43 522 192 148, 589	Valencia  1,175 876 38 3.2 262 1,011 741 253,906
1 2 3 4 5 6 7 8 9	(See definitions in Introduction)  FARM MORTGAGE DEBT, 1980  All farms operated by owners	San Miguel 1,450 1,245 110 7.6 95 1,260 1,092 420,546 2,411,677 81	Santa Fa  650 541 84 12.9 25 586 498 36,850 1,082,661	Sierra  364 274 44 12.1 46 274 226 45,459 466,013 28	785 561 18 2.3 206 700 513 137,052 926,659	1, 366 1, 257 62 4, 5 47 1, 246 1, 149 95, 481 2, 025, 561	Torrance 820 604 207 25. 2 9 601 469 215, 782 1, 184, 788	932 311 578 62, 0 43 522 148, 589 1, 333, 115	Valencia 1,175 876 38 3,2 262 1,011 253,906 1,641,220
1 2 3 4 5 6 7 8 9 10	(See definitions in Introduction)  FARM MORTGAGE DEBT, 1930  All farms operated by owners	San Miguel 1, 450 1, 245 110 7. 6 95 1, 260 1, 092 420, 548 2, 411. 677 81 49, 077 537, 735	Santa Fe  650 541 84 12.9 25 586 498 36,850 1,082,661 65 59,185 470,804	364 274 44 12.1 46 276 45,459 466,013 28 4,432 148,032	785 561 18 2.3 206 700 513 137,052 926,659 10 3.582	1, 366 1, 257 62 4, 5 47 1, 246 1, 149 95, 481 2, 025, 561 8, 142 224, 915	820 604 207 25. 2 9 601 215, 782 1, 184, 788 73, 696 574, 920	Union  932 311 578 62.0 43 522 148, 589 1, 333, 115 393, 300 199, 401 2 211, 912	Valencia  1,175 876 38 3.2 262 1,011 741 253,906 1,641,220 22 22,171 310,775
1 2 3 4 5 6 7 8 9 10	(See definitions in Introduction)  FARM MORTGAGE DEBT, 1930  All farms operated by owners	San Miguel 1, 450 1, 245 110 7. 6 95 1, 260 1, 092 420, 548 2, 411. 677 81 49, 077 537, 735	Santa Fe  650 541 84 12.9 25 586 498 36,850 1,082,661 65 69,185 470,804 122,645 28.03 7.243	Sierra  364 274 44 12.1 46 274 45,459 466,013 28 4,432 148,025 68,630	785 561 18 2.3 206 700 513 137,052 925,659 10 8,582 22,886 9,250 40,42 2.289	1,366 1,257 62 4.5 47 1,246 1,149 95,481 2,025,561 8,142 224,915 69,866 31,08 4,325	820 604 207 25. 2 9 601 1, 184, 788 1, 184, 788 124 73, 696 574, 920 200, 409 34, 86 4, 636	Union  932 311 578 62.0 43 522 148,589 1,333,115 199,401 2,211,912 651,541 29,46	Valencia  1, 175 876 38 3.2 262 1, 011 253, 906 1, 641, 220 22, 171 310, 775 132, 459 42, 62 14, 126
1 2 3 4 5 6 7 8 9 10	(See definitions in Introduction)  FARM MORTGAGE DEBT, 1930  All farms operated by owners	San Miguel 1, 450 1, 245 110 7. 6 95 1, 260 1, 092 420, 548 2, 411. 677 81 49, 077 537, 735	Santa Fe  650 541 84 12.9 25 686 36,850 1,082,661 1,082,645 26.03 7,243 1,885 7,95	Sierra  364 274 44 12.1 46 274 46 206 45,459 466,013 28 4,432 148,025 56,630 38.26 5,287 2,023 33.40	785 561 18 2.3 206 700 137,052 926,659 10 3,582 22,886 9,250 40,42 2,289 926 6,39	1, 366 1, 257 62 4, 5 47 1, 246 1, 149 95, 481 2, 025, 561 8, 142 224, 915 69, 866 31, 08 4, 325 1, 344 27, 62	820 604 207 25. 2 9 601 215, 782 1, 184, 788 73, 696 574, 920 200, 409 34, 86 4, 638 1, 818 7, 809	Union  932 311 578 62.0 43 522 148, 589 1, 333, 115 2, 211, 912 651, 541 29, 46 7, 373 2, 172 11, 09	Valencia  1,175 876 38 3.2 262 1,011 253,906 1,641,220 22,171 310,775 132,459 42,62 14,126 6,021 14,02
1 2 3 4 5 6 7 8 9 10	(See definitions in Introduction)  FARM MORTGAGE DEBT, 1980  All farms operated by owners	San Miguel 1, 450 1, 245 110 7, 6 95 1, 260 1, 092 420, 548 2, 411, 677 537, 735 193, 585 36, 00 6, 639 2, 390 10, 98	Santa Fe  650 5541 84 12.9 25 586 36,850 1,082,661 65,470,804 122,545 26.03 7,243 1,885 7,95 2.07	Sierra  364 274 44 12.1 46 274 26 45,459 466,013 4,432 2148,025 56,630 38.26 55,287 2,023 33.40 12.78	80corro  785 561 18 2.3 206 700 3,582 925,659 40.42 2,289 925 6.39 2.58	1, 366 1, 257 62 4. 5 4. 7 1, 246 1, 149 95, 481 2, 025, 561 52 2, 4, 915 69, 866 31, 08 4, 325 1, 344	820 604 207 25. 2 9 601 469 215, 782 1, 184, 788 173, 696 574, 920 200, 409 34. 86 4, 636 4, 636	Union  932 311 578 62.0 43 522 148,589 1,333,115 399,112 201,912 651,541 20,46 7,373 2,172 21,109 3.27	Valencia  1,175 876 38 3.2 262 1,011 253,906 1,641,220 22,171 310,775 132,459 42,62 14,126 6,021 14,02 5.97 3
1 2 3 4 5 6 7 8 9	(See definitions in Introduction)  FARM MORTGAGE DEBT, 1980  All farms operated by owners	San Miguel 1, 450 1, 245 110 7, 6 95 1, 260 1, 092 420, 548 2, 411, 677 537, 735 193, 585 36, 00 6, 639 2, 390 10, 98	Santa Fe  650 541 84 12.9 25 586 498 36,850 1,082,661 65,69,185 470,804 122,645 28.03 7,243 1,885 7,95 2.07	Sierra  364 274 44 12.1 46 274 46 206 45,459 466,013 28 4,432 148,025 56,630 38.26 5,287 2,023 33.40	80corro  785 561 18 2.3 206 700 513 137,052 925,659 10 3,582 22,886 9,250 40.42 2,289 6.39 925 6.39	1, 366 1, 257 62 4, 5 47 1, 246 1, 149 95, 481 2, 025, 561 8, 142 224, 915 69, 866 31, 08 4, 325 1, 344 27, 62	820 604 207 25. 2 9 601 215, 782 1, 184, 788 73, 696 574, 920 200, 409 34, 86 4, 638 1, 818 7, 809	Union  932 311 578 62. 0 43 522 148, 589 1, 333, 115 651, 541 29, 46 7, 373 2, 172 11, 012 611, 541 29, 46 7, 373 2, 172 11, 09 3, 27	Valencia  1, 175 876 878 38 3.2 262 1, 011 253, 906 1, 641, 220 22, 171 310, 776 132, 459 42, 62 14, 126 6, 021 14, 02 5, 97
1 2 3 4 5 6 6 7 8 9 10 11 12 13 14 15 11 17 18 19 20 22 22	(See definitions in Introduction)  FARM MORTGAGE DEBT, 1980  All farms operated by owners	San Miguel 1, 450 1, 245 110 7, 6 95 1, 260 1, 092 420, 548 2, 411, 677 537, 735 193, 585 36, 00 6, 639 2, 390 10, 98 3, 94	Santa Fe  650 5541 84 12.9 25 686 36,850 1,082,661 1,082,661 26,03 7,243 1,885 7,243 1,885 7,243 1,885 10,000	Sierra  364 274 44 12.1 46 274 46 274 46 45,459 466,013 28 4,432 2148,025 56,630 38.26 5,287 2,023 33,40 12,78 600 1,400	80corro  785 561 18 2.3 206 700 3,582 925,659 9,250 40,42 2,289 925 6,39 2.582 1,790 175	1, 366 1, 257 62 4. 5 47 1, 246 1, 149 9.5, 481 2, 025, 561 52 224, 915 69, 866 31. 08 4, 325 1, 344 27. 62 8, 58	820 604 207 25. 2 9 601 469 215, 782 1, 184, 788 1, 184, 788 574, 920 200, 409 34, 86 4, 636 1, 618 2, 72	Union  932 311 578 62. 0 43 522 148, 589 1, 333, 115 330, 115 2, 211, 912 651, 541 20, 46 7, 373 2, 172 2, 172 963 13, 015 28	Valencia  1, 175 876 38 3. 2 202 1, 011 253, 906 1, 641, 220 22, 171 310, 776 132, 459 42, 62 14, 126 6, 021 14, 02 5. 97 3 40 2, 700 245
1 2 3 4 5 6 6 7 8 9 10 11 12 13 14 15 11 17 18 19 20 22 22	(See definitions in Introduction)  FARM MORTGAGE DEBT, 1980  All farms operated by owners	San Miguel 1, 450 1, 245 1, 260 1, 092 420, 546 2, 411, 677 81 49, 077 537, 735 193, 585 36, 00 6, 639 2, 390 2, 390 10, 96 3, 94	Santa Fe  650 541 84 12.9 25 586 36,850 1,082,661 65,470,804 122,645 26.03 7,243 1,885 7,95 2.07 1 33 10,000 24	Sierra  364 274 44 12.1 46 274 26 45,459 466,013 4,432 18,025 56,630 38,26 55,287 2,023 33,40 12,78 600 1,400 1,400 1,400 39 23 3,978	80corro  785 561 18 2.3 206 700 700 137,052 925,659 10 3,582 22,886 9,250 40.42 2,289 925 6.39 2.58 22 332 1,790 175	1, 366 1, 257 62 4. 5 47 1, 246 1, 149 9.5, 481 2, 025, 561 52 224, 915 69, 866 31. 08 4, 325 1, 344 27. 62 8, 58	820 604 207 25. 2 9 601 215, 782 1, 184, 788 1, 184, 788 574, 920 200, 409 34, 86 4, 636 1, 618 7, 80 7, 80 2, 72	Union  932 311 578 62.0 43 522 148,589 1,333,115 2,211,912 651,541 29,463 2,172 21,703 3.27 22,172 21,091 3.27 22,172 24,735 28	Valencia  1, 175 876 38 3. 2 202 1, 011 253, 906 1, 641, 220 22, 171 310, 776 132, 459 42, 62 14, 126 6, 021 14, 02 5. 97 3 40 2, 700 245
1 2 3 4 5 6 6 7 8 9 10 11 12 13 14 15 11 17 18 19 20 22 22	(See definitions in Introduction)  FARM MORTGAGE DEBT, 1980  All farms operated by owners	San Miguel 1, 450 1, 245 110 7, 6 95 1, 260 1, 092 420, 548 2, 411, 677 537, 735 193, 585 36, 00 6, 639 2, 390 10, 96 3, 94 87	Santa Fe  650 5541 84 12.9 25 686 36,850 1,082,661 1,082,661 122,545 26.03 7,243 1,885 7,95 2.07 1 33 10,000 24 58 57,646 430,304 113,845 26,46	Sierra  364 274 44 12.1 46 274 46,459 466,013 28 4,432 148,025 56,630 38.26 5,287 2,023 33.40 12,78 600 1,400 39 23 3,978 111,675 46,175 41.35	80corro  785 561 18 2.3 206 700 3,582 926,659 926,659 926,659 925 6.39 2.58 2.289 9.25 6.39 2.58 2.790 175 7 3,153 16,380 7,550 46,99	Taos  1, 366 1, 257 62 4, 5 47 1, 266 1, 149 95, 481 2, 025, 561 8, 142 224, 916 69, 866 31, 08 4, 325 1, 344 27, 62 8, 58	820 604 207 25. 2 9 601 215, 782 1, 184, 788 1, 224 73, 696 4, 638 1, 616 7, 80 2, 72 8 8 108 8 65, 504 493, 400 177, 359	Union  932 311 578 62.0 43 522 148,589 1,333,115 199,401 2,211,912 651,541 20,46 7,373 2,172 11.09 3.27 11.09 3.27 12,963 13,015 142,735 1,702,40 142,735 17,738 2440 142,735 1,703,612 477,798	Valencia  1, 175 876 38 3. 2 202 1, 011 253, 906 1, 641, 220 22, 171 310, 776 132, 459 42, 62 14, 126 6, 021 14, 02 5. 97 3 40 2, 700 245
1 2 3 4 5 6 7 8 9 10	(See definitions in Introduction)  FARM MORTGAGE DEBT, 1980  All farms operated by owners	San Miguel 1, 450 1, 245 110 7, 6 95 1, 260 1, 092 420, 548 2, 411, 677 537, 735 193, 585 36, 00 6, 639 2, 390 10, 96 3, 94 87	Santa Fe  650 551 84 12.9 25 586 496 36,850 1,082,661 1,082,661 26,03 7,243 1,285 7,95 2.07 1 33 10,000 24  58 57,646 430,304 113,845	Sierra  364 274 44 12.1 46 274 206 45,469 466,013 46,013 566,630 38.26 5,287 2,023 33,40 12.78 600 1,400 1,400 39 23 3,978 111,675 46,175	80corro  785 561 18 2.3 206 700 7513 137,052 925,659 925,659 9,250 40.42 2,289 9,250 40.42 2,289 925 6.39 2.58 2 332 1,790 175	1, 366 1, 257 62 4, 5 47 1, 246 1, 149 95, 481 2, 025, 561 8, 142 224, 915 69, 866 31, 08 4, 325 1, 344 27, 62 8, 58	820 604 207 25. 2 9 01 469 215, 782 1, 184, 788 1, 184, 788 574, 920 200, 409 34. 86 4. 636 1, 616 7. 80 2. 72	Union  932 3311 578 62. 0 43 522 148, 589 1, 333, 115 29, 401 2, 211, 912 651, 541 29, 46 7, 373 2, 172 2, 172 2, 172 2, 172 2, 172 2, 172 2, 172 2, 172 2, 172 2, 173 2, 173 2, 173 2, 173 2, 173 2, 173 2, 173 2, 173 2, 173 2, 173 2, 173 2, 173 2, 173 2, 173 2, 173 2, 173 2, 173 2, 173 2, 173 2, 173 2, 173 2, 173 2, 173 2, 173 2, 173 2, 173 2, 173 2, 173 2, 173 2, 173 2, 173 2, 173 2, 173 2, 173 2, 173 2, 173 2, 173 2, 173 2, 173 2, 173 2, 173 2, 173 2, 173 2, 173 2, 173 2, 173 2, 173 2, 173 2, 173 2, 173 2, 173 2, 173 2, 173 2, 173 2, 173 2, 173 2, 173 2, 173 2, 173 2, 173 2, 173 2, 173 2, 173 2, 173 2, 173 2, 173 2, 173 2, 173 2, 173 2, 173 2, 173 2, 173 2, 173 2, 173 2, 173 2, 173 2, 173 2, 173 2, 173 2, 173 2, 173 2, 173 2, 173 2, 173 2, 173 2, 173 2, 173 2, 173 2, 173 2, 173 2, 173 2, 173 2, 173 2, 173 2, 173 2, 173 2, 173 2, 173 2, 173 2, 173 2, 173 2, 173 2, 173 2, 173 2, 173 2, 173 2, 173 2, 173 2, 173 2, 173 2, 173 2, 173 2, 173 2, 173 2, 173 2, 173 2, 173 2, 173 2, 173 2, 173 2, 173 2, 173 2, 173 2, 173 2, 173 2, 173 2, 173 2, 173 2, 173 2, 173 2, 173 2, 173 2, 173 2, 173 2, 173 2, 173 2, 173 2, 173 2, 173 2, 173 2, 173 2, 173 2, 173 2, 173 2, 173 2, 173 2, 173 2, 173 2, 173 2, 173 2, 173 2, 173 2, 173 2, 173 2, 173 2, 173 2, 173 2, 173 2, 173 2, 173 2, 173 2, 173 2, 173 2, 173 2, 173 2, 173 2, 173 2, 173 2, 173 2, 173 2, 173 2, 173 2, 173 2, 173 2, 173 2, 173 2, 173 2, 173 2, 173 2, 173 2, 173 2, 173 2, 173 2, 173 2, 173 2, 173 2, 173 2, 173 2, 173 2, 173 2, 173 2, 173 2, 173 2, 173 2, 173 2, 173 2, 173 2, 173 2, 173 2, 173 2, 173 2, 173 2, 173 2, 173 2, 173 2, 173 2, 173 2, 173 2, 173 2, 173 2, 173 2, 173 2, 173 2, 173 2, 173 2, 173 2, 173 2, 173 2, 173 2, 173 2, 173 2, 173 2, 173 2, 173 2, 173 2, 173 2, 173 2, 173 2, 173 2, 173 2, 173 2, 173 2, 173 2, 173 2, 173 2, 173 2, 173 2, 173 2, 173 2, 173 2, 173 2, 173 2, 173 2, 173 2, 173 2, 173 2, 173 2, 173 2, 173 2, 173 2, 173 2, 173 2, 173 2, 173 2, 173 2, 173 2, 173 2, 173 2, 173 2, 173 2, 173 2, 173 2, 173 2, 173 2, 173 2, 173 2, 173 2, 173 2, 173 2,	Valencia  1,175 876 38 3,2 262 1,011 253,906 1,641,220 22,17 310,775 132,459 42,62 14,126 6,021 14,02 5,97 34 40 2,700
1 2 2 3 4 4 5 6 7 7 8 9 10 11 12 3 14 15 16 17 18 19 20 12 22 22 22 22 22 22 22 22 22 22 22 22	(See definitions in Introduction)  FARM MORTGAGE DEBT, 1980  All farms operated by owners	San Miguel  1, 450 1, 245 110 7, 5 95 1, 260 1, 092 420, 546 2, 411, 677 537, 735 193, 585 6, 039 2, 390 10, 96 3, 94  87  87  88 44, 516 487, 464 176, 355 36, 18 13, 625 7, 73	Santa Fe  650 5541 84 12.9 25 586 496 36,850 1,082,661 1,082,645 26.03 7.243 1,885 7.95 2.07 1 33 10,000 24  58,666 430,304 113,845 26,46 8,132 7.14	Sierra  364 274 44 12.1 46 274 206 45,469 466,013 48,025 56,630 38.26 5,287 2,023 33,40 12.78 600 1,400 39 23 3,978 111,675 46,175 41,35 3,270 7.08	80corro  785 561 18 2.3 206 700 7513 137,052 925,650 10 3,552 22,886 9,250 40.42 2,289 925 40.42 2,289 925 1,790 175 7 3,153 16,380 7,550 46.09 636 8.42	Taos  1, 366 1, 257 62 4, 5 47 1, 246 1, 149 95, 481 2, 025, 561 1, 52 8, 142 224, 915 69, 866 31, 03 4, 325 1, 344 27, 62 8, 58  43 5, 304 162, 875 44, 621 27, 40 3, 376 7, 57	820 604 207 25. 2 9 601 215, 782 1, 184, 788 1, 224 73, 696 4, 638 1, 616 7, 80 2, 72 8 8 108 8 65, 504 493, 400 177, 359	Union  932 3311 578 62. 0 43 522 148, 589 1, 333, 115 1, 333, 115 20, 40 7, 378 2, 172 11, 99 3, 27 2, 172 11, 99 3, 27 47, 786 27, 986 27, 986 27, 986 27, 986 27, 986 27, 986 27, 986 27, 986 27, 986 27, 986 27, 986 21, 798 21, 798	Valencia  1, 175 876 878 88 3.2 262 1, 011 253, 906 1, 641, 220 22, 17 310, 776 132, 459 42, 62 14, 126 6, 021 14, 027 5, 97 30 2, 700 245 22, 123 305, 876 129, 159 42, 30 7, 98
1 2 3 3 4 5 6 7 8 9 10 11 12 13 14 15 16 17 18 19 20 12 22 23 24 25 6 27 28 29 30 31	(See definitions in Introduction)  FARM MORTGAGE DEBT, 1980  All farms operated by owners	San Miguel  1, 450 1, 245 110 7, 6 95 1, 260 1, 092 420, 548 2, 411, 677 537, 735 193, 585 36, 00 0, 6, 639 2, 399 10, 96 3, 94	Santa Fe  650 5541 84 12.9 25 686 36,850 1,082,661 1,082,661 26,03 7,243 1,895 2.07 1 33 10,000 24  588 57,646 430,304 113,845 28,132 7.14	Sierra  364 274 44 12.1 46 274 45,459 466,013 28 4,432 148,025 56,630 38.26 5,287 2,023 33.40 12.78 600 1,400 39 23 3,978 111,675 46,175 41,35 3,270 7.08	80corro  785 5661 18 2.3 206 700 3,552 925,659 10 3,552 22,886 9,254 22,289 925 6.39 2.58 2,790 175 7 3,153 16,380 7,550 46.09 636 8.42 700 468 86.9	Taos  1, 366 1, 257 62 4. 5 47 1, 246 1, 149 95, 481 2, 025, 561 8, 142 224, 915 69, 866 31, 08 4, 325 1, 344 27, 62 8, 58 45 45 43 5, 304 162, 875 44, 621 27, 40 3, 376 7, 57	820 604 207 25. 2 9 601 215, 782 1, 184, 788 1, 184, 788 4, 638 1, 818 7, 80 2, 72 8 8 108 8 6, 504 493, 400 177, 329 35. 95 13, 511 7, 62	Union  932 311 578 62.0 43 522 148,589 1,333,115 199,401 2,211,912 651,541 20,46 7,373 2,172 2,172 2,172 2,173 3,27 11,09 3,27 11,09 3,27 12,07 3,015 28 240 142,735 1,703,612 477,798 31,793 8,65	Valencia  1, 175 876 38 3.2 262 1, 011 253, 906 1, 641, 220 22, 171 310, 775 132, 459 42, 62 14, 126 6, 021 14, 02 5, 97 2, 700 245 21 22, 123 305, 375 129, 159 42, 30 10, 280 7, 96  1, 011 628 62, 1
1 2 3 3 4 5 6 7 8 9 10 11 11 12 13 14 15 16 17 18 18 19 20 21 22 22 23 24 25 26 27 28 29 30 13 22 33 34	(See definitions in Introduction)  FARM MORTGAGE DEBT, 1980  All farms operated by owners	San Miguel  1, 450 1, 245 110 7, 6 95 1, 260 1, 092 420, 548 2, 411, 677 537, 735 193, 585 36, 00 0, 6, 639 2, 399 10, 96 3, 94	Santa Fe  650 5541 84 12.9 25 586 36,850 1,082,661 26,083 7,243 1,885 2.07 1 33 10,000 24  58 57,646 430,304 113,845 28,182 7.14 586 582 65.2 43,560 13,823	Sierra  364 274 44 12.1 46 274 45,459 466,013 28 4,432 148,025 56,630 38.26 5,287 2,023 33.40 12.78 600 1,400 39 23 3,978 111,675 46,175 41,35 3,270 7.08	80corro  785 5661 18 2.3 206 700 3,552 925,659 10 3,552 22,886 9,254 20,289 925 6.39 2.58 2,382 1,790 175 7 3,163 16,380 7,550 46,09 636 8.42 700 468 8.42	Taos  1, 366 1, 257 62 4, 5 47 1, 246 1, 149 95, 481 2, 025, 561 1, 248 69, 866 31, 08 4, 325 1, 344 27, 62 8, 58 43 5, 304 162, 875 44, 621 27, 40 3, 376 7, 57 1, 248 690 55, 4 38, 874 28, 185	820 604 207 25. 2 9 601 215, 782 1, 184, 788 1, 184, 788 4, 638 1, 818 7, 80 2, 72 8 8 108 8 6, 504 493, 400 177, 329 35. 95 13, 511 7, 62	Union  932 311 578 62. 0 43 522 148, 589 1, 333, 116 29, 11, 912 651, 541 29, 46 7, 373 2, 172 953 13, 016 28  142, 735 1, 708, 612 477, 86 27, 98 31, 798 3, 798 8, 65 522 354 67, 88 264, 592 35, 862	Valencia  1, 175 876 38 3, 2 262 1, 011 253, 906 1, 641, 220 22, 171 310, 775 132, 459 42, 62 14, 126 6, 021 14, 02 5, 97 3 40 2, 700 245  21 22, 123 305, 876 129, 159 42, 80 10, 280 7, 96 11, 011 628 62, 1 97, 161 97, 161
1 2 3 3 4 5 6 7 8 9 9 10 11 12 13 14 4 5 16 17 18 19 20 21 22 23 24 5 27 8 29 30 31 32 33 33 34 5	(See definitions in Introduction)  FARM MORTGAGE DEBT, 1980  All farms operated by owners	San Miguel  1, 450 1, 245 110 7, 6 95 1, 260 1, 092 420, 548 2, 411, 677 537, 735 193, 585 36, 00 0, 6, 639 2, 399 10, 96 3, 94	Santa Fe  650 551 84 12.9 25 586 496 36,850 1,082,661 1,082,661 26,03 7,243 1,884 122,645 28,03 7,243 1,883 10,000 24  58,666 430,304 113,845 26,46 8,132 7,14  586 365,2 43,566 13,823 1,119,942 10,819	Sierra  364 274 44 12.1 46 274 206 45,469 466,013 48,025 56,630 38.26 5,287 2,023 33,40 12.78 600 1,400 1,400 39  23 3,978 111,675 46,175 41,35 3,270 7,08	80corro  785 561 18 2.3 206 700 705 137,052 925,650 9,250 40,42 2,289 9,250 40,42 2,289 9,250 40,42 2,289 9,250 40,42 2,886 9,250 40,42 2,886 9,250 40,42 2,886 9,250 40,42 2,886 9,250 40,42 2,886 9,250 40,42 2,886 9,250 40,42 2,886 9,250 40,42 2,886 9,250 40,42 2,886 9,250 40,42 2,886 8,42 700 636 8,42 700 468 66,9 130,272 19,881 867,937 112,070	Taos  1, 366 1, 257 62 4. 5 47 1, 246 1, 149 9.5, 481 2, 025, 561 69, 866 31, 08 4, 324 27, 62 8, 58 45 45 45 47 48, 87 48, 874	820 604 207 25. 2 9 601 115, 782 1, 184, 788 1, 184, 788 124 73, 696 574, 920 200, 409 34. 86 4. 636 1. 616 7. 80 2. 72 8 108 108 108 108 108 108 108 108 108 1	Union  932 311 578 62.0 43 522 148,589 1,333,115 199,401 2,211,912 651,541 20,46 7,373 2,172 2,172 2,172 2,173 3,27 11,09 3,27 11,09 3,27 12,07 3,015 28 240 142,735 1,703,612 477,798 31,793 8,65	Valencia  1, 175 876 878 878 3.2 262 1, 011 253, 906 1, 641, 220 22, 11 310, 776 132, 459 42, 62 14, 126 6, 021 14, 02 2, 700 245 22, 123 305, 876 129, 159 42, 30 10, 230 7, 96  1, 011 628 62, 11 97, 161 26, 316 1, 578, 010 18, 976 18, 976 0, 20
1 2 3 3 4 5 6 7 8 9 10 11 11 12 13 14 15 16 17 18 18 19 20 21 22 22 23 24 25 26 27 28 29 30 13 22 33 34	(See definitions in Introduction)  FARM MORTGAGE DEBT, 1980  All farms operated by owners	San Miguel  1, 450 1, 246 110 7, 6 95 1, 260 1, 092 420, 546 2, 411, 677 7537, 735 193, 585 6, 030 2, 390 10, 96 3, 94  87  87  88 44, 516 487, 464 176, 355 36, 18 13, 625 7, 73 1, 260 922 73, 2 345, 181 2, 060, 844 21, 264 21, 264	Santa Fe  650 5541 84 12.9 25 6586 36,850 1,082,661 1,082,661 122,545 26.03 7,243 1,885 1,885 1,885 2,07 1 33 10,000 24 588 57,646 430,304 113,845 26.46 8,132 7,14	Sierra  364 274 44 12.1 46 274 45,459 466,013 28 4,432 148,025 56,630 38.26 5,287 2,023 33.40 12.78 600 1,400 39 23 3,978 111,675 46,175 41,35 3,270 7.08	Socorro  785 5661 18 2.3 206 700 513 137,052 925,650 40,42 2,289 40,42 2,289 2.58 2 332 2,1,790 1,790 3,163 16,380 7,550 46,08 8,42  700 468 8,42	Taos  1, 366 1, 257 62 4, 5 47 1, 246 1, 149 95, 481 2, 025, 561 8, 142 224, 915 69, 866 31. 08 4, 325 1, 344 27. 62 8, 58  43 5, 304 162, 875 44, 621 27, 40 3, 376 7, 57  1, 246 8, 88, 874 28, 185 1, 474, 128 19, 845	Torrance	Union  932 311 578 62. 0 43 522 148, 589 1, 333, 116 29, 146 7, 373 2, 172 2, 172 2, 172 2, 172 2, 172 2, 172 2, 172 2, 172 2, 172 2, 172 2, 172 2, 172 2, 172 2, 172 2, 172 2, 172 2, 172 2, 172 2, 172 2, 172 2, 172 2, 172 2, 172 2, 172 2, 172 2, 172 2, 172 2, 172 2, 172 2, 172 2, 172 2, 172 2, 172 2, 172 2, 172 2, 172 2, 172 2, 172 2, 172 2, 172 2, 172 2, 173 2, 173 2, 173 3, 793 6, 65  522 2, 173 3, 62 2, 173 3, 62 2, 173 3, 62 2, 173 3, 62 2, 173 3, 62 2, 173 3, 62 2, 173 3, 62 2, 173 3, 62 2, 173 3, 62 2, 173 3, 62 2, 173 3, 62 2, 173 3, 62 2, 173 3, 62 2, 173 3, 62 2, 173 3, 62 2, 173 3, 62 2, 173 3, 62 2, 173 3, 62 2, 173 3, 62 2, 173 3, 62 2, 173 3, 62 2, 173 3, 62 2, 173 3, 62 2, 173 3, 62 2, 173 3, 62 2, 173 3, 62 2, 173 3, 62 2, 173 3, 62 2, 173 3, 62 2, 173 3, 62 2, 173 3, 62 2, 173 3, 62 2, 173 3, 62 2, 173 3, 62 2, 173 3, 62 2, 173 3, 62 2, 173 3, 62 2, 173 3, 62 2, 173 3, 62 2, 173 3, 62 2, 173 3, 62 2, 173 3, 62 2, 173 3, 62 2, 173 3, 62 2, 173 3, 62 2, 173 3, 62 2, 173 3, 62 2, 173 3, 62 2, 173 3, 62 2, 173 3, 62 2, 173 3, 62 2, 173 3, 62 2, 173 3, 62 2, 173 3, 62 2, 173 3, 62 2, 173 3, 62 2, 173 3, 62 2, 173 3, 62 2, 173 3, 62 2, 173 3, 62 2, 173 3, 62 2, 173 3, 62 2, 173 3, 62 2, 173 3, 62 2, 173 3, 62 2, 173 3, 62 2, 173 3, 62 2, 173 3, 62 2, 173 3, 62 2, 173 3, 62 2, 173 3, 62 2, 173 3, 62 2, 173 3, 62 2, 173 3, 62 2, 173 3, 62 2, 173 3, 62 2, 173 3, 62 2, 173 3, 62 2, 173 3, 62 2, 173 3, 62 2, 173 3, 62 2, 173 3, 62 2, 173 3, 62 2, 173 3, 62 2, 173 3, 62 2, 173 3, 62 2, 173 3, 62 2, 173 3, 62 2, 173 3, 62 2, 173 3, 62 2, 173 3, 62 2, 173 3, 62 2, 173 3, 62 2, 173 3, 62 2, 173 3, 62 2, 173 3, 62 2, 173 3, 62 2, 173 3, 62 2, 173 3, 62 2, 173 3, 62 2, 173 3, 62 2, 173 3, 62 2, 173 3, 62 2, 173 2, 173 2, 173 2, 173 2, 173 2, 173 2, 173 2, 173 2, 173 2, 173 2, 173 2, 173 2, 173 2, 173 2, 173 2, 173 2, 173 2, 173 2, 173 2, 173 2, 173 2, 173 2, 173 2, 173 2, 173 2, 173 2, 173 2, 173 2, 173 2, 173 2, 173 2, 173 2, 173 2, 173 2, 173 2, 173 2, 173 2, 173 2, 173 2, 173 2, 173 2, 173 2, 173 2, 173 2, 17	Valencia  1,175 876 38 3,2 262 1,011 253,906 1,641,220 22,171 310,775 132,459 42,62 14,126 6,021 14,02 5,97 3 40 2,700 2,45  22,122 305,376 129,159 42,30 10,230 7,96  1,011 97,161 26,316 1,578,010 18,976
1 2 3 3 4 5 6 7 8 9 9 10 11 12 13 14 4 5 16 17 8 19 20 21 12 22 23 24 5 27 8 29 30 31 32 33 34 5 36 37 8	(See definitions in Introduction)  FARM MORTGAGE DEBT, 1980  All farms operated by owners	San Miguel  1, 450 1, 245 110 7, 6 95 1, 260 1, 092 420, 546 2, 411, 677 785, 193, 585 6, 039 2, 390 10, 96 3, 94  87  87  88 44, 516 487, 464 176, 355 36, 18 13, 625 7, 73 1, 260 487, 464 176, 355 36, 18 13, 625 7, 73 2 345, 181 22, 119 2, 060, 844 21, 264 0, 06 1, 03	Santa Fe  650 541 84 12.9 25 686 36,850 1,082,661 1,082,661 122,545 26.03 7,243 1,885 2.07 1 33 10,000 24  588 57,646 430,304 113,845 8,132 7.14 588 382 351,19,942 10,819 10,819 10,819 10,819 10,819	Sierra  364 274 44 12.1 46 274 46 274 46,459 466,013 28 4,432 148,025 56,630 38.26 5,287 2,023 33,40 12,78 600 1,400 1,400 1,400 1,400 7.08 274 189 69,028 9,028 9,028 9,028 525,273 6,517 0.18 1.24	80corro  785 561 18 2.3 206 700 3,552 925,659 9,250 9,250 9,250 9,250 9,250 1,790 1,75 3,153 16,380 7,550 46,09 636 8,42 700 468 8,42 19,891 130,272 19,897 12,070 0,09 1,41	Taos  1, 366 1, 257 62 4, 5 47 1, 246 1, 149 95, 481 2, 025, 561 1, 03 4, 325 1, 344 27, 62 8, 58 43 5, 304 162, 875 44, 621 27, 40 3, 376 1, 246 690 55, 4 38, 874 28, 185 1, 474, 126 19, 845 0, 551 1, 35	Torrance  820 604 207 25. 2 9 601 15, 782 1, 184, 788 7, 686 574, 920 200, 409 34. 86 4. 636 1, 618 7, 80 2. 72  88  108 65, 504 493, 400 177, 359 35. 95 13, 511 7, 62 272, 591 1, 637, 911 18, 757 0, 07 1, 15	Union  932 311 578 62. 0 43 522 148, 589 1, 333, 115 20, 40 7, 373 2, 172 2, 11, 912 651, 541 129, 46 7, 373 13, 015 28  142, 765 1, 708, 612 477, 798 27, 96 31, 793 8. 65  522 35, 862 2, 748, 620 24, 557 0, 99 0, 90	Valencia  1,175 876 38 3,2 262 1,011 253,961 1,641,220 1,175 132,459 42,62 14,126 6,021 14,02 5,97 2,700 2,46  2,700 2,46  22,123 305,375 129,159 42,30 10,280 10,280 11,011 6,28 62,1 97,161 97,161 18,976 0,20 1,20
1 2 3 4 4 5 6 7 8 9 9 10 11 12 13 14 5 16 17 18 19 20 21 2 2 2 2 2 2 2 2 2 2 2 2 2 2 2 2 2	(See definitions in Introduction)  FARM MORTGAGE DEBT, 1930  All farms operated by owners	San Miguel  1, 450 1, 245 110 7, 6 95 1, 260 1, 092 420, 546 2, 411, 677 785, 193, 585 6, 039 2, 390 10, 96 3, 94  87  87  88 44, 516 487, 464 176, 355 36, 18 13, 625 7, 73 1, 260 487, 464 176, 355 36, 18 13, 625 7, 73 2 345, 181 22, 119 2, 060, 844 21, 264 0, 06 1, 03	Santa Fe  650 551 84 12.9 25 586 486 36,850 1,082,661 59,185 470,804 1122,645 28.03 7.243 1,885 1,95 2.07 1 303 10,000 24  58,57,646 430,304 430,304 24,304 57,646 430,304 13,845 128,46 131,304 131,304 131,304 131,304 131,304 131,304 131,304 131,304 131,304 131,304 131,304 131,304 131,304 131,304 131,304 131,304 131,304 131,304 131,304 131,304 131,304 131,304 131,304 131,304 131,304 131,304 131,304 131,304 131,304 131,304 131,304 131,304 131,304 131,304 131,304 131,304 131,304 131,304 131,304 131,304 131,304 131,304 131,304 131,304 131,304 131,304 131,304 131,304 131,304 131,304 131,304 131,304 131,304 131,304 131,304 131,304 131,304 131,304 131,304 131,304 131,304 131,304 131,304 131,304 131,304 131,304 131,304 131,304 131,304 131,304 131,304 131,304 131,304 131,304 131,304 131,304 131,304 131,304 131,304 131,304 131,304 131,304 131,304 131,304 131,304 131,304 131,304 131,304 131,304 131,304 131,304 131,304 131,304 131,304 131,304 131,304 131,304 131,304 131,304 131,304 131,304 131,304 131,304 131,304 131,304 131,304 131,304 131,304 131,304 131,304 131,304 131,304 131,304 131,304 131,304 131,304 131,304 131,304 131,304 131,304 131,304 131,304 131,304 131,304 131,304 131,304 131,304 131,304 131,304 131,304 131,304 131,304 131,304 131,304 131,304 131,304 131,304 131,304 131,304 131,304 131,304 131,304 131,304 131,304 131,304 131,304 131,304 131,304 131,304 131,304 131,304 131,304 131,304 131,304 131,304 131,304 131,304 131,304 131,304 131,304 131,304 131,304 131,304 131,304 131,304 131,304 131,304 131,304 131,304 131,304 131,304 131,304 131,304 131,304 131,304 131,304 131,304 131,304 131,304 131,304 131,304 131,304 131,304 131,304 131,304 131,304 131,304 131,304 131,304 131,304 131,304 131,304 131,304 131,304 131,304 131,304 131,304 131,304 131,304 131,304 131,304 131,304 131,304 131,304 131,304 131,304 131,304 131,304 131,304 131,304 131,304 131,304 131,304 131,304 131,304 131,304 131,304 131,304 131,304 131,304 131,304 131,304 131,304 131,304 131,304 131,304 131,304 131,304 131,304 131,304 131,304 131,304 131,3	Sierra  364 274 44 12.1 46 276 45,459 466,013 28 4,432 148,025 56,630 38.26 5,287 2,023 33.40 12.78 600 1,400 39  23 3,978 111,6775 41,35 3,270 7.08  274 189 69.0 36,544 9,028 525,238 6,517 0.18 1.24	80corro  785 561 18 2.3 206 700 513 137,052 925,650 92,565 9,2500 40,42 2,286 9,250 40,42 2,286 6.39 2.58 8.2 1,790 1,755 46.99 130,272 16,891 857,937 0.09 1.41	Taos  1, 366 1, 257 62 4, 5 47 1, 246 1, 149 9,5, 481 5, 52 2,4, 915 69, 866 31, 08 4, 325 1, 344 27, 62 8, 58 45 45 45 47, 621 27, 40 3, 376 7, 57 1, 248 690 55, 4 38, 874 28, 185 0, 51 1, 35	820 604 207 25. 2 9 601 469 215, 782 1, 184, 788 1, 184, 788 1, 696 574, 920 200, 409 34. 86 4. 636 1, 616 7. 80 2. 72 8 8 108 65, 504 493, 400 177, 359 35. 95 13, 511 7. 62 601 85. 52, 591 1, 637, 911 18, 757 0. 07 1, 637, 911	Union  932 311 578 62. 0 43 522 148, 589 1, 333, 115 29, 40 7, 378 2, 172 11, 912 651, 327 2, 18 29, 46 7, 378 13, 015 28  142, 40 142, 785 1, 708, 612 477, 798 27, 98 31, 793 8. 65  522 354 67. 88 264, 592 35, 862 2, 748, 620 24, 557 0, 09 0	Valencia  1,175 876 878 38 3.2 262 1,011 253,906 1,641,220 22,171 810,776 132,459 42,62 14,126 6,021 14,02 5,97 245 22,121 22,123 305,375 126,159 42,30 7,96  1,011 628 62,1 1,011 628 62,1 1,011 628 62,1 1,011 88,976 0.20 1,20

County Table XII.—COOPERATIVE MARKETING AND FARM EXPENDITURES, 1929; FARM MACHINERY, 1920; TENANTS RELATED TO LANDLORD AND CASH RENT PAID, 1930;

ITEM (See definitions in Introduction)	THE STATE	Berna- lillo	Catron	Chaves	Collax	Curry	De Baca	Dona A
COOPERATIVE MARKETING, 1929								
Cooperative marketing: Value of farm products sold  Value of farm supplies purchased  farms reporting  farms reporting	2, 531, 299 1, 443	13, 509 9	53, 866 17	442, 437 163	34, 440 28	15, 985 11	11, 213 16	767, 4 2
	170, 487 569	2,475	1,080	8, 843 57	2, 407 8	3, 818 10	2,800 17	17, 1
Value of all farm products on farms reporting cooperative salesdollars	5, 122, 781	27, 186	61, 931	1, 024, 435	72, 616	32, 454	43,660	1, 362, 5
FARM EXPENDITURES, 1929 Expenditures for—								
Feed (hay, grain, mill feed, etc., "not raised on this farm") dollars farms reporting	3, 816, 339 12, 476	215, 354 543	63, 173 213	271, 605 604	159, 664 337	86, 831 432	85, 543 231	478,
Fertilizer (including commercial fertilizer, manure, marl, dollars lime, and ground limestone) farms reporting Commercial fertilizer (quantity purchased) tons	98, 520 844	2,402		16, 559	2, 152 11	195 3	2, 574 36	48,
Commercial fertilizer (quantity purchased) tons farms reporting	2, 339 720	40 34		598 135		3	100	
Farm labor, exclusive of housework (cash) farms reporting dollars.  Days of labor employed number.	6, 556, 566 12, 483	165, 820 568	69, 998 143	741, 627 555	335, 753 363	226, 788 687	69, 204 114	1, 400, 1,
Days of labor employednumbernumbernumber	12, 483 3, 253, 949	79, 744	34, 044	357,775	141,646	89, 387	36, 442	756,
Farm implements and machinery (including automobiles, trucks, tractors, etc.)  Electric light and power (paid to a power company)  Company	3, 750, 575 6, 960	68, 403 264	44, 819 83	227, 660 355	101, 498 218	539, 879 551	60, 499 117	282,
Electric light and power (paid to a power company)dollars farms reporting	117, 337 1, 102	16, 783 272	272 6	37, 828 155	978 17	1, 281 24	400	17,
rangan kalangan dan kalangan dan kalangan dan kalangan dan kalangan dan kalangan dan kalangan dan kalangan dan	1,102	212		100	=			
FARM MACHINERY, FACILITIES, AND ROADS, 1980								
Farm machinery: Automobilesnumber	15, 395	458	238	916	574	987 918	247 235	1, 1,
Motor trucks number number	14, 091 5, 328	403 230	227 107	728 215	505 184	470	94	1,
Tractorsnumber	5, 024 2, 497	207 30	104	201 145	177 97	452 619	88 15	''
Electric motors for form work	2, 497 2, 227 580	27 94	2	124 124	79 8	553 8	14 8	
Stationary gas engines farms reporting farms reporting farms reporting farms reporting farms reporting farms reporting farms reporting farms reporting farms reporting farms reporting farms reporting farms reporting farms reporting farms reporting farms reporting farms reporting farms reporting farms reporting farms reporting farms reporting farms reporting farms reporting farms reporting farms reporting farms reporting farms reporting farms reporting farms reporting farms reporting farms reporting farms reporting farms reporting farms reporting farms reporting farms reporting farms reporting farms reporting farms reporting farms reporting farms reporting farms reporting farms reporting farms reporting farms reporting farms reporting farms reporting farms reporting farms reporting farms reporting farms reporting farms reporting farms reporting farms reporting farms reporting farms reporting farms reporting farms reporting farms reporting farms reporting farms reporting farms reporting farms reporting farms reporting farms reporting farms reporting farms reporting farms reporting farms reporting farms reporting farms reporting farms reporting farms reporting farms reporting farms reporting farms reporting farms reporting farms reporting farms reporting farms reporting farms reporting farms reporting farms reporting farms reporting farms reporting farms reporting farms reporting farms reporting farms reporting farms reporting farms reporting farms reporting farms reporting farms reporting farms reporting farms reporting farms reporting farms reporting farms reporting farms reporting farms reporting farms reporting farms reporting farms reporting farms reporting farms reporting farms reporting farms reporting farms reporting farms reporting farms reporting farms reporting farms reporting farms reporting farms reporting farms reporting farms reporting farms reporting farms reporting farms reporting farms reporting farms reporting farms reporting farms reporting farms reporting farms reporting farms reporting farms r	393	69 40	1 38	76 237	6 82	$\frac{6}{21}$	6 26	
	2, 018 1, 567	35	33	179	63	21	17	
Farm facilities: Telephones. Water piped into farmer's dwelling bouse	2, 879 2, 804	200	14	255	135	124	64	
Water piped into farmer's dwelling housearms reporting	1,626	159 124	39 24	279 191	93 41	325 152	41 14	
With or toka;	1, 691 31, 404	313 1, 248	13 438	188 883	49 798	43 1, 263	352	2,
Farms located on— Concrete roadnumber_	357	212		3				
Asphalt roadnumber_  Macadam roadnumber_	10 222	2 13		50	11			
Gravel road number Sand-clay road number	3, 362 254	219 60	40	150	125	85 1	19 1	
Improved dirt road number	6, 147 17, 750	85 595	29 334	340 295	209 423	506 572	82 210	
All farms. number.  Farms located on— Concrete road. number. Asphalt road. number. Macadam road number. Gravel road number. Sand-clay road number. Improved dirt road number. Unimproved dirt road number. All other (including not reported) number.	3, 302	62	35	45	30	99	40	
LAND OWNED AND RENTED BY PART OWNERS, 1930		•				0.00	1 100 154	95
Owned and operated by part ownersacres	15, 520, 008 5, 349, 011	26, 959 2, 373	298, 679 50, 202	1, 376, 053 333, 354	746, 462 287, 049	259, 932 143, 112	1, 130, 154 253, 126	85, 11,
	10, 170, 997	24, 586	248, 477	1,042,699	459, 413	116, 820	877, 028	23,
TENANCY Proportion of tenancy 1980 per cent	00.0	10.4	. 0.0	21.0	30. 5	33.8	23, 0	4
1925_per cent	20. 2 17. 1	12, 4 5, 5	9. 8 6. 3	31. 3 33. 5	30. 0	31.7	19. 2	4
1920_per cent	12, 2	6.5		26.3	19. 2	17.9	7.8	3
TENANTS RELATED TO LANDLORD AND CASH RENT PAID, 1980								1
Tenants related to landlord number	6, 330 964	155 61	43 6	276 20	243 29	\$27 83	81 6	
Proportion of all tenants per cent.  Cash tenants purpler	15, 2 1, 528	39, 4 65	14. O	7. 2 56	11. 9 53	19.4 59	7. 4 32	
All tenants	177    11.6	15 23. I	2 22, 2	2 3. 6	9 17. 0	5 8.5	3. 1	ļ ·
Cash tenants reporting amount of rent number.	1,518	62	9	56	53	59	32	
land in farmsacres_	176 145, 380	1,002	2 230	507	17, 080	2,885	40	
land in farms acres rent per year, total dollars average rent per farm dollars average rent per acre_dollars Not related to landlord average rent per acre_dollars land in farms acres rent per year, total dollars average rent per farm dollars average rent per farm dollars average rent per acre_dollars	44,700 254	4, 625 330	150 75	91 46	3, 477 386	980 196	60 60	10,
Not related to landlord average rent per acre dollars.	0.31 1.145	4. 62	0.65 7	0.18 48	0. 20 35	0.34 41	1.50 22	10
land in farms. acres	1, 291, 809 342, 823	1, 334 9, 810	2,500 1,150	83, 663 16, 612	45, 046 13, 257	26, 876 13, 767	55, 363 5, 314	3, 75,
average rent per farm_dollars_	299 0. 27	209 7. 35	164 0. 46	346 0. 20	379 0, 29	336 0. 51	242 0. 10	19
All other tenants	197	1		6	9	13 368	9 49	1
Other tenants related to landiord number	4, 802 787	90 46	34 4	220 18	20	78	5	
Proportion of all other tenants per cent	16.4	51, 1	11.8	8, 2	10.5	21.2	10. 2	
MOVEMENT OF FARM POPULATION, APRIL 1, 1929, TO MARCH 31, 1930					,			
	4			_نيـ	970	900		
Persons who moved— To farms from cities, villages, or other incorporated places——number—	6, 143	317	221	282	279	200	105	1
To farms from cities, villages, or other incorporated placesnumber	6, 143 1, 663 1, 999	817 92 45	221 50 21	282 68 147	75 63	67 173	43 20	

¹ Sold, traded, or consumed by operator's family.

FACILITIES, ROADS, AND LAND OWNED AND RENTED BY PART OWNERS, 1980; TENANCY, 1930, 1925, AND AND MOVEMENT OF FARM POPULATION, APRIL 1, 1929, TO MARCH 31, 1930

Eddy	Grant	Guada- lupe	Harding	Hidalgo	Lea	Lincoln	Luna	Mc- Kinley	Mora	Otero	Quay	Rio Arriba	Roose- velt	Sando- val	San Juan	
404, 564 131 11, 829 32 666, 048	26, 850 5 3, 850 2 93, 626	29, 294 53 148 5 44, 046	15, 864 16 4, 430 8 34, 574	130, 577 53 3, 462 15 213, 362	2,700	28, 248 17 1, 620 3 55, 203	90, 571 56 41, 228 78 179, 116		7, 077 14 2, 312 2 17, 901	53, 666 58 102, 235	1, 144 3 19, 233	1, 015 3 103 2 2, 023	98, 584 130 5, 681 84 336, 866	2,637 11 174 4 6,741	8, 290 14 740 3 38, 398	1 2 3 4 5
267, 542 621 17, 970 127 671	177, 389 202	56, 321 269 308 8	77, 974 204	48,403 207	170, 399 352 45 2	154, 754 232 15	87, 683 172 806	25, 947 124	60, 639 278 76 7	47, 838 205 1, 688	185, 002 526	75, 201 803 797	166, 996 700 657	51, 170 492 914	76, 812 462 885	67
616, 828 642 278, 861	253, 200 234 113, 314	81, 559 195 49, 338	135, 030 329 61, 081	75, 656 168 39, 472	111, 510 192 51, 957	266, 313 173 106, 993	1 100, 885 137 50, 956	56, 683 62 26, 269	130, 487 397 87, 522	1, 688 17 30 15 68, 378 136 29, 859	179, 957 618 81, 784	797 25 17 20 145, 454 650 86, 617	657 26 24 26 126, 349 643 61, 251	18 21 4 78, 223 528 48, 576	885 38 18 32 113, 149 358 49, 476	10 11 12 13 14
175, 152 324 7, 335 81	123, 691 113 3, 138 15	32, 890 155 433 5	124, 091 178 220 3	50, 597 94 982 26	127, 209 178 239 4	73, 080 95 74 1	51, 419 74 14, 109 30	22, 239 45 200 2	39, 437 155 894 6	53, 732 106 1, 879 28	457, 459 465 1, 393	62, 663 269 626 3	211, 377 457 365 8	57, 521 294 1, 455 44	90, 375 199 3, 365 59	15 16 17 18
914 777 255 234 142 126 35 26 70 58	317 274 196 176 19 14 28 7 135	234 229 63 63 6 6 1 1 1 8	419 386 117 113 125 116 2 2 33 33	229 214 77 72 2 2 6 4 90 74	551 483 95 93 15 15 1 1 44 35	360 323 137 124 16 16 8 6 0 109	195 170 98 91 30 23 76 52 179	106 98 63 56 11 9 3 2 21	275 257 56 56 17 15 1 1 12 9	270 253 90 82 16 15 4 3 57 42	866 811 418 384 336 292 11 2 76 68	409 395 254 248 30 27 2 30 21	1, 193 1, 131 401 380 201 193 8 5 185 163	178 170 100 96 6 8 1 1 31	459 429 164 152 32 30 4 3 41 34	19 20 21 22 23 24 25 26 27 28
225 153 96 116	56 104 73 29	9 10 2 8	59 49 16 12	23 57 30 30	59 105 56 17	75 51 31 26	31 131 85 58	7 13 6 8	37 24 16 13	47 94 30 39	248 155 67 27	30 16 11 33	181 128 50 22	25 18 17 53	190 38 23 94	29 30 31 32
1,054 2 1 9	576 2	596	628	335 1	610	569	235	996	1,318	537	1,176	2, 492	1, 579	1,309 46	1,422	33 34 35 36
278 620 45	20 10 174 290 72	99 439 55	146 424 54	202 34 60 38	103 442 87	79 1 66 314 109	15 16 86 92 26	36 389 563	129 323 777 88	67 2 120 318 30	53 1 384 686 52	269 12 398 1, 594 219	381 1, 107 69	201 12 219 641 190	121 216 522 563	34 35 36 37 38 39 40 41
814, 313 195, 404 618, 909	300, 808 109, 422 191, 386	321, 277 103, 873 217, 404	733, 974 362, 317 371, 657	630, 884 383, 277 247, 607	1, 498, 058 434, 375 1, 063, 683	593, 188 183, 867 409, 321	388, 620 67, 062 321, 558	232, 338 44, 162 188, 176	201, 615 99, 554 102, 061	40, 627 14, 452 26, 175	1, 019, 403 488, 874 530, 529	107, 173 35, 660 71, 513	548, 545 249, 029 299, 516	70, 538 10, 034 60, 504	16, 736 6, 100 10, 636	42 43 44
61. 8 58. 5 37. 3	27. 6 15. 5 22. 6	6. 4 4. 9 4. 5	26. 9 19. 2	9.6 13.3 10.1	19. 0 11. 9 5. 7	21. 4 8. 1 14. 1	17. 0 17. 2 18. 1	1.9 8.3 33.7	12. 3 9. 3 7. 7	19. 0 23. 5 11. 8	28. 7 16. 4 9. 6	4. 1 5. 8 3. 5	40. 4 26. 3 12. 1	4, 0 6, 6 5, 1	15.8 25.2 17.0	45 46 47
661 48 7.4 74 8 10.8 74 42,930 2,498 312 0.06 52 109,262 15,914 306 0.15 14 577 40 6.9	159 24 15.1 37 4 10.8 36 4 1,868 915 229 0.49 25 7,496 6,479 259 0.86 7	38 4 10.5 10 10.0 10.0 10.0 11.8 8 50 6.25 8 4,103 1,108 139 0.27 1 28 3 10.7 10.7 10.7 10.7 10.7 10.7 10.7 10.7 10.7 10.7 10.7 10.7 10.7 10.7 10.7 10.7 10.7 10.7 10.7 10.7 10.7 10.7 10.7 10.7 10.7 10.7 10.7 10.7 10.7 10.7 10.7 10.7 10.7 10.7 10.7 10.7 10.7 10.7 10.7 10.7 10.7 10.7 10.7 10.7 10.7 10.7 10.7 10.7 10.7 10.7 10.7 10.7 10.7 10.7 10.7 10.7 10.7 10.7 10.7 10.7 10.7 10.7 10.7 10.7 10.7 10.7 10.7 10.7 10.7 10.7 10.7 10.7 10.7 10.7 10.7 10.7 10.7 10.7 10.7 10.7 10.7 10.7 10.7 10.7 10.7 10.7 10.7 10.7 10.7 10.7 10.7 10.7 10.7 10.7 10.7 10.7 10.7 10.7 10.7 10.7 10.7 10.7 10.7 10.7 10.7 10.7 10.7 10.7 10.7 10.7 10.7 10.7 10.7 10.7 10.7 10.7 10.7 10.7 10.7 10.7 10.7 10.7 10.7 10.7 10.7 10.7 10.7 10.7 10.7 10.7 10.7 10.7 10.7 10.7 10.7 10.7 10.7 10.7 10.7 10.7 10.7 10.7 10.7 10.7 10.7 10.7 10.7 10.7 10.7 10.7 10.7 10.7 10.7 10.7 10.7 10.7 10.7 10.7 10.7 10.7 10.7 10.7 10.7 10.7 10.7 10.7 10.7 10.7 10.7 10.7 10.7 10.7 10.7 10.7 10.7 10.7 10.7 10.7 10.7 10.7 10.7 10.7 10.7 10.7 10.7 10.7 10.7 10.7 10.7 10.7 10.7 10.7 10.7 10.7 10.7 10.7 10.7 10.7 10.7 10.7 10.7 10.7 10.7 10.7 10.7 10.7 10.7 10.7 10.7 10.7 10.7 10.7 10.7 10.7 10.7 10.7 10.7 10.7 10.7 10.7 10.7 10.7 10.7 10.7 10.7 10.7 10.7 10.7 10.7 10.7 10.7 10.7 10.7 10.7 10.7 10.7 10.7 10.7 10.7 10.7 10.7 10.7 10.7 10.7 10.7 10.7 10.7 10.7 10.7 10.7 10.7 10.7 10.7 10.7 10.7 10.7 10.7 10.7 10.7 10.7 10.7 10.7 10.7 10.7 10.7 10.7 10.7 10.7 10.7 10.7 10.7 10.7 10.7 10.7 10.7 10.7 10.7 10.7 10.7 10.7 10.7 10.7 10.7 10.7 10.7 10.7 10.7 10.7 10.7 10.7 10.7 10.7 10.7 10.7 10.7 10.7 10.7 10.7 10.7 10.7 10.7 10.7 10.7 10.7 10.7 10.7 10.7 10.7 10.7 10.7 10.7 10.7 10.7 10.7 10.7 10.7 10.7 10.7 10.7 10.7 10.7 10.7 10.7 10.7 10.7 10.7	169 383 19.5 23 3 13.0 960 248 83 0.26 20 25,505 2,820 141 0.11	32 10 31.3 11 2 18.2 10.5 1,050 525 9,72 6,7,383 817 136 0.11 3 21 8	116 22 19.0 65 5 7.7 65 10,875 2,760 552 0.25 49 116,650 11,444 234 0.10 11 51 17	122 23 18. 9 44 7 15. 9 43 7 9, 460 1, 547 221 0. 16 26 26, 904 12, 143 467 0. 45 10 78 16 20. 5	40 1 2.5 11 9.1 10 100 100 0.31 9 69,600 7,995 888 0.11	19 26.3 13 2 15.4 13 2 670 48 0.14 11 26,380 2,551 232 0.10	162 44 27. 2 39 4 10. 3 39 44 139 90 23 0. 65 32 44, 120 7, 939 248 0. 18 3 123 40 32. 5	102 22 21.6 37 4 10.8 37 507 82 0.64 30 7,955 4,711 157 0.59 65 18 27.7	337 69 20. 5 107 14 13. 1 107 14 26, 980 4, 596 328 0. 17 81 131, 651 17, 213 213 0. 13 12 230 55 23. 9	102 14.7 31 2 6.5 31 2 620 75 0.24 26 12.371 3,535 136 0.29 3 71 13	638 103 16.1 101 12 7.5 161 112 6,712 2,138 0.32 2,138 0.32 36,176 0.28 0.28 0.28 0.29	62 11 21, 2 27 2 7, 4 2 65 65 230 115 3, 54 18 4, 645 7, 7 7 7 25 9 36, 0	226 30 13.8 110 13 11.8 1100 2.8 2,89 2,89 2,89 17,840 0.92 21 116 17 14.8	48 49 50 51 52 53 54 55 56 60 61 62 63 64 65 66 67 68
160 48 53 21	119 30 17 6	34 17 71 13	124 46 70 22	56 16 34 16	62 21 22 13	81 30 49 16	44 14 33 12	28 7 42 13	70 21 15 6	245 59 138 39	242 91 95 38	83 13 46 23	342 100 153 54	29 14 10 8	735 166 97 31	69 70 71 72

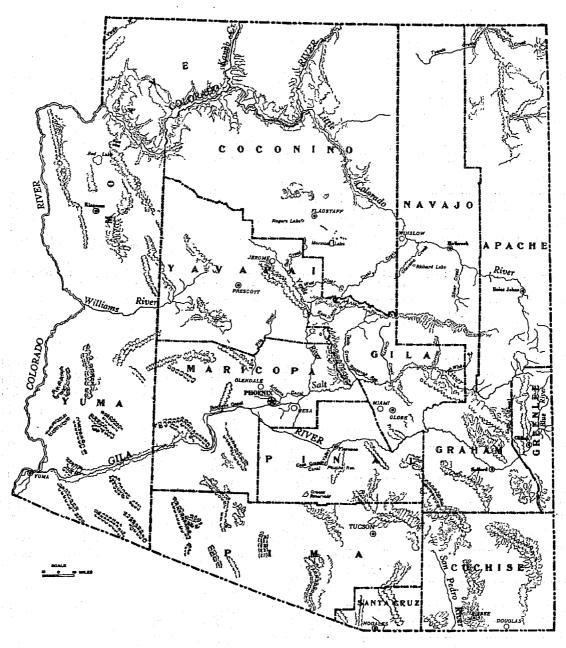
COUNTY TABLE XII.—GOOPERATIVE MARKETING AND FARM EXPENDITURES, 1929; FARM MACHINERY FACILITIES, ROADS, AND LAND OWNED AND RENTED BY PART OWNERS, 1930; TENANCY, 1930, 1925, AND 1920; TENANTS RELATED TO LANDLORD AND CASH RENT PAID, 1930; AND MOVEMENT OF FARM POPULATION, APRIL 1, 1929, TO MARCH 31, 1930—Continued

	(See definitions in Introduction)	San Miguel	Santa Fe	Sierra	Socorro	Taos	Tor- rance	Union	Valencia
	COOPERATIVE MARKETING, 1929								
1	Cooperative marketing: Value of farm products sold	40, 453	20, 687	10, 552		05.000	104 043	00.000	
1 2 3	Value of farm products sold	134 22, 158	20, 65	1, 321		25, 099 37 958	164, 641 118	28, 825 21	5, 795 12
4 5	farms reporting.  Value of all farm products on farms reporting cooperative sales	80 115, 264	1	7		16	22, 926 41	4,749	1,510
·	FARM EXPENDITURES, 1929	110, 204	43, 118	57, 162		59, 841	327, 755	63, 968	21, 449
6 7	Expenditures for— Feed (hay, grain, mil) feed, etc., "not raised on this farm")dollars	114, 624 494	54, 295 252	30, 761 154	45, 156 187	30, 619 363	137, 799 636	242, 924	60, 450
8 9	Fertilizer (including commercial fertilizer, manure, marl, lime, and ground limestone)	309 11	343 16	77	35 3	857 18		585	294 251 12
10 11 12 13 14	Commercial fertilizer (quantity purchased). farms reporting . farms reporting . farms reporting .		9	3		10			
12 13	Farm labor, exclusive of housework (cash)	165, 857 572	64, 389 254	76, 504 131	109, 585 260	69, 615 471	176, 970 552	257, 259	87,366
14 15	Days of labor employed numbernumbernumber	95, 051	30, 844	38, 811	70, 398	41,349	90, 876	740 123,857	368 43,600
16	trucks, tractors, etc.)dollars	72, 088 186	42, 988 115	36, 027	11, 521	31, 238	190, 520	248, 500	39, 018
17 18	Electric light and power (paid to a power company)	1, 496 17	960 3	84 40 1	38 78 2	162 813 12	377 234 7	513 797 9	171 1,324 19
	FARM MACHINERY, FACILITIES, AND ROADS, 1930								
19	Farm machinery: Automobilesnumber	473	194	225	281	249	593	1, 201	336
20 21 22 23 24	Motor trucks farms reporting farms reporting farms reporting farms reporting farms reporting farms reporting farms reporting farms reporting farms reporting farms reporting farms reporting farms reporting farms reporting farms reporting farms reporting farms reporting farms reporting farms reporting farms reporting farms reporting farms reporting farms reporting farms reporting farms reporting farms reporting farms reporting farms reporting farms reporting farms reporting farms reporting farms reporting farms reporting farms reporting farms reporting farms reporting farms reporting farms reporting farms reporting farms reporting farms reporting farms reporting farms reporting farms reporting farms reporting farms reporting farms reporting farms reporting farms reporting farms reporting farms reporting farms reporting farms reporting farms reporting farms reporting farms reporting farms reporting farms reporting farms reporting farms reporting farms reporting farms reporting farms reporting farms reporting farms reporting farms reporting farms reporting farms reporting farms reporting farms reporting farms reporting farms reporting farms reporting farms reporting farms reporting farms reporting farms reporting farms reporting farms reporting farms reporting farms reporting farms reporting farms reporting farms reporting farms reporting farms reporting farms reporting farms reporting farms reporting farms reporting farms reporting farms reporting farms reporting farms reporting farms reporting farms reporting farms reporting farms reporting farms reporting farms reporting farms reporting farms reporting farms reporting farms reporting farms reporting farms reporting farms reporting farms reporting farms reporting farms reporting farms reporting farms reporting farms reporting farms reporting farms reporting farms reporting farms reporting farms reporting farms reporting farms reporting farms reporting farms reporting farms reporting farms reporting farms reporting farms reporting farms reporting farms reporting f	444 119	173 107	225 213 77	271 73	239 87	540 216	1, 129 254	828 151
22 23	Tractorsfarms reportingnumber	110 40	101 7	77 75 3	69	87 16	208 121	248 211	143
24 25	Floatria motors for form more	38	7 8	ă	5	16	117	194 11	17 17 5 3 16 10
25 26 27	Stationary gas engines	3 40	5 27	73	1 59	. Î	23	9 71	3
28	Farm facilities:	33	20	42	43	9	20	66	10
<b>2</b> 9 <b>3</b> 0	Telephones: farms reporting.  Water piped into farmer's dwelling house farms reporting.  Water piped into bathroom farms reporting.  Farmer's dwelling house lighted by electricity farms reporting.	57 62	30 36	18 39	16 37	22 8	64 50	311	20 28 10
31 32	Water piped into bathroom farms reporting Farmer's dwelling house lighted by electricity farms reporting	45 37	29 21	26 6	30	. 5	15	163 58	10
33	All forms	1,670	687	449	20	18	14	25	42
34	Farms located on—  Concrete road	1,070	. 007	449	849	1, 423	1,055	1, 454	1, 274
	Asphalt roadnumber_	6		,					
37	Gravel roadnumbernumber	72 37	48	51	187	28	37	50	31 146
35 36 37 38 39	Improved dirt roadnumber_	256	119 138	53	78	313	24 134	407	8 238 717
41	Gravel road	1, 201 95	334 48	324 21	486 98	919 163	848 12	895 102	717 133
	LAND OWNED AND RENTED BY PART OWNERS, 1930								-
42 43	All land in farms operated by part owners acres_ Owned and operated by part owners acres_ Rented and operated by part owners acres_	570, 838 260, 659	247, 371 93, 761	394, 049 143, 755	604, 707 181, 670	33, 771 9, 112	806, 835 156, 845	1, 169, 240 580, 644	301, 062 54, 023
44	Rented and operated by part ownersacres	310, 179	153, 610	250, 294	423, 037	24, 659	649, 990	588, 596	247, 039
45	Proportion of tenancy 1930 per cent. 1925 per cent.	11.8	5.1	17.8	6. 5	3.9	22. 2	35, 2	7. 5
46 47	1925per cent 1920per cent	6.7	6. 1 4. 7	18. 4 7. 6	8. 8 13. 7	7. 1 3. 9	17. 2 12. 5	25. 9 13. 0	7. 6 6. 8
٠,	TENANTS RELATED TO LANDLORD AND CASH RENT PAID, 1980				10.7			10.0	
48 49	All tenants	197	35	80	55	55	234	512	96
50	Proportion of all tenants per cent	36 18. 3	17. 1	17 21. 3	14 25. 5	32. 7	37 15. 8	83 16. 2	16 16. 7
51 52	Cash tenants partended to landlord number.  Cash tenants related to landlord number.  Proportion of all eash tenants per cent.  Cash tenants reporting amount of rent number.	64 11	10 3	16 3	11	21	22 3	150 16	32 4
53 54	Cash tenants reporting amount of rent number	17. 2 64	30.0	18. 8 15	9. 1 11	28. 6 21	13. 6 22	10. 7 150	12. 5 32
55 56	land in farmsacres	1,896	3 179	202 l	1 640	1,491	1, 120	10, 570	3, 597
67 68	average rent per farm_dollars_	537 49	630 210	200 67	19 19	212 35	458 153	2, 016 126	498 125
60	Not related to landlordnumber	0. 28 35	3. 52 5	0.99	0. 03	0. 14 12	0, 41 19	0. 19 123	0.14 20 24,275
61 1	Not related to landlord average rent per acredollars number land in farmsacres rent per year, totaldollars average zent per core_dellars	148, 726 14, 640	7, 700 735	1, 450 8, 843	8, 190 1, 894	2, 407 1, 203	26, 761 3, 775	116, 815 25, 897	24, 275 4, 719
62	average rent per farm_dollars_	418 0. 10	147 0.10	384 2.65	210 0, 23	100 0.50	199 0. 14	211 0, 22	182 0. 19
62 63 64	average rent per acre dollars		- ", ""	2	1	. 3 .		11	2
62 63 64 65 60	Relationship not reported average rent per acre_dollarsnumber_All other tenants	18	25	6A	44	24	919 (		RA.
68 59 60 61 62 63 64 65 60 67 68	Relationship not reported average rent per acre_dollars_nall other tenantsnumber_Other tenants related to landlordnumber_	133 25	25 3 12 0	64 14 21 9	44 13 29 5	34 12 35 3	212 34 16 0	362 67	64 12 18.8
68	Relationship not reported average rent per acre_dollars_ All other tenants	133	25 3 12, 0			34 12 35.3		362	
68	Relationship not reported	133 25 18. 8	12, 0	21.9	29.5	35. 3	34 16. 0	362 67 18. 5	12 18, 8
68	Relationship not reported average rent per acre_dollars All other tenants	133 25	3	14	13	12	34	362 67	12

¹ Sold, traded, or consumed by operator's family.

ARIZONA

Counties, Principal Cities, Rivers, and Mountains



#### AGRICULTURE—ARIZONA

STATE TABLE 1.—FARMS AND FARM PROPERTY: 1930, 1925, 1920, 1910, AND 1900

[Figures not exactly comparable because of different dates of enumeration]

(See definitions in Introduction)	1980	1925	1920	1910	1900
	(April 1)	(January 1)	(January 1)	(April 15)	(June 1)
Farms, totalnumber_	14, 173	10, 802	9, 975	9, 227	5, 809
Operated by— Owners	11, 294	8, 179	7, 869	8, 203	4, 985
	9, 727	6, 908	6, 970	7, 759	4, 794
	1, 567	1, 271	899	444	191
	548	296	305	163	335
Tenantsnumber_ Cash tenantsnumber_ Other tenantsnumber_	2, 331	2, 327	1, 801	861	489
	1, 115	805	1 853	1 466	1 300
	1, 216	1, 522	948	395	189
Approximate land area of Stateacres	72, 838, 400	72, 838, 400	72, 838, 400	² 72, 838, 400	72, 857, 600
Land in farms, totalacres	10, 526, 627	11, 065, 291	5, 802, 126	1, 246, 613	1, 935, 327
In farms operated by—       acres.         Owners.       acres.         Full owners.       acres.         Part owners.       acres.         Managers.       acres.	6, 049, 172 1, 485, 016 4, 564, 156 3, 468, 312	7, 580, 288 1, 986, 062 5, 594, 226 2, 515, 273	3, 819, 651 1, 582, 183 2, 237, 468 1, 390, 949	874, 914 (3) (3) (8) 264, 798	523, 117 420, 020 103, 097 1, 354, 854
Tenants	1, 009, 143	969, 730	591, 526	106, 901	57, 356
	628, 127	714, 882	1 418, 594	(³)	1 33, 692
	381, 016	254, 848	172, 932	(³)	23, 664
Value of specified farm property:  Land and buildings	184, 230, 656	144, 014, 017	172, 325, 321	47, 285, 310	13, 682, 960
	160, 853, 773	126, 788, 335	156, 562, 606	42, 349, 737	11, 416, 460
	23, 376, 883	17, 225, 682	15, 762, 715	4, 935, 573	2, 266, 500
	10, 413, 814	6, 928, 123	8, 820, 667	1, 787, 790	765, 200
Specified kinds of livestock:         number           Horses         number           Mules         number           Cattle         number           Milk cows         number           Swine         number           Chickens '         number	79, 699 11, 310 695, 118 32, 978 23, 782 576, 243	111, 601 12, 134 1, 088, 727 32, 337 19, 284 635, 877	136, 167 11, 992 821, 918 31, 619 49, 599 495, 065	99, 578 3, 963 824, 929 23, 170 17, 208 252, 657	125, 06 4, 073 742, 637 17, 965 18, 105

¹ Includes renters paying a fixed quantity of products ("standing renters" prior to 1925).
2 Decrease due to the building of the Roosevelt and Laguna Reservoirs.
3 Figures not available.

STATE TABLE 2.—SPECIFIED CROPS AND VEGETABLES HARVESTED FOR SALE; AND CHICKEN EGGS AND CHICKENS: 1929, 1924, 1919, 1909, AND 1899

(See definitions in Introduc	tion)	1929	1924	1919	1909	1899
Specified crops: Corn harvested for grain	acres_	17, 506	16, 943	22, 150	15, 605	11, 654
Wheat threshed	headala	1 040 004	225, 691 32, 162	446, 208 37, 131	298, 664 20, 028	204, 748 24, 377
Oats threshed for grain	hushels	348,745	489, 900 4, 850	835, 374 11, 862	362, 875 5, 867	440, 252 1, 641
Barley threshed		79, 755	108,070 16,899	377, 785 21, 748	189, 312 32, 897	43, 246 16, 270
Dariey threshed	bushels		448, 665	656, 835	1, 008, 442	458, 776
Hay	acres	121, 442	149, 432	152, 600	97, 244	89, 544
Cotton, lint	tonsacres	211, 178	386, 984 177, 013	393, 156 106, 283	235, 991 19	169 <b>, 488</b> <b>20</b>
			109, 519 2, 061	59, 351 2, 505	11 1, 151	15 626
Potatoes (Irish or white) Sweetpotatoes and yams	bushels	158, 642 549	89, 312 234	174, 301 317	97, 141 200	33, 927 51
	bushels		22, 122	34, 474	21, 206	4, 290
Specified vegetables harvested for sale: Asparagus	acres	351	₍₂₎	22	17 1,655	
Beans (snap or string) 3	vaile of cropdollars	39, 370 277	(2) (3) (2) (2)	5, 630 72	67	1
Cabbages	value of cropdollars	21, 481 322	1 274 1	12, 340 163	3, 450 147	⁽²⁾ 76
Cantaloupes and muskmelons	traling of supp. dollars	48, 403 9, 736	(²) 2, 725	31, 128 3, 300	18, 365 452	⁽²⁾
Carrots	value of cropdollars	1, 047, 956	(2) (2) (2)	465, 739 10	27, 560 3	(2)
	volue of oron dollars	155 40, <u>495</u>	(3)	1, 191 191	485 106	(²) 68
Corn, sweet	value of cropdollars	728 44, 208	(2) 607	15, 569	7,472	( ³ )
Cucumbers	acres	110	(2) (2)	60	9	16
Lettuce	value of cropdollars	26, 080 23, 979	(²) 5, 978	83,775 284	2, 250 8	(3)
		2, 658, 191 179	(²) 326	72, 405 71	791 87	(³) 47
* **	value of crop dollars	26, 952		19, 130	11, 480	11, 717
Spinach	volue of aron dollars	148 19, 511	(2) (2) (2)	2, 860		
Tomatoes	value of cropdollars	437 82, 757	(2)	113 27, 483	46 9, 239	(2) 44
Watermelons	value of cropdollars	1,466 121,961	(2) 1, 904	1, 078 109, 745	735 52, 502	(2) 720
Chicken eggs and chickens:	· ·	·	3, 740, 638	2, 524, 832	1, 731, 872	6 819, <b>507</b>
Eggs produced 5 Eggs sold	dozens	5, 081, 086 3, 804, 565	(2)	1, 320, 387	é 820, 377	(2) (2) (3) (4)
Chickens raised ⁵ Chickens sold		997, 006 438, 356	755, 853 (2)	569, 325 147, 519	374, 241 7 134, 098	8

The data for 1909 are not comparable with other years; they include figures only for farms reporting 1 acre or more of vegetables raised for sale or for home use.
 Not reported.
 Including green Lima beans prior to 1929.

Over 3 months old, 1930, 1910, and 1900. Includes guinea fowls.

⁴ Muskinelons.
4 Including estimates for incomplete reports.
6 Poultry eggs.
7 Poultry of all kinds.

STATE TABLE 3.—TENANCY, VALUE OF FARM PROPERTY, FARM MORTGAGE DEBT, AND SPECIFIED KINDS OF LIVESTOCK: 1930, 1925, 1920, 1910, AND 1900

(See definitions in Introduction)	1930 (April 1)	1925 (January I)	1920 (January 1)	1910 (April 15)	1900 (June 1)
Tenancy: All farms	14, 173 16, 4 243, 457, 579 184, 230, 656	10, 802 21, 5 194, 048, 696 144, 014, 017	9, 975 18. 1 233, 592, 989 172, 325, 321	9, 227 9, 3 75, 123, 970 47, 285, 310	5, 806 8, 4 29, 993, 847 13, 682, 960
Implements and machinery dollars.  Domestic animals, chickens, and bees 1. dollars.  Farm mortgage debt:  All farms operated by owners number.  Free from mortgage debt number.	10, 413, 814 48, 813, 109 11, 294	6, 928, 123 43, 106, 556 8, 179	8, 820. 667 52, 447, 001 7, 869	1, 787, 790 26, 050, 870 8, 203	765, 200 15, 545, 687
Mortgagedmumber	4,822 3,606 31,9 2,866	(3) 3, 276 40, 1	3, 708 3, 380 43. 0 781	7, 038 1, 043 12, 7 122	5, 92- 380 5. 9 148
Farms operated by full owners	9, 727 2, 775 326, 259 37, 253, 823 11, 618, 069 31, 19	6, 908 2, 628 408, 775 36, 330, 205 13, 321, 429 36, 67	6, 970 2, 876 (3) 50, 452, 989 15, 648, 280 31, 02	7, 759 813 (3) 8, 695, 498 2, 253, 252 25, 91	(b) (c) (c) (c) (c)
Value of land and buildingsdollarsdollarsdollarsdollarsdollarsdollarsdollarsdollarsdollarsdollarsdollarsdollarsdollarsdollarsdollarsdollarsdollarsdollarsdollarsdollarsdollarsdollarsdollarsdollarsdollarsdollarsdollarsdollarsdollarsdollarsdollarsdollarsdollarsdollarsdollarsdollarsdollarsdollarsdollarsdollarsdollarsdollarsdollarsdollarsdollarsdollarsdollarsdollarsdollarsdollarsdollarsdollarsdollarsdollarsdollarsdollarsdollarsdollarsdollarsdollarsdollarsdollarsdollarsdollarsdollarsdollarsdollarsdollarsdollarsdollarsdollarsdollarsdollarsdollarsdollarsdollarsdollarsdollarsdollarsdollarsdollarsdollarsdollarsdollarsdollarsdollarsdollarsdollarsdollarsdollarsdollarsdollarsdollarsdollarsdollarsdollarsdollarsdollarsdollarsdollarsdollarsdollarsdollarsdollarsdollarsdollarsdollarsdollarsdollarsdollarsdollarsdollarsdollarsdollarsdollarsdollarsdollarsdollarsdollarsdollarsdollarsdollarsdollarsdollarsdollarsdollarsdollarsdollarsdollarsdollarsdollarsdollarsdollarsdollarsdollarsdollarsdollarsdollarsdollarsdollarsdollarsdollarsdollarsdollarsdollarsdollarsdollarsdollarsdollarsdollarsdollarsdollarsdollarsdollarsdollarsdollarsdollarsdollarsdollarsdollarsdollarsdollarsdollarsdollarsdollarsdollarsdollarsdollarsdollarsdollarsdollarsdollarsdollarsdollarsdollarsdollarsdollarsdollarsdollarsdollarsdollarsdollarsdollarsdollarsdollarsdollarsdollarsdollarsdollarsdollarsdollarsdollarsdollarsdollarsdollarsdollarsdollarsdollarsdollarsdollarsdollarsdo	13, 425 4, 187	13, <b>82</b> 4 5, <b>0</b> 69	17, 543 5, 441	10, 696 2, 772	(1)
Sheep and lambs	1, 339, 905 290, 948 3, 407 38, 417	1, 163, 905 281, 564 (²) (²)	881, 914 161, 124 5, 240 28, 174	1, 226, 733 240, 617 7, 104 23, 770	924, 76. 98, 40; 4, 62 18, 99

^{1 &}quot;All livestock," prior to 1930.

STATE TABLE 4.—COOPERATIVE MARKETING; AND SPECIFIED FARM EXPENDITURES, CROPS, AND LIVE-STOCK PRODUCTS: 1929, 1924, 1919, 1909, AND 1899

		<del></del>	1	<del></del>	1
(See definitions in Introduction)	1929	1924	1919	1909	1899
ooperative marketing: Value of farm products sold	2, 952, 999 94, 937	1, 514, 115 64, 883	394, 508 41, 170	6	(3)
Feed (hay, grain, mill feed, etc., "not raised on this farm")dollars	3, 471, 950	2, 412, 776	2, 059, 855	541, 371	(1)
ground limestone)dollarsdollarsdollars	176, 021 1 <b>0,</b> 388, 821	45, 706 7, 286, 868	40, 892 7, 663, 620	6, 080 2, 061, 462	2, 9 2 1, 152, 6
eeified crops: Sorghums harvested for grain Apples Apples trees of bearing agenumber. bushels harvested.  Apricots trees of bearing agenumber. bushels harvested.  Figs trees of bearing agenumber. bushels harvested. Figs trees of bearing agenumber. bushels harvested. Figs trees not of bearing agenumber. trees of bearing agenumber. bushels harvested. Figs trees not of bearing agenumber. bushels harvested. Figs trees not of bearing agenumber. bushels harvested. Figs trees not of bearing agenumber. bushels harvested. Figs trees of bearing agenumber. bushels harvested. Figs trees of bearing agenumber. bushels harvested. Figs trees of bearing agenumber. bushels harvested.	8, 401 215, 367 19, 157 53, 257 84, 109 5, 373 15, 939 17, 192 237, 033 8, 805 53, 038 67, 850 5, 938 47, 785 14, 758 28, 076 19, 499	8, 365 105, 904 26, 401 71, 760 62, 817 (1) (1) (2) (3) (4) (5) (7) (7) (8) (1) (1) (1) (1) (1) (1) (1) (2) (1) (1) (3) (4) (4) (5) (7) (7) (8) (8)	\$34, 214 \$899, 600 \$5, 977 70, 273 120, 765 4, 072 39, 464 60, 463 1, 720 26, 685 138, 361 7, 716 112, 359 18, 201 { 6, 795 16, 713 23, 786	3869 3 19, 504 583, 884 62, 027 72, 814 6, 992 6, 665 6, 849 2, 088 3, 848 127, 081 4 32, 562 4 51, 415 4 50, 102 12, 852 16, 351 13, 289 7, 898 12, 196 8, 420	(1) 45, 9 13, 4 47, ( 47, ( 48, ( 47, ( 48, ( 48, ( 48, ( 48, ( 48, ( 48, ( 48, ( 48, ( 48, ( 48, ( 48, ( 48, ( 48, ( 48, ( 48, ( 48, ( 48, ( 48, ( 48, ( 48, ( 48, ( 48, ( 48, ( 48, ( 48, ( 48, ( 48, ( 48, ( 48, ( 48, ( 48, ( 48, ( 48, ( 48, ( 48, ( 48, ( 48, ( 48, ( 48, ( 48, ( 48, ( 48, ( 48, ( 48, ( 48, ( 48, ( 48, ( 48, ( 48, ( 48, ( 48, ( 48, ( 48, ( 48, ( 48, ( 48, ( 48, ( 48, ( 48, ( 48, ( 48, ( 48, ( 48, ( 48, ( 48, ( 48, ( 48, ( 48, ( 48, ( 48, ( 48, ( 48, ( 48, ( 48, ( 48, ( 48, ( 48, ( 48, ( 48, ( 48, ( 48, ( 48, ( 48, ( 48, ( 48, ( 48, ( 48, ( 48, ( 48, ( 48, ( 48, ( 48, ( 48, ( 48, ( 48, ( 48, ( 48, ( 48, ( 48, ( 48, ( 48, ( 48, ( 48, ( 48, ( 48, ( 48, ( 48, ( 48, ( 48, ( 48, ( 48, ( 48, ( 48, ( 48, ( 48, ( 48, ( 48, ( 48, ( 48, ( 48, ( 48, ( 48, ( 48, ( 48, ( 48, ( 48, ( 48, ( 48, ( 48, ( 48, ( 48, ( 48, ( 48, ( 48, ( 48, ( 48, ( 48, ( 48, ( 48, ( 48, ( 48, ( 48, ( 48, ( 48, ( 48, ( 48, ( 48, ( 48, ( 48, ( 48, ( 48, ( 48, ( 48, ( 48, ( 48, ( 48, ( 48, ( 48, ( 48, ( 48, ( 48, ( 48, ( 48, ( 48, ( 48, ( 48, ( 48, ( 48, ( 48, ( 48, ( 48, ( 48, ( 48, ( 48, ( 48, ( 48, ( 48, ( 48, ( 48, ( 48, ( 48, ( 48, ( 48, ( 48, ( 48, ( 48, ( 48, ( 48, ( 48, ( 48, ( 48, ( 48, ( 48, ( 48, ( 48, ( 48, ( 48, ( 48, ( 48, ( 48, ( 48, ( 48, ( 48, ( 48, ( 48, ( 48, ( 48, ( 48, ( 48, ( 48, ( 48, ( 48, ( 48, ( 48, ( 48, ( 48, ( 48, ( 48, ( 48, ( 48, ( 48, ( 48, ( 48, ( 48, ( 48, ( 48, ( 48, ( 48, ( 48, ( 48, ( 48, ( 48, ( 48, ( 48, ( 48, ( 48, ( 48, ( 48, ( 48, ( 48, ( 48, ( 48, ( 48, ( 48, ( 48, ( 48, ( 48, ( 48, ( 48, ( 48, ( 48, ( 48, ( 48, ( 48, ( 48, ( 48, ( 48, ( 48, ( 48, ( 48, ( 48, ( 48, ( 48, ( 48, ( 48, ( 48, ( 48, ( 48, ( 48, ( 48, ( 48, ( 48, ( 48, ( 48, ( 48, ( 48, ( 48, ( 48, ( 48, ( 48, ( 48, ( 48, ( 48, ( 48, ( 48, ( 48, ( 48, ( 48, ( 48, ( 48, ( 48, ( 48, ( 48, ( 48, ( 48, ( 48, ( 48, ( 48, ( 48, ( 48, ( 48, ( 48, ( 48, ( 48, ( 48, ( 48, ( 48, ( 48, ( 48, ( 48, ( 48, ( 48, ( 48, ( 48, ( 48, ( 48, ( 48, ( 48, ( 48, ( 48, ( 48, ( 48, ( 48, ( 48, ( 48, ( 48, ( 48, ( 48, ( 48, ( 48, ( 48, ( 48, ( 48, ( 48, ( 48
Grapesvines not of bearing age_number vines of bearing age_number pounds harvested	60, 270 370, 593 3, 913, 284	868, 422	{ 34,905 83,018 669,673	84, 510 131, 579 837, 842	(1) 325, 1 1, 697, 2
Grapefruit	495, 254 177, 068 364, 182 358, 914 96, 564 137, 371 120 143, 496	14, 588 38, 988 (1) 54, 185 77, 246 (1) 38	12, 768 18, 819 28, 999 13, 362 46, 952 80, 637 20 17, 058	2, 187 818 820 56, 982 83, 373 32, 247 58 95, 247	(1) 2,7 (1) 48,5 11,1 109,5
Milk produced \$ gallons. Whole milk sold	21, 004, 609 11, 984, 183 510, 768 139, 570 1, 306, 077 32, 758	18, 415, 561 6, 834, 784 760, 803 (1) 1, 728, 488 109, 818	14, 370, 833 6, 707, 170 593, 446 193, 597 762, 509 92, 089	11, 227, 318 3, 347, 723 325, 980 120, 951 665, 850 37, 744	3, 056, 1, 022, 379, 3 208, 5 (1) 5, 6
Sheep and lambs shorn 5	968, 720 5, 451, 415	880, 132 5, 906, 773	698, 978 3, 130, 795	⁶ 918, 690 5, 503, 800	6 791,5 3,352,5
Angora goats and kids clippednumber Mohair and kid hair clipped (unwashed)pounds Honey producedpounds	187, 597 744, 586 1, 613, 482	133, 974 491, 899 (1)	94, 558 357, 826 926, 621	4 103, 226 246, 032 1, 025, 282	4 13, 8 27, 0 930, 4

² Farm homes occupied by their owners.

² Not reported.

Not reported.
 Includes value of board.
 Includes grain and seed, which were reported separately.

⁴ Schedule called for "Peaches and nectarines." 5 Including estimates for incomplete reports. 6 Fleeces.

## AGRICULTURE—ARIZONA

COUNTY TABLE I.—FARMS AND FARM ACREAGE, 1930, 1925, AND 1920, AND CROP LAND HARVESTED, 1929 AND 1924, BY COLOR AND BY TENURE OF FARM OPERATOR

(See definitions in Introduct	tion)	THE STATE	Apache	Cochise	Coconino	Gila	Graham	Greenlee
FARMS AND FARM OPERA	TORS							
Farms	1930number 1925number 1920number	14, 173 10, 802 9, 975	1, 444 595 337	927 959 1, 251	789 587 362	306 346 289	749 887 870	
Farm operators, by color: White 1		10, 220	422	920	360	288	744	
Colored 1	1920number 1930number 1920number	9,329 3,953 646	310 1,022 27	1, 248 7 3	361 429 1	249 18 40	866 5 4	
FARM ACREAGE AND LAND	AREA							
Approximate land area Proportion in farms	1	72, 838, 400 14. 5	7, 282, 560 14, 1	3, 948, 800 48. 6	11, 918, 720 9. 2	3, 007, 360 4. 0	2, 963, 200 15. 8	1, 201,
All land in farms	1925acres	10, 526, 627 11, 065, 291 5, 802, 126 10, 407, 539	1, 026, 912 1, 272, 240 717, 898	1, 918, 156 1, 776, 801	1, 099, 199 1, 219, 067	120, 142 91, 428	468, 607 244, 560	55, 23,
Of white operators 1	1920acres	5, 802, 126 10, 407, 539 5, 741, 704	717, 898 997, 306 715, 495	998, 242 1, 917, 383 997, 602	164, 669 1, 096, 930 164, 509	35, 752 118, 914 34, 655	165, 691 468, 007 165, 526	24, 55, 24,
Of colored operators 1	1930acres 1920acres	119,088 60,422	29, 606 2, 403	773 640	2, 269 160	1, 228 1, 097	600 165	
Average size of farm	1930acres	742, 7 1, 024, 4	711. 2 2, 138. 2	2,069.2 1,852.8	1, 393. 2 2, 076. 8	392. 6 264. 2	625. 6 275. 7	21 10
Farm land, according to use: Crop land, total	1920acres	581.7 648,692	2, 130. 3   22, 523	798. 0	454.9	123.7	190.4	(
Crop land harvested	1924 acres 1929 acres	578, 246 478, 411	25, 381 15, 472	20, 098 23, 790 11, 056	18, 197 31, 095 11, 091	7, 033 11, 095 4, 880	35, 217 35, 103 25, 259	5, 5, 4,
Crop failure	1924acres	456, 948 35, 270	14, 868 1, 194	10, 455 2, 252	18, 980 2, 236	4, 880 7, 182 107	25, 259 27, 022 3, 483	4,
Crop failure	1924acres 1929acres 1924acres	29, 320 135, 011 91, 978	1, 278 5, 857 9, 235	5, 053 6, 790 8, 282	4, 549 4, 870 7, 568	2, 119 1, 986 1, 794	3,001 6,475 5,080	
Pasture land, total	1929 acres	9, 681, 532 10, 124, 392	998, 345 1, 187, 717	1, 871, 140	· 1	111, 624 79, 091	420, 032	43,
Plowable pasture	1924 acres	102, 123 143, 440	6, 337 1, 510	1,704,858 17,487 9,870	1, 072, 993 1, 182, 115 5, 270 7, 062	1,707 1,107	192, 544 5, 398 3, 616	13, 1,
woodland pasture	1929acres	596, 705   389, 389	13, 073 27, 621	29, 936 15, 549	47,011 24,996	7, 357 1, 211	44, 540	5,
Other pasture	1924acres	8, 982, 704 9, 591, 563	978, 935 1, 158, 586	1, 823, 717 1, 679, 439	1, 020, 712 1, 150, 057	102, 560 76, 773	23, 045 370, 094 165, 883	36, 12,
Woodland not pastured	1929acres 1924acres	20, 287 24, 366	573 472	2, 427 8, 846	1,349 861	153 278	75 734	
An other land in larms	1924acres	176, 116 338, 287	5, 471 58, 670	24, 491 39, 307	6, 660 4, 996	1, 332 964	13, 283 16, 179	5, 4,
FARMS AND FARM ACREAGE, E Farm operators, by tenure:								
Farm operators, by tenure: Full owners	1925number	9,727 6,908	1,259 400	517 609	640 491	245 290	426 594	
Part owners	1920number 1930number 1925number	6, 970 1, 567 1, 271	253 121 115	932 243 231	271 58 45	244 3 10	635 96 95	
Managers	1920number	899 548	57	204 18	42 27	10 4 13	99	
	1925number	296 305	11 4	6 19	9	8 20	8 8	
Tenants	1930number	2, 331 2, 327	58	149 113	64 42	45 38	215 190	
Cash tenants	1920niimber	1, 801 1, 115	69 23 16	96 99	35	21 32	128 45	
Other tenants	1925number 1920number	805 853	17 8	58 59	23 10 20	19 11	34 27	
Other tenants	1925number 1920number	1, 216 1, 522 948	42 52 15	50 55 37	41 32 15	13 19 10	170 156 101	
All land in farms, by tenure: Full owners	1930scres	1, 485, 016 1, 686, 062	134, 172 77, 036		84, 904	29, 152	125, 264	23, 19,
Part owners	1925acres		77, 036 265, 204	266, 733 222, 663 335, 742	381,570 127,094	33, 928 28, 080	61,638 77,598	16.
	1925acres	5, 594, 226 2 237 468	265, 204 693, 778 953, 761 404, 611	1, 340, 785   1, 413, 709   481, 547	25, 683 826, 856 14, 046	439 49, 462 529	257, 506 150, 799 66, 830	23, 1, 1,
Managers	1930 acres 1925 acres	1, 582, 183 4, 564, 156 5, 594, 226 2, 237, 468 3, 468, 312 2, 515, 273 1, 390, 949	1, 743 137, 230	215, 005 47, 036	875, 643 4, 595	85, 771 3, 593	51, 297 3, 615	
Tenants	1920acres		10, 581	126, 637	17,826	4, 452	1, 596	1,
	1925acres	1, 009, 143 969, 730 591, 526	197, 219 104, 213 37, 502	95, 633 93, 393 54, 316	112, 969 6, 046 5, 703	4, 780 4, 445 2, 691	34, 540 28, 508 19, 667	8, 3, <u>4</u> ,
Cash tenants	1930acres	628, 127. 714, 882	65, 935 48, 789	58, 926 75, 256 43, 586	104, 531 1, 182 2, 875	2, 996 1, 963	14, 277 12, 072	3, 1.
Other tenants	1920 acres 1930 acres 1925 acres	418, 594 381, 016	34, 960   131, 284	36, 707	8, 438	1, 288 1, 784 2, 482	10, 899 20, 263	1, 4, 1,
Crop land harvested, by tenure: Full owners	1000 0000	254, 848 172, 932	55, 424 2, 542	18, 137 10, 730	4, 864 2, 828	1,403	16, 436 8, 768	1, 2,
Full owners		170, 143 179, 451	9, 879 5, 061	4, 653 6, 337	6, 557 12, 311	3, 760 3, 952	10, 962 15, 251	2, 2,
Managers	1994 gerne (	115, 464   71, 811	4, 047 5, 175 124	4, 042 2, 548 318	6, 557 12, 311 2, 480 2, 193 395	80 84 452	6, 166 3, 783 100	
	1924acres.	72, 848 86, 759	3, 211	30	3, 265	2, 550	408	
Tenants		119, 956 118, 927	1, 422 1, 421	2, 043 1, 540	1, 659 1, 211	588 596	8, 031 7, 580	1, 1,
G b - t		20'020	'000			278	1 500	
Cash tenants	1004	45, 840 29, 418 74, 116	286 240 1, 136	1, 166 363 877	466 401 1, 193	194 310	1, 520 506 6, 511	1,

^{1 &}quot;White" includes Mexicans and "Colored" includes Negroes, Indians, Chinese, Japanese, and all other nonwhite races.

COUNTY TABLE I.—FARMS AND FARM ACREAGE, 1930, 1925, AND 1920, AND CROP LAND HARVESTED, 1929 AND 1924, BY COLOR AND BY TENURE OF FARM OPERATOR—Continued

ITEM (See definitions in Introdu	iction)	Maricopa	Mohave	Navajo	Pima	Pinal	Santa Cruz	Yavapai	Yuma
FARMS AND FARM OPER									
Farms	1925number	4, 597 4, 026 3, 930	384 208	1,287 403	757 521	1,008 381	220 245	675 732	
Farm operators, by color: White 1	1920number	i .	130	341	434	293	248	598	
		4, 075 3, 516	291 126	350 340	477 367	478 292	211 248	664 594	
Colored 1	1930number 1920number	522 414	93 4	937 1	280 67	530 1	9	11 4	!
FARM ACREAGE AND LAI			0.700.000						
Approximate land area Proportion in farms	1930acres 1930per cent	5, 690, 240 10. 2	8, 569, 600 6. 1	6, 335, 360 15. 0	6, 083, 200 15, 6	3, 443, 200 11. 2	786, 560 32. 2	5, 216, 000 40. 4	6, 391,
All land in farms	1930acres	578, 350	521, 492	952, 696	949, 409	385, 560	253, 637	2, 105, 833	91,
Of white operators I	1925acres 1920acres	764, 692 802, 396	341, 948 31, 022 520, 872	1, 188, 249 1, 213, 629	808, 175 413, 278	359, 950 152, 643	666, 956 150, 593	2, 202, 405 874, 490	104 57
Of colored operators 1		550, 047 789, 005	30, 689 620	944, 462 1, 213, 509	932, 212 373, 899	362, 566 152, 483	250, 852 150, 593	2, 105, 584 874, 156	87 55
Of colored offeracors	1920acres	28, 303 13, 391	333	8, 234 120	17, 197 39, 379	22, 994 160	2,785	249 334	4 2
Average size of farm	1930 acres 1925 acres	125. 8 189. 9	1, 358. 1 1, 644. 0	740. 2 2, 948. 5	1, 254. 2 1, 551. 2	382, 5 944, 8	1, 152. 9 2, 722. 3	3, 119, 8	1
Farm land, according to use:	1920 acres.	204. 2	238.6	2, 540. 0 3, 559. 0	952. 3	521. 0	607.2	3, 008. 8 1, 462. 4	1
Crop land, total	1929acres	324, 171 255, 801	5, 331 3, 418	17, 959 21, 161	33, 978 39, 582	74, 829 41, 057	5,944 12,906	18, 385 21, 823	59, 50,
Crop land harvested Crop failure	1929 acres	270, 031 230, 679	1, 168 1, 586	13, 020 15, 500	18, 439 28, 030	34, 001 - 27, 172	3, 675 6, 662	11, 035 15, 120	53, 49,
Crop failure	1929 acres	9, 655 2, 516	881 421	1, 211 1, 707	5, 180 1, 755	5, 076 2, 957	633 756	2, 318 2, 301	30,
Idle or fallow land	1929 acres	44, 485 22, 606	3, 282 1, 411	3, 728 3, 948	10, 359 9, 797	35, 752 10, 928	1, 636 5, 488	4, 132 4, 402	5
Pasture land, total	1929acres_	204, 371	503, 599	983, 555	901, 868	282, 488	244, 402	-	8,
Plowable pasture.	1924acres 1929acres	470, 432 25, 505	335 550	1, 131, 855 7, 974	765 020	226, 051 5, 858	651, 215 7, 391	2, 078, 861 2, 164, 002 9, 182	19, 2,
Woodland pasture	1924acres 1929acres	50, 643 2, 232	2, 309 2, 744 23, 664	14, 328 13, 101	4, 343 18, 639 136, 834 67, 216	6, 511	17, 546 13, 857	7, 557 162, 515	1.
Other pasture	1924acres 1929acres	77, 944 176, 634	483 636	7, 893 912, 480 1, 109, 634	760, 691	96, 477 88, 221 180, 153	11, 241	43, 123	6,
		341,845	332, 175	1, 109, 634	680, 065	131, 319	223, 154 622, 428	2, 113, 322	17,
Woodland not pasturedAll other land in farms	1929acres 1924acres	6, 436 671	2, 072	95 597	2, 327 902	3, 743 1, 127	105 114	324 9, 246	
All other land in farms	1929acres 1924acres	43, 372 37, 788	4, 490 2, 971	1, 087 34, 636	11, 236 1, 771	24,500 91,715	3, 186 2, 721	9, 246 8, 263 7, 334	22, 34,
FARMS AND FARM ACREAGE,		<del></del>				<u></u>			
Farm operators, by tenure: Full owners	1930number	2, 805 2, 437	319	1, 129	575	707	143	439	
Part owners	1925number 1920number	2,553	168 113	239 273	325 315	207 199	132 181 30	507 419	
		512 287	25 8	99 112	69 76	76 40	30 59	79 92	
Managers	1920number	247 283	2 9	25 8	36 34	8 36	59 25 4 2	79 92 76 48 35	
	1040110111001	137 120	4 3	5 16	20 21	25 17	4	35 22	
Tenants	1930number	997 1, 165	31	51	79 100	189 109	43	109	
Cash tenants	1920number	1, 010 529	28 12 17 14	47 27 23 24	62 33	69 100	52 38 29 17	98 81	
	1925number	397 517	14 3	24 14	40 26	43 46	17	63 59 54	
Other tenants	1925number_	468 768	14 14	28	46	89 66	7	46	100
All land in farms, by tenure:	1920number	493	9	23 13	36	23	35 31	27	•
All land in farms, by tenure: Full owners	1925acres	136, 849 171, 651	118, 285 86, 808	126, 466 123, 167	110, 869 38, 440	59, 464 50, 181	85, 477 409, 239	155, 126 280, 395	28, 30,
the state of the state of the state of the state of the state of the state of the state of the state of the state of the state of the state of the state of the state of the state of the state of the state of the state of the state of the state of the state of the state of the state of the state of the state of the state of the state of the state of the state of the state of the state of the state of the state of the state of the state of the state of the state of the state of the state of the state of the state of the state of the state of the state of the state of the state of the state of the state of the state of the state of the state of the state of the state of the state of the state of the state of the state of the state of the state of the state of the state of the state of the state of the state of the state of the state of the state of the state of the state of the state of the state of the state of the state of the state of the state of the state of the state of the state of the state of the state of the state of the state of the state of the state of the state of the state of the state of the state of the state of the state of the state of the state of the state of the state of the state of the state of the state of the state of the state of the state of the state of the state of the state of the state of the state of the state of the state of the state of the state of the state of the state of the state of the state of the state of the state of the state of the state of the state of the state of the state of the state of the state of the state of the state of the state of the state of the state of the state of the state of the state of the state of the state of the state of the state of the state of the state of the state of the state of the state of the state of the state of the state of the state of the state of the state of the state of the state of the state of the state of the state of the state of the state of the state of the state of the state of the state of the state of the state of the s							51, 001	89, 644	32, 25,
Part owners	1920acres	168, 041 121, 176	28, 263   118, 075	239, 177 632, 630	81, 597 599, 790	41,733 261,800	58, 788	405, 253	. 211
	1920acres 1930acres	168, 041 121, 176 422, 261 479, 389	118, 285 86, 808 28, 263 118, 075 134, 010	126, 466 123, 167 239, 177 632, 630 686, 176 64, 789	599, 790   249, 237	261, 800 144, 870	58, 788 173, 104	405, 253 369, 411 422, 239	19
	1920 acres 1930 acres 1925 acres 1920 acres	168, 041 121, 176 422, 261 479, 389 208, 899 52, 557	335 223, 321 430	239, 177 632, 630 686, 176 64, 789 1, 723 92, 024	599, 790 249, 237 195, 985 188, 635 491, 256	261, 800 144, 870 38, 161 22, 133 110, 338	58, 788 173, 104 59, 249 53, 384 460	405, 253 369, 411 422, 239 1, 531, 525 1, 539, 502	19, 8, 9, 32,
Managers	1920. acres 1930 acres 1925. acres 1920. acres 1930 acres 1926. acres 1920. acres	168, 041 121, 176 422, 261 479, 389 208, 899 52, 557 62, 172	335 223, 321 430 486	64, 789 1, 723 92, 024 674, 553	599, 790 249, 237 195, 985 188, 635 491, 256 114, 573	261, 800 144, 870 38, 161 22, 133 110, 338 61, 113	58, 788 173, 104 59, 249 53, 384 460 21, 574	405, 253 369, 411 422, 239 1, 531, 525 1, 539, 502 290, 148	19, 8, 9, 32, 3,
Managers	1920. acres. 1930. acres. 1925. acres. 1920. acres. 1920. acres. 1930. acres. 1925. acres. 1926. acres.	168, 041 121, 176 422, 261 479, 389 208, 899 52, 557 62, 172 111, 426 118, 223	335 223, 321 430 486	686, 176 64, 789 1, 723 92, 024 674, 553 191, 877 286, 882	599, 790 249, 237 195, 985 188, 635 491, 256 114, 573 50, 115 29, 242	261, 800 144, 870 38, 161 22, 133 110, 338 61, 113 42, 173 54, 561	58, 788 173, 104 59, 249 53, 384 460 21, 574 56, 038 84, 153	405, 253 369, 411 422, 239 1, 531, 525 1, 539, 502 290, 148 13, 929 13, 097	19, 8, 9, 32, 3, 28, 23,
Managers	1920. acres. 1930. acres. 1925. acres. 1920. acres. 1930. acres. 1930. acres. 1926. acres. 1926. acres. 1927. acres. 1920. acres. 1920. acres. 1920. acres. 1920. acres.	168, 041 121, 176 422, 261 479, 389 208, 899 52, 557 62, 172 111, 426 118, 223 92, 794	134, 010 335 223, 321 430 486 61, 811 120, 700	056, 76 64, 789 1, 723 92, 024 674, 553 191, 877 286, 882 235, 110	599, 790 249, 237 195, 985 188, 635 491, 256 114, 573 50, 115 29, 242 21, 123 7, 081	261, 800 144, 870 38, 161 22, 133 110, 338 61, 113 42, 173 64, 661 11, 636 21, 966	58, 788 173, 104 59, 249 53, 384 460 21, 574 56, 038 84, 153 18, 769 53, 459	405, 253 369, 411 422, 239 1, 531, 525 1, 539, 502 290, 148 13, 929 13, 097 72, 459 8, 794	19, 8, 9, 32, 3, 28, 23, 13,
Managers Tenants Cash tenants	1920. acres 1930. acres 1925. acres 1920. acres 1930. acres 1926. acres 1920. acres 1920. acres 1920. acres 1925. acres 1920. acres 1920. acres 1920. acres 1920. acres	168, 041 121, 176 422, 261 479, 389 52, 557 62, 172 111, 426 118, 223 92, 794 52, 798 34, 971 49, 081	61, 811 120, 700 1, 938 35, 351 119, 917 180	636, 176 64, 789 1, 723 92, 024 674, 553 191, 877 286, 882 235, 110 186, 503 283, 757 230, 973	599, 790 249, 237 195, 985 188, 635 491, 256 114, 573 50, 115 29, 242 21, 123 7, 081 8, 521	261, 800 144, 870 38, 161 22, 133 110, 338 61, 113 42, 173 54, 561 11, 636 21, 966 41, 802 7, 868	58, 788 173, 104 59, 249 53, 384 460 21, 574 56, 038 84, 153 18, 769 53, 459 76, 034 2, 647	405, 253 369, 411 422, 239 1, 531, 525 1, 539, 502 290, 148 13, 929 13, 097 72, 459 8, 794 8, 830 14, 876	19, 8, 9, 32, 3, 28, 23, 11,
Managers	1920. acres 1930. acres 1925. acres 1920. acres 1930. acres 1925. acres 1920. acres 1920. acres 1920. acres 1920. acres 1920. acres 1920. acres 1920. acres 1920. acres 1920. acres 1920. acres 1920. acres 1920. acres 1920. acres 1920. acres 1920. acres	168, 041 121, 176 422, 261 479, 389 208, 899 52, 557 62, 172 111, 426 6 118, 223 92, 794 52, 798 34, 971 49, 081 58, 628 83, 252	223, 321 430 486 61, 811 120, 700 1, 938 35, 351 119, 917 180 26, 460	64, 789 1, 723 92, 024 674, 553 191, 877 286, 882 235, 110 186, 503 283, 757 230, 973 5, 374	599, 790 249, 237 195, 985 188, 635 491, 256 114, 573 50, 116 29, 242 21, 123 7, 081 8, 521 14, 392 48, 034	261, 800 144, 870 38, 161 22, 133 110, 338 61, 113 42, 173 54, 561 11, 636 21, 966 41, 802 7, 868	58, 788 173, 104 50, 249 53, 384 460 21, 574 56, 038 84, 163 18, 769 53, 459 76, 034 2, 647 2, 579 8, 119	405, 263 369, 411 422, 239 1, 531, 525 1, 539, 502 200, 148 13, 929 18, 097 72, 459 8, 794 8, 830 14, 876 5, 135 4, 267	19, 8, 9, 32, 3, 28, 23, 11, 5, 3, 16, 17,
Managers Tenants  Cash tenants  Other tenants	1920. acres 1930. acres 1925. acres 1926. acres 1930. acres 1926. acres 1926. acres 1920. acres 1925. acres 1926. acres 1920. acres 1920. acres 1920. acres 1920. acres 1920. acres 1920. acres 1920. acres 1920. acres 1920. acres	168, 041 121, 176 422, 261 479, 389 208, 899 52, 557 62, 172 111, 426 6118, 223 92, 794 52, 798 34, 971 49, 081 58, 252 43, 713	134, 010 223, 321 430 486 61, 811 120, 700 1, 938 35, 351 119, 917 180 26, 460 783 1, 758	56, 176 64, 789 1, 723 92, 024 674, 553 191, 877 286, 882 235, 110 186, 503 283, 757 230, 973 5, 374 3, 125 4, 137	599, 790   249, 237   195, 985   188, 635   188, 635   149, 1256   114, 573   50, 115   229, 242   21, 123   7, 081   4, 392   43, 38, 521   6, 731   6, 731	281, 800 144, 870 38, 161 22, 133 110, 338 61, 113 42, 173 64, 661 11, 636 21, 966 41, 802 7, 868 20, 207 12, 759 8, 788	58, 788 173, 104 59, 249 53, 384 460 21, 574 56, 038 84, 153 18, 769 53, 459 76, 034 2, 647 2, 579 8, 119 16, 122	405, 263 369, 411 422, 239 1, 531, 525 1, 539, 502 290, 143 13, 929 72, 459 8, 794 8, 830 14, 876 5, 135 4, 287 57, 583	19, 8, 9, 32, 3, 28, 23, 11, 5, 3, 16, 17, 9,
Managers  Tenants  Cash tenants  Other tenants  Crop land harvested, by tenure: Full owners	1920. acres. 1930. acres. 1925. acres. 1920. acres. 1920. acres. 1930. nores. 1925. acres. 1920. acres. 1920. acres. 1920. acres. 1920. acres. 1920. acres. 1920. acres. 1920. acres. 1920. acres. 1920. acres. 1920. acres. 1920. acres. 1920. acres. 1920. acres. 1920. acres. 1920. acres.	168, 041 121, 176 422, 261 479, 389 208, 889 52, 587 62, 172 111, 823 92, 794 52, 798 34, 971 49, 081 58, 628 83, 252 43, 713 83, 532 91, 227	223, 321 486 61, 811 120, 700 1, 938 35, 361 119, 917 180 26, 460 783 1, 785	56, 176 64, 789 1, 723 92, 024 674, 563 191, 877 286, 882 236, 110 186, 503 283, 767 230, 973 6, 374 4, 137 9, 018 4, 234	599, 700   249, 237   195, 985   188, 635   188, 635   149, 1256   114, 573   50, 115   29, 242   21, 123   7, 081   14, 392   44, 394   25, 721   6, 731   6, 039   4, 977	281, 800 144, 870 38, 161 22, 133 110, 338 61, 113 42, 173 54, 561 11, 636 21, 966 41, 802 7, 868 20, 207 12, 759 3, 768	58, 788, 104 59, 249 58, 344 59, 249 50, 349 51, 574 50, 038 54, 163 18, 769 53, 459 76, 034 2, 647 2, 579 2, 119 16, 122 2, 417 2, 883	405, 263 369, 411 422, 239 1, 531, 525 1, 539, 502 290, 148 18, 929 18, 929 18, 939 14, 876 5, 135 4, 267 57, 583 5, 673 8, 169	19, 8, 9, 32, 3, 28, 23, 11, 5, 3, 16, 17, 9,
Managers  Tenants  Cash tenants  Other tenants  Crop land harvested, by tenure: Full owners	1920. acres 1930. acres 1925. acres 1920. acres 1920. acres 1920. acres 1926. acres 1926. acres 1920. acres 1920. acres 1920. acres 1920. acres 1920. acres 1920. acres 1920. acres 1920. acres 1925. acres 1926. acres 1926. acres 1926. acres 1927. acres 1928. acres 1929. acres 1924. acres 1929. acres	168, 041 121, 176 422, 261 479, 268, 889 52, 557 62, 172 111, 426 118, 223 92, 794 52, 798 34, 971 49, 628 83, 252 43, 713 91, 227 62, 073 22, 102	131, 010 223, 321 430 486 61, 811 120, 700 1, 938 35, 351 119, 917 783 1, 758 1, 758	054, 789 1, 723 92, 024 674, 553 191, 877 286, 882 235, 110 186, 503 283, 767 230, 973 6, 374 3, 125 4, 137 9, 018 4, 234 2, 920 3, 7641	599, 790   249, 237   195, 985   188, 635   188, 635   149, 256   114, 573   50, 115   29, 242   21, 123   7, 081   14, 392   43, 034   25, 721   6, 731   6, 731   5, 747   5, 747   4, 782	281, 800 144, 870 38, 161 22, 173 110, 338 61, 113 42, 173 54, 561 11, 636 21, 966 41, 802 7, 868 2, 7, 868 10, 207 12, 759 3, 768 10, 305 5, 122 4, 451	58, 788, 173, 104 59, 249 55, 384, 460 21, 574 56, 038 84, 163 18, 769 57, 034 2, 647 2, 579 8, 119 16, 122 2, 417 2, 883 660 1, 881	405, 263 369, 411 422, 229 1, 531, 525 1, 539, 502 200, 148 13, 929 13, 097 72, 459 8, 794 8, 830 14, 876 5, 135 4, 267 57, 583 5, 673 8, 169 3, 644 3, 718	19 8 32 3 28 23 13 11 5 5 3, 17 9
Managers  Cash tenants  Other tenants  Orop land harvested, by tenure: Full owners  Part owners	1920. acres 1925. acres 1920. acres 1920. acres 1920. acres 1920. acres 1920. acres 1925. acres 1920. acres 1925. acres 1925. acres 1926. acres 1926. acres 1926. acres 1926. acres 1926. acres 1926. acres 1926. acres 1926. acres 1926. acres 1926. acres 1927. acres 1928. acres 1929. acres 1929. acres 1924. acres 1924. acres 1924. acres 1929. acres 1924. acres 1929. acres 1924. acres 1929. acres	168, 041 121, 176 422, 261 479, 389 208, 889 52, 587 62, 172 111, 823 92, 794 52, 798 34, 971 49, 081 58, 628 83, 252 43, 713 83, 532 91, 227	134, 040 223, 321 430 486 61, 811 120, 700 1, 938 35, 351 119, 917 180 26, 460 27, 783 1, 758	056, 176 04, 789 1, 723 92, 024 674, 553 191, 877 286, 882 235, 110 186, 503 283, 767 230, 973 5, 374 4, 137 9, 018 4, 234 4, 224 2, 920	599, 790   249, 237   195, 985   188, 635   188, 635   149, 256   114, 573   50, 115   229, 242   21, 123   7, 081   8, 521   14, 392   43, 034   25, 721   6, 731   6, 039   4, 977   5, 747   5, 747	281, 800 144, 870 38, 161 22, 133 110, 338 61, 113 42, 173 54, 561 11, 636 21, 966 41, 802 7, 868 20, 207 12, 759 3, 768	58, 788 173, 104 59, 249 53, 384 460 21, 574 56, 038 84, 153 18, 769 53, 459 56, 034 2, 647 2, 579 8, 119 16, 122 2, 417 2, 863 660	405, 263 369, 411 422, 239 1, 531, 525 1, 539, 502 200, 148 200, 148 13, 929 13, 929 13, 937 72, 459 8, 794 8, 830 14, 876 5, 135 4, 267 57, 583 5, 673 8, 169 3, 644	19, 8, 32, 33, 28, 23, 13, 11, 5, 8, 16, 17, 9,
Managers  Tenants  Cash tenants  Other tenants  Orop land harvested, by tenure: Full owners  Part owners  Managers  Tenants	1920. acres 1930. acres 1925. acres 1920. acres 1920. acres 1920. acres 1925. acres 1925. acres 1926. acres 1925. acres 1926. acres 1926. acres 1926. acres 1926. acres 1926. acres 1926. acres 1926. acres 1926. acres 1926. acres 1926. acres 1926. acres 1926. acres 1926. acres 1929. acres 1924. acres 1924. acres 1924. acres 1924. acres 1924. acres 1924. acres 1924. acres 1924. acres 1924. acres 1924. acres 1924. acres	168, 041 121, 176 422, 261 479, 263 208, 889 52, 557 62, 172 111, 426 118, 223 92, 794 49, 081 58, 628 83, 252 43, 713 83, 532 91, 227 62, 073 62, 073 62, 073 62, 073 62, 073 67, 030 67, 239 70, 490	131, 010 223, 321 430 486 61, 811 120, 700 1, 938 35, 351 119, 917 180 26, 460 27, 783 1, 758 741 1, 011 87 65 113 150	056, 176 04, 789 1, 723 92, 024 674, 553 191, 877 286, 882 235, 110 186, 503 283, 767 230, 973 5, 374 3, 125 4, 137 9, 018 4, 224 4, 137 9, 018 6, 874	599, 700 249, 237 195, 985 188, 635 188, 635 114, 573 50, 115 229, 242 21, 123 7, 081 8, 521 14, 392 43, 034 25, 721 6, 731 6, 039 4, 977 5, 747 4, 732 3, 951 14, 740 2, 702	281, 800 144, 870 38, 161 22, 133 110, 338 61, 113 42, 173 64, 561 11, 636 21, 966 41, 802 7, 888 20, 207 12, 759 3, 768 10, 305 5, 266 5, 122 4, 451 7, 634 9, 603 10, 940	58, 788 173, 104 59, 249 53, 384 460 21, 574 56, 038 84, 153 18, 769 53, 459 54, 163 2, 647 2, 579 8, 119 16, 122 2, 417 2, 853 660 1, 831 81 81 81 81	405, 263 369, 411 422, 239 1, 531, 525 1, 539, 502 200, 148 200, 148 3, 704 8, 704 8, 830 14, 876 5, 135 4, 267 57, 583 5, 673 8, 169 3, 644 3, 718 1, 1, 328 1, 1, 476	19, 8, 32, 32, 23, 13, 11, 5, 3, 16, 17, 9,
Managers  Cash tenants  Other tenants  Orop land harvested, by tenure: Full owners  Part owners  Managers  Tenants  Cash tenants	1920. acres 1920. acres 1925. acres 1920. acres 1920. acres 1920. acres 1926. acres 1928. acres 1920. acres 1920. acres 1920. acres 1920. acres 1920. acres 1920. acres 1920. acres 1920. acres 1920. acres 1925. acres 1926. acres 1926. acres 1927. acres 1928. acres 1929. acres 1924. acres 1924. acres 1924. acres 1924. acres 1924. acres 1924. acres 1924. acres 1924. acres 1924. acres 1929. acres 1924. acres 1929. acres 1924. acres 1929. acres 1924. acres 1929. acres 1929. acres 1929. acres 1929. acres 1929. acres	168, 041 121, 176 422, 261 479, 261 479, 261 479, 261 479, 261 479, 261 188, 223 92, 794 49, 081 58, 628 58, 252 43, 713 83, 532 91, 227 62, 073 29, 102 25, 258 53, 259 70, 490 73, 111 28, 136	223, 321 430 486 61, 811 120, 700 1, 938 35, 351 119, 917 783 1, 758 741 1, 011 1, 176 64, 789 1, 723 92, 024 674, 553 191, 877 286, 882 235, 110 188, 503 283, 767 230, 973 5, 374 4, 234 4, 234 4, 234 4, 234 4, 234 6, 874 8, 874	599, 790   249, 237   195, 985   188, 635   188, 635   149, 1256   114, 573   50, 115   229, 242   21, 123   7, 081   14, 302   43, 034   25, 721   6, 731   6, 039   4, 977   5, 747   4, 732   3, 951   14, 740   2, 702   3, 581   680   680	281, 800 144, 870 38, 161 22, 133 110, 338 61, 113 42, 173 64, 661 11, 636 21, 966 41, 802 7, 868 20, 207 12, 759 3, 768 10, 305 5, 266 5, 122 4, 451 7, 634 9, 608 10, 940 7, 847 7, 847 5, 259	58, 788 173, 104 50, 249 53, 384 460 21, 574 56, 038 84, 153 18, 769 53, 459 76, 034 2, 647 2, 579 8, 119 16, 122 2, 417 2, 863 660 1, 831 81 265 517 1, 713 1, 714 1, 715 1,	405, 263 369, 411 422, 239 1, 531, 525 1, 539, 502 200, 143 13, 929 13, 997 72, 459 8, 794 8, 830 14, 876 5, 135 5, 125 5, 673 8, 164 3, 718 3, 718 1, 142 1, 328 1, 476 1, 905 1, 900	19, 8, 9, 32, 28, 23, 11, 5, 16, 17, 10, 14, 4, 4, 7,	
Managers  Tenants  Cash tenants  Other tenants  Orop land harvested, by tenure: Full owners  Part owners  Managers  Tenants	1920. acres 1920. acres 1925. acres 1920. acres 1920. acres 1920. acres 1926. acres 1928. acres 1920. acres 1920. acres 1920. acres 1920. acres 1920. acres 1920. acres 1920. acres 1920. acres 1920. acres 1925. acres 1926. acres 1926. acres 1927. acres 1928. acres 1929. acres 1924. acres 1924. acres 1924. acres 1924. acres 1924. acres 1924. acres 1924. acres 1924. acres 1924. acres 1929. acres 1924. acres 1929. acres 1924. acres 1929. acres 1924. acres 1929. acres 1929. acres 1929. acres 1929. acres 1929. acres	168, 041 121, 176 422, 261 479, 268, 889 52, 557 62, 172 111, 426 118, 223 92, 794 52, 798 34, 971 49, 628 83, 252 43, 713 91, 227 62, 073 29, 102 53, 386 87, 239	223, 321 486 61, 811 120, 700 1, 938 35, 361 119, 917 180 26, 460 783 1, 785 741 1, 011 87 65 113 150	56, 176 64, 789 1, 723 92, 024 674, 553 191, 877 286, 882 236, 110 186, 503 283, 767 230, 973 5, 374 3, 125 4, 137 9, 018 4, 234 2, 920 3, 541 6, 874 937 857	599, 700   249, 237   195, 985   188, 685   188, 685   144, 573   50, 116   259, 242   21, 123   7, 081   3, 521   14, 392   48, 034   425, 721   6, 731   6, 731   6, 731   14, 740   2, 702   3, 581   14, 740   2, 702   3, 581   14, 740   2, 702   3, 581   34, 781   34, 782   3, 581   34, 740   2, 702   3, 581   34, 740   2, 702   3, 581   34, 740   3, 581   34, 740   3, 581   34, 740   3, 581   34, 740   3, 581   34, 740   3, 581   34, 740   3, 581   34, 740   3, 581   34, 740   3, 581   34, 740   3, 581   34, 740   3, 581   34, 740   3, 581   34, 740   3, 581   34, 740   3, 581   34, 740   34, 740   34, 740   34, 740   34, 740   34, 740   34, 740   34, 740   34, 740   34, 740   34, 740   34, 740   34, 740   34, 740   34, 740   34, 740   34, 740   34, 740   34, 740   34, 740   34, 740   34, 740   34, 740   34, 740   34, 740   34, 740   34, 740   34, 740   34, 740   34, 740   34, 740   34, 740   34, 740   34, 740   34, 740   34, 740   34, 740   34, 740   34, 740   34, 740   34, 740   34, 740   34, 740   34, 740   34, 740   34, 740   34, 740   34, 740   34, 740   34, 740   34, 740   34, 740   34, 740   34, 740   34, 740   34, 740   34, 740   34, 740   34, 740   34, 740   34, 740   34, 740   34, 740   34, 740   34, 740   34, 740   34, 740   34, 740   34, 740   34, 740   34, 740   34, 740   34, 740   34, 740   34, 740   34, 740   34, 740   34, 740   34, 740   34, 740   34, 740   34, 740   34, 740   34, 740   34, 740   34, 740   34, 740   34, 740   34, 740   34, 740   34, 740   34, 740   34, 740   34, 740   34, 740   34, 740   34, 740   34, 740   34, 740   34, 740   34, 740   34, 740   34, 740   34, 740   34, 740   34, 740   34, 740   34, 740   34, 740   34, 740   34, 740   34, 740   34, 740   34, 740   34, 740   34, 740   34, 740   34, 740   34, 740   34, 740   34, 740   34, 740   34, 740   34, 740   34, 740   34, 740   34, 740   34, 740   34, 740   34, 740   34, 740   34, 740   34, 740   34, 740   34, 740   34, 740   34, 740   34, 740   34, 740   34, 740   34, 740   34, 740   34, 740   34, 740   34, 740   34, 740	281, 800 144, 870 38, 161 22, 133 110, 338 61, 113 42, 173 54, 561 11, 636 21, 966 41, 802 7, 888 10, 207 12, 759 3, 768 10, 305 5, 122 4, 451 7, 634 9, 603	58, 788, 104 59, 249 58, 349 58, 349 59, 249 50, 038 54, 163 18, 769 58, 459 76, 034 -2, 647 2, 647 2, 119 16, 122 2, 417 2, 417 2, 417 2, 417 1, 713	405, 263 369, 411 422, 239 1, 531, 525 1, 539, 502 200, 148 13, 929 13, 927 13, 927 14, 876 5, 135 4, 267 57, 583 5, 673 8, 169 3, 644 1, 142 1, 328 1, 476 1, 1905	1 3 2 2 2 1 1 1 1 1 1 1 1

1"White" includes Mexicans and "Colored" includes Negroes, Indians, Chinese, Japanese, and all other nonwhite races. 87466—32——23

# AGRICULTURE—ARIZONA

COUNTY TABLE II.—FARMS AND FARM ACREAGE, 1930, 1925, AND 1920, AND CROP LAND HARVESTED, 1929 AND 1924, BY SIZE OF FARM

(See definitions in Introduction)	THE STATE	Apache	Cochise	Coconino	Gila	Graham	Greenlee
FARMS AND FARM ACREAGE, BY SIZE							-
Farms, by size:							
Under 3 acres	1,728	490 6	13 12	292 65	25 18	42 36	
1920number 3 to 9 acres	136	288	6 22 8	8 86	2	8 62	
1925number. 1920number.		37 15	- 8	6 7	29 12 15	97 60	
10 to 19 acres1930number_	1, 510	225	37	39	24	1. 1.4.4	
1925 number	875	23 9	19 22	11 8	18 29	49 79 62	
20 to 49 acres 1920 number 1930 number 1925 number 1925 number 1920 number 1920 number 1920 number 1920 number 1920 number 1920 number 1920 number 1920 number 1920 number 1920 number 1920 number 1920 number 1920 number 1920 number 1920 number 1920 number 1920 number 1920 number 1920 number 1920 number 1920 number 1920 number 1920 number 1920 number 1920 number 1920 number 1920 number 1920 number 1920 number 1920 number 1920 number 1920 number 1920 number 1920 number 1920 number 1920 number 1920 number 1920 number 1920 number 1920 number 1920 number 1920 number 1920 number 1920 number 1920 number 1920 number 1920 number 1920 number 1920 number 1920 number 1920 number 1920 number 1920 number 1920 number 1920 number 1920 number 1920 number 1920 number 1920 number 1920 number 1920 number 1920 number 1920 number 1920 number 1920 number 1920 number 1920 number 1920 number 1920 number 1920 number 1920 number 1920 number 1920 number 1920 number 1920 number 1920 number 1920 number 1920 number 1920 number 1920 number 1920 number 1920 number 1920 number 1920 number 1920 number 1920 number 1920 number 1920 number 1920 number 1920 number 1920 number 1920 number 1920 number 1920 number 1920 number 1920 number 1920 number 1920 number 1920 number 1920 number 1920 number 1920 number 1920 number 1920 number 1920 number 1920 number 1920 number 1920 number 1920 number 1920 number 1920 number 1920 number 1920 number 1920 number 1920 number 1920 number 1920 number 1920 number 1920 number 1920 number 1920 number 1920 number 1920 number 1920 number 1920 number 1920 number 1920 number 1920 number 1920 number 1920 number 1920 number 1920 number 1920 number 1920 number 1920 number 1920 number 1920 number 1920 number 1920 number 1920 number 1920 number 1920 number 1920 number 1920 number 1920 number 1920 number 1920 number 1920 number 1920 number 1920 number 1920 number 1920 number 1920 number 1920 number 1920 number 1920 number 1920 number 1920 number 1920 number 1920 number 1920 number 1920 number 1920 number 1920 number 1920 number 192	2,872 2,196	88 50	76 65	59 37	43 58 30	173 222	
1925number_ 1920number_	2, 186	30 31	72	25	30	222 243	
50 to 99 acres1930number_	1,822	52	69	52	45	179	
1925number 1920:number 100 to 174 acres	1, 886 1, 703	99 28	69 69	80 43	61 56	198 203	
1925number	1, 984 2, 328 2, 239	113 187	177 240	134 274 187	115 136	130 133	
1920number_	1 . !!	130	348	j	118	152	
175 to 259 acres1930number 1925number_		28 33 22 38	42 36	36 16	5 15	26 33	1
1920number_ 260 to 499 acres1930number_	372 724	22 38	47 121	24 36	15 8	33 38 24	
260 to 499 acres	742   979	43 46	184 358	24 36 45 30	15 19	41 71	Į.
500 to 999 acres1930number	681	40	138	29	7	31	
1925number_ 1920number_	523 478	49 29	122 161	21 17	9 5	26 14	
1,000 to 4,999 acres 1930 number 1975 number	446 372	39 26	151 143	13	4 3	19 15	
5.000 acres and over 1930 number	260 272	11 43	108	10   13	i	14 14	
5,000 acres and over 1920 number 1920 number 1925 number 1925 number 1925 number 1920 number.	270 141	42 16	61 37	23	ĩ (		
All land in farms, by size of farm:		-					
Under 3 acres	2, 078 426	569	18 14	431 65	32 18	50 -38	
1920acres	266 9, 021	1,516	12 129	16 467	3 161	14 378	
3 to 9 acres	4, 386 2, 962	192 78	34 116	44 32	74 90	546 296	
10 to 19 acres1930acres	18, 204	2,580	456	435	342	290 675	ŀ
1925acres	10, 729 9, 022	301 121	251 292	152 105	266 334	1, 043 815	
1920acres	89, 264	2, 693	2, 579	1,614	1, 425	5, 943	1,
1920acres_	70, 883 77, 036	1,700 1,027	2, 201 2, 390	1, 280 858	1, 933 1, 101	7, 372 8, 316	1, 2,
50 to 99 acres1930acres	131, 170	3, 635	5, 246 5, 253	3, 783	3, 177	13, 063 14, 099	. 3,
1925acres 1920acres 100 to 174 acres1930acres	137, 748 122, 853	7, 446 1, 849	5,082	5, 907 3, 127	4, 195 4, 020	14, 519	4, 4, 6,
100 to 174 acres 1920 acres 1930 acres 1925 acres 1925 acres 1925 acres 1925 acres 1920 acres 1920 acres 1920 acres 1920 acres 1920 acres 1920 acres 1920 acres 1920 acres 1920 acres 1920 acres 1920 acres 1920 acres 1920 acres 1920 acres 1920 acres 1920 acres 1920 acres 1920 acres 1920 acres 1920 acres 1920 acres 1920 acres 1920 acres 1920 acres 1920 acres 1920 acres 1920 acres 1920 acres 1920 acres 1920 acres 1920 acres 1920 acres 1920 acres 1920 acres 1920 acres 1920 acres 1920 acres 1920 acres 1920 acres 1920 acres 1920 acres 1920 acres 1920 acres 1920 acres 1920 acres 1920 acres 1920 acres 1920 acres 1920 acres 1920 acres 1920 acres 1920 acres 1920 acres 1920 acres 1920 acres 1920 acres 1920 acres 1920 acres 1920 acres 1920 acres 1920 acres 1920 acres 1920 acres 1920 acres 1920 acres 1920 acres 1920 acres 1920 acres 1920 acres 1920 acres 1920 acres 1920 acres 1920 acres 1920 acres 1920 acres 1920 acres 1920 acres 1920 acres 1920 acres 1920 acres 1920 acres 1920 acres 1920 acres 1920 acres 1920 acres 1920 acres 1920 acres 1920 acres 1920 acres 1920 acres 1920 acres 1920 acres 1920 acres 1920 acres 1920 acres 1920 acres 1920 acres 1920 acres 1920 acres 1920 acres 1920 acres 1920 acres 1920 acres 1920 acres 1920 acres 1920 acres 1920 acres 1920 acres 1920 acres 1920 acres 1920 acres 1920 acres 1920 acres 1920 acres 1920 acres 1920 acres 1920 acres 1920 acres 1920 acres 1920 acres 1920 acres 1920 acres 1920 acres 1920 acres 1920 acres 1920 acres 1920 acres 1920 acres 1920 acres 1920 acres 1920 acres 1920 acres 1920 acres 1920 acres 1920 acres 1920 acres 1920 acres 1920 acres 1920 acres 1920 acres 1920 acres 1920 acres 1920 acres 1920 acres 1920 acres 1920 acres 1920 acres 1920 acres 1920 acres 1920 acres 1920 acres 1920 acres 1920 acres 1920 acres 1920 acres 1920 acres 1920 acres 1920 acres 1920 acres 1920 acres 1920 acres 1920 acres 1920 acres 1920 acres 1920 acres 1920 acres 1920 acres 1920 acres 1920 acres 1920 acres 1920 acres 1920 acres 1920 acres 1920 acres 1920 acres 1920 acres 1920 acres 1920 acres 1920	285, 813 341, 167	16, 526 28, 443	26, 943 37, 020	20, 434 41, 688	16, 834 19, 844	17, 351 17, 913	10,
175 to 259 acres1930acres	329, 017	18, 935	54, 053	28, 428	17, 309	20, 571	9,
1925acres	95, 166 88, 376	5, 865 7, 087	9, 380 7, 857	7, 905 3, 362	1, 084 3, 248	5, 523 7, 228	2,
250 to 499 acres	80, 606 256, 053	4, 624 13, 802	10, 177 42, 540	5, 264 12, 477	3, 263 2, 687 5, 118	8, 605 8, 103	2, 2, 2,
1925ncres 1920acres	258, 699 333, 386	14, 830   15, 633	64, 832 122, 551	16, 175 9, 888	6, 386	14, 156 23, 754	2,
500 to 999 acresacres	465, 674	28, 146	102, 547	19, 724	5, 120 5, 964	21, 290 18, 165	10,
1925 acres 1920 acres 1920 acres 1930 acres 1930 acres 1930 acres	354, 767 342, 213	34, 361 20, 231	102, 547 84, 383 121, 140	12, 624	3. 246	9, 374	10, 2, 1,
1925acresl	942, 027 758, 177	91, 173 64, 406	280, 302	22, 060 17, 739	4, 800 4, 048	40, 820 36, 340	16,
5,000 acres and over 1920 acres 1930 acres	560, 243 8, 232, 157 9, 039, 933	22, 575 860, 407	1, 380, 663	1, 009, 869	84, 480	30, 782 355, 411 127, 660	10,
1925acres 1920acres	9, 039, 933 3, 944, 522	1, 113, 467 632, 825	347, 655 280, 302 218, 166 1, 380, 663 1, 294, 654 464, 263	10, 724 14, 810 12, 624 22, 060 17, 739 20, 407 1, 009, 869 1, 117, 845 83, 920	46, 720	127, 660 48, 645	
Crop land harvested, by size of farm:  Under 3 acres				. }			
Under 3 acres 1929 acres 1924 acres 3 to 9 acres 1929 acres 1929 acres	476 63	171	2 1	57	9	6	
8 to 9 acres. 1929 acres. 1924 acres. 1924 acres. 1924 acres. 1924 acres. 1929 acres. 1929 acres.	6, 210 2, 289	1, 441 125	29 11	451 14	80 14	258 386	
10 to 19 acres	2, 289   12, 248   6, 789	2, 445 149	121 64	378 74	113 64	512 779	
20 to 49 acres	50, 996 46, 984	1, 640 667	595 661	1,000 447	551 391	3, 557 5, 042	1,
50 to 99 acresacres	11	1, 354	921	998	690	7, 229	1, 1,
1924acres	67, 690 79, 184 98, 130	1, 200 2, 221 2, 947	828 2,077	1, 792 3, 815	807 2, 344	8, 826 7, 137	1,
175 to 259 acres 1929 acres 1929 acres	103, 949 11	2, 947 1, 081	2, 077 2, 820 792	1, 792 3, 815 8, 236 1, 407	2, 659 174	6, 878 2, 186	1,
260 to 499 acres	39, 755 31, 247 72, 360	1,081 1,277 1,529	422 1,825	819 1	224 437	2, 443 1, 174	
1924acres	48, 381	1, 580	2,375	2, 198 2, 983	371	1, 865	
500 to 999 acres	53, 082 33, 322	923 1,941	1, 094 1, 204	451 2, 801	176 153	1, 697 585	
1,000 to 4,999 acres 1929 acres 1924 acres 5,000 acres and over 1929 acres	55, 769 46, 868	969 2,998 1,688	2, 189 926	241 1, 370	306 2, 493	1, 325 215 178	

COUNTY TABLE II.—FARMS AND FARM ACREAGE, 1930, 1925, AND 1920, AND CROP LAND HARVESTED, 1929 AND 1924, BY SIZE OF FARM—Continued

(See definitions in Introdu	uction)	Maricopa	Mohave	Navajo	Pima	Pinal	Santa Cruz	Yavapai	Yuma
FARMS AND FARM ACREAG	E, BY SIZE								
Farms, by size:	And the second second second second second second second second second second second second second second second second second second second second second second second second second second second second second second second second second second second second second second second second second second second second second second second second second second second second second second second second second second second second second second second second second second second second second second second second second second second second second second second second second second second second second second second second second second second second second second second second second second second second second second second second second second second second second second second second second second second second second second second second second second second second second second second second second second second second second second second second second second second second second second second second second second second second second second second second second second second second second second second second second second second second second second second second second second second second second second second second second second second second second second second second second second second second second second second second second second second second second second second second second second second second second second second second second second second second second second second second second second second second second second second second second second second second second second second second second second second second second second second second second second second second second second second second second second second second second second second second second second second second second second second second second second second second second second second second second second second second second second second second second second second second second second second second second second second s		i						
Under 3 acres	1925number	79 38	94 95	559 8	65 38	9 23	4 2	30 26	
3 to 9 acres	1920number	20 773	12	3 230	9 55	23 35 43 10	4 5	38 42	
	1925number 1920number	499 296	3 14	11 9	56 28	10 12	4 2	29 27	
10 to 19 acres	1930number_	709	6	110	91	100	. 5	43	
10 10 10 40103	1925number	539 456	5	27 17	57 25	11 11	4	34 19	
20 to 49 acres	1920number 1930number	1,350	31	123	204 94	327 34	18	111 103	
	1925 number 1920 number	1, 255 1, 436	13 8	50 43	95	28	14	93	
50 to 99 acres		728	12	54	82	210	19	83	,
	1925number 1920number	861 840	6	54 33 37	74 58	36 26	19 21 74	104 71	٠.
100 to 174 acres	1930number 1925number	515 524	42 31	86 95	88 92	150 106	71	142 187	
	1920number	566	33	97	78	91	82	167	
175 to 259 acres	1930number 1925number	137 108	13 9	15 26	22 11	37 24	9 17	15 37	
260 to 409 acres	1920number 1930number	102 172	4 40	26 35	9 42	10 62	16 27	24 57	
200 to 489 acres	1925number_ 1920number_	108 148	22 43	52 29	27 46	54 47	58 49	55 54	
33 (1) (4) (4) (4) (4) (4) (4) (4) (4) (4) (4				33		44		68	
500 to 999 acres	1925number	83 59	91 14	29	58 29	52	29 28 37	76	
1,000 to 4,999 acres	1920number 1930number	41 45	14 32	33 17	47 28	19 18	23 17	54 45	
	1925 number	26 21	2	30 17	22 28	21 9	17	50 27	
5,000 acres and over	1930 number	6 9	11 10	25 42	22 28 22 21	8	7 12	39 31	
All land in farms, by size of farm:	1920number	4		30	. 11	5	6	24	
Under 3 acres	1930 acres	126	101	570	100	9	5.	35	
	1925 acres 1920 acres	59 39	95	10 5	44 18	24 70	2 8	29 75	
3 to 9 acres	1930 acres	4, 043 2, 693	52 22	1, 217 63	277 277	247 51	20 21	241 162	
	1925acres_ 1920acres_	1, 657	51	47	124	64	12	162	
10 to 19 acres	1930acres	8, 482	77	1, 353	1, 134	1, 204	69 49	520 431	
	1925acres 1920acres	6, 352 5, 514	66 103	383 238	671 317	133 149	59	243	_
20 to 49 acres	1930acres 1925acres	41, 068 39, 241	985 382	3, 652 1, 655	5, 932 3, 032	10, 129 I, 146	577 421	3, 653 3, 328	7 5 6
of the Helphan the company	1920acres	45, 508	249	1,406	3, 054	980	514	3, 100	42.5
50 to 99 acres	1925acres	52, 583 62, 539	878 320	3, 758 2, 292 2, 567	5, 906 5, 408	14, 646 2, 800	1, 346 1, 402	5, 908 7, 519	13 14
100 to 174 acres	1920acres 1930acres	60, 599 72, 153	430 6, 376	12, 102	4, 153 12, 660	1, 883 21, 076	1, 626 11, 107	5, 188 21, 310	13 23
	1925acres 1920acres	73, 260 80, 531	6, 376 4, 732 5, 074	14, 108 13, 987	13, 178 11, 687	15, 627 13, 684	10, 865 12, 674	28, 109 24, 870	25 17
175 to 259 acres	1930acres	29, 401	2, 800	3, 192	4, 692	7, 768	2, 006 3, 662	3, 181	11
7. J. J. J. J. J. J. J. J. J. J. J. J. J.	1925acres	22, 744 22, 100	2, 025 875	5, 532 5, 261	2, 371 1, 976	5, 235 2, 117	3, 662 3, 492	7, 765 5, 304	8
260 to 499 acres	1920 acres acres 1930 acres acres acres	59, 634 36, 783	14, 578 7, 220	12, 307 18, 216	14, 634 9, 047	21, 345 18, 613	12, 295 20, 773	19, 759 19, 633	19 10
$(1 + \epsilon + \epsilon + \epsilon + \epsilon + \epsilon + \epsilon + \epsilon + \epsilon + \epsilon + $	1920acres	49, 315	14, 560	9, 861	17, 169	15, 710	16, 421	18, 966	10
500 to 999 acres	1930acres	52, 619	59, 113	22, 652	37, 582	29, 767	20, 035	46, 457	10 3
	1925acres 1920acres	39, 145 27, 403	8, 702 9, 680	20, 154 23, 218	19, 110 35, 670	34, 070 12, 818 34, 089	19, 474 25, 132	50, 545 37, 222	2
1,000 to 4,999 acres	1930acres 1925acres	79, 198 46, 224	54, 791 2, 880	23, 218 35, 770 57, 002	55, 286 48, 674	45, 083	58, 629 31, 369	95, 023 109, 736	5 14
5.000 acres and over	1920acres 1930acres	43, 802 179, 043	381, 741	43, 890 856, 123 1, 068, 834	69, 211 811, 206	19, 101 245, 280 237, 168	28, 530 147, 548	61, 659 1, 909, 746	2,
1,000 to 4,999 acres	1925acres 1920acres	435, 652 465, 928	315, 504	1, 068, 834   1, 113, 149	706, 363 269, 899	237, 168 86, 067	578, 918 62, 125	109, 736 61, 659 1, 909, 746 1, 975, 148 717, 701	22,
Prop land harvested, by size of farm:						4.5			
Under 3 acres	1929acres 1924acres	64 50	14	114	22 4		3	2	
3 to 9 acres	1929 acres	2, 388	30 7	1, 047 45	61 79	151 23	3 11	94 60	
3 to 9 acres	1929acres	1, 394 5, 996 4, 374	11 34	974 244	303 266	525 83	26 47	222 180	
20 to 49 acres	1929 acres	29, 347	128	2, 463	1, 996 1, 580	2, 399 537	123 139	825 1, 195	5, 4,
50 to 99 acres		30, 090	195	812		1			
50 to 99 acres	1929 acres acres	37, 319 45, 620	35 71	2, 107 696	2, 361 3, 065	2, 295 944	322 460	1, 060 2, 373	9, 10,
100 to 174 acres	1929acres 1924acres	49, 822 46, 343	293 653	2, 217 2, 032	2, 716 4, 025	5, 551 3, 364	1, 083 1, 560	2, 373 2, 943 3, 989	14, 17, 7, 5,
175 to 259 acres	1929 acres acres	20, 602 15, 168	20 161	532 900	2, 250 965	2,897 1,350	83 249	532 1, 390	7, 5.
260 to 499 acres	1929 acres 1924 acres	41, 912 21, 255	223 328	1, 241 1, 667	3, 388 1, 388	6, 533 5, 613	475 1, 582	1, 301 1, 394	9
the state of the state of the state of the state of the state of the state of the state of the state of the state of the state of the state of the state of the state of the state of the state of the state of the state of the state of the state of the state of the state of the state of the state of the state of the state of the state of the state of the state of the state of the state of the state of the state of the state of the state of the state of the state of the state of the state of the state of the state of the state of the state of the state of the state of the state of the state of the state of the state of the state of the state of the state of the state of the state of the state of the state of the state of the state of the state of the state of the state of the state of the state of the state of the state of the state of the state of the state of the state of the state of the state of the state of the state of the state of the state of the state of the state of the state of the state of the state of the state of the state of the state of the state of the state of the state of the state of the state of the state of the state of the state of the state of the state of the state of the state of the state of the state of the state of the state of the state of the state of the state of the state of the state of the state of the state of the state of the state of the state of the state of the state of the state of the state of the state of the state of the state of the state of the state of the state of the state of the state of the state of the state of the state of the state of the state of the state of the state of the state of the state of the state of the state of the state of the state of the state of the state of the state of the state of the state of the state of the state of the state of the state of the state of the state of the state of the state of the state of the state of the state of the state of the state of the state of the state of the state of the state of the state of the state of the s	1824	31, 250	183	965	1, 611		608	797	4.
500 to 999 acres	1924acres	20, 084 38, 306	84 219	595	779 2, 710	8, 363 2, 989 5, 150	932	765 1, 125	
1,000 to 4,999 acres 5,000 acres and over	1924acres_	21, 381	43	2, 930	1, 580	5, 150 4, 694	669 1, 095 280	2, 458 3, 027	1, 4,
		13, 025 24, 920	12	816	1,021	137			

## AGRICULTURE—ARIZONA

COUNTY TABLE III.—VALUE OF FARM LAND AND BUILDINGS, AND IMPLEMENTS AND MACHINERY, 1930, 1925, AND 1920, BY COLOR AND BY TENURE OF FARM OPERATOR

	ITEM (See definitions in Introduction)	THE STAT	E Apac	che Co	chise Co	conino	Gila	Graham	Greenlee
1 2 3	Value of land and buildings, total 1930 dollars 1925 dollars 1920 dollars 1920 dollars	144, 014, 01 172, 325, 3	56 3, 324 17 4, 205 21 3, 622	1, 522 8, 4 5, 696 7, 1 2, 045 8, 9	23, 228 4	, 408, 724 , 427, 970 , 456, 512	1, 698, 285 1, 581, 258 1, 383, 112	8, 012, 090 7, 146, 268 8, 420, 381	1, 272, 197 1, 255, 900 2, 896, 220
4 5	Land (excluding buildings)	160, 853, 77	73 2, 604 35 3, 580	6, 7	96, 089 2	858, 806	1, 131, 890		
6 7 8 9	Land (excluding buildings)	160, 853, 77 126, 788, 33 156, 562, 60 23, 376, 88 17, 225, 68 15, 762, 71 14, 335, 91	35 3,580 06 2,967 83 719 82 624	1,838   1,6 1.876   1.0	73, 185   68, 231	858, 806 756, 105 031, 285 549, 918 671, 865	1, 179, 968 1, 083, 322 566, 395 401, 290	6, 861, 244 6, 151, 098 7, 371, 442 1, 150, 846 995, 170 1, 048, 939 782, 561	1, 001, 897 1, 029, 935 2, 659, 670 270, 300 225, 950 236, 550 185, 360 237
10 11	Farmers' dwellings 1920 dollars 1920 dollars 1930 dollars Farms reporting 1930 number	14, 335, 91	13 482	, 560 1, 1 2, 328 8 , 049	92, 450 55, 780 887	425, 227 309, 775 420	299, 790 369, 040 278	782, 561	236, 550 185, 360
12 13 14	Average values: Land and buildings, per farm	12, 99 13, 33	11	, 302 , 068	9, 136	4, 320	5, 550	10, 697	
15 16	Land and buildings, per acredollarsdollars	17.5	76   10 50   01	, 008 , 748 3. 24 3. 31	7, 428 7, 118 4, 42 4, 01	7, 543 6, 786 3. 10 3. 63	4, 570 4, 786 14. 14 17. 30	8, 057 9, 679 17, 10 29, 22	5, 344 11, 054 23, 06 52, 41
17 18 19 20	Value of implements and machinery 1920 dollars 1930 dollars 1925 dollars 1925 dollars 1920 dollars 1920 dollars	29. 7 10, 413, 81 6, 928, 12 8, 820, 66	70 14 320 23 165	5. 05 , 274 6 , 661 4 , 862 7	8, 92 39, 843 73, 188 17, 062	14. 92 196, 334 241, 725 203, 372	38, 69 193, 710 132, 652	50. 82 507, 071 411, 305	4, 950 5, 344 11, 054 23, 06 52, 41 118, 78 95, 875 76, 133 108, 997
	Value, by color of farm operator:  Land and buildings	174, 684, 91 168, 903, 63	if		28.124 2	385 137	97, 658 1, 672, 800 1, 297, 842	496, 181 7, 999, 090	
21 22 23 24	1920dollars_ Colored 11930dollars_ 1920dollars_	168, 903, 63 9, 545, 73 3, 421, 68	8 11 220	, 305   8, 8 , 078   , 740	26, 124 3, 96, 334 2, 43, 150 8, 000	451, 512 23, 587 5, 000	1, 297, 842 25, 485 85, 270	8, 409, 381 13, 000 11, 000	1, 272, 197 2, 896, 220
25	Values, by tenure of farm operator:  Land and buildings— Full owners————————————————————————————————————	70, 901, 66		ì				,	
26 27	Part owners 1925 dollars dollars	62, 087, 37 38, 482, 00 28, 497, 88	3 (1 1.243)	.400 I 2.9	70, 573 1, 72, 479	899, 250 286, 945	1, 302, 080 1, 007, 075 6, 500	3, 689, 655 4, 084, 603 1, 912, 380	637, 157 841, 250 248 335
25 26 27 28 29 30	1925 dollars 1925 dollars 1930 dollars 1930 dollars 1930 dollars 1925 dollars 1925 dollars 1925 dollars 1925 dollars 1925 dollars 1925 dollars 1925 dollars 1925 dollars 1925 dollars 1925 dollars 1925 dollars 1925 dollars 1925 dollars 1925 dollars 1925 dollars 1925 dollars 1925 dollars 1925 dollars 1925 dollars 1925 dollars 1925 dollars 1925 dollars 1925 dollars 1925 dollars 1925 dollars 1925 dollars 1925 dollars 1925 dollars 1925 dollars 1925 dollars 1925 dollars 1925 dollars 1925 dollars 1925 dollars 1925 dollars 1925 dollars 1925 dollars 1925 dollars 1925 dollars 1925 dollars 1925 dollars 1925 dollars 1925 dollars 1925 dollars 1925 dollars 1925 dollars 1925 dollars 1925 dollars 1925 dollars 1925 dollars 1925 dollars 1925 dollars 1925 dollars 1925 dollars 1925 dollars 1925 dollars 1925 dollars 1925 dollars 1925 dollars 1925 dollars 1925 dollars 1925 dollars 1925 dollars 1925 dollars 1925 dollars 1925 dollars 1925 dollars 1925 dollars 1925 dollars 1925 dollars 1925 dollars 1925 dollars 1925 dollars 1925 dollars 1925 dollars 1925 dollars 1925 dollars 1925 dollars 1925 dollars 1925 dollars 1925 dollars 1925 dollars 1925 dollars 1925 dollars 1925 dollars 1925 dollars 1925 dollars 1925 dollars 1925 dollars 1925 dollars 1925 dollars 1925 dollars 1925 dollars 1925 dollars 1925 dollars 1925 dollars 1925 dollars 1925 dollars 1925 dollars 1925 dollars 1925 dollars 1925 dollars 1925 dollars 1925 dollars 1925 dollars 1925 dollars 1925 dollars 1925 dollars 1925 dollars 1925 dollars 1925 dollars 1925 dollars 1925 dollars 1925 dollars 1925 dollars 1925 dollars 1925 dollars 1925 dollars 1925 dollars 1925 dollars 1925 dollars 1925 dollars 1925 dollars 1925 dollars 1925 dollars 1925 dollars 1925 dollars 1925 dollars 1925 dollars 1925 dollars 1925 dollars 1925 dollars 1925 dollars 1925 dollars 1925 dollars 1925 dollars 1925 dollars 1925 dollars 1925 dollars 1925 dollars 1925 dollars 1925 dollars 1925 dollars 1925 dollars 1925 dollars 1925 dollars 1925 dollars 1925 dollars 1925 dollars 1925 dollars 1925 dollars 1925 dollars 1925	28, 497, 88 39, 845, 19 22, 917, 83	1 1, 947 3 44, 5 722	145 3, 2 125 5 531 2	72, 479 13, 135 79, 496 12, 600	143, 270 899, 250 286, 945 273, 630 507, 114 151, 050	6, 500 86, 900 212, 310 330, 783	1, 912, 380 1, 211, 225 361, 320 138, 000	248, 335 190, 200 15, 000
31	Tenants 1930 dollars dellars	35, 001, 79 30, 510, 92	13	648 8	31, 647	471, 395 104, 040			386, 705 209, 450
31 32 33 34 35 36	Tenants	16, 387, 05 9, 032, 39	2 115, 0 58	800 5 440 3	96, 920 37, 675 76, 190	271, 095 29, 840	177, 395 156, 500 127, 095 85, 800 50, 300 70, 700	2, 048, 735 1, 712, 440 365, 700 149, 200 1, 683, 035 1, 563, 240	209, 450 149, 780 46, 000
35 36	Other tenants	18, 614, 74	5 220, 8 234,	440 8 848 3 180 3	13, 972 20, 730	271, 095 29, 840 200, 300 74, 200	50, 300 70, 700	1, 683, 035 1, 563, 240	236, 925 163, 450
37 38	Full owners 1930 dollars Part owners 1930 dollars	4, 712, 50 2, 224, 68	220,	457 31 227 2	00, 735 28, 570	103, 909 27, 245	162, 515 910	264, 057 106, 237	44, 715 21, 725
38 39 40	Implements and machinery—  Full owners	1, 553, 07 1, 923, 54	8 2,	650 940	16, 490 94, 048	35, 325 29, 855	12, 665 17, 620	8, 425   - 128, 352   -	
41 42	Cash tenants	935, 97 987, 57	1    3,	825 115	15, 733 18, 315	14, 355 15, 500	15, 500 2, 120	22, 640 105, 712	29, 435 20, 475 8, 960
	ITEM (See definitions in Introduction)	Maricopa	Mohave	Navajo	Pima	Pinal	Santa Cruz	Yavapai	Yuma
1 2 3	Value of land and buildings, total 1930 dollars 1925 dollars 1920 dollars 1920 dollars.	104, 900, 930 69, 454, 672 91, 749, 898	1, 910, 420 863, 722 804, 105	2, 861, 828 4, 289, 725 13, 993, 424	7, 740, 995 9, 471, 332 6, 896, 829	13, 698, 912 6, 399, 994 6, 440, 000	2 1, 837, 427 3, 768, 971 2, 046, 938	10, 126, 071 10, 726, 338 8, 543, 213	14, 968, 981 13, 298, 943 14, 168, 310
4 5	Land (excluding buildings)1930dollars		1 661 804	·		12, 499, 367 5, 865, 069		8, 598, 832	13, 656, 581
8 7 8	1925dollars 1920dollars Buildings (including dwellings)1930dollars 1925dollars	93, 287, 718 61, 366, 112 84, 517, 373 11, 613, 212 8, 088, 560	712, 429 661, 785 248, 526 151, 293	2, 238, 776 3, 736, 180 12, 983, 554 623, 052 553, 545 1, 009, 870	6, 210, 014 8, 447, 668 6, 212, 088 1, 530, 981 1, 023, 664 684, 741	5, 802, 138 1, 199, 545 534, 925	3   1,694,448 391,446 347,500	9, 351, 730 7, 482, 278 1, 527, 239 1, 374, 608	12, 134, 753 13, 383, 854 1, 312, 400 1, 164, 190
9 10 11	Farmers' dwellings 1920 dollars 1930 dollars 1930 dollars 1930 dollars 1930 number 1930 number 1930 number 1930 number 1930 number 1930 number 1930 number 1930 number 1930 number 1930 number 1930 number 1930 number 1930 number 1930 number 1930 number 1930 number 1930 number 1930 number 1930 number 1930 number 1930 number 1930 number 1930 number 1930 number 1930 number 1930 number 1930 number 1930 number 1930 number 1930 number 1930 number 1930 number 1930 number 1930 number 1930 number 1930 number 1930 number 1930 number 1930 number 1930 number 1930 number 1930 number 1930 number 1930 number 1930 number 1930 number 1930 number 1930 number 1930 number 1930 number 1930 number 1930 number 1930 number 1930 number 1930 number 1930 number 1930 number 1930 number 1930 number 1930 number 1930 number 1930 number 1930 number 1930 number 1930 number 1930 number 1930 number 1930 number 1930 number 1930 number 1930 number 1930 number 1930 number 1930 number 1930 number 1930 number 1930 number 1930 number 1930 number 1930 number 1930 number 1930 number 1930 number 1930 number 1930 number 1930 number 1930 number 1930 number 1930 number 1930 number 1930 number 1930 number 1930 number 1930 number 1930 number 1930 number 1930 number 1930 number 1930 number 1930 number 1930 number 1930 number 1930 number 1930 number 1930 number 1930 number 1930 number 1930 number 1930 number 1930 number 1930 number 1930 number 1930 number 1930 number 1930 number 1930 number 1930 number 1930 number 1930 number 1930 number 1930 number 1930 number 1930 number 1930 number 1930 number 1930 number 1930 number 1930 number 1930 number 1930 number 1930 number 1930 number 1930 number 1930 number 1930 number 1930 number 1930 number 1930 number 1930 number 1930 number 1930 number 1930 number 1930 number 1930 number 1930 number 1930 number 1930 number 1930 number 1930 number 1930 number 1930 number 1930 number 1930 number 1930 number 1930 number 1930 number 1930 number 1930 number 1930 number 1930 number 1930 number 1930 number 1930 number 1930 number 1930 nu	8, 088, 560 7, 232, 525 7, 397, 193 4, 154	151, 293 142, 320 182, 691 320	1, 009, 870 433, 745 685	718	637, 862 633, 143 880	352, 490 216, 150	1, 060, 935 841, 670 612	784, 456 892, 935 699
12 13	Land and buildings, per farm	22, 819 17, 252	4, 975 4, 153	2, 224 10, 644	10, 226 18, 179 15, 891 8, 15	13, 590 16, 798	15, 384	15, 002 14, 653	19, 365 19, 644
14 15 18	Land and buildings, per acre1930dollars 1930dollars 1925dollars_	23, 840 181, 38 90, 83	6, 185 3, 66 2, 53	41, 036 3. 00 3. 61	11.72	21, 980 35, 53 17, 78	7. 24 5. 65	14, 286 4. 81 4. 87	22, 489 163. 64 126. 83
17 18 19	Value of implements and machinery 1920 dollars 1930 dollars 1925 dollars 1920 dollars 1920 dollars 1920 dollars 1920 dollars 1920 dollars 1920 dollars 1920 dollars 1920 dollars 1920 dollars 1920 dollars 1920 dollars 1920 dollars 1920 dollars 1920 dollars 1920 dollars 1920 dollars 1920 dollars 1920 dollars 1920 dollars 1920 dollars 1920 dollars 1920 dollars 1920 dollars 1920 dollars 1920 dollars 1920 dollars 1920 dollars 1920 dollars 1920 dollars 1920 dollars 1920 dollars 1920 dollars 1920 dollars 1920 dollars 1920 dollars 1920 dollars 1920 dollars 1920 dollars 1920 dollars 1920 dollars 1920 dollars 1920 dollars 1920 dollars 1920 dollars 1920 dollars 1920 dollars 1920 dollars 1920 dollars 1920 dollars 1920 dollars 1920 dollars 1920 dollars 1920 dollars 1920 dollars 1920 dollars 1920 dollars 1920 dollars 1920 dollars 1920 dollars 1920 dollars 1920 dollars 1920 dollars 1920 dollars 1920 dollars 1920 dollars 1920 dollars 1920 dollars 1920 dollars 1920 dollars 1920 dollars 1920 dollars 1920 dollars 1920 dollars 1920 dollars 1920 dollars 1920 dollars 1920 dollars 1920 dollars 1920 dollars 1920 dollars 1920 dollars 1920 dollars 1920 dollars 1920 dollars 1920 dollars 1920 dollars 1920 dollars 1920 dollars 1920 dollars 1920 dollars 1920 dollars 1920 dollars 1920 dollars 1920 dollars 1920 dollars 1920 dollars 1920 dollars 1920 dollars 1920 dollars 1920 dollars 1920 dollars 1920 dollars 1920 dollars 1920 dollars 1920 dollars 1920 dollars 1920 dollars 1920 dollars 1920 dollars 1920 dollars 1920 dollars 1920 dollars 1920 dollars 1920 dollars 1920 dollars 1920 dollars 1920 dollars 1920 dollars 1920 dollars 1920 dollars 1920 dollars 1920 dollars 1920 dollars 1920 dollars 1920 dollars 1920 dollars 1920 dollars 1920 dollars 1920 dollars 1920 dollars 1920 dollars 1920 dollars 1920 dollars 1920 dollars 1920 dollars 1920 dollars 1920 dollars 1920 dollars 1920 dollars 1920 dollars 1920 dollars 1920 dollars 1920 dollars 1920 dollars 1920 dollars 1920 dollars 1920 dollars 1920 dollars 1920 dollars 1920 dollars 1920 dollars 1920 dolla	114. 34 4, 887, 930 2, 960, 310 4, 253, 930	25. 92 161, 388 74, 154 66, 346	11. 53 192, 542 166, 190 270, 072	16, 69 630, 291 517, 816 444, 124	42. 19 1, 008, 163 421, 714 613, 453	13, 59 108, 703 166, 613	9.77 474,376 481,224	246, 66 997, 314 639, 438
20	Value, by color of farm operator: Land and buildings	4, 253, 930 99, 379, 025	66, 346 1, 884, 364			i	1	481, 224 455, 295	702, 835
21 22 23 24	1920dollars Colored 11930dollars	89, 070, 860 5, 521, 905 2, 679, 038	781, 505   26, 056	2, 656, 927 13, 988, 424 204, 901	7, 282, 869 6, 594, 039 458, 126 302, 790	11, 166, 672 6, 425, 000 2, 532, 240 15, 000	1, 813, 177 2, 046, 938 24, 250	10, 113, 011 8, 536, 613 13, 060	14, 538, 081 13, 937, 560 430, 900
24	Volves by tanger of farm energiant	2, 679, 038	22, 600	5, 000	302, 790	15, 000		6, 600	230, 650
25 26	Land and buildings— 1930 dollars Full owners 1930 dollars	41, 174, 057	990, 948 438, 526	1, 053, 750 963, 144	2, 806, 606 2, 221, 842 2, 365, 193 1, 710, 320	4, 858, 295 2, 024, 970	880, 711 1, 808, 340	3, 325, 910	4, 690, 251 4 617 655
27	1925dollars_		245, 632	1, 391, 238 1, 925, 116	2, 365, 193	2, 316, 982 1, 229, 005	317, 869	1, 989, 662	4, 128, 780
20	Part owners 1920 dollars 1930 dollars	34, 604, 455 17, 669, 600 8, 819, 090	153, 544	1, 925, 116	1,710,320		-11-001	2,001,100	2,020,000
26 27 28 29 30	Part owners	17, 669, 600 8, 819, 090 26, 015, 289 7, 169, 485	153, 544 513, 540 64, 562	1, 925, 116 51, 940 631, 237	1, 710, 320 1, 745, 951 4, 788, 700	2, 040, 830 1, 527, 609	297, 169	3, 325, 910 3, 362, 290 1, 989, 662 2, 037, 780 4, 308, 339 4, 649, 428	4, 690, 251 4, 617, 655 4, 128, 760 2, 325, 960 2, 167, 770 2, 495, 250
30 31 32	Part owners	8, 819, 090 26, 015, 289 7, 169, 485 20, 041, 984 18, 861, 642	153, 544 513, 540 64, 562 160, 300 207, 090	51, 940 631, 237 364, 900 770, 228	1, 745, 951 4, 788, 700 823, 245 750, 470	2, 040, 830 1, 527, 609 4, 482, 805 1, 618, 410	341, 678	500 180	3, 982, 200 3, 860, 078
31 32 33 34	Part owners	8, 819, 090 26, 015, 289 7, 169, 485 20, 041, 984 18, 861, 642 10, 091, 257 5, 117, 900	153, 544 513, 540 64, 562 160, 300 207, 090	51, 940 631, 237 364, 900 770, 228 296, 310 693, 190	1, 745, 951 4, 788, 700 823, 245 750, 470 188, 540	2, 040, 830 1, 527, 609 4, 482, 805 1, 618, 410 2, 374, 930 649, 560	341, 678 594, 200 287, 470	500 180	3, 982, 200 3, 860, 078 1, 219, 900
31 32 33 34 35 36	Part owners	8, 819, 090 26, 015, 289 7, 169, 485 20, 041, 984 18, 861, 642 10, 091, 257 5, 117, 900 9, 950, 727 13, 743, 742	153, 544 513, 540 64, 562 160, 300 207, 090 79, 100 151, 780 81, 200 55, 310	51, 940 631, 237 364, 900 770, 228 296, 310 693, 190 68, 590 77, 038	1, 745, 951 4, 788, 700 823, 245 750, 470 188, 540 217, 450 634, 705 533, 020	2, 040, 830 1, 527, 609 4, 482, 805 1, 618, 410 2, 374, 930 649, 560 2, 107, 875 968, 850	341, 678 594, 200 287, 470 448, 650 54, 208 145, 550	502, 160 676, 840 282, 400 428, 640 219, 760 248, 200	3, 982, 200 3, 860, 078 1, 219, 900 579, 750 2, 762, 300 3, 280, 328
31 32 33 34 35 36	Part owners	8, 819, 090 26, 015, 289 7, 169, 485 20, 041, 984 18, 861, 642 10, 091, 257 5, 117, 900 9, 950, 727 13, 743, 742 2, 086, 844 897, 627	153, 544 513, 540 64, 562 160, 300 207, 090 79, 100 151, 780 81, 200 55, 310 121, 945 9, 425	51, 940 631, 237 364, 900 770, 228 296, 310 693, 190 68, 590 77, 038	1, 745, 991 4, 788, 700 823, 245 750, 470 188, 540 217, 450 634, 705 533, 020 267, 565 212, 660	2, 040, 830 1, 527, 609 4, 482, 805 1, 618, 410 2, 374, 930 649, 560 2, 107, 875 968, 850 299, 347	341, 678 594, 200 287, 470 448, 650 54, 208 145, 550 67, 678	502, 160 676, 840 282, 400 428, 640 219, 760 248, 200 269, 154	3, 982, 200 3, 860, 078 1, 219, 900 579, 750 2, 762, 300 3, 280, 328
31 32 33 34 35 36	Part owners	8, 819, 090 26, 015, 289 7, 169, 485 20, 041, 984 18, 861, 642 10, 091, 257 5, 117, 900 9, 950, 727 13, 743, 742 2, 086, 844	153, 544 513, 540 64, 562 160, 300 207, 090 79, 100 151, 780 81, 200 55, 310 121, 945	51, 940 631, 237 364, 900 770, 228 296, 310 693, 190 68, 590 77, 038	1, 745, 991 4, 788, 700 823, 245 750, 470 188, 540 217, 450 634, 705 533, 020 267, 565	2, 040, 830 1, 527, 609 4, 482, 805 1, 618, 410 2, 374, 930 649, 560 2, 107, 875 968, 850 299, 347	341, 678 594, 200 287, 470 448, 650 54, 208 145, 550 67, 678	502, 160 676, 840 282, 400 428, 640 219, 760 248, 200	3, 982, 200 3, 860, 078 1, 219, 900 579, 750 2, 762, 300 3, 280, 328

[&]quot;White" includes Mexicans and "Colored" includes Negroes, Indians, Chinese, Japanese, and all other nonwhite races.

County Table IV.—HORSES, MULES, CATTLE, AND SWINE ON FARMS, 1930, 1925, AND 1920; CHICKENS ON FARMS, 1930; AND CHICKEN EGGS, 1929, 1924, AND 1919

[Other classes of livestock and livestock products are shown in Table IX]

	ITEM (See definitions in Introduction)	THE STATE	Apache	Cochise	Co onino	Gila	Graham	Greenlee
1 2 3 4 5 6 7 8 9 10 11 12 13 14 15 16	Horses on farms, Apr. 1, 1980, total	79, 099 2, 411 829 5, 648 1, 721 5, 537 1, 531 66, 103 9, 550 77, 288 111, 601 1 136, 167 17, 674 23, 637 93, 927 101, 323	11, 70s 69 576 234 641 236 10, 366 1, 284 11, 583 14, 131 17, 751 2, 391 1, 438 11, 740 10, 779	3, 971 110 49 244 109 250 98 3, 367 5, 596 7, 539 737 1, 417 6, 259 6, 122	6, 640 115 45 266 130 236 115 6, 023 651 6, 525 16, 678 15, 105 2, 734 1, 558 13, 944	9, 770 255 21, 1, 124 38 7, 267 231, 19, 515 5, 838 4, 533 660 5, 269 3, 878	3, 104 89 39 148 70 137 02 2, 790 534 4, 605 4, 964 474 907 4, 131 4, 057	1,783 56 14 120 37 108 29 1,499 1,727 3,174 13,763 410 2,620 2,953
17 18 19 20 21 22 23 24 25 26 27 28 29 30 31	Mules on farms, Apr. 1, 1930, total	11, 310 48 28 224 90 321 99 10, 717 3, 342 11, 262 12, 134 11, 992 948 1, 504 11, 186 10, 428	528 1 1 5 2 13 5 500 228 527 350 390 21 149 329 241	585 3 2 8 6 10 9 9 558 2223 582 817 890 93 1175 724 715	516 3 1 4 3 3 11 4 488 176 513 787 606 89 51 608	311 1 7 5 13. 8 290 106 310 397 210 29 14 368 196	270 4 4 16 12 7 4 243 100 286 284 285 34 19 250 268	234 2 1 8 2 7 4 217 86 232 335 240 37 21 298 219
33 34 35 38 37 38 39 40 41 42 44 45 46 47	Farms reporting horses and (or) mules, 1930	10, 393 8, 777 695, 118 62, 617 4, 585 80, 645 3, 104 85, 441 4, 492 15, 570 2, 170 35, 996 1, 097 26, 182 545	1, 302 538 35, 495 2, 083 244 6, 575 210 4, 044 272 600 122 2, 388 95 534 41	658 837 92, 935 10, 564 577 12, 198 12, 790 569 1, 951 317 5, 202 111 2, 019	669 519 26, 570 1, 367 1, 367 159 2, 736 169 481 99 1, 518 52 1, 111 25	236 296 117, 251 11, 961 178 14, 159 16, 154 17, 387 168 3, 359 116 3, 566 79 1, 042	559 734 43,750 4,074 5,031 188 5,352 200 840 105 53 940 31	201 218 38, 500 1, 490 92 3, 787 109 893 63 3, 714 26 220 14
48 49 50 51 52 53 54 55 56 57 58	Heifers born in 1928 (2-year-olds)—  Kept mainly for milk production  Cows and heifers born before 1928—  Kept mainly for milk production  Cows and heifers born before 1928—  Kept mainly for milk production  Mumber  farms reporting  Kept mainly for beef production  Outle on farms, Apr. 1, born before Jan. 1, 1930  Cattle on farms, Apr. 1, 1925  Cows and heifers 2 years old and over—  Kept mainly for milk production, 1925  Number  1920  Number  Kept mainly for milk production, 1925  Number  1920  Number  1920  Number  1920  Number  1920  Number  1920  Number  1920  Number  Number  1920  Number  1920  Number  Number  1920  Number  1920  Number  Number  Number  Number  Number  Number  Number  Number  Number  Number  Number  Number  Number  Number  Number  Number  Number  Number  Number  Number  Number  Number	8, 402 1, 688 62, 388 1, 669 32, 978 5, 545 285, 099 3, 278 632, 601 1, 068, 727 821, 918	306 103 2, 718 141 724 217 15, 523 451 33, 412 66, 443 45, 850 310	667 103 6, 736 284 2, 029 444 38, 770 440 82, 371 91, 616 88, 909 2, 131	120 54 3, 477 89 533 155 12, 885 12, 885 25, 203 89, 490 45, 208	122 44 17, 805 96 726 149 47, 124 105, 220 85, 678 62, 690	352 105 3, 900 79 1, 520 20, 319 113 39, 676 82, 478 50, 939	96 30 4, 793 48 387 133 19, 443 83 37, 010 49, 496 65, 200
60 61 62 63 64 65 66 67 68 69 70 71 72	Swine on farms, Apr. 1, 1930, totalnumber  Pigs born between Jan. 1 and Apr. 1, 1930number  Sows and gilts farrowing bet. Jan. 1 and June 1, 1930number  Other swine born before Jan. 1, 1930number  Swine on farms, Apr. 1, born before Jan. 1, 1930number  Swine on farms, Jan. 1, 1925number  1920number	31, 619 581, 123 429, 480 23, 782 8, 494 710 2, 598 586 12, 690 1, 272 15, 288 19, 234 49, 599	35, 773 19, 851 697 222 47 79 39 396 151 475 688 858	2, 409 56, 506 51, 141 1, 215 506 70 128 45 581 111 709 1, 168 4, 059	398 49, 565 23, 014 650 163 11 75 14 412 55 487 597 961	213 46, 476 33, 039 1, 218 484 49 172 53 562 62 784 933 1, 978	2, 362 2, 037 46, 931 27, 740 963 437 60 99 34 427 116 526 1, 554 4, 216	348 28, 688 38, 404 617 225 29 59 25 333 59 392 763 1, 299
73 74 75 76 77 78 80 81 82 83 84 85 86 87 88 90 91	CHICKENS AND CHICKEN EGGS  Chickens over 3 months old, on farms, Apr. 1, 1930	576, 243 7, 664 5, 881, 086 3, 740, 638 2, 524, 832 3, 604, 665 3, 673 1, 220, 387 287, 275 7, 587 997, 006 7, 585 765, 853 569, 325 438, 356 3, 029 147, 519 631, 682 1, 557	10, 224 321 87, 082 36, 166 38, 266 42, 776 10, 677 .5, 405 320 13, 677 .7, 943 10, 082 7, 943 1, 710 4, 899 30	59, 068 668 542, 517 323, 891 225, 888 428, 265 388 31, 120 665 103, 218 670 83, 816 62, 763 33, 816 52, 763 33, 13, 744 85, 947	18, 742 198 119, 074 72, 892 43, 007 84, 287 97 11, 177 6, 924 19, 981 190 11, 973 8, 988 7, 758 7, 758 7, 1, 051 13, 115	13, 378 212 101, 655 60, 339 20, 009 70, 043 7, 473 2, 220 7, 473 212 22, 409 11, 640 4, 961 4, 961 4, 566 24	38, 414 445 320, 993 172, 806 150, 529 252, 393 79, 913 19, 581, 435 56, 534 416 55, 353 46, 332 24, 249 174 14, 498 36, 851 78	10, 608 187 86, 460 53, 107 34, 472 66, 405 98 10, 704 5, 472 18, 608 18, 608 18, 450 10, 814 8, 984 93 3, 667 9, 875

¹ Includes animals not classified by age.

COUNTY TABLE IV.—HORSES, MULES, CATTLE, AND SWINE ON FARMS, 1930, 1925, AND 1920; CHICKENS ON FARMS, 1930; AND CHICKEN EGGS, 1929, 1924, AND 1919—Continued [Other classes of livestock and livestock products are shown in Table IX]

===	ITEM (See definitions in Introduction)	Maricopa	Mohave	Navajo	Pima	Pinal	Santa Cruz	Yavapai	Yuma
1 2 3 4 5 6 7 8 9 10 11 12 13 14 15	DOMESTIC ANIMALS  Horses on farms, Apr. 1, 1930, total	9, 890 264 172 487 267 448 195 8, 691 2, 294 2, 626 13, 854 16, 635 1, 805	2, 950 95 26 281 70 303 78 2, 301 280 2, 885 3, 164 1, 048 276 2, 556 2, 556	10, 790 638 140 902 303 909 291 1, 098 10, 152 14, 731 27, 179 4, 230 4, 862 10, 501 22, 317	7, 309 251 93 754 177 705 149 5, 599 5, 18 7, 058 14, 647 23, 729 1, 501 7, 521 13, 146 16, 208	4, 507 133 80 266 129 266 104 3, 842 769 4, 374 4, 928 3, 412 1, 187 553 3, 741 2, 859	1, 339 40 12 104 41 106 35 1, 089 157 1, 299 2, 039 2, 373 339 459 1, 720	3, 267 177 32 239 51 213 52 2, 638 4,943 5, 743 340 1, 157 4, 603 4, 688	2, 581 68 37 137 66 91 49 2, 290 2, 511 2, 553 2, 593 235 374 2, 619
17 18 19 20 21 22 23 24 25 20 27 28 29 30 31 32	Mules on farms, Apr. 1, 1930, total	13, 988 3, 721 5 4 20 111 27 13 3, 669 1, 023 3, 716 4, 906 5, 096 478 4, 651 4, 618	112 154 2 2 1 178 75 184 251 73 47 4 204 204	641 1 1 25 10 15 5 600 221 640 521 640 83 25 438 615	1, 366 1, 366 13 4 113 38 165 1, 075 297 1, 353 875 971 113 396 762 575	795 12 7 3 2 4 3 776 234 783 674 418 55 16 619	230 5 2 5 3 220 47 230 246 350 9 22 237 328	427 2 1 2 1 15 2 408 194 425 490 525 39 30 451 495	1, 502 1 4 1 21 6 1, 476 332 1, 501 1, 208 44 1, 157 1, 134
33 34 35 36 37 38 39 40 41 42 43 44 45	Farms reporting horses and (or) mules, 1930	2, 723 3, 035 78, 569 9, 026 1, 401 7, 743 550 10, 335 1, 288 1, 598 1, 598 1, 598 1, 598 1, 598 1, 598	295 148 17, 157 1, 417 135 1, 552 135 1, 747 175 391 83 601 65	1, 116 352 37, 890 4, 703 430 3, 532 379 3, 746 440 766 185 1, 806 184 611	553 384 89, \$21 4, 722 287 10, 368 344 2, 011 186 4, 592 110, 174	818 328 22, 037 2, 030 222 3, 024 145 2, 510 174 475 91 1, 357 455 1, 002	169 223 30,426 2,407 4,220 119 4,413 129 527 84 1,238 30 1,710	480 614 56, 807 5, 857 4, 999 196 5, 731 250 1, 425 1, 624 83 528	7,910 810 132 731 77 834 145 263 57 359 222
46 47 48 49 50 51 52 53 54 55 56 57	Heifers born in 1928 (2-year-olds)—  Kept mainly for milk production  Kept mainly for beef production  Cows and heifers born before 1928—  Kept mainly for milk production  Cows and heifers born before 1928—  Kept mainly for milk production  Kept mainly for beef production  Cattle on farms, Apr. I, born before Jan. I, 1930  Cattle on farms, Jan. I, 1925  Cattle on farms, Jan. I, 1920  Cattle on harms, Jan. I, 1920  Cattle on harms, Jan. I, 1920  Cattle on harms, Jan. I, 1920  Cattle on harms, Jan. I, 1920  Cattle on harms, Jan. I, 1920  Cattle on harms, Jan. I, 1920  Cattle on harms, Jan. I, 1920  Cattle on harms, Jan. I, 1920  Cattle on harms, Jan. I, 1920  Cattle on harms, Jan. I, 1920	61 4, 760	39 20 1,803 112 317 101 8,946 15,740 72,121 7,860	90 348 101 3, 110 292 1, 091 241 18, 187 506 33, 187 51, 536 63, 568	71 512 68 7, 708 203 1, 742 187 37, 869 357 85, 367 85, 367 86, 367 81, 217 64, 423	28 360 54 1, 333 51 1, 397 267 8, 559 240 20, 007 60, 573 46, 000	213 29 1, 821 62 631 77 13, 246 28, 019 31, 654 28, 060	353 79 4, 966 102 1, 387 320 29, 937 50, 950 169, 768 140, 344	15 164 68 316 13 914 389 2, 625 36 7, 094 21, 445 5, 788
58 59 60 61 62 63 64 65 66	Cows and neners 2 years of an over-   Kept mainly for milk production, 1925	18, 809 20, 421 26, 506 32, 119 9, 243 3, 261	114 145 43,004 4,463 660 231	610 525 28, 607 35, 095 1, 070 450 62	1, 808 905 59, 645 35, 339 1, 840 564 36	791 876 31, 655 24, 274 1, 817 649 45	717 382 19, 525 14, 287 365 181 18	1, 868 1, 332 101, 100 88, 900 2, 028 646	1,466 921 8,142 1,814 1,399 475 41
65 66 67 68 69 70 71 72	Sows and gilts farrowing bet. Jan. 1 and June 1, 1930	986	15 345 34 429 341	124 67 496 134 620 729 1, 182	132 23 1,144 44 1,276 1,407 1,796	266 54 902 79 1, 168 1, 944 5, 948	50 12 134 28 184	213 44 1,169 99 1,382 1,069	793 58 924
73 74 75 76 77 78 80 81 82 83 84 85 86 87 88 90	CHICKENS AND CHICKEN EGGS  Chickens over 3 months old, on farms, Apr. 1, 1930	1, 485 897, 512 118, 040 2, 947 431, 577 2, 955 356, 205 304, 885 178, 456 1, 122 81, 645 230, 614	63, 060 12, 953 10, 638 33, 395 851 3, 984 181 13, 053 1,85 4, 217 5, 095 42 42 9, 025	11, 765 224 105, 108 69, 236 50, 400 72, 495 166 13, 777 6, 513 276 21, 439 12, 975 11, 454 11, 511 1, 511 2, 264 19, 765 64	68, 069 391 599, 009 388, 395 103, 078 543, 204 49, 030 33, 304 120, 429 407 62, 407 21, 602 68, 884 68, 884 18, 355 118, 355	23, 481 592 181, 290 133, 886 69, 615 101, 160 180 39, 859 426, 848 26, 848 26, 848 15, 131 11, 053 174 2, 914 11, 044	158 70, 538 56, 014 43, 842 51, 033 01 20, 484 4, 049 158 13, 195 10, 876 6, 033 54 3, 207 8, 744	520 866, 367 290, 912 130, 995 273, 649 226 48, 743 21, 346 510 72, 069 511 53, 933 33, 824 34, 867 200 10, 409 56, 443	5384 233, 873 163, 354 105, 804 166, 220 243 38, 213 50, 719 545 38, 293 20, 953 17, 229 214 4, 352 22, 419

¹ Including estimates for incomplete reports.

COUNTY TABLE V.—ACREAGE OF GRAIN AND FORAGE CROPS, HAY CROPS, COTTON, AND POTATO CROPS, 1929, 1924, AND 1919, WITH PRODUCTION AND NUMBER OF FARMS REPORTING, 1929

[Additional crops are shown in Tables VI, VII, and VIII]

¹ Not exactly comparable, see text, p. 5.

² See text, "Hay," p. 5.

^{*} Less than 1 acre.

COUNTY TABLE V.—ACREAGE OF GRAIN AND FORAGE CROPS, HAY CROPS, COTTON, AND POTATO CROPS, 1929, 1924, AND 1919, WITH PRODUCTION AND NUMBER OF FARMS REPORTING, 1929—Continued

[Additional crops are shown in Tables VI, VII, and VIII]

ITEM (See definitions in Introduction)	Maricopa	Mohave	Navajo	Pima	Pinal	Santa Cruz	Yavapai	Yur
Grain and forage crops: CROPS Corn, total	2,763	161	7, 084	1, 369	799	1, 255	2, 153	
Harvested for grain farms reporting acres	330 502	35	640 4, 797	1,309 197 243	112 450	61 822	201 1,066	
bushels	9,511 172	1, 110	53, 196 512	3, 841 85	7, 277 82	12, 276 44	17, 780 127	1
Cut for silageacres	1,316		1,004	581	47 520	80 360	54	
tons farms reporting	12,636 51		5, 076 108	5, 678 21	2	3	170 4	
Cut for fodder     acres       Hogged or grazed off     acres       Corn, total     .acres	437 508	91 12	1, 138 145	461 84	106 196	154 199	755 278	
Wheat threshed, total 1929 acres	2,698 10.266	151 25	8, 065 148	2, 313 120	469 2, 163	1, 581	3, 594 191	
bushels_ Winter wheat	259, 378	380	3, 401	1, 225 120	35, 575		2, 257 122	
bushels	8, 496 214, 301	260		1, 225	1, 774 30, 048		1,065	
farms reporting Spring wheat, other than durum or macaroniacres	419 1,659	12 12	123		156 356		5 69	
bushels farms reporting	42, 314 39	120	3, 038 39		4, 719 26		1, 192 3	
Durum or macaroni wheatacres bushels	111 2,763		25 363		33 808			
farms reporting Wheat, totalacres	9, 460	62	253	12, 405	5, 614	76	34	
Oats threshed 1919 acres 1929 acres	17, 866 483	84	1, 112 432	612	6, 223		348 125	
bushels farms reporting	11, 204 20		11, 560 48				3, 169	
1924acres	744 1, 257	26	494 1, 409	57	15		244	
Oats cut and fed unthreshed 1929 farms reporting farms	1, 257 394 36	5	1, 409 168 29		2 2		548 104	
tarms reporting	439	21	813	25	1 42	127	7 85	
hushels!	5, 337 162, 999	120	15 470	91 2,650	838 21, 047	60 60	43 1, 073	
farms reporting	149 10, 140	1 28	6	2 45	36 3,411	46	3 45	
1924	12, 595	102	12 30	89	2, 425	10	444	
iarms reportingi			450 1					
1924acres 1919acres	4 17	6						
Hay crops, total 2acres_	61, 009	658	•			1 410	7 900	
tons 1924acres	165, 929 68, 998	1,326 941	2, 914 4, 716 3, 306	4, 626 10, 944 6, 424	5, 482 10, 771	1, 419 1, 958	7, 389 15, 576	1 8
1919acres	72, 450	1, 180	3, 659	7,629	6,360 11,031	2, 504 3, 302	8, 630 8, 059	1
Timothy and (or) timothy and clover mixedacrestons			178 228		*********	30 30		
farms reporting	479	10	16 32	58	385	1		
1924 acres 1919 acres Clovers—red, alsike, and mammoth			281 32	101			32	
tons- farms reporting-			43					
			26					
tons			207 303	22 30			10 18	
farms reportingacres	43		25 354	4 10			4 66	
1924   acres   1919   acres   2019   acres   2019   acres   2019   acres   2019   acres   2019   acres   2019   acres   2019   acres   2019   acres   2019   acres   2019   acres   2019   acres   2019   acres   2019   acres   2019   acres   2019   acres   2019   acres   2019   acres   2019   acres   2019   acres   2019   acres   2019   acres   2019   acres   2019   acres   2019   acres   2019   acres   2019   acres   2019   acres   2019   acres   2019   acres   2019   acres   2019   acres   2019   acres   2019   acres   2019   acres   2019   acres   2019   acres   2019   acres   2019   acres   2019   acres   2019   acres   2019   acres   2019   acres   2019   acres   2019   acres   2019   acres   2019   acres   2019   acres   2019   acres   2019   acres   2019   acres   2019   acres   2019   acres   2019   acres   2019   acres   2019   acres   2019   acres   2019   acres   2019   acres   2019   acres   2019   acres   2019   acres   2019   acres   2019   acres   2019   acres   2019   acres   2019   acres   2019   acres   2019   acres   2019   acres   2019   acres   2019   acres   2019   acres   2019   acres   2019   acres   2019   acres   2019   acres   2019   acres   2019   acres   2019   acres   2019   acres   2019   acres   2019   acres   2019   acres   2019   acres   2019   acres   2019   acres   2019   acres   2019   acres   2019   acres   2019   acres   2019   acres   2019   acres   2019   acres   2019   acres   2019   acres   2019   acres   2019   acres   2019   acres   2019   acres   2019   acres   2019   acres   2019   acres   2019   acres   2019   acres   2019   acres   2019   acres   2019   acres   2019   acres   2019   acres   2019   acres   2019   acres   2019   acres   2019   acres   2019   acres   2019   acres   2019   acres   2019   acres   2019   acres   2019   acres   2019   acres   2019   acres   2019   acres   2019   acres   2019   acres   2019   acres   2019   acres   2019   acres   2019   acres   2019   acres   2019   acres   2019   acres   2019   acres   2019   acres   2019   acres   2019	52		87				20	
tons	57, 841 160, 099	419 963	1, 464 3, 062	1,888 6,804	2, 902 8, 005	146 348	4, 921 12, 432	3
farms reportingacres	1, 703 60, 955	57 484	193 2, 320	89 1,845	109 2, 760	7 518	208 4,596	1
Other tame grasses 1919 acres 1929 acres	66, <b>0</b> 71 <b>938</b>	810 71	1,894 139	1,790 1,170	6, 469 249	243 143	3, 922 610	
tons farms reporting	2, 006 79	138	126 17	2,472 17	509 15	223	973	
1924acres	3, 118 3, 169	126 131	72 280	1, 134 514	828 169	370	18 829	
Wild grasses cut on farms 1919 acres tons	100	35 37	243	294 360	955	1, 063 770	1,003 884	
farms reporting	11	2	147	18	851 12	963 29	872 34	
1972	271 276	20	372 462	185 23	4 2	16 774	820 1,467	
tons	2, 125 8, 646	133 188	651 807	1, 252 1, 278	1, 365 1, 383	330   394	964 1, 281	
farms reporting 1924acres	121 4, 139	11 321	131 130	64 3, 192	44	1,600	76 2, 319	
Annual legumes saved for hay 1919 acres acres	2, 726	219	655	5, 025	2, 383 4, 144 11	1, 214	1, 590	
forms reporting	10				23			
	156			267	247	8	25	
Cotton, lintacres	136, 195	55		7, 951	17,718	185		32
bales	88, 544 2, 047	2	**********	4,773 71	11,751   291			30
1924	121, 620   75, 062	69		7, 089 804	8, 314 2, 420			29 27
	45, 959	23		2, 362	5, 948			18
Potatoes (Irish or white) 1929 acres bushels	354 44, 198	3 229	100	65	17	3	105	
farms reporting 1924acres	57	6	7, 423	8, 221	1,412 10	104	10, 503 54	
1924 acres 1919 acres Sweetpotatoes and yams 1929 acres	90	8	86 134	94 29	7 5	12 33	85 399	
bushels	371 41, 205		150	8 696	19 944	28 1, 026	34 2, 519	
farms reporting	66 117	i	1	8 13	6 13	3 4	22 17	
1919acres								

¹ Not exactly comparable, see text, p. 5. 2 See text, "Hay," p. 5.

### AGRICULTURE—ARIZONA

COUNTY TABLE VI.—VEGETABLES HARVESTED FOR SALE—ACREAGE, VALUE, AND NUMBER OF FARMS REPORTING, 1929; AND ACREAGE, 1919¹
[This table does not include vegetables grown under glass. Additional crops are shown in Tables V, VII, and VIII]

VEGETABLES HARVESTED FOR SALE   1929	4, 370, 438 6, 060	100	823				1
value of crops. dollars.   1919	4, 370, 438 6, 060					1	
1929	- 0,000	11,899	85,728 472	73 13, 936 59	95 9, 862 93	8, 727 94	16, 4
value of cropdollars.  (arms reporting. 1919acres. acres. 1929acres. yalue of cropdollars.	. 351	154 1	2	2	ī		(2)
eans (snap or string)acres_ value of crop_dollars_	_ 39, 370 _ 59	67 5	375 14	165 2	125 1		
Value of crop_conars_	_ 277	7	7 30 4, 364	1 545	3 220	2 146	7
farms reporting 1919 (green beans)acres	259	404 25	4, 304 57	1, 545 11 2	5 2	4	
eets	_ 15		1 106				(²)
farms reporting.	_ 24		4				********
abbages	. 322	10 2, 045	57 6, 183	2, 250	285		4,
farms reporting_ 1919acres_	233 163	29 1	47 43	10	4	2	
antaloupes and muskmelonsacres_ value of crop_dollars_	1,047,956	195	82 7, 417	475	700	19 1,530	:
farms reporting 1919acres	463 3, 300	14 48	57 41	3	3 2	5	
arrotsacres_	155	3	7		1 125		:
value of crop_dollars_ farms reporting_	_ 80	219 15	2,615 18		. 2		•
auliflower 1919 acres	_ 165		60 5 016				
value of cropdollars_ farms reporting	10, 040 19 728	9	5, 916 5 157	1,000	3	6	•
orn, sweet		479 32	8,743 69	931 17	190	245 5	
1919	191 110	(2)	24 9	(7)	7 2	(*) 3	
value of cropdollars_ farms reporting_	_ 26,080	37	1,434 24	60	625	55 3	
ettuceacres	- 60 23, 979	3	6 93	1	1 9	(2)	
value of crop_dollars_	_ 2, 658, 191	347 15	1,928 11	215	1,000	33	
1919acres_	1		1		2	1	
kraacres_ value of cropdollars_	_ 970		(²) 40 1				
farms reporting	1 179		43	2	4		
nions (dry)scree_ value of cropdollars. farms reporting_	_i <b>26.</b> 952 i	266 16	7,675 46	355 2	430	316 3	1,
1919acres			10 5	1 .			
value of crop_dollars_	2, 691 19		1,231	102			
value of crop_dollars_ farms reporting arsnips1929acres	2 340		(³) 30		200		
eas (green)acres_	256	i	1 4	3	3	(²) 35	
value of cropdollars_ farms reporting_	12, 285	118 11	361 7	320 4	215 3	1	
1919acres_	1	22	1				İ
eppers (including pimentos)1929acres_ value of cropdollars_	15, 638 83	2, 620 29	1,090 11				
farms reporting 1919 acres umpkins 1929 acres	_ 66	20	i			18 4	
umpkins	1, 263	40				100	
1919	- 45 148	(2)	5 5		10 2	(1)	
value of crop_dollars_ farms reporting_	_  97	48 3	845 11		95 -2	`´ 20 1	
quashesacres_ quashesacres_	_ 49	2					
value of cropdollars_ farms reporting_	_1. 83	547 5	168 4				
omatoes 1919 acres 1929 acres	437	6 390	81 14, 268	4, 000	1, 012	14 1,076	*********
value of cropdollars_ farms reporting_ 1919area	401	350 24	83 22	11	11 4	10	
urnips 1929 acres		1	1	- 1		4	1
value of crop_dollars_ farms reporting_	3, 118	100	108 3			100	
7 stermelons 1919 acres	13 1, 468	14	1 104	3	17	55	
value of crop_dollars_ farms reporting_	121, 961 721	1, 142 30	8,656 80	310 7	1, 150 5	4, 253 24	4,
1919acres_	1, 078	60	119	31	24	35	
fixed vegetablesacres_ value of crop_dollars_	521 120, 318	2, 369	71 11,889	1,685	3, 490	668 668	1,
farms reporting	176	11 46	38 178	5	5 35	6 25	
ther vegetables 2 1929 acres.  value of crop_dollars.	91 14, 237	2 468	2 287			1 150	

¹ Where less than 1 acre was grown in a county in 1919, no acreage is shown for that year.

Less than I acre.
Not including white potatoes or sweetpotatoes and yams.

COUNTY TABLE VI.—VEGETABLES HARVESTED FOR SALE—ACREAGE, VALUE, AND NUMBER OF FARMS REPORTING, 1929; AND ACREAGE, 1919 — Continued

[This table does not include vegetables grown under glass. Additional crops are shown in Tables V, VII, and VIII]

	(See defini	ITEM itions in Intro	duction)	Maricopa	Mohave	Navajo	Pima	Pinal	Santa Cruz	Yavapai	Yum
		HARVESTED									
Total			value of crops_dollars_ 1919acres_	30, 861 3, 142, 349 4, 162	12, 611 26	32,869 80	608 61,314 242	1, 907 295, 122 321	38 3, 590 29	431 54, 524 155	621,
Asparagus			value of cropdollars farms reporting	23, 776 20			17 5,675 4 5	165 8, 126 3	$125 \\ 2$	691 6	
Beans (snap or stri	n <b>g</b> )		1919 acres 1929 acres value of crop_dollars farms reporting	10 24 2,860 17	2	63 3,277 24	13 1,387 17	30 1, 696 19	6 311 7	81 4, 101 53	
Beets			1919 (green beans) _acres 1929acres value of cropdollars	19 13 1,555		67	32	2		3	
Cabbages	•		farms reporting	15 10 128 22, 057	(²) 80	1 10 2,230	8 862	7 555	4 395	27 6, 506	
Cantaloupes and n	uskmelon	s	farms reporting	33 55 8, 456 846, 189	2 23 2,753	33 2 31 3,871	7 1 48 5,026	5 4 15 1,595	4	37 32 26 3,390	1 173
			farms reporting 1919acres	191 2, 969	21 21 2	73 4	17 9	11 193		30	110
Carrots			value of crop_dollars_ farms reporting_	9, 965 20	1, 105 3	561 10	(2) 15 2 2	50 1		7 1,404 6	24
Cauliflower			1909 acres 1929 acres value of crop_dollars farms reporting	93 7, 625 7						1 150 3	
Corn, sweet			value of crop_dollars_ farms reporting_ 1919acres_	287 17, 108 76 72	7 407 5	2,892 69 19	5, 077 28 24	28 1, 263 15 2	272 4 2	99 6, 115 52 20	: -
Cucumbers			value of crop_dollars_ farms reporting_ 1919acres_	74 20, 069	3 458 5	3 368 14	197 6 1	4 455 7	1 31 5	1, 569 20	rga (
Lettuce		''	value of crop_dollars_	20, 168 1, 992, 592 260	1 105 2	1 120 5	3, 402 8	1, 457 257, 922 24	7 1, 525 3	10 1, 652 14	39
Okra			1919 acres  1929 acres  value of crop_dollars	219 5 930			4	58		3	
Onions (dry)	. \$ 		farms reporting	68	1	2	1 21	10	1	8	
Onions (green)	· · · · · · · · · · · · · · · · · · ·		value of crop_dollars	10, 215 49 21 9	4	550 19 1	2,809 12 18	700 10 3	206 2 3	1, 268 17 7 1	. 1944
Parsnips		1	value of crop_dollars_ farms reporting 1929acres	1, 135 7		1 110				200	
Peas (green)	1.0		value of crop_dollars			2 211	10 340	5 282		3 269	
Peppers (including	z nimantos	<b>3</b>	farms reporting	31 6		8	13 4 26	7 2		3 - 1 1 · 8	
z oppera (mondum	S Dimencos	//	value of crop_dollars_ farms reporting_ 1919acres_	4, 201 9		900	4, 465 14 25	67 3 2		1, 995 12 1	
Pumpkins		· · · · · · · · · · · · · · · · · · ·	value of crop_dollars_ farms reporting_ 1919acres_	100 2		603 5	270 14 7	85 2 5	3	5	tatata'
Spinach	·		value of cropdollars farms reporting 1919acres	52 8, 435 35 27		95 3	7,620 12	657 10	203 2	5 8 995 10	
Squashes		- 1	value of cropdollars farms reporting	1, 769 12		16 1,265 52	3 502 4	2 60 1		409 4	
Tomatoes	Nimal - 44 :		1919 acres 1929 acres value of crop_dollars farms reporting	36, 824 86	6 1,818 18	13. 14 3,115 35	1 24 3,006 18	19 2, 288 16	1 6 332 8	2 54 12, 122 55	
Turnips.		· · · · · · · · · · · · · · · · · · ·	1919 acres	33 20		2 230	9	6	5 1 50	15 5 300	
Watermelons			value of crop. dollars_farms reporting_1919acres_1929acres_	1,995 8 12 612	30	3 89	206	57	1	2 59	
##. ##.		to Albana	value of cropdollars farms reporting 1919aeres	54,657 175 523	3,880 32 6	7,898 110 15	7, 236 119 79	5, 918 27 42	110 3 11	4, 832 46 41	11
Mixed vegetables	1943 ye. <b></b>	i Pakai <del> </del>	1929acres value of crop_dollars farms reporting	157 62, 595 22	9 1,575 5	33 4,406 40	13, 425 7	9, 303 14	(2) 30 1	3, 290 8	:
Other vegetables 1_			1919acres	114 41	17	22 1	16	6 31 4 100		11 13 3, 266	
	i i sa etak		value of crop_dollars 1919acres	5, 866 6		100	4	4, 100		o, 200	

¹ Where less than 1 acre was grown in a county in 1919, no acreage is shown for that year. 2 Less than 1 acre. 1 Not including white potatoes or sweetpotatoes and yams.

# COUNTY TABLE VII.—SPECIFIED CROPS, SWEETCLOVER FOR PASTURE, FARM GARDENS, FOREST PRODUCTS, AND NURSERIES AND GREENHOUSES, 1929

[Additional crops are shown in Tables V, VI, and VIII]

<del>-</del>		(See definitions		· <del>·</del>	·-··-	STATE			nino			1
Annual legum	es:		PS, 1929			1,40	1000					
					_farms reporting_	25 26		19	1		.	
	1.1.1			grown with	other crops_acres_	20		19	0 2			
Sovbeans.	for all nurnoses	1	er e		bushels	491		460 1				
				g	own alone_acres	17 81		2		2 14	i	
Cowpeas,	for all purposes.				farms reporting	12		15 4		60	1 6	
				gı	farms reporting rown alone_acres_ other crops_acres_ bushels farms reporting_ rown alone_acres_ farms reporting_ rown alone_acres_ bushels_ bushels_	44 354		2 34			-	
Canada, n	iarrowiat, Scotcl	h, and other ripe	field peas 1		farms reporting	2 2		- 1 i				
2.4				gı	rown alone _acres_ bushels _ _farms reporting _ rown alone _acres _ _farms reporting _ _farms reporting _ rown alone _acres _ other crops _acres _ bushels _	24		12				
. Navy, pin	to, kidney, Lim	a, and other ripe	e neid beans	gı	tarms reporting rown alone_acres	750 5,375	116 392	114 1,151	61 1,705	26 168	23 220	
				grown with o	other crops_acres_	196 43, 886	28 3,357	9, 221	18 19, 273	1, 201	1, 658	
Other field cro	ps:				acres_	40,000	0,007	0,221	10, 210	1, 201	1,008	<b>†</b>
					hucholo	102		60		1 12		
Sweet sorg	hum, or sorgo, h	arvested for sim	m.		farms reporting	3 42		1		1		
2000 101 1	, 5. 50, 50, 11	, , , , , , , , , , , , , , , , , , , ,			farms reportingacresgallonslarms reporting	2, 487		40			205	
Broomcorn	1		**********		farms reporting	26 23						
		$x = x_1 + x_2 + x_3 + x_4$		1 - 111 -	pounds farms reporting acres bushels farms reporting acres	8,600						
Sorghums	harvested for gra	ain			acres	8, 401 215, 367		750 14,027		83	254	
			1.3.14		farms reporting	691		64	86	1, 275 8	27	
Sorghums	cut for silage, ha	y, or fodder			acres tons	8, 480 23, 900	49	1,113 1,354	86 106	516 887	219 378	1
Pon corn	1. 1. 1. 1. 1. 1. 1. 1. 1. 1. 1. 1. 1. 1			$(1+\varepsilon)^{-2p}+2\varepsilon(p)=\frac{1}{2}\varepsilon^{-2p}$	fonsfarms reportingacres	631	8	109	7	55	17	
Top com:					bushels farms reporting bushels farms reporting bushels farms reporting	71		11	30			
Mixed grai	ins not separated	in harvesting		11 M 4 1 4	farms reporting	797.	80	3 6	2 55	23		
: -					bushels_	16, 417 34	2, 410 6	138 2	115 2	325		ł
Root crops	for forage					24		18	2			
		18 1 1 1 1 1 1 1 1 1 1 1 1 1 1 1 1 1 1			farms reporting acres farms reporting acres farms reporting	103		135 3	4 I			
Crops graz	ed or hogged off	3			farms reporting	9, 155 401	51	303 29		1	56	
All other c	rops				acres	13	î				7	
Grass seeds:		1 :		1							r listo	
Clover seed	is (all kinds)				bushels_ farms reporting_ acres_	12 75	70					
Alfalfa seed	politica de la constanta de la constanta de la constanta de la constanta de la constanta de la constanta de la			and the second	farms reporting	14, 797	1 2		10		350	
Minima Book	•		415.4	***********	bushels farms reporting acres bushels bushels farms reporting	61, 419	2		60		350 919 18	
Other grass	s seeds				iarms reporting	306 454	1		1		18	
			100		bushels	4, 090 6						j
C			*		iai mo ropor ung	673						[
oweerclover for	pasture			7.77	farms reporting_	99		- 15 · 6		::'`⊹∉34 ° 3	1	
					farms reporting	2, 309	341	258		155	30	2.5
		production of the second	DUCTS. 1929		2		37361991					
m		:				1	art Gart t			•	a to a col	. 9
Saw logs at	, cut on tarms, id ad veneer logs	or home use and	lor sale:	thousa	nds of board feet	3, 702	578		440	40		
TR1		eget Miller (ill.)			farms reporting	31	7, 732	4, 254	1, 273	1,089	856	
Para no-				- 174 (174 (174)	farms reportingnumber farms reportingnumber farms reportingnumber farms reporting	2, 881	634	235	198	105	76	
тепсе родг	<b></b>				farins reporting	141, 360 520	9, 358 79	8, 914 36	6, 119 33	4, 835 23	2, 290 14	3
Railroad ti	es				farms reporting	2, 800 2	800	2,000				
Poles and I	oiling				farms reporting	5, 527 67	3, 173	300		350		ī
. There is a first	ที่บั	RSERIES AND	REENHOUSES	, 1929			51	1		1		
Nurseries, gree	nhouses, hothou	ses, etc., reporti	ng	•	. #Ndi	1.64 (2117)	Ban GV	i degratify	- / '.		<u> </u>	
Receipts fr	om sales of tree.	s. ulants. vines.	etc., in nurser	ies; flower and	forms remorting	95		5	2	amadan. Mataka	1	
Receipts fr	om sales of flow	ers, plants, and	vegetables gro	wn under glass,	farms reporting			1	100	25 0 . 46	i ay isaa "" Hatayya ii	
and nowe	ers grown in the	open		10 19 10 10 10 10 10 10	farms reporting	28		1	3	- 100 (101 <b>)</b> - 200 (200)		

¹ Not including cowpeas.
2 Not including soybeans or velvetbeans.

## AGRICULTURE—ARIZONA

COUNTY TABLE VII.—SPECIFIED CROPS, SWEETCLOVER FOR PASTURE, FARM GARDENS, FOREST PRODUCTS, AND NURSERIES AND GREENHOUSES, 1929—Continued

[Additional crops are shown in Tables V, VI, and VIII]

(See definitions in Introduction)	Mari- copa	Mo- have	Navajo	Pima	Pinal	Santa Cruz	Yava- pai	Y
CROPS, 1929			,					
Annual legumes: Peanuts, for all purposes farms reporting					2	<u> </u>	3	L
grown alone _acres					ī		ĺ	
grown with other crops_acres_bushels_					17		14	·
Peanuts, for all purposesfarms reportinggrown alone_scres								-
giowii sidio_actes_								1
Cowpeas, for all purposes	4			2				-
bushels	1 200			55				-1
Canada, marrowiat, Scotch, and other ripe field peas iarms reporting grown alone_acres								
hushels					12			
Navy, pinto, kidney, Lima, and other ripe field beans 2	14 16	19	135 604	156 657	20 66	256	87 114	
grown with other crops_acres	16	3	4	48	4		15	l
Other field crops:	261	415	2, 292	2, 578	412	1,555	1, 462	
Buckwheat threshed.						2		.
bushels						30		
Sweet sorghum, or sorgo, hervested for simp	11	2	17					
gallons	535	200	723 14					:
Broomcornacres	18							-
pounds farms reporting	6,600 2				1			-
Sorghums harvested for grain	4, 199	3	17	354	1,065	80	1 44	,
bushels farms reporting	116, 823 341	45	16	6, 672 19	20, 546 71	1, 525	1, 685 8	
Sorghums cut for silage, hay, or fodderacresacres-	1, 743 8, 784	1 21 48	319	1,871	1, 118	350 502	270 501	
tons farms reporting	8,784	48 6	594 62	5, 325 57	3, 124 49	22	40	1
Pop corn			2 30					
Dusties  farms reporting  Mixed grains not separated in harvestingereseeres			2					-
Mixed grains not separated in harvestingacresbushels	318			11 220	170			
forms reporting	' A		7	1	5, 125			-
Root crops for forageacres			26					
Crops grazed or hogged off ¹ farms reporting All other crops farms acres			20					
Crops grazed or hogged offacres	7, 132 310	15 2		434 27	1, 153 23	10		
All other cropsacres		<u>-</u>		~i	10			-
Grass speds:	l	1			1		1	1
Clover seeds (all kinds)acres bushels			2					-
			1 1		1		l	
A lfalfa seed 8008	6,799	4	I		24	l		-
bushels	19,448 90	25			3			-
Other grass seedsbushels	336 3,442							-1
bushels farms reporting	0,442							-
	189	12	258	25	96		36	_
Sweetclover for pastureacresaresares	30	2	21	25 8	20		8	
Farm garden vegetables grown for home use only 4farms reporting	328	76	314	128	. 81	36	244	
						<b>-</b>	<del></del>	-
FOREST PRODUCTS, 1929					1			
Forest products, cut on farms, for home use and for sale: Saw logs and veneer logsthousands of board feet			2,603		l			ĺ
	2		21					
Firewoodcords_	8, 485 429	844 71	3, 462 254	7, 289 322	11,844	855 25	1, 685	
Fence postsnumber	7, 610	13, 773	10. 236	39, 115	15, 117	3, 850	5, 267	1
Railroad tiesnumber	57	28	80	51	53	7	18	
forms reporting								
Poles and pilingnumber	. 35 2		439 8			100		1
						Ė		-
NURSERIES AND GREENHOUSES, 1929		1				l		1.
Nurseries, greenhouses, hothouses, etc., reporting							•	
Receipts from sales of trees, plants, vines, etc., in nurseries; flower and vegetable seeds; and bulbs	78	1			2			
Receipts from sales of flowers, plants, and vegetables grown under glass,	13	2	1		3	1.	1	
and flowers grown in the openfarms reporting								

¹ Not including cowpeas.
2 Not including soybeans or velvetbeans.

Not including corn, annual legumes, sweetclover, or alfalfa.
 Not including white potatoes or sweetpotatoes and yams.

COUNTY TABLE VIII.—LAND IN ORCHARD AND SUBTROPICAL FRUITS, VINEYARDS, AND PLANTED NUT TREES, WITH NUMBER OF FRUIT AND NUT TREES, AND GRAPEVINES, 1930, WITH PRODUCTION, 1929; AND SMALL FRUITS, 1929

[Additional crops are shown in Tables V, VI, and VII]

(See definitions in Introduction)	THE STATE	Apache	Cochise	Coconino	Gila	Graham	Greenl
Land in orchard and subtropical fruits, vineyards, and planted nut trees (nurseries excluded) acres	21, 961 3, 810	221 207	621 372	193 65	391 184	92 62	. 1
ORCHARD FRUITS AND GRAPES		201					
Applesfarms reporting	1,715	145	301	53	172	48	
trees not of bearing age. trees of bearing age.	_  19, 157	1,388 3,400	3, 998 7, 243	1, 530 4, 230	5, 472 5, 159	1,147 1,284	1, 3
bushels harvested. Apricots farms reporting.	Q4 100	6, 558 37	13,007	4, 230 10, 020	9, 183 21 39	2,376	1, 6
trees not of bearing age.	_ 5,373	11	67 65	12	39	6 2	1,0
trees of bearing age. bushels harvested.		200 576	380 140	103 100	97 286	71 172	
Cherries Dusnes narvestea.  Cherries farms reporting trees not of bearing age.	- 414 912	67 62	65 86	1 10	58 149	5	i
trees of bearing age.	- 905	135	119	131 102	93	16	
Figs	992		62 62	65	28 41	3 7	Í.
trees not of bearing age.  trees of bearing age.	_ 237, 033 _ 8, 805		220 183	3	48 116	11 7	ļ
pounds harvested. Nectarinesfarms reporting.	378, 515 16		1,828	1	8, 160		ļ
trees not of bearing age.	_  12		8	i			
trees of bearing age. bushels intervested. Peachesfarms reporting.	1/9						l
Peaches	2,380 18,335	157 469	329 803	1, 526	168 1,616	204	
trees of bearing age.	53,038	3, 495 7, 173	8, 432 18, 338	4, 790 6, 326	2, 108 3, 810 105	3 847 1,607	1,
bushels harvested.  Pears	1,347	94	203	31	105	30	
trees not of bearing age trees of bearing age	8,978	64 330	331 900	92 367	304 370	24 247	
bushels harvested. Plums and prunesfarms reporting. trees not of bearing age.	14,758	888 91	1, 126 198	922 26	967 108	854 29 27	
trees not of bearing age trees of bearing age.	27, 631 28, 076	97 481	370 1, 332	80 217	777 588	27	
bushels harvested	19,499	546	1,611	497	844	288 351	
rrees of oearing age. bushels harvested. Quinces	152 236		8 5	3	5		
trees of bearing age- bushels harvested.	655 331		17		2 1	<u>1</u>	<del>-</del>
trees of bearing age. bushels harvested. Other orchard fruits	30 66		7		1	1	
trees of bearing age.	107		81		2		
Granes ferros reporting	1, 330	28	221	10	44	14	
vines not of bearing age.	370, 593	8 267	4, 131 10, 692	736 1,140	965 878	72 1, 178	1,
pounds harvested.	3, 913, 284	1, 361	68,705	4, 170	13, 094	10, 650	2,
SUBTROPICAL FRUITS	11						
Avocados (alligator pears)	134						
trees of bearing age- boxes harvested.	5 2						
trees of bearing age.  boxes harvested.  Grapefruit	1, 185 495, 254						
trees of bearing age	177, 068 364, 182						
trees of bearing age. boxes harvested_ farms reporting. trees of of bearing age.	28 1, 252	1		<u> </u>			
trees of bearing age.	95						
trees of bearing age.  bushels harvested.  Granges	54 1,534		1				
trees not of bearing age. trees of bearing age.	358, 914 96, 564		208				
boxes harvested_ Other subtropical fruitstrees not of bearing age_	137, 371 28, 581		286				
trees of bearing age.	20, 104		7				
NUTS							
Almondsfarms reporting_ trees not of bearing age_	138 129		<b>5</b>		Ī		
trees of bearing age.	. 353 `		30 5				
Pecans (cultivated or wild)farms reporting_	. 410		15 152	2 51	8 108	12 24	
trees not of bearing age trees of bearing age	2, 199		8		26	93	
pounds harvested	1 31		7		302 5	570 1	
trees not of bearing age trees of bearing age pounds harvested.	31 731 234		517 115		166 2	100	
pounds harvested.  Other nuts	3, 187		512		125	2, 050	
trees not of bearing age	_  108						
trees of bearing age.	. 10						
SWATT PRITTE	62 30		8	6	11		
SMALL FRUITS  Blackberries and dewherries			1 110	5, 800	283		1.11
Blackberries and dewberries	- 30		110	1 5,000	200		
Blackberries and dewberries farms reporting acres.  Quarts Currants farms reporting.	24, 528 54	41		/ m *!			
Blackberries and dewberries farms reporting acres quarts.  Currants farms reporting acres.	24, 528 54 8	1,721		(1)			
Blackberries and dewberries	24, 528 54 8 2, 641 66	1,721 3	4	160 6	12	1	
Blackberries and dewberries farms reporting acres quarts.  Currants farms reporting acres.	24, 528 54 8 2, 641 66 120	1,721	4 1 672	160	12 3 1,435		

Less than 1 sere,

COUNTY TABLE VIII.—LAND IN ORCHARD AND SUBTROPICAL FRUITS, VINEYARDS, AND PLANTED NUT TREES, WITH NUMBER OF FRUIT AND NUT TREES, AND GRAPEVINES, 1930, WITH PRODUCTION, 1929; AND SMALL FRUITS, 1929—Continued

[Additional crops are shown in Tables V, VI, and VII]

a e Maria de Salada pere Maria.		(See de	finitions in	Introducti	ion)	(e) .	Maricopa	Mohave	Navajo	Pima	Pinal	Santa Cruz	Yava- pai	Y
Land in orchard nut trees (nur Fruit trees	d and sul	tropical f			planted	acres	14, 385 1, 674	96 99	344	170	1, 622	38 62	769	
		02021						99	204	93	72	62	358	-
Apples				THE GAL		farms reporting rees not of bearing age trees of bearing age bushels harvested farms reporting age rees not of bearing age	220	69	264	23	13	46	288	
	100	100			tı	rees not of bearing age	367 484	373 824	2, 266 5, 052	92 51	59 3, 620	135 563	2, 043 19, 947	
A rominate	5. 4	1		•	5,10	bushels harvested	833	1. 242	5, 655	89 47	250	953	32, 251	
Apricois					ti	rees not of bearing age	700 3,788	23 15	5	142	26 164	4	66 70	
100 m	100 I	ė,			1.1	trees of bearing age	12, 043 13, 852	79 115	43 24	1, 053 1, 540	1,346 143	13	329 169	ł
Cherries						farms reporting	18 13	20 أ	52 - 113	5 5	2 25	10	66 224	
.9.1 9	- ***	101		15.		ferms reporting age trees not of bearing age trees of bearing age bushels harvested farms reporting age trees not of bearing age trees of bearing age bushels harvested farms reporting farms reporting age pounds harvested farms reporting age pounds harvested farms reporting farms reporting age pounds harvested farms reporting farms reporting farms reporting farms reporting farms reporting age	56	22 35	95	5	20	37	206	
Figs						busnels narvested farms reporting	71 657	1 36	16 2	28	 55	4	60 30	
			3		tı	rees not of bearing age	42,677	55 223	14	78 113	193, 787 3, 070	8	19 103	
Nectarines	74.5				i.:	pounds harvested	268,000	4,435	550	3,958	46,000		3, 532	1
					ti	ees not of hearing age	9							
						trees of bearing age bushels harvested	105						50 5	
reacnes	1.57				ti	farms reporting ees not of bearing age	721 4,710	81 348	241 904	85 1, 763	249	53 53	303 5, 385	
	4				1971	trees of bearing age	4,710 7,331 7,958	1,750 1,235	4, 274 3, 737	4, 584 6, 517	2, 228 1, 292	444 394	11, 573	
Pears						farms reporting	362 2, 534 2, 843 5, 141	53 103	107 198	34	1, 202 17 28	35	8, 838 211	
		*.	144		· · · ·	trees of bearing age	2, 843	253	314	1, 078 80 27	555	55 113	244 1, 949	
Plums and pru	nes					bushels harvested farms reporting	5, 141 688 25, 044	253 226 50	391 94	27 52	428 30	120 25 47	2, 832 214	
					tı	rees not of bearing age	25, 044 18, 360	138 246	212 739	191 1, 588	158 1, 259 215	47 120	270 1, 851	ĺ
Onlines		6.	511	. **.	100	bushels harvested	10, 996	123	1,926	912	215	120 36 7	850 8	
W(IIII)					ti	ees not of bearing age	168		2	4	15	1	20 128	
2377 2 2					;	trees of bearing age bushels harvested farms reporting ees not of bearing age trees of bearing age trees of bearing age trees of bearing age trees of bearing age trees of bearing age trees of bearing age trees of bearing age bushels harvested farms reporting trees of bearing age trees of bearing age trees of bearing age trees of bearing age trees of bearing age trees of bearing age trees of bearing age trees of bearing age trees of bearing age trees of bearing age trees of bearing age trees of bearing age trees of bearing age trees of bearing age trees of bearing age trees of bearing age trees of bearing age trees of bearing age trees of bearing age	404 179	23 20	2	5	24 4	40 44	82	
Other orchard i	ruits				tı	ees not of bearing age	17 58	1					1	
					1.7	trees of bearing age	63				2		5	
Grapes						nes not of bearing age vines of bearing age pounds harvested	. 634 23, 120	53 1,641	35 490	50 1,062	42 596	20 246	82 3, 057	2
1.0				i.	ΔI	vines of bearing age	263, 942	9.357 [	525	15, 563	11, 245	59	19, 025	8
CONTRACTOR AND AND AND AND AND AND AND AND AND AND		នប	BTROPICA:	L FRUITS				54,905	1, 321	80, 130	72, 000	925	57, 518	10
Avocados (allig	ator pears	i) - <u></u>				ees not of bearing age	. 9 122				1			
					LI.	trees of bearing age	3							
Grapefruit						trees of bearing age boxes harvested farms reporting ees not of bearing age trees of bearing age boxes harvested	1,075				23 23		i	- <b></b>
					tı	ees not of bearing age trees of bearing age	447, 477				2, 378 122		1 25 50	3
Innanges persin	mone					boxes harvestedfarms reporting ees not of bearing age trees of bearing age	315, 141				172		50	4
o whereas herom	Cilevater				tı	ees not of bearing age	198			1,050				
						trees of bearing age bushels harvested farms reporting	54			2				<b>-</b>
Oranges					tı	ees not of pearing age	1, 433 350, 505			1	790		154	
						trees of bearing age boxes harvested ees not of bearing age	88, 145 128, 483				115		177 360	
Other subtropic					tı	ees not of bearing age trees of bearing age	26, 815 17, 461	280		30 1			34	
		1.1			1 1 1 1 1 1 1 1 1 1 1 1 1 1 1 1 1 1 1						004	====		-
					tr	ees not of bearing age	118	4		1	7	1 1		
						trees of bearing age pounds harvested farms reporting	262 4, 769	31		1	29 55			
Pecaus (cultive	ted or wi	ld)				farms reporting	218			6	11	6	5 20	
***	:				· tr	ees not of bearing age	4,618			166 4	92 58	38 7	371	
Walnuts. Engli	sh or Pers	ian	*			pounds harvested	11, 405 11				210 2	100	2, 100	1 
					tr	ees not of bearing age	_1 24							
Othorista	:: _				1.5	trees of bearing age pounds harvested farms reporting	200				300			
Other Ducs					tr	ees not of bearing age					44			
			SMALL FR	UITS		trees of bearing age					10			
Blackberries an	d dewbern	168				farms reporting	25 18	2			5		9	
	* 1				.**	acres	18 718	100			915		402	
Currants						farms reporting acres		ī	3					
Strawberries				5		quarts		540	220 3	2	2		19	
					5.7	acres	86		1 420	130	1		13	
			. 1		15	quarts	- 101,700		1 1	150	220		19,871	
Other small frui	ts					quarts		(1) 100	540				425	

I Less than 1 acre.

### TABLE VIII. SUPPLEMENTAL FOR SPECIFIED COUNTIES

[Note.—This table is presented to show for 3 counties, the data included in Table VIII for grapes, grapefruit, and oranges, classified by varieties; also to show separately for these counties the principal fruits included under "Other subtropical fruits" in Table VIII]

· · · · · · · · · · · · · · · · · · ·	(See definitions in Introduction)	TOTAL (3 counties)	Maricopa	Pinal	Yuma
Grapes, total	GRAPES farms reporting vines not of bearing age.	739	634	42	
	vites of pearing ago	46,670 311,464	23, 120 263, 942	596 11, 245	22 36
Table varieties	quantity narvested (fresh basis) _ pounds	3, 620, 000	3, 440, 000	72,000	108
**************************************	vines not of bearing age vines of bearing age	6,460 113,951	5, 992 112, 203	199 1, 643	
Thurston Included the	quantity harvested (fresh basis)_pounds_	616, 000	602, 000	12,000	1
Raisin varieties	vines not of bearing age	525 39, 048	15, 970	24 395	. 2
	Table of the state of the state of the state of the state of the state of the state of the state of the state of the state of the state of the state of the state of the state of the state of the state of the state of the state of the state of the state of the state of the state of the state of the state of the state of the state of the state of the state of the state of the state of the state of the state of the state of the state of the state of the state of the state of the state of the state of the state of the state of the state of the state of the state of the state of the state of the state of the state of the state of the state of the state of the state of the state of the state of the state of the state of the state of the state of the state of the state of the state of the state of the state of the state of the state of the state of the state of the state of the state of the state of the state of the state of the state of the state of the state of the state of the state of the state of the state of the state of the state of the state of the state of the state of the state of the state of the state of the state of the state of the state of the state of the state of the state of the state of the state of the state of the state of the state of the state of the state of the state of the state of the state of the state of the state of the state of the state of the state of the state of the state of the state of the state of the state of the state of the state of the state of the state of the state of the state of the state of the state of the state of the state of the state of the state of the state of the state of the state of the state of the state of the state of the state of the state of the state of the state of the state of the state of the state of the state of the state of the state of the state of the state of the state of the state of the state of the state of the state of the state of the state of the state of the state of the state of the state of the state of the state of the state of the state	188, 767 2, 960, 000	143, 628 2, 796, 000	9, 198 60, 000	3 10
Juice varieties	vines not of bearing age	61 1, 162	52 1, 158	5 2	
	vines of bearing age quantity harvested (fresh basis)pounds	8, 746 44, 000	8, 111 42, 000	404	
	SUBTROPICAL FRUITS				
Grapefruit, total		1, 184 7, 356	1, 075 6, 349	23 46	
	farms reporting	495, 251 177, 043	447, 477 141, 611	2,378 122	4 3
	boxes harvested	364, 132	315, 141	172	4
Marsh grapefruit.	farms reporting land in trees_acres_trees not of hearing age_trees of hearing age_boxes harvested.	1,072	974	18	
$\{(x,y)\in C_{k+1}(x)\}$	trees not of bearing age.	7, 027 482, 879	6,027 435,722 123,790 250,297	45 2,327 115	4
	boxes harvested.	299, 237	250, 297	161	3 4
Other grapefruit	larms reporting	224 329	207 322		
			11, 755 17, 821	51 7	
Orangae total	trees of bearing age. boxes harvested.  farms reporting. land in trees. acres. trees not of bearing age.	64, 895	44.47.5	11	
Oranges, Williams	larins reporting. I and in trees_acres_ trees not of bearing age_	1, 526 5, 232 358, 735	1, 433 5, 029 350, 505	30 11 790	
* .	trees of pearing ago	96, 181 136, 725	88, 145 128, 483	115 172	
		ulate year to	North Spa		<u> </u>
Navel oranges	farms reporting land in trees acres.	872 2, 303	2, 208	20 5	;
	trees not of hearing age trees of bearing age bearing age.	149, 906 50, 803	149, 235 44, 060 73, 758	335 80 98	
Valencia oranges	trees not of hearing age trees of bearing age boxes harvested - farms reporting -	50, 803 80, 542 776	732	12	
	land in trees agres	2, 036 146, 660	1, 940 139, 410	5 385	r =11,431 1 11
	trees not of bearing age_ trees of bearing age_ boxes harvested	28, 197 20, 482	27, 441 19, 737	23 36	
All other oranges.	farms reporting	510.	494	8	
	land in trees_acres_ trees not of bearing age trees of bearing age	893 62, 169 17, 181	881 61,860 16,644	69 12	
	boxes harvested	35, 701	16, 644 34, 988	38	
Dates	farms reporting trees not of bearing age.	257 15, 404	203 14, 173	5 101	٠
	trees of bearing ago pounds harvested	15, 404 3, 008 101, 139	14, 173 2, 512 80, 665	176 5, 760	1
Lemons		445 198	408 180	12 1	
	trees not of bearing age	10.908	10, 772 4, 671	74 6	
-	boxes harvested	6, 085 12, 816	9, 703	4	
Limes	farms reporting trees not of bearing age	29 317	24 309	2 7	
14	trees of bearing age boxes harvested	16 50	1		
Olives	farms reporting	184 844	177 829	6	
	trees not of bearing age trees of bearing age pounds harvested	8,718 198,000	8, 623 198, 000	95 95	
Pomegranates		86	68	7	
	trees not of bearing age trees of bearing age	388 2, 210	360 1,613	309 309	
	bushels harvested	516	396	52	

COUNTY TABLE IX.—SPECIFIED CLASSES OF LIVESTOCK ON FARMS, 1930; AND LIVESTOCK PRODUCTS, 1929
[Other classes of livestock and livestock products are shown in Table IV]

(See definitions in Introduction)	THE ST	TATE	Apache Coo	hise C	oconino	Gila	Graham	Greer
Domestic animals on farms, Apr. 1, 1930farms repo	ting 12,	2, 465	1, 414	864	736	287	672	
Cattle and dairy products: Cattle on farms, Apr. 1, 1930, total	aber 695,	5, 118	35, 495 92	, 935	26, 570	117, 251	43, 750	38,
farms repoi Cows and heifers milked, 1929, total farms repoi	ting 8,	3, 617 1, 613	642	794	410 532	258 761	561 1, 677	
farms repor	ting 6,	3, 084 1, 908	302   581	618 927	169 160	188 327	504 191	
Of beef or dual-purpose breeding	ting 1,	1, 380	161	300	44 413	128 609	73 1, 212	
Cows and heifers milked daily, April, 1930	ting 5,	3, 953 5, 467	262	, 762 541	136	143	455	
Daily production of milk, April, 1930	lons 21, 004,		322, 922 1, 068	, 592 , 144	772 249, 522	1,488 427,741	2, 891 934, 593	208,
Whole milk sold, 1929ga	lons 11, 984,	1, 183 1, 706	20, 630 444	, 078 101	115, 982	284, 533	89, 154 47	46,
Butter churned, 1929	inds 510,	0, 766 3, 079	29, 865   59	908 416	12,040	13, 862 140	50, 720 324	15
Butter sold, 1929poi	inds 139,	9, 570 660		3, 191 97	1, 931 22	675	5, 641 27	4,
Cream sold as butterfat, 1929	ınds  1,306,	3, 077	18, 937 45	807	. 4,108 [~		140, 236	13,
farms reported to the Cream sold not as butterfat, 1929ga farms reported farms reported farms reported to the Cream sold not as butterfat, 1929ga farms reported farms reported farms reported farms reported farms reported farms reported farms reported farms reported farms reported farms reported farms reported farms reported farms reported farms reported farms reported farms reported farms reported farms reported farms reported farms reported farms reported farms reported farms reported farms reported farms reported farms reported farms reported farms reported farms reported farms reported farms reported farms reported farms reported farms reported farms reported farms reported farms reported farms reported farms reported farms reported farms reported farms reported farms reported farms reported farms reported farms reported farms reported farms reported farms reported farms reported farms reported farms reported farms reported farms reported farms reported farms reported farms reported farms reported farms reported farms reported farms reported farms reported farms reported farms reported farms reported farms reported farms reported farms reported farms reported farms reported farms reported farms reported farms reported farms reported farms reported farms reported farms reported farms reported farms reported farms reported farms reported farms reported farms reported farms reported farms reported farms reported farms reported farms reported farms reported farms reported farms reported farms reported farms reported farms reported farms reported farms reported farms reported farms reported farms reported farms reported farms reported farms reported farms reported farms reported farms reported farms reported farms reported farms reported farms reported farms reported farms reported farms reported farms reported farms reported farms reported farms reported farms reported farms reported farms reported farms reported farms reported farms reported farms reported farms reported farms reported farms re	lons 32,	988 2, 758	31 600	66 , 207	363 -	1, 225	185 302	
Shaan and waal:		133	19	18	1	5	6	
Sheep and lambs on farms, Apr. 1, 1930, totalnun	nber 1,339,	9, 905    2, 802	386, 483 (1, 086	740	350, 965 428	53 3	8, 236 24	2
Lambs born since Oct. 1, 1929 farms repoil Rams and wethers born before Oct. 1, 1929 nur Yearling ewes born between Oct. 1, 1928, and Oct. 1, 1929 nur Ewes born before Oct. 1, 1928 nur Sheep and lambs shorn, 1 1929 nur farms repoil	1ber 329,	2, 802 9, 937 1, 380	54,002 3 21,295	3, 764 141	96, 042 10, 174	11 3	2, 959 218	1
Yearling ewes born between Oct. 1, 1928, and Oct. 1, 1929	161,	1, 850	63, 397	. 295	35, 675	8	884	1
Ewes born before Oct. 1, 1928	1ber 796, 1ber 968,	3.720	302, 716	, 540 , 668	209, 074 292, 119	36 33	4, 175 4, 699	i
Wool shorn 1 (unwashed), 1929pot	ting 2, inds 5,451,	2, 556 L, 415 1,	1, 068   263, 361   38	3, 769 L,	420 862, 718	320	35, 709	12
Goats and mohair:	aber 290.	il i		, 157	11,050	2,062	29, 017	8
Angora goats and kids (all ages)	1ber 193,	0, 948 3, 320	22, 580 6 46, 621	500	963 10, 087	2, 010 52	28, 609 408	7
Angora goats and kids clipped, 1929nur	iber 187,	7, 628 7, 597 1, 586	20, 982	3, 741	465 2,000	1, 640 7, 307	26, 650 126, 308	50 50
Goats and mohair:  Goats and kids on farms, Apr. 1, 1930, total	nber_ 3,	3, 407	995	3, 307 170	510	78	91	"
Hirag of bees council on forms or elsewhere Apr 1 1930	nber  38.	3, 417	401 2	2, 503	68	267	907	
Hives of bees owned, on latins of elsewhere, Apr. 1, 1000 farms report Honey produced, 1929	ting inds 1,613,	789 3. 482	7, 576 102	91 2, 537	12 4,448	3, 705	36, 309	10
Turkeys raised, 1929nur	iber 83,	3. 818 li	1, 141 12	2, 702 217	969 57	1,613	8, 210 150	
		2, 080 8, 277 465	12 6	627 49	101	88	99 10	1
Geese raised, 1929nu	nber. 1,	1, 554 159	16	15	28	64 88 10 14	13	
farms reportant (See definitions in Introduction)	Mari- copa		ave Navajo	Pima	a Pinal	Santa Cruz	Yava- pai	Yu
Domestic animals on farms, Apr. 1, 1980farms repo	ting 3,639	39	345 1,270	63	34 89	7 208	591	
Cattle and dairy products:			157 97 900	89,82	21 22,03	7 30, 426	56,807	7.
Cattle on farms, Apr. 1, 1930, total	nber 78,569 ting 2,68	83	280 715	53	31 48	7 173	450	)   '
Cows and helfers milked, 1929, total	nber 19,665	63	355 1,316 114 282	1,93	38 1, 28	7 686	1,279	)
Others and all assumes bured by	"thig  2, 5v.		114 282	1, 93 21	19 26	6 126		
Of Deel or qual-purpose preedingnu	ting 2, 391	62	102 538	39	92 12 34 4	6 126 6 343	3 284	}
Cattle and dairy products: Cattle on farms, Apr. 1, 1930, total  Cows and helfers milked, 1929, total  Of beef or dual-purpose breeding  Cows and helfers milked daily, April, 1930  nu  farms repo  farms repo	nber 76:	62 48 66	102 538 34 127 235 878	39 6 1, 64	$     \begin{array}{c cccc}                                 $	$egin{array}{c c} 6 & 126 \\ 6 & 343 \\ 8 & 74 \\ 4 & 536 \\ \hline \end{array}$	284 1 119 3 1,062	1
farms repo	rting 2, 253	62 48 66 53 38	102 538 34 127 235 878 89 242 440 1 703	1, 64 20 4, 35	92   12 34   4 43   1,13 07   24 51   2,92	$egin{array}{cccc} 6 & 126 \ 6 & 343 \ 8 & 74 \ 4 & 536 \ 0 & 104 \ 2 & 972 \ \end{array}$	284 119 1,062 4 302 2,377	2
Daily production of milk, April, 1930	rting 2, 25; llons 48, 03; llons 13,468,90; llons 8,451,82;	62 48 66 53 38 08 125, 23 52,	102 538 34 127 235 878 89 242 440 1,703 003 500,417 426 176,309	1, 64 20 4, 35 1,139,10 980, 70	92   12 94   4 93   1, 13 97   24 91   2, 92 96   846, 05 97   426, 82	6   126 6   343 8   74 4   536 0   104 2   972 0   285, 579 2   144, 009	284 1119 1,062 4 302 2,377 749,121 9 440,619	678 310
Daily production of milk, April, 1930	rting 2, 25; llons 48, 03; llons 13,468,90; llons 8,451,82;	62 48 66 53 38 08 125, 23 52,	102 538 34 127 235 878 89 242 440 1,703 003 500,417 426 176,309 27 94	1, 64 4, 35 1,139,10 980, 70 11, 51	92   12 34   4 13   1, 13 97   2, 92 96   846, 05 97   426, 82 90   7 10   24, 85	6 126 6 343 8 74 4 536 0 104 0 972 0 285, 579 2 144, 009 8 23 1 10, 005	284 1119 1,062 4 302 2,377 749,121 440,619 3 59 51 37,240	678 310
Daily production of milk, April, 1930	rting 2, 25; llons 48, 03; llons 13,468,90; llons 8,451,82;	62 48 66 53 38 125, 52, 52, 56 6, 58 60	102 538 127 285 878 878 242 440 1,703 0003 500,417 176,309 27 94 325 55 183 208 894 12,742	1, 64 20 4, 35 1,139,10 980, 70 2 11, 51	92   12 34   4 43   1, 13 37   24 51   2, 92 96   846, 95 97   426, 82 90   24, 85 55   10 75   12, 16	66 126 6 343 8 74 4 536 0 104 2 972 0 285, 579 1 144, 009 2 10, 005 2 52 2 3, 996	284 119 1,062 2 2,377 749,121 9 440,619 3 59 5 37,240 5 37,240 2 214 3 10,271	678 310 48
Daily production of milk, April, 1930	rting 2, 25; llons 48, 03; llons 13,468,90; llons 8,451,82;	62   48   66   53   38   125, 23   52, 21   6, 58   60   76	102 538 127 2235 878 878 242 4440 1,76 309 27 325 35, 183 555 208 894 12, 742	1, 64 20 4, 35 1,139,10 980, 70 2 11, 51	92	6 6 343 8 74 4 530 0 104 972 2 972 2 144,008 2 10,005 2 10,005 2 3,990 8 8 8	284 119 1, 062 2 2, 377 749, 121 440, 619 3 3 59 5 37, 240 2 214 10, 271 3 28 875	2 678 310 48 16
Daily production of milk, April, 1930	rting 2, 25; llons 48, 03; llons 13,468,90; llons 8,451,82;	62 48 66 653 88 125, 52, 52, 558 60 776 6, 32 9 3, 32	102 538 127 2878 899 127 293 205 208 894 127 76 130 131 141 176 104 15,096 131 131 127 431 131 127 431 131 127 137 137 137 137 137 137 137 137 137 13	1, 64 4, 36 1, 139, 16 980, 70 11, 51 5, 17	92 12 433 1, 13 97 24 151 2, 92 90 426, 82 90 24, 85 155 12, 16 19 1 19 50, 43 44 26	6 126 6 343 744 4 530 0 104 972 2 972 144,009 8 23 1 10,005 2 52 3,990 8 8 8 8 4 15,056 9 15	3 284 119 6 1,062 2 2,377 749,121 9 440,619 3 37,240 10,271 214 10,271 28 875 9 29	2 678 310 48 16
Daily production of milk, April, 1930	rting 2, 25; llons 48, 03; llons 13,468,90; llons 8,451,82;	62 48 66 653 88 125, 52, 52, 558 60 776 6, 32 9 3, 32	102	36 6 1,64 4,35 1,139,14 980,70 11,55 5,17 1,33 1,88	92 12 43 43 1, 13 77 11 2, 92 90 426, 82 90 24, 85 15, 16 19 12, 16 19 50, 43 42, 85 50, 43 42, 85 50, 43 42, 85 50, 43 43, 43 44, 85 50, 43 50, 4	6 126 6 343 744 4 530 0 104 972 2 972 144,009 8 23 1 10,005 2 52 3,990 8 8 8 8 4 15,056 9 15	3 284 119 1, 062 2 2, 377 749, 121 3 440, 019 5 37, 240 214 5 10, 271 3 875 6 875 6 2, 978	2 678 310 48 16
Daily production of milk, April, 1930   £8   Milk produced, 1929   £8   Whole milk sold, 1920   £8   Whole milk sold, 1920   £9   Butter churned, 1929   £9   Butter sold, 1929   £9   Crean sold as butterfat, 1929   £9   Cream sold not as butterfat, 1929   £9   Cream sold not as butterfat, 1929   £9   Sheep and wool:	ting 2, 25  lons 3,408,90  llons 13,408,90  llons 8,451,82:  ring 155, 25  ting 155, 25  ting 77  rinds 975, 82  ting 17  rinds 975, 82  ting 19, 23  ting 19, 23	62 48 66 6 53 38 125, 23 52, 21 56 6, 56 60 76 3, 32 29 38 47, 38 47,	102 538 34 127 235 878 89 242 242 178, 309 500, 417 426 178, 309 55 52 894 12, 742 14 76 104 15, 696 13 43 365 2, 356 19	36 6 1, 64 4, 35 1,139,14 980, 70 11, 51 5, 17 3, 38 1, 88	12 12 12 13 13 17 18 18 19 19 19 19 19 19 19 19 19 19 19 19 19	6 6 343 8 74 4 536 0 104 972 2 125, 679 2 144, 009 8 23 1 10, 005 2 52 3 , 999 9 286 7 34	8	2 678 310 48 16
Daily production of milk, April, 1930. — £a  Milk produced, 1929. — £a  Whole milk sold, 1929. — £a  Butter churned, 1929 — £arms repo  Butter sold, 1929 — £arms repo  Cream sold as butterfat, 1929 — £arms repo  Cream sold not as butterfat, 1929 — £arms repo  Cream sold not as butterfat, 1929 — £arms repo  Cream sold not as butterfat, 1929 — £arms repo  Cream sold not as putterfat, 1929 — £arms repo  Cream sold not as putterfat, 1929 — £arms repo  Sheep and wool:	ting 2, 25  lons 3,408,90  llons 13,408,90  llons 8,451,82:  ring 155, 25  ting 155, 25  ting 77  rinds 975, 82  ting 17  rinds 975, 82  ting 19, 23  ting 19, 23	62 48 66 53 38 125, 52, 21 55, 66, 58 60 77 67 78 29 3, 32 29 88 47, 88 47, 88 47,	102 538 34 127 235 878 89 127 242 27 26 176, 309 27 94 325 55 208 894 12, 742 14 76 104 15, 096 13 365 2, 356 19 380 173, 909 35 190 46, 711	36 1, 64 20 4, 37 1,139, 10 980, 70 11, 51 5, 17 1, 38 1, 88 7, 34 1, 40	92 12 4 433 1, 13 93 1, 13 93 1, 13 93 2, 24 93 24 93 426, 82 90 24, 85 95 10 95 12, 16 95 13 95 43 4 2 95 93 144 9, 09 166 2, 78	66 12666 3438 444 45 5364 65 67 67 67 67 67 7 7 344 66 6 6 5 348 68 8 8 1 10,055 67 7 7 3 34 66 6 6 6 6 6 8 348 68 1 10,055 67 67 7 7 3 34 66 6 6 6 6 8 348 68 1 120 120 120 120 120 120 120 120 120 1	8 1 284 119 1062 4 1,062 4 2,377 749,121 440,619 5 37,240 10,271 10,271 10,271 10,271 10,271 28,37 29,97 30,97 40,97 50,97 50,97 50,97 50,97 50,97 50,97 50,97 50,97 50,97 50,97 50,97 50,97 50,97 50,97 50,97 50,97 50,97 50,97 50,97 50,97 50,97 50,97 50,97 50,97 50,97 50,97 50,97 50,97 50,97 50,97 50,97 50,97 50,97 50,97 50,97 50,97 50,97 50,97 50,97 50,97 50,97 50,97 50,97 50,97 50,97 50,97 50,97 50,97 50,97 50,97 50,97 50,97 50,97 50,97 50,97 50,97 50,97 50,97 50,97 50,97 50,97 50,97 50,97 50,97 50,97 50,97 50,97 50,97 50,97 50,97 50,97 50,97 50,97 50,97 50,97 50,97 50,97 50,97 50,97 50,97 50,97 50,97 50,97 50,97 50,97 50,97 50,97 50,97 50,97 50,97 50,97 50,97 50,97 50,97 50,97 50,97 50,97 50,97 50,97 50,97 50,97 50,97 50,97 50,97 50,97 50,97 50,97 50,97 50,97 50,97 50,97 50,97 50,97 50,97 50,97 50,97 50,97 50,97 50,97 50,97 50,97 50,97 50,97 50,97 50,97 50,97 50,97 50,97 50,97 50,97 50,97 50,97 50,97 50,97 50,97 50,97 50,97 50,97 50,97 50,97 50,97 50,97 50,97 50,97 50,97 50,97 50,97 50,97 50,97 50,97 50,97 50,97 50,97 50,97 50,97 50,97 50,97 50,97 50,97 50,97 50,97 50,97 50,97 50,97 50,97 50,97 50,97 50,97 50,97 50,97 50,97 50,97 50,97 50,97 50,97 50,97 50,97 50,97 50,97 50,97 50,97 50,97 50,97 50,97 50,97 50,97 50,97 50,97 50,97 50,97 50,97 50,97 50,97 50,97 50,97 50,97 50,97 50,97 50,97 50,97 50,97 50,97 50,97 50,97 50,97 50,97 50,97 50,97 50,97 50,97 50,97 50,97 50,97 50,97 50,97 50,97 50,97 50,97 50,97 50,97 50,97 50,97 50,97 50,97 50,97 50,97 50,97 50,97 50,97 50,97 50,97 50,97 50,97 50,97 50,97 50,97 50,97 50,97 50,97 50,97 50,97 50,97 50,97 50,97 50,97 50,97 50,97 50,97 50,97 50,97 50,97 50,97 50,97 50,97 50,97 50,97 50,97 50,97 50,97 50,97 50,97 50,97 50,97 50,97 50,97 50,97 50,97 50,97 50,97 50,97 50,97 50,97 50,97 50,97 50,97 50,97 50,97 50,97 50,97 50,97 50,97 50,97 50,97 50,97 50,97 50,97 50,97 50,97 50,97 50,97 50,97 50,97 50,97 50,97 50,97 50,97 50,97 50,97 50,97 50,97 50,97 50,97 50,97 50,97 50,97 50,97 50,97 50,97 50,97 50,97 50,97 50,97 50,97 50,97 50,97 50,97 50,97 50,97 50,97 50,97 50,97 50,	2 678 310 48 16 13
Daily production of milk, April, 1930	ting 2, 25  lons 3,408,90  llons 13,408,90  llons 8,451,82:  ring 155, 25  ting 155, 25  ting 77  rinds 975, 82  ting 17  rinds 975, 82  ting 19, 23  ting 19, 23	62 48 666 53 38 88 88 88 88 88 88 88 88 88 88 88 88	102 538 58 127 235 878 894 178, 309 127 429 178, 309 27 325 35, 183 365 2, 356 1 19 380 173, 909 35 75, 92 5, 59 25, 59 25, 59 25, 59 25, 59 25, 59 25, 59 25, 59 25, 59 25, 59 25, 59 25, 59 25, 59 25, 59 25, 59 25, 59 25, 59 25, 59 25, 59 25, 59 25, 59 25, 59 25, 59 25, 59 25, 59 25, 59 25, 59 25, 59 25, 59 25, 59 25, 59 25, 59 25, 59 25, 59 25, 59 25, 59 25, 59 25, 59 25, 59 25, 59 25, 59 25, 59 25, 59 25, 59 25, 59 25, 59 25, 59 25, 59 25, 59 25, 59 25, 59 25, 59 25, 59 25, 59 25, 59 25, 59 25, 59 25, 59 25, 59 25, 59 25, 59 25, 59 25, 59 25, 59 25, 59 25, 59 25, 59 25, 59 25, 59 25, 59 25, 59 25, 59 25, 59 25, 59 25, 59 25, 59 25, 59 25, 59 25, 59 25, 59 25, 59 25, 59 25, 59 25, 59 25, 59 25, 59 25, 59 25, 59 25, 59 25, 59 25, 59 25, 59 25, 59 25, 59 25, 59 25, 59 25, 59 25, 59 25, 59 25, 59 25, 59 25, 59 25, 59 25, 59 25, 59 25, 59 25, 59 25, 59 25, 59 25, 59 25, 59 25, 59 25, 59 25, 59 25, 59 25, 59 25, 59 25, 59 25, 59 25, 59 25, 59 25, 59 25, 59 25, 59 25, 59 25, 59 25, 59 25, 59 25, 59 25, 59 25, 59 25, 59 25, 59 25, 59 25, 59 25, 59 25, 59 25, 59 25, 59 25, 59 25, 59 25, 59 25, 59 25, 59 25, 59 25, 59 25, 59 25, 59 25, 59 25, 59 25, 59 25, 59 25, 59 25, 59 25, 59 25, 59 25, 59 25, 59 25, 59 25, 59 25, 59 25, 59 25, 59 25, 59 25, 59 25, 59 25, 59 25, 59 25, 59 25, 59 25, 59 25, 59 25, 59 25, 59 25, 59 25, 59 25, 59 25, 59 25, 59 25, 59 25, 59 25, 59 25, 59 25, 59 25, 59 25, 59 25, 59 25, 59 25, 59 25, 59 25, 59 25, 59 25, 59 25, 59 25, 59 25, 59 25, 59 25, 59 25, 59 25, 59 25, 59 25, 59 25, 59 25, 59 25, 59 25, 59 25, 59 25, 59 25, 59 25, 59 25, 59 25, 59 25, 59 25, 59 25, 59 25, 59 25, 59 25, 59 25, 59 25, 59 25, 59 25, 59 25, 59 25, 59 25, 59 25, 59 25, 59 25, 59 25, 59 25, 59 25, 59 25, 59 25, 59 25, 59 25, 59 25, 59 25, 59 25, 59 25, 59 25, 59 25, 59 25, 59 25, 59 25, 59 25, 59 25, 59 25, 59 25, 59 25, 59 25, 59 25, 59 25, 59 25, 59 25, 59 25, 59 25, 59 25, 59 25, 59 25, 59 25, 59 25, 59 25, 59 25, 59 25, 59 25, 59 25, 59 25, 59 25, 59 25, 59 25, 59 25, 59 25, 59 25, 59 25, 59 25, 59 25, 59 25, 59 2	39 6 1,64 22 4,37 1,139,17 980,70 11,51 5,17 3,35 1,88 7,34 40 11	122   12   144   44   44   44   44   44	66 34348 88 7474 40 100 100 20 285,579 20 285,579 81 10,005 81 10,005 81 11,005 81 11,	3 284 1100 1 100 1 100 1 100 1 100 1 100 1 100 1 100 1 100 1 100 1 100 1 100 1 100 1 100 1 100 1 100 1 100 1 100 1 100 1 100 1 100 1 100 1 100 1 100 1 100 1 100 1 100 1 100 1 100 1 100 1 100 1 100 1 100 1 100 1 100 1 100 1 100 1 100 1 100 1 100 1 100 1 100 1 100 1 100 1 100 1 100 1 100 1 100 1 100 1 100 1 100 1 100 1 100 1 100 1 100 1 100 1 100 1 100 1 100 1 100 1 100 1 100 1 100 1 100 1 100 1 100 1 100 1 100 1 100 1 100 1 100 1 100 1 100 1 100 1 100 1 100 1 100 1 100 1 100 1 100 1 100 1 100 1 100 1 100 1 100 1 100 1 100 1 100 1 100 1 100 1 100 1 100 1 100 1 100 1 100 1 100 1 100 1 100 1 100 1 100 1 100 1 100 1 100 1 100 1 100 1 100 1 100 1 100 1 100 1 100 1 100 1 100 1 100 1 100 1 100 1 100 1 100 1 100 1 100 1 100 1 100 1 100 1 100 1 100 1 100 1 100 1 100 1 100 1 100 1 100 1 100 1 100 1 100 1 100 1 100 1 100 1 100 1 100 1 100 1 100 1 100 1 100 1 100 1 100 1 100 1 100 1 100 1 100 1 100 1 100 1 100 1 100 1 100 1 100 1 100 1 100 1 100 1 100 1 100 1 100 1 100 1 100 1 100 1 100 1 100 1 100 1 100 1 100 1 100 1 100 1 100 1 100 1 100 1 100 1 100 1 100 1 100 1 100 1 100 1 100 1 100 1 100 1 100 1 100 1 100 1 100 1 100 1 100 1 100 1 100 1 100 1 100 1 100 1 100 1 100 1 100 1 100 1 100 1 100 1 100 1 100 1 100 1 100 1 100 1 100 1 100 1 100 1 100 1 100 1 100 1 100 1 100 1 100 1 100 1 100 1 100 1 100 1 100 1 100 1 100 1 100 1 100 1 100 1 100 1 100 1 100 1 100 1 100 1 100 1 100 1 100 1 100 1 100 1 100 1 100 1 100 1 100 1 100 1 100 1 100 1 100 1 100 1 100 1 100 1 100 1 100 1 100 1 100 1 100 1 100 1 100 1 100 1 100 1 100 1 100 1 100 1 100 1 100 1 100 1 100 1 100 1 100 1 100 1 100 1 100 1 100 1 100 1 100 1 100 1 100 1 100 1 100 1 100 1 100 1 100 1 100 1 100 1 100 1 100 1 100 1 100 1 100 1 100 1 100 1 100 1 100 1 100 1 100 1 100 1 100 1 100 1 100 1 100 1 100 1 100 1 100 1 100 1 100 1 100 1 100 1 100 1 100 1 100 1 100 1 100 1 100 1 100 1 100 1 100 1 100 1 100 1 100 1 100 1 100 1 100 1 100 1 100 1 100 1 100 1 100 1 100 1 100 1 100 1 100 1 100 1 100 1 100 1 100 1 100 1 100 1 100 1 100 1 100 1 100 1 100 1 100 1 100 1 100 1 100 1 100 1	2 678 310 48 16 13 13
Daily production of milk, April, 1930	ting 2, 2, 25, 25, 25, 25, 25, 25, 25, 25, 2	62 48 666 53 38 88 88 88 88 88 88 88 88 88 88 88 88	102 538 54 127 285 89 242 242 140 1,703 003 500,417 426 176,309 27 325 55 12,742 14 76 104 15,096 13 43 365 2,356 1 19 380 173,909 40,711 140 6,402 559 25,594 109 25,594 172 100 1992	36 6 1,64 22 4,33 1,136,11 980,70 11,51 5,17 3,33 1,88 7,34 1,88	12 12 14 14 14 17 18 18 18 18 18 18 18 18 18 18 18 18 18	66 34348 88 7474 40 100 100 20 285,579 20 285,579 81 10,005 81 10,005 81 11,005 81 11,	3 284 1100 1 100 1 100 1 100 1 100 1 100 1 100 1 100 1 100 1 100 1 100 1 100 1 100 1 100 1 100 1 100 1 100 1 100 1 100 1 100 1 100 1 100 1 100 1 100 1 100 1 100 1 100 1 100 1 100 1 100 1 100 1 100 1 100 1 100 1 100 1 100 1 100 1 100 1 100 1 100 1 100 1 100 1 100 1 100 1 100 1 100 1 100 1 100 1 100 1 100 1 100 1 100 1 100 1 100 1 100 1 100 1 100 1 100 1 100 1 100 1 100 1 100 1 100 1 100 1 100 1 100 1 100 1 100 1 100 1 100 1 100 1 100 1 100 1 100 1 100 1 100 1 100 1 100 1 100 1 100 1 100 1 100 1 100 1 100 1 100 1 100 1 100 1 100 1 100 1 100 1 100 1 100 1 100 1 100 1 100 1 100 1 100 1 100 1 100 1 100 1 100 1 100 1 100 1 100 1 100 1 100 1 100 1 100 1 100 1 100 1 100 1 100 1 100 1 100 1 100 1 100 1 100 1 100 1 100 1 100 1 100 1 100 1 100 1 100 1 100 1 100 1 100 1 100 1 100 1 100 1 100 1 100 1 100 1 100 1 100 1 100 1 100 1 100 1 100 1 100 1 100 1 100 1 100 1 100 1 100 1 100 1 100 1 100 1 100 1 100 1 100 1 100 1 100 1 100 1 100 1 100 1 100 1 100 1 100 1 100 1 100 1 100 1 100 1 100 1 100 1 100 1 100 1 100 1 100 1 100 1 100 1 100 1 100 1 100 1 100 1 100 1 100 1 100 1 100 1 100 1 100 1 100 1 100 1 100 1 100 1 100 1 100 1 100 1 100 1 100 1 100 1 100 1 100 1 100 1 100 1 100 1 100 1 100 1 100 1 100 1 100 1 100 1 100 1 100 1 100 1 100 1 100 1 100 1 100 1 100 1 100 1 100 1 100 1 100 1 100 1 100 1 100 1 100 1 100 1 100 1 100 1 100 1 100 1 100 1 100 1 100 1 100 1 100 1 100 1 100 1 100 1 100 1 100 1 100 1 100 1 100 1 100 1 100 1 100 1 100 1 100 1 100 1 100 1 100 1 100 1 100 1 100 1 100 1 100 1 100 1 100 1 100 1 100 1 100 1 100 1 100 1 100 1 100 1 100 1 100 1 100 1 100 1 100 1 100 1 100 1 100 1 100 1 100 1 100 1 100 1 100 1 100 1 100 1 100 1 100 1 100 1 100 1 100 1 100 1 100 1 100 1 100 1 100 1 100 1 100 1 100 1 100 1 100 1 100 1 100 1 100 1 100 1 100 1 100 1 100 1 100 1 100 1 100 1 100 1 100 1 100 1 100 1 100 1 100 1 100 1 100 1 100 1 100 1 100 1 100 1 100 1 100 1 100 1 100 1 100 1 100 1 100 1 100 1 100 1 100 1 100 1 100 1 100 1 100 1 100 1 100 1 100 1 100 1 100 1 100 1 100 1 100 1 100 1 100 1 100 1 100 1 100 1 100 1 100 1 100 1	2 678 310 48 16 16 13 13
Daily production of milk, April, 1930	ting 2, 25, 25, 26, 26, 26, 26, 26, 26, 26, 26, 26, 26	62 48 666 8 38 8 125, 28 52, 21 6, 58 60 776 29 3, 32 629 88 47, 85 55 12, 19 5, 10 28, 18 31, 44 4	102 538 578 242 242 178 399 127 440 178 399 127 426 178 399 127 742 14 76 178 399 178 380 173 909 380 173 909 40711 140 6,402 559 25,594 25,594 25,594 2778 127,478	36 1,64 22 4,33 1,139,10 980, 70 11,51 5,17 3,35 1,88 7,34 1,88 6,47 6,67	122   12   12   14   14   17   18   17   18   18   18   18   18	66 34343 88 34343 00 1040 1040 20 285,579 21 144,098 81 10,005 82 2 3,999 16 66 66 6 55 17 34 17 34 18 10,005 19 260 17 34 18 10,005 19 260 17 34 18 10,005 18 10,005 18 10,005 18 10,005 18 10,005 18 10,005 18 10,005 18 10,005 18 10,005 18 10,005 18 10,005 18 10,005 18 10,005 18 10,005 18 10,005 18 10,005 18 10,005 18 10,005 18 10,005 18 10,005 18 10,005 18 10,005 18 10,005 18 10,005 18 10,005 18 10,005 18 10,005 18 10,005 18 10,005 18 10,005 18 10,005 18 10,005 18 10,005 18 10,005 18 10,005 18 10,005 18 10,005 18 10,005 18 10,005 18 10,005 18 10,005 18 10,005 18 10,005 18 10,005 18 10,005 18 10,005 18 10,005 18 10,005 18 10,005 18 10,005 18 10,005 18 10,005 18 10,005 18 10,005 18 10,005 18 10,005 18 10,005 18 10,005 18 10,005 18 10,005 18 10,005 18 10,005 18 10,005 18 10,005 18 10,005 18 10,005 18 10,005 18 10,005 18 10,005 18 10,005 18 10,005 18 10,005 18 10,005 18 10,005 18 10,005 18 10,005 18 10,005 18 10,005 18 10,005 18 10,005 18 10,005 18 10,005 18 10,005 18 10,005 18 10,005 18 10,005 18 10,005 18 10,005 18 10,005 18 10,005 18 10,005 18 10,005 18 10,005 18 10,005 18 10,005 18 10,005 18 10,005 18 10,005 18 10,005 18 10,005 18 10,005 18 10,005 18 10,005 18 10,005 18 10,005 18 10,005 18 10,005 18 10,005 18 10,005 18 10,005 18 10,005 18 10,005 18 10,005 18 10,005 18 10,005 18 10,005 18 10,005 18 10,005 18 10,005 18 10,005 18 10,005 18 10,005 18 10,005 18 10,005 18 10,005 18 10,005 18 10,005 18 10,005 18 10,005 18 10,005 18 10,005 18 10,005 18 10,005 18 10,005 18 10,005 18 10,005 18 10,005 18 10,005 18 10,005 18 10,005 18 10,005 18 10,005 18 10,005 18 10,005 18 10,005 18 10,005 18 10,005 18 10,005 18 10,005 18 10,005 18 10,005 18 10,005 18 10,005 18 10,005 18 10,005 18 10,005 18 10,005 18 10,005 18 10,005 18 10,005 18 10,005 18 10,005 18 10,005 18 10,005 18 10,005 18 10,005 18 10,005 18 10,005 18 10,005 18 10,005 18 10,005 1	3 284 1100 1 100 1 100 1 100 1 100 1 100 1 100 1 100 1 100 1 100 1 100 1 100 1 100 1 100 1 100 1 100 1 100 1 100 1 100 1 100 1 100 1 100 1 100 1 100 1 100 1 100 1 100 1 100 1 100 1 100 1 100 1 100 1 100 1 100 1 100 1 100 1 100 1 100 1 100 1 100 1 100 1 100 1 100 1 100 1 100 1 100 1 100 1 100 1 100 1 100 1 100 1 100 1 100 1 100 1 100 1 100 1 100 1 100 1 100 1 100 1 100 1 100 1 100 1 100 1 100 1 100 1 100 1 100 1 100 1 100 1 100 1 100 1 100 1 100 1 100 1 100 1 100 1 100 1 100 1 100 1 100 1 100 1 100 1 100 1 100 1 100 1 100 1 100 1 100 1 100 1 100 1 100 1 100 1 100 1 100 1 100 1 100 1 100 1 100 1 100 1 100 1 100 1 100 1 100 1 100 1 100 1 100 1 100 1 100 1 100 1 100 1 100 1 100 1 100 1 100 1 100 1 100 1 100 1 100 1 100 1 100 1 100 1 100 1 100 1 100 1 100 1 100 1 100 1 100 1 100 1 100 1 100 1 100 1 100 1 100 1 100 1 100 1 100 1 100 1 100 1 100 1 100 1 100 1 100 1 100 1 100 1 100 1 100 1 100 1 100 1 100 1 100 1 100 1 100 1 100 1 100 1 100 1 100 1 100 1 100 1 100 1 100 1 100 1 100 1 100 1 100 1 100 1 100 1 100 1 100 1 100 1 100 1 100 1 100 1 100 1 100 1 100 1 100 1 100 1 100 1 100 1 100 1 100 1 100 1 100 1 100 1 100 1 100 1 100 1 100 1 100 1 100 1 100 1 100 1 100 1 100 1 100 1 100 1 100 1 100 1 100 1 100 1 100 1 100 1 100 1 100 1 100 1 100 1 100 1 100 1 100 1 100 1 100 1 100 1 100 1 100 1 100 1 100 1 100 1 100 1 100 1 100 1 100 1 100 1 100 1 100 1 100 1 100 1 100 1 100 1 100 1 100 1 100 1 100 1 100 1 100 1 100 1 100 1 100 1 100 1 100 1 100 1 100 1 100 1 100 1 100 1 100 1 100 1 100 1 100 1 100 1 100 1 100 1 100 1 100 1 100 1 100 1 100 1 100 1 100 1 100 1 100 1 100 1 100 1 100 1 100 1 100 1 100 1 100 1 100 1 100 1 100 1 100 1 100 1 100 1 100 1 100 1 100 1 100 1 100 1 100 1 100 1 100 1 100 1 100 1 100 1 100 1 100 1 100 1 100 1 100 1 100 1 100 1 100 1 100 1 100 1 100 1 100 1 100 1 100 1 100 1 100 1 100 1 100 1 100 1 100 1 100 1 100 1 100 1 100 1 100 1 100 1 100 1 100 1 100 1 100 1 100 1 100 1 100 1 100 1 100 1 100 1 100 1 100 1 100 1 100 1 100 1 100 1 100 1 100 1 100 1 100 1 100 1 100 1 100 1 100 1 100 1 100 1 100 1 100 1	2 678 310 48 16 13 13 15 15 15 15 15 15 15 15 15 15 15 15 15
Daily production of milk, April, 1930	ting 2. 2. 25 Ilons 4.8,03 Ilons 13,468,903 Ilons 155,266 Ilons 155,266 Ilons 155,266 Ilons 155,266 Ilons 155,266 Ilons 155,266 Ilons 175,266 Ilons 175,266 Ilons 19,233 Ilons 19,233 Ilons 19,233 Ilons 19,234 Ilons 107,983 Ilons 17,506 Ilons 47,751 Ilons 47,751 Ilons 47,751 Ilons 47,751 Ilons 47,751 Ilons 47,751 Ilons 47,751 Ilons 47,751 Ilons 47,751 Ilons 47,751 Ilons 47,751 Ilons 47,751 Ilons 47,751 Ilons 47,751 Ilons 47,751 Ilons 47,751 Ilons 47,751 Ilons 47,751 Ilons 47,751 Ilons 47,751 Ilons 47,751 Ilons 47,751 Ilons 47,751 Ilons 47,751 Ilons 47,751 Ilons 47,751 Ilons 47,751 Ilons 47,751 Ilons 47,751 Ilons 47,751 Ilons 47,751 Ilons 47,751 Ilons 47,751 Ilons 47,751 Ilons 47,751 Ilons 47,751 Ilons 47,751 Ilons 47,751 Ilons 47,751 Ilons 47,751 Ilons 47,751 Ilons 47,751 Ilons 47,751 Ilons 47,751 Ilons 47,751 Ilons 47,751 Ilons 47,751 Ilons 47,751 Ilons 47,751 Ilons 47,751 Ilons 47,751 Ilons 47,751 Ilons 47,751 Ilons 47,751 Ilons 47,751 Ilons 47,751 Ilons 47,751 Ilons 47,751 Ilons 47,751 Ilons 47,751 Ilons 47,751 Ilons 47,751 Ilons 47,751 Ilons 47,751 Ilons 47,751 Ilons 47,751 Ilons 47,751 Ilons 47,751 Ilons 47,751 Ilons 47,751 Ilons 47,751 Ilons 47,751 Ilons 47,751 Ilons 47,751 Ilons 47,751 Ilons 47,751 Ilons 47,751 Ilons 47,751 Ilons 47,751 Ilons 47,751 Ilons 47,751 Ilons 47,751 Ilons 47,751 Ilons 47,751 Ilons 47,751 Ilons 47,751 Ilons 47,751 Ilons 47,751 Ilons 47,751 Ilons 47,751 Ilons 47,751 Ilons 47,751 Ilons 47,751 Ilons 47,751 Ilons 47,751 Ilons 47,751 Ilons 47,751 Ilons 47,751 Ilons 47,751 Ilons 47,751 Ilons 47,751 Ilons 47,751 Ilons 47,751 Ilons 47,751 Ilons 47,751 Ilons 47,751 Ilons 47,751 Ilons 47,751 Ilons 47,751 Ilons 47,751 Ilons 47,751 Ilons 47,751 Ilons 47,751 Ilons 47,751 Ilons 47,751 Ilons 47,751 Ilons 47,751 Ilons 47,751 Ilons 47,751 Ilons 47,751 Ilons 47,751 Ilons 47,751 Ilons 47,751 Ilons 47,751 Ilons 47,751 Ilons 47,751 Ilons 47,751 Ilons 47,751 Ilons 47,751 Ilons 47,751 Ilons 47,751 Ilons 47,751 Ilons 47,751 Ilons 47,751 Ilons 47,751 Ilons 47,751 Ilons 47,751 Ilons 47,751 Ilons 47,751 Ilon	62 48 666 8 8 8 8 8 8 629 8 8 8 47, 8 8 8 9 12, 12, 12, 13, 14, 14, 14, 14, 14, 14, 14, 14, 14, 14	102 538 89 127 235 878 894 127 442 15, 208 12 208 894 12, 742 14 13 24 365 12 365 12 365 12 365 12 365 12 365 12 365 12 365 12 365 12 365 12 365 12 365 12 365 12 365 12 365 12 365 12 365 12 365 12 365 12 365 12 365 12 365 12 365 12 365 12 365 12 365 12 365 12 365 12 365 12 365 12 365 12 365 12 365 12 365 12 365 12 365 12 365 12 365 12 365 12 365 12 365 12 365 12 365 12 365 12 365 12 365 12 365 12 365 12 365 12 365 12 365 12 365 12 365 12 365 12 365 12 365 12 365 12 365 12 365 12 365 12 365 12 365 12 365 12 365 12 365 12 365 12 365 12 365 12 365 12 365 12 365 12 365 12 365 12 365 12 365 12 365 12 365 12 365 12 365 12 365 12 365 12 365 12 365 12 365 12 365 12 365 12 365 12 365 12 365 12 365 12 365 12 365 12 365 12 365 12 365 12 365 12 365 12 365 12 365 12 365 12 365 12 365 12 365 12 365 12 365 12 365 12 365 12 365 12 365 12 365 12 365 12 365 12 365 12 365 12 365 12 365 12 365 12 365 12 365 12 365 12 365 12 365 12 365 12 365 12 365 12 365 12 365 12 365 12 365 12 365 12 365 12 365 12 365 12 365 12 365 12 365 12 365 12 365 12 365 12 365 12 365 12 365 12 365 12 365 12 365 12 365 12 365 12 365 12 365 12 365 12 365 12 365 12 365 12 365 12 365 12 365 12 365 12 365 12 365 12 365 12 365 12 365 12 365 12 365 12 365 12 365 12 365 12 365 12 365 12 365 12 365 12 365 12 365 12 365 12 365 12 365 12 365 12 365 12 365 12 365 12 365 12 365 12 365 12 365 12 365 12 365 12 365 12 365 12 365 12 365 12 365 12 365 12 365 12 365 12 365 12 365 12 365 12 365 12 365 12 365 12 365 12 365 12 365 12 365 12 365 12 365 12 365 12 365 12 365 12 365 12 365 12 365 12 365 12 365 12 365 12 365 12 365 12 365 12 365 12 365 12 365 12 365 12 365 12 365 12 365 12 365 12 365 12 365 12 365 12 365 12 365 12 365 12 365 12 365 12 365 12 365 12 365 12 365 12 365 12 365 12 365 12 365 12 365 12 365 12 365 12 365 12 365 12 365 12 365 12 365 12 365 12 365 12 365 12 365 12 365 12 365 12 365 12 365 12 365 12 365 12 365 12 365 12 365 12 365 12 365 12 365 12 365 12 365 12 365 12 365 12 365 12 365 12 365 12 365 12 365 12 365 12 365 12 365 12 365 12 365 12 365 12 365 12 3	36 1, 64 4, 36 1,139,14 980, 70 11, 51 5, 17 3, 35 1, 88 7, 34 40 11 12 6, 67 6, 67 6, 67 58, 27	12	66 6 3434 88 7474 60 3434 00 1040 1040 1040 1040 1050 1050 1050 1050 1050 1050 1050 1050 1050 1050 1050 1050 1050 1050 1050 1050 1050 1050 1050 1050 1050 1050 1050 1050 1050 1050 1050 1050 1050 1050 1050 1050 1050 1050 1050 1050 1050 1050 1050 1050 1050 1050 1050 1050 1050 1050 1050 1050 1050 1050 1050 1050 1050 1050 1050 1050 1050 1050 1050 1050 1050 1050 1050 1050 1050 1050 1050 1050 1050 1050 1050 1050 1050 1050 1050 1050 1050 1050 1050 1050 1050 1050 1050 1050 1050 1050 1050 1050 1050 1050 1050 1050 1050 1050 1050 1050 1050 1050 1050 1050 1050 1050 1050 1050 1050 1050 1050 1050 1050 1050 1050 1050 1050 1050 1050 1050 1050 1050 1050 1050 1050 1050 1050 1050 1050 1050 1050 1050 1050 1050 1050 1050 1050 1050 1050 1050 1050 1050 1050 1050 1050 1050 1050 1050 1050 1050 1050 1050 1050 1050 1050 1050 1050 1050 1050 1050 1050 1050 1050 1050 1050 1050 1050 1050 1050 1050 1050 1050 1050 1050 1050 1050 1050 1050 1050 1050 1050 1050 1050 1050 1050 1050 1050 1050 1050 1050 1050 1050 1050 1050 1050 1050 1050 1050 1050 1050 1050 1050 1050 1050 1050 1050 1050 1050 1050 1050 1050 1050 1050 1050 1050 1050 1050 1050 1050 1050 1050 1050 1050 1050 1050 1050 1050 1050 1050 1050 1050 1050 1050 1050 1050 1050 1050 1050 1050 1050 1050 1050 1050 1050 1050 1050 1050 1050 1050 1050 1050 1050 1050 1050 1050 1050 1050 1050 1050 1050 1050 1050 1050 1050 1050 1050 1050 1050 1050 1050 1050 1050 1050 1050 1050 1050 1050 1050 1050 1050 1050 1050 1050 1050 1050 1050 1050 1050 1050 1050 1050 1050 1050 1050 1050 1050 1050 1050 1050 1050 1050 1050 1050 1050 1050 1050 1050 1050 1050 1050 1050 1050 1050 1050 1050 1050 1050 1050 1050 1050 1050 1050 1050 1050 1050 1050 1050 1050 1050 1050 1050 1050 1050 1050 1050 1050	284 284 4 110 1 1 1 1 1 1 1 1 1 1 1 1 1 1 1 1	2 2 3 3 10 48 16 13 13 15 5 5 5 3 36
Daily production of milk, April, 1930	ting 2. 2. 25. 25. 25. 25. 25. 25. 25. 25. 2	62 48 666 8 125, 68 68 68 68 69 69 69 69 69 69 69 69 69 69 69 69 69	102 538 58 89 127 283 587 878 899 242 242 1426 176, 309 27 35 55 208 894 12, 742 14 76 104 13 43 365 2, 356 109 40, 711 140 6, 402 559 25, 594 572 101, 202 5736 127, 495 572 101, 202 388 1 505, 027 5763 2, 382 39, 703 39, 703 5763 2, 382	36 1, 64 20 4, 33 1,130,14 980, 7 5, 17 3, 35 1, 88 7, 34 1, 8 6, 6, 6 6, 6 6, 6 1, 9 2, 66 1, 9 2, 6 1, 9	122   12   14   14   14   17   18   17   18   17   18   17   18   17   18   18	66 6 3434 88 7404 00 1040 1040 1040 1040 1040 1040 1040 1040 1040 1040 1040 1040 1040 1040 1040 1040 1040 1040 1040 1040 1040 1040 1040 1040 1040 1040 1040 1040 1040 1040 1040 1040 1040 1040 1040 1040 1040 1040 1040 1040 1040 1040 1040 1040 1040 1040 1040 1040 1040 1040 1040 1040 1040 1040 1040 1040 1040 1040 1040 1040 1040 1040 1040 1040 1040 1040 1040 1040 1040 1040 1040 1040 1040 1040 1040 1040 1040 1040 1040 1040 1040 1040 1040 1040 1040 1040 1040 1040 1040 1040 1040 1040 1040 1040 1040 1040 1040 1040 1040 1040 1040 1040 1040 1040 1040 1040 1040 1040 1040 1040 1040 1040 1040 1040 1040 1040 1040 1040 1040 1040 1040 1040 1040 1040 1040 1040 1040 1040 1040 1040 1040 1040 1040 1040 1040 1040 1040 1040 1040 1040 1040 1040 1040 1040 1040 1040 1040 1040 1040 1040 1040 1040 1040 1040 1040 1040 1040 1040 1040 1040 1040 1040 1040 1040 1040 1040 1040 1040 1040 1040 1040 1040 1040 1040 1040 1040 1040 1040 1040 1040 1040 1040 1040 1040 1040 1040 1040 1040 1040 1040 1040 1040 1040 1040 1040 1040 1040 1040 1040 1040 1040 1040 1040 1040 1040 1040 1040 1040 1040 1040 1040 1040 1040 1040 1040 1040 1040 1040 1040 1040 1040 1040 1040 1040 1040 1040 1040 1040 1040 1040 1040 1040 1040 1040 1040 1040 1040 1040 1040 1040 1040 1040 1040 1040 1040 1040 1040 1040 1040 1040 1040 1040 1040 1040 1040 1040 1040 1040 1040 1040 1040 1040 1040 1040 1040 1040 1040 1040 1040 1040 1040 1040 1040 1040 1040 1040 1040 1040 1040 1040 1040 1040 1040 1040 1040 1040 1040 1040 1040 1040 1040 1040 1040 1040 1040 1040 1040 1040 1040 1040 1040 1040 1040 1040 1040 1040 1040 1040 1040 1040 1040 1040 1040 1040 1040 1040 1040 1040 1040 1040 1040 1040 1040 1040 1040 1040 1040 1040 1040 1040 1040 1040 1040 1040 1040 1040 1040 1	284 4 284 4 1199 6 6 8 889,028 4 79,668 4 1199 6 1 1 1 1 1 1 1 1 1 1 1 1 1 1 1 1	2 2 3 3 10 48 3 10 16 13 13 15 15 15 15 15 15 15 15 15 15 15 15 15
Daily production of milk, April, 1930	ting 2. 2. 25. 25. 25. 25. 25. 25. 25. 25. 2	62 48 666 66 66 66 66 66 66 66 66 66 66 66 6	102 538 54 127 285 89 127 285 92 242 127 426 176 309 27 325 55 208 894 12, 742 14 76 104 15, 096 13 365 173, 909 40, 711 14 0 6, 402 559 25, 584 572 101, 202 559 25, 584 572 101, 202 559 25, 584 572 101, 202 578 127, 495 572 101, 202 278 127, 495 572 101, 202 278 127, 495 578 127, 495 578 127, 495 578 127, 495 578 127, 495 578 127, 495 578 127, 495 578 127, 495 578 127, 495 578 127, 495 578 127, 495 578 127, 495 578 127, 495 578 127, 495 578 127, 495 578 127, 495 578 127, 495 578 127, 495 578 127, 495 578 127, 495 578 127, 495 578 127, 495 578 127, 495 578 127, 495 578 127, 495 578 127, 495 578 127, 495 578 127, 495 578 127, 495 578 127, 495 578 127, 495 578 127, 495 578 127, 495 578 127, 495 578 127, 495 578 127, 495 578 127, 495 578 127, 495 578 127, 495 578 127, 495 578 127, 495 578 127, 495 578 127, 495 578 127, 495 578 127, 495 578 127, 495 578 127, 495 578 127, 495 578 127, 495 578 127, 495 578 127, 495 578 127, 495 578 127, 495 578 127, 495 578 127, 495 578 127, 495 578 127, 495 578 127, 495 578 127, 495 578 127, 495 578 127, 495 578 127, 495 578 127, 495 578 127, 495 578 127, 495 578 127, 495 578 127, 495 578 127, 495 578 127, 495 578 127, 495 578 127, 495 578 127, 495 578 127, 495 578 127, 495 578 127, 495 578 127, 495 578 127, 495 578 127, 495 578 127, 495 578 127, 495 578 127, 495 578 127, 495 578 127, 495 578 127, 495 578 127, 495 578 127, 495 578 127, 495 578 127, 495 578 127, 495 578 127, 495 578 127, 495 578 127, 495 578 127, 495 578 127, 495 578 127, 495 578 127, 495 578 127, 495 578 127, 495 578 127, 495 578 127, 495 578 127, 495 578 127, 495 578 127, 495 578 127, 495 578 127, 495 578 127, 495 578 127, 495 578 127, 495 578 127, 495 578 127, 495 578 127, 495 578 127, 495 578 127, 495 578 127, 495 578 127, 495 578 127, 495 578 127, 495 578 127, 495 578 127, 495 578 127, 495 578 127, 495 578 127, 495 578 127, 495 578 127, 495 578 127, 495 578 127, 495 578 127, 495 578 127, 495 578 127, 495 578 127, 495 578 127, 495 578 127, 495 578 127, 495 578 127, 495 578 127, 495 578 127, 495 578 127, 495 578 1	7, 34 1, 64 1, 64 1, 130, 14 980, 7 11, 55 5, 17 3, 33 1, 88 7, 34 1, 88 7, 34 1, 88 7, 34 1, 88 1, 93 1, 88 1, 93 1, 93 1, 93 1, 93 1, 93 1, 93 1, 93 1, 93 1, 93 1, 93 1, 93 1, 93 1, 93 1, 93 1, 93 1, 93 1, 93 1, 93 1, 93 1, 93 1, 93 1, 93 1, 93 1, 93 1, 93 1, 93 1, 93 1, 93 1, 93 1, 93 1, 93 1, 93 1, 93 1, 93 1, 93 1, 93 1, 93 1, 93 1, 93 1, 93 1, 93 1, 93 1, 93 1, 93 1, 93 1, 93 1, 93 1, 93 1, 93 1, 93 1, 93 1, 93 1, 93 1, 93 1, 93 1, 93 1, 93 1, 93 1, 93 1, 93 1, 93 1, 93 1, 93 1, 93 1, 93 1, 93 1, 93 1, 93 1, 93 1, 93 1, 93 1, 93 1, 93 1, 93 1, 93 1, 93 1, 93 1, 93 1, 93 1, 93 1, 93 1, 93 1, 93 1, 93 1, 93 1, 93 1, 93 1, 93 1, 93 1, 93 1, 93 1, 93 1, 93 1, 93 1, 93 1, 93 1, 93 1, 93 1, 93 1, 93 1, 93 1, 93 1, 93 1, 93 1, 93 1, 93 1, 93 1, 93 1, 93 1, 93 1, 93 1, 93 1, 93 1, 93 1, 93 1, 93 1, 93 1, 93 1, 93 1, 93 1, 93 1, 93 1, 93 1, 93 1, 93 1, 93 1, 93 1, 93 1, 93 1, 93 1, 93 1, 93 1, 93 1, 93 1, 93 1, 93 1, 93 1, 93 1, 93 1, 93 1, 93 1, 93 1, 93 1, 93 1, 93 1, 93 1, 93 1, 93 1, 93 1, 93 1, 93 1, 93 1, 93 1, 93 1, 93 1, 93 1, 93 1, 93 1, 93 1, 93 1, 93 1, 93 1, 93 1, 93 1, 93 1, 93 1, 93 1, 93 1, 93 1, 93 1, 93 1, 93 1, 93 1, 93 1, 93 1, 93 1, 93 1, 93 1, 93 1, 93 1, 93 1, 93 1, 93 1, 93 1, 93 1, 93 1, 93 1, 93 1, 93 1, 93 1, 93 1, 93 1, 93 1, 93 1, 93 1, 93 1, 93 1, 93 1, 93 1, 93 1, 93 1, 93 1, 93 1, 93 1, 93 1, 93 1, 93 1, 93 1, 93 1, 93 1, 93 1, 93 1, 93 1, 93 1, 93 1, 93 1, 93 1, 93 1, 93 1, 93 1, 93 1, 93 1, 93 1, 93 1, 93 1, 93 1, 93 1, 93 1, 93 1, 93 1, 93 1, 93 1, 93 1, 93 1, 93 1, 93 1, 93 1, 93 1, 93 1, 93 1, 93 1, 93 1, 93 1, 93 1, 93 1, 93 1, 93 1, 93 1, 93 1, 93 1, 93 1, 93 1, 93 1, 93 1, 93 1, 93 1, 93 1, 93 1, 93 1, 93 1, 93 1, 93 1, 93 1, 93 1, 93 1, 93 1, 93 1, 93 1, 93 1, 93 1, 93 1, 93 1, 93 1, 93 1, 93 1, 93 1, 93 1, 93 1, 93 1, 93 1, 93 1, 93 1, 93 1, 93 1, 93 1, 93 1, 93 1, 93 1, 93 1, 93 1, 93 1, 93 1, 93 1, 93 1, 93 1, 93 1, 93 1, 93 1, 93 1, 93 1, 93 1, 93 1, 93 1, 93 1, 93 1, 93 1, 93 1, 93 1, 93 1, 93 1, 93 1, 93 1, 93 1, 93 1, 93 1, 93 1, 93 1, 93 1, 93 1, 93 1, 93 1, 93 1, 93	12 12 14 14 14 13 17 18 18 17 18 18 18 18 18 18 18 18 18 18 18 18 18	6 6 34848 744 4 0 1040 1040 1040 1040 1040 1040 1	284 4 1196 6 1, 0622 2 2, 377 9 749, 121 9 749, 121 9 749, 121 9 749, 121 9 749, 121 9 749, 121 9 749, 121 9 749, 121 9 749, 121 9 749, 121 9 749, 121 9 749, 121 9 749, 121 9 749, 121 9 749, 121 9 749, 121 9 749, 121 9 749, 121 9 749, 121 9 749, 121 9 749, 121 9 749, 121 9 749, 121 9 749, 121 9 749, 121 9 749, 121 9 749, 121 9 749, 121 9 749, 121 9 749, 121 9 749, 121 9 749, 121 9 749, 121 9 749, 121 9 749, 121 9 749, 121 9 749, 121 9 749, 121 9 749, 121 9 749, 121 9 749, 121 9 749, 121 9 749, 121 9 749, 121 9 749, 121 9 749, 121 9 749, 121 9 749, 121 9 749, 121 9 749, 121 9 749, 121 9 749, 121 9 749, 121 9 749, 121 9 749, 121 9 749, 121 9 749, 121 9 749, 121 9 749, 121 9 749, 121 9 749, 121 9 749, 121 9 749, 121 9 749, 121 9 749, 121 9 749, 121 9 749, 121 9 749, 121 9 749, 121 9 749, 121 9 749, 121 9 749, 121 9 749, 121 9 749, 121 9 749, 121 9 749, 121 9 749, 121 9 749, 121 9 749, 121 9 749, 121 9 749, 121 9 749, 121 9 749, 121 9 749, 121 9 749, 121 9 749, 121 9 749, 121 9 749, 121 9 749, 121 9 749, 121 9 749, 121 9 749, 121 9 749, 121 9 749, 121 9 749, 121 9 749, 121 9 749, 121 9 749, 121 9 749, 121 9 749, 121 9 749, 121 9 749, 121 9 749, 121 9 749, 121 9 749, 121 9 749, 121 9 749, 121 9 749, 121 9 749, 121 9 749, 121 9 749, 121 9 749, 121 9 749, 121 9 749, 121 9 749, 121 9 749, 121 9 749, 121 9 749, 121 9 749, 121 9 749, 121 9 749, 121 9 749, 121 9 749, 121 9 749, 121 9 749, 121 9 749, 121 9 749, 121 9 749, 121 9 749, 121 9 749, 121 9 749, 121 9 749, 121 9 749, 121 9 749, 121 9 749, 121 9 749, 121 9 749, 121 9 749, 121 9 749, 121 9 749, 121 9 749, 121 9 749, 121 9 749, 121 9 749, 121 9 749, 121 9 749, 121 9 749, 121 9 749, 121 9 749, 121 9 749, 121 9 749, 121 9 749, 121 9 749, 121 9 749, 121 9 749, 121 9 749, 121 9 749, 121 9 749, 121 9 749, 121 9 749, 121 9 749, 121 9 749, 121 9 749, 121 9 749, 121 9 749, 121 9 749, 121 9 749, 121 9 749, 121 9 749, 121 9 749, 121 9 749, 121 9 749, 121 9 749, 121 9 749, 121 9 749, 121 9 749, 121 9 749, 121 9 749, 121 9 749, 121 9 749, 121 9 749, 121 9 749, 121 9 749, 121 9 7	2 2 678 310 48 16 13 13 15 15 15 15 15 15 15 15 15 15 15 15 15
Daily production of milk, April, 1930	ting 2. 2. 25. 25. 25. 25. 25. 25. 25. 25. 2	62 48 666 8 8 8 8 8 8 8 62 1 125, 65 8 60 60 1 1, 10 1 28, 11 10 10 10 10 10 10 10 10 10 10 10 10	102 538 58 127 235 878 242 242 278 35 127 325 35 127 325 35 127 325 35 127 325 35 127 325 35 127 325 35 127 325 35 127 325 35 127 325 35 127 325 35 127 325 35 127 325 35 127 325 35 127 325 35 127 325 35 127 325 35 127 325 35 127 325 35 127 325 35 127 325 35 127 325 35 127 325 35 127 325 35 127 325 35 127 325 35 127 325 35 127 325 35 127 325 35 127 325 35 127 325 35 127 325 35 127 325 35 127 325 35 127 325 35 127 325 35 127 325 35 127 325 35 127 325 35 127 325 35 127 325 35 127 325 35 127 325 35 127 325 35 127 325 35 127 325 35 127 325 35 127 325 35 127 325 35 127 325 35 127 325 35 127 325 35 127 325 35 127 325 35 127 325 35 127 325 35 127 325 35 127 325 35 127 325 35 127 325 35 127 325 35 127 325 35 127 325 35 127 325 35 127 325 35 127 325 35 127 325 35 127 325 35 127 325 35 127 325 35 127 325 35 127 325 35 127 325 35 127 325 35 127 325 35 127 325 35 127 325 35 127 325 35 127 325 35 127 325 35 127 325 35 127 325 35 127 325 35 127 325 35 127 325 35 127 325 35 127 325 35 127 325 35 127 325 35 127 325 35 127 325 127 325 127 325 127 325 127 325 127 325 127 325 127 325 127 325 127 325 127 325 127 325 127 325 127 325 127 325 127 325 127 325 127 325 127 325 127 325 127 325 127 325 127 325 127 325 127 325 127 325 127 325 127 325 127 325 127 325 127 325 127 325 127 325 127 325 127 325 127 325 127 325 127 325 127 325 127 325 127 325 127 325 127 325 127 325 127 325 127 325 127 325 127 325 127 325 127 325 127 325 127 325 127 325 127 325 127 325 127 325 127 325 127 325 127 325 127 325 127 325 127 325 127 325 127 325 127 325 127 325 127 325 127 325 127 325 127 325 127 325 127 325 127 325 127 325 127 325 127 325 127 325 127 325 127 325 127 325 127 325 127 325 127 325 127 325 127 325 127 325 127 325 127 325 127 325 127 325 127 325 127 325 127 325 127 325 127 325 127 325 127 325 127 325 127 325 127 325 127 325 127 325 127 325 127 325 127 325 127 325 127 325 127 325 127 325 127 325 127 325 127 325 127 325 127 325 127 325 127 325 127 325 127 325 127 325 127 325 127 325 127 325 127 325 127 325 127 325 127 325 127 325 127 325 127 3	36 1, 64 20 4, 31 1, 130, 14 980, 7 5, 17 3, 35 1, 88 7, 34 11 2, 6, 47 6, 67 5, 27 2, 63 1, 99 2, 37 10, 10	122   12   14   4   4   4   4   4   4   4   4	66 34343 34343 00 1040 1040 1040 1040 1050 1070 1070 1070 1070 1070 1070 1070 1070 1070 1070 1070 1070 1070 1070 1070 1070 1070 1070 1070 1070 1070 1070 1070 1070 1070 1070 1070 1070 1070 1070 1070 1070 1070 1070 1070 1070 1070 1070 1070 1070 1070 1070 1070 1070 1070 1070 1070 1070 1070 1070 1070 1070 1070 1070 1070 1070 1070 1070 1070 1070 1070 1070 1070 1070 1070 1070 1070 1070 1070 1070 1070 1070 1070 1070 1070 1070 1070 1070 1070 1070 1070 1070 1070 1070 1070 1070 1070 1070 1070 1070 1070 1070 1070 1070 1070 1070 1070 1070 1070 1070 1070 1070 1070 1070 1070 1070 1070 1070 1070 1070 1070 1070 1070 1070 1070 1070 1070 1070 1070 1070 1070 1070 1070 1070 1070 1070 1070 1070 1070 1070 1070 1070 1070 1070 1070 1070 1070 1070 1070 1070 1070 1070 1070 1070 1070 1070 1070 1070 1070 1070 1070 1070 1070 1070 1070 1070 1070 1070 1070 1070 1070 1070 1070 1070 1070 1070 1070 1070 1070 1070 1070 1070 1070 1070 1070 1070 1070 1070 1070 1070 1070 1070 1070 1070 1070 1070 1070 1070 1070 1070 1070 1070 1070 1070 1070 1070 1070 1070 1070 1070 1070 1070 1070 1070 1070 1070 1070 1070 1070 1070 1070 1070 1070 1070 1070 1070 1070 1070 1070 1070 1070 1070 1070 1070 1070 1070 1070 1070 1070 1070 1070 1070 1070 1070 1070 1070 1070 1070 1070 1070 1070 1070 1070 1070 1070 1070 1070 1070 1070 1070 1070 1070 1070 1070 1070 1070 1070 1070 1070 1070 1070 1070 1070 1070 1070 1070 1070 1070 1070 1070 1070 1070 1070 1070 1070 1070 1070 1070 1070 1070 1070 1070 1070 1070 1070 1070 1070 1070 1070 1070 1070 1070 1070 1070 1070 1070 1070 1070 1070 1070 1070 1070 1070 1070 1070 1070 1070 1070 1070 1070 1070 1070 1070 1070 1070 1070 1070 1070 1070 1070 1070 1070 1070 1070 1070 1070 1070 1070 1070 1070 1070 1070 1070	3 284 1102 1 1064 1106 1 1065 1 1065 1 1065 1 1065 1 1065 1 1065 1 1065 1 1065 1 1065 1 1065 1 1065 1 1065 1 1065 1 1065 1 1065 1 1065 1 1065 1 1065 1 1065 1 1065 1 1065 1 1065 1 1065 1 1065 1 1065 1 1065 1 1065 1 1065 1 1065 1 1065 1 1065 1 1065 1 1065 1 1065 1 1065 1 1065 1 1065 1 1065 1 1065 1 1065 1 1065 1 1065 1 1065 1 1065 1 1065 1 1065 1 1065 1 1065 1 1065 1 1065 1 1065 1 1065 1 1065 1 1065 1 1065 1 1065 1 1065 1 1065 1 1065 1 1065 1 1065 1 1065 1 1065 1 1065 1 1065 1 1065 1 1065 1 1065 1 1065 1 1065 1 1065 1 1065 1 1065 1 1065 1 1065 1 1065 1 1065 1 1065 1 1065 1 1065 1 1065 1 1065 1 1065 1 1065 1 1065 1 1065 1 1065 1 1065 1 1065 1 1065 1 1065 1 1065 1 1065 1 1065 1 1065 1 1065 1 1065 1 1065 1 1065 1 1065 1 1065 1 1065 1 1065 1 1065 1 1065 1 1065 1 1065 1 1065 1 1065 1 1065 1 1065 1 1065 1 1065 1 1065 1 1065 1 1065 1 1065 1 1065 1 1065 1 1065 1 1065 1 1065 1 1065 1 1065 1 1065 1 1065 1 1065 1 1065 1 1065 1 1065 1 1065 1 1065 1 1065 1 1065 1 1065 1 1065 1 1065 1 1065 1 1065 1 1065 1 1065 1 1065 1 1065 1 1065 1 1065 1 1065 1 1065 1 1065 1 1065 1 1065 1 1065 1 1065 1 1065 1 1065 1 1065 1 1065 1 1065 1 1065 1 1065 1 1065 1 1065 1 1065 1 1065 1 1065 1 1065 1 1065 1 1065 1 1065 1 1065 1 1065 1 1065 1 1065 1 1065 1 1065 1 1065 1 1065 1 1065 1 1065 1 1065 1 1065 1 1065 1 1065 1 1065 1 1065 1 1065 1 1065 1 1065 1 1065 1 1065 1 1065 1 1065 1 1065 1 1065 1 1065 1 1065 1 1065 1 1065 1 1065 1 1065 1 1065 1 1065 1 1065 1 1065 1 1065 1 1065 1 1065 1 1065 1 1065 1 1065 1 1065 1 1065 1 1065 1 1065 1 1065 1 1065 1 1065 1 1065 1 1065 1 1065 1 1065 1 1065 1 1065 1 1065 1 1065 1 1065 1 1065 1 1065 1 1065 1 1065 1 1065 1 1065 1 1065 1 1065 1 1065 1 1065 1 1065 1 1065 1 1065 1 1065 1 1065 1 1065 1 1065 1 1065 1 1065 1 1065 1 1065 1 1065 1 1065 1 1065 1 1065 1 1065 1 1065 1 1065 1 1065 1 1065 1 1065 1 1065 1 1065 1 1065 1 1065 1 1065 1 1065 1 1065 1 1065 1 1065 1 1065 1 1065 1 1065 1 1065 1 1065 1 1065 1 1065 1 1065 1 1065 1 1065 1 1065 1 1065 1 1065 1 1065 1 1065 1 1065 1 1065 1 1065 1 1065 1 1065 1 1065 1 1065 1 1065 1 1065	2 2 678 310 48 16 13 13 15 15 15 15 15 15 15 15 15 15 15 15 15
Daily production of milk, April, 1930	ting 2. 2. 25 Ilons 4.8,03 Ilons 13,468,903 Ilons 155,265 Iting 92 Inds 44,09 Iting 975,82 Iting 975,82 Iting 107,98 Iting 107,98 Iting 47,75 Inber 1,50 Inber 47,75 Inber 47,75 Inber 47,75 Inber 47,75 Inber 47,75 Inber 47,75 Inber 47,75 Inber 1,50 Inber 47,75 Inber 1,50 Inber 1,50 Inber 1,50 Inber 1,50 Inber 1,50 Inber 1,50 Inber 1,50 Inber 1,50 Inber 1,50 Inber 1,50 Inber 1,50 Inber 1,50 Inber 1,50 Inber 1,50 Inber 1,50 Inber 1,50 Inber 1,50 Inber 1,50 Inber 1,50 Inber 1,50 Inber 1,50 Inber 1,50 Inber 1,50 Inber 1,50 Inber 1,50 Inber 1,50 Inber 1,50 Inber 1,50 Inber 1,50 Inber 1,50 Inber 1,50 Inber 1,50 Inber 1,50 Inber 1,50 Inber 1,50 Inber 1,50 Inber 1,50 Inber 1,50 Inber 1,50 Inber 1,50 Inber 1,50 Inber 1,50 Inber 1,50 Inber 1,50 Inber 1,50 Inber 1,50 Inber 1,50 Inber 1,50 Inber 1,50 Inber 1,50 Inber 1,50 Inber 1,50 Inber 1,50 Inber 1,50 Inber 1,50 Inber 1,50 Inber 1,50 Inber 1,50 Inber 1,50 Inber 1,50 Inber 1,50 Inber 1,50 Inber 1,50 Inber 1,50 Inber 1,50 Inber 1,50 Inber 1,50 Inber 1,50 Inber 1,50 Inber 1,50 Inber 1,50 Inber 1,50 Inber 1,50 Inber 1,50 Inber 1,50 Inber 1,50 Inber 1,50 Inber 1,50 Inber 1,50 Inber 1,50 Inber 1,50 Inber 1,50 Inber 1,50 Inber 1,50 Inber 1,50 Inber 1,50 Inber 1,50 Inber 1,50 Inber 1,50 Inber 1,50 Inber 1,50 Inber 1,50 Inber 1,50 Inber 1,50 Inber 1,50 Inber 1,50 Inber 1,50 Inber 1,50 Inber 1,50 Inber 1,50 Inber 1,50 Inber 1,50 Inber 1,50 Inber 1,50 Inber 1,50 Inber 1,50 Inber 1,50 Inber 1,50 Inber 1,50 Inber 1,50 Inber 1,50 Inber 1,50 Inber 1,50 Inber 1,50 Inber 1,50 Inber 1,50 Inber 1,50 Inber 1,50 Inber 1,50 Inber 1,50 Inber 1,50 Inber 1,50 Inber 1,50 Inber 1,50 Inber 1,50 Inber 1,50 Inber 1,50 Inber 1,50 Inber 1,50 Inber 1,50 Inber 1,50 Inber 1,50 Inber 1,50 Inber 1,50 Inber 1,50 Inber 1,50 Inber 1,50 Inber 1,50 Inber 1,50 Inber 1,50 Inber 1,50 Inber 1,50 Inber 1,50 Inber 1,50 Inber 1,50 Inber 1,50 Inber 1,50 Inber 1,50 Inber 1,50 Inber 1,50 Inber 1,50 Inber 1,50 Inber 1,50 Inber 1,50 Inber 1,50 Inber 1,50 Inber 1,50 Inber 1,50 Inber 1,50 Inber 1,50 Inber 1,50 Inber 1,50 Inbe	62 48 666 8 8 8 8 8 8 8 8 8 8 8 8 8 8 8 8	102 538 58 127 235 58 59 25 208 242 208 208 208 208 208 208 208 208 208 20	36 1, 64 20 4, 20 1, 130, 14 980, 7 5, 17 3, 35 1, 88 7, 34 11 2, 66 6, 67 2, 68 1, 93 10, 16	122   12   14   4   4   4   4   4   4   4   4	66 3434 3434 60 3434 00 1040 1040 1040 1040 1040 1050 1050 1050 1050 1050 1050 1050 1050 1050 1050 1050 1050 1050 1050 1050 1050 1050 1050 1050 1050 1050 1050 1050 1050 1050 1050 1050 1050 1050 1050 1050 1050 1050 1050 1050 1050 1050 1050 1050 1050 1050 1050 1050 1050 1050 1050 1050 1050 1050 1050 1050 1050 1050 1050 1050 1050 1050 1050 1050 1050 1050 1050 1050 1050 1050 1050 1050 1050 1050 1050 1050 1050 1050 1050 1050 1050 1050 1050 1050 1050 1050 1050 1050 1050 1050 1050 1050 1050 1050 1050 1050 1050 1050 1050 1050 1050 1050 1050 1050 1050 1050 1050 1050 1050 1050 1050 1050 1050 1050 1050 1050 1050 1050 1050 1050 1050 1050 1050 1050 1050 1050 1050 1050 1050 1050 1050 1050 1050 1050 1050 1050 1050 1050 1050 1050 1050 1050 1050 1050 1050 1050 1050 1050 1050 1050 1050 1050 1050 1050 1050 1050 1050 1050 1050 1050 1050 1050 1050 1050 1050 1050 1050 1050 1050 1050 1050 1050 1050 1050 1050 1050 1050 1050 1050 1050 1050 1050 1050 1050 1050 1050 1050 1050 1050 1050 1050 1050 1050 1050 1050 1050 1050 1050 1050 1050 1050 1050 1050 1050 1050 1050 1050 1050 1050 1050 1050 1050 1050 1050 1050 1050 1050 1050 1050 1050 1050 1050 1050 1050 1050 1050 1050 1050 1050 1050 1050 1050 1050 1050 1050 1050 1050 1050 1050 1050 1050 1050 1050 1050 1050 1050 1050 1050 1050 1050 1050 1050 1050 1050 1050 1050 1050 1050 1050 1050 1050 1050 1050 1050 1050 1050 1050 1050 1050 1050 1050 1050 1050 1050 1050 1050 1050 1050 1050 1050 1050 1050 1050 1050 1050 1050 1050 1050 1050 1050 1050 1050 1050 1050 1050 1050 1050 1050 1050 1050 1050 1050 1050 1050 1050 1050 1050 1050 1050 1050 1050 1050 1050 1050 1050 1050 1050 1050 1050 1050 1050 1050 1050 1050 1050 1050 1050 1050 1050 1050 1050 1050 1050 1050 1050 1050 105	284 1196 1 1,0622 2,377 240 121 10,043 2 22,78 3	2 678 310 48 16 13 13 5 5 5 5 3 6 5 7 7 1
Daily production of milk, April, 1930	ting 2. 2. 25 tlons 4. 8, 03 tlons 13,408,903 tlons 15,408,903 tlons 155, 26 ting 92 mds 155, 26 ting 975, 82 ting 107, 98 ting 17, 75 nber 17, 75 nber 47, 75 nber 60, 61 ting 483, 22 nber 1, 100 nber 1, 100 nber 1, 100 nber 1, 100 nber 1, 100 nber 1, 100 nber 1, 100 nber 1, 100 nber 1, 100 nber 1, 100 nber 1, 100 nber 1, 100 nber 1, 100 nber 1, 100 nber 1, 100 nber 1, 100 nber 1, 100 nber 1, 100 nber 1, 100 nber 1, 100 nber 1, 100 nber 1, 100 nber 1, 100 nber 1, 100 nber 1, 100 nber 1, 100 nber 1, 100 nber 1, 100 nber 1, 100 nber 1, 100 nber 1, 100 nber 1, 100 nber 1, 100 nber 1, 100 nber 1, 100 nber 1, 100 nber 1, 100 nber 1, 100 nber 1, 100 nber 1, 100 nber 1, 100 nber 1, 100 nber 1, 100 nber 1, 100 nber 1, 100 nber 1, 100 nber 1, 100 nber 1, 100 nber 1, 100 nber 1, 100 nber 1, 100 nber 1, 100 nber 1, 100 nber 1, 100 nber 1, 100 nber 1, 100 nber 1, 100 nber 1, 100 nber 1, 100 nber 1, 100 nber 1, 100 nber 1, 100 nber 1, 100 nber 1, 100 nber 1, 100 nber 1, 100 nber 1, 100 nber 1, 100 nber 1, 100 nber 1, 100 nber 1, 100 nber 1, 100 nber 1, 100 nber 1, 100 nber 1, 100 nber 1, 100 nber 1, 100 nber 1, 100 nber 1, 100 nber 1, 100 nber 1, 100 nber 1, 100 nber 1, 100 nber 1, 100 nber 1, 100 nber 1, 100 nber 1, 100 nber 1, 100 nber 1, 100 nber 1, 100 nber 1, 100 nber 1, 100 nber 1, 100 nber 1, 100 nber 1, 100 nber 1, 100 nber 1, 100 nber 1, 100 nber 1, 100 nber 1, 100 nber 1, 100 nber 1, 100 nber 1, 100 nber 1, 100 nber 1, 100 nber 1, 100 nber 1, 100 nber 1, 100 nber 1, 100 nber 1, 100 nber 1, 100 nber 1, 100 nber 1, 100 nber 1, 100 nber 1, 100 nber 1, 100 nber 1, 100 nber 1, 100 nber 1, 100 nber 1, 100 nber 1, 100 nber 1, 100 nber 1, 100 nber 1, 100 nber 1, 100 nber 1, 100 nber 1, 100 nber 1, 100 nber 1, 100 nber 1, 100 nber 1, 100 nber 1, 100 nber 1, 100 nber 1, 100 nber 1, 100 nber 1, 100 nber 1, 100 nber 1, 100 nber 1, 100 nber 1, 100 nber 1, 100 nber 1, 100 nber 1, 100 nber 1, 100 nber 1, 100 nber 1, 100 nber 1, 100 nber 1, 100 nber 1, 100 nber 1, 100 nber 1, 100 nber 1, 100 nber 1, 100 nber 1, 100 nber 1, 100 nb	624 8 666 668 8 8 8 8 8 8 8 8 8 8 8 8 8 8	102 538 54 127 285 89 127 285 92 242 12 78 89 12 78 89 12 78 89 12 78 89 12 78 89 12 78 89 12 78 89 12 78 12 89 12 89 12 89 12 89 12 89 12 89 12 89 12 89 12 89 12 89 12 89 12 89 12 89 12 89 12 89 12 89 12 89 12 89 12 89 12 89 12 89 12 89 12 89 12 89 12 89 12 89 12 89 12 89 12 89 12 89 12 89 12 89 12 89 12 89 12 89 12 89 12 89 12 89 12 89 12 89 12 89 12 89 12 89 12 89 12 89 12 89 12 89 12 89 12 89 12 89 12 89 12 89 12 89 12 89 12 89 12 89 12 89 12 89 12 89 12 89 12 89 12 89 12 89 12 89 12 89 12 89 12 89 12 89 12 89 12 89 12 89 12 89 12 89 12 89 12 89 12 89 12 89 12 89 12 89 12 89 12 89 12 89 12 89 12 89 12 89 12 89 12 89 12 89 12 89 12 89 12 89 12 89 12 89 12 89 12 89 12 89 12 89 12 89 12 89 12 89 12 89 12 89 12 89 12 89 12 89 12 89 12 89 12 89 12 89 12 89 12 89 12 89 12 89 12 89 12 89 12 89 12 89 12 89 12 89 12 89 12 89 12 89 12 89 12 89 12 89 12 89 12 89 12 89 12 89 12 89 12 89 12 89 12 89 12 89 12 89 12 89 12 89 12 89 12 89 12 89 12 89 12 89 12 89 12 89 12 89 12 89 12 89 12 89 12 89 12 89 12 89 12 89 12 89 12 89 12 89 12 89 12 89 12 89 12 89 12 89 12 89 12 89 12 89 12 89 12 89 12 89 12 89 12 89 12 89 12 89 12 89 12 89 12 89 12 89 12 89 12 89 12 89 12 89 12 89 12 89 12 89 12 89 12 89 12 89 12 89 12 89 12 89 12 89 12 89 12 89 12 89 12 89 12 89 12 89 12 89 12 89 12 89 12 89 12 89 12 89 12 89 12 89 12 89 12 89 12 89 12 89 12 89 12 89 12 89 12 89 12 89 12 89 12 89 12 89 12 89 12 89 12 89 12 89 12 89 12 89 12 89 12 89 12 89 12 89 12 89 12 89 12 89 12 89 12 89 12 89 12 89 12 89 12 89 12 89 12 89 12 89 12 89 12 89 12 89 12 89 12 89 12 89 12 89 12 89 12 89 12 89 12 89 12 89 12 89 12 89 12 89 12 89 12 89 12 89 12 89 12 89 12 89 12 89 12 89 12 89 12 89 12 89 12 89 12 89 12 89 12 89 12 89 12 89 12 89 12 89 12 89 12 89 12 89 12 89 12 89 12 89 12 89 12 89 12 89 12 89 12 89 12 89 12 89 12 89 12 89 12 89 12 89 12 89 12 89 12 89 12 89 12 89 12 89 12 89 12 89 12 89 12 89 12 89 12 89 12 89 12 89 12 89 12 89 12 89 12 89 12 89 12 89 12 89 12 89 12 89 12 89 12 89 12 89 12 89 12 89 12 89 12 89 12 89 12 89 12 89 12 89 12 89 12 89 12	7, 34 6, 42 1, 130, 14 980, 76 11, 51 3, 35 1, 88 7, 34 1, 88 7, 34 6, 67 6, 67 1, 92 2, 63 10, 10	12 12 14 14 14 13 11 12 12 14 15 15 15 16 16 16 17 17 18 17 18 17 18 17 18 17 18 17 18 17 18 18 18 18 18 18 18 18 18 18 18 18 18	66 6 3434 88 7434 60 344 60	284 4 1196 6 1 1, 0622 4 2, 377 49, 121 1 10, 271 8 875 9 2 2, 978 8 1 8 1 1 1 1 1 1 1 1 1 1 1 1 1 1 1 1	2 2 678 310 48 16 13 13 15 15 15 15 15 15 15 15 15 15 15 15 15
Daily production of milk, April, 1930	ting 2, 25  llons 13,468,90  llons 13,468,90  llons 15,525  ting 155, 25  ting 7,53  llons 19, 23  nds 17, 50  nber 17, 50  nber 47, 75  nber 47, 75  nber 17, 50  nber 17, 50  nber 17, 50  nber 17, 50  nber 17, 50  nber 17, 50  nber 17, 50  nber 17, 50  nber 17, 50  nber 17, 50  nber 17, 50  nber 17, 50  nber 17, 50  nber 17, 50  nber 17, 50  nber 17, 50  nber 17, 50  nber 17, 50  nber 17, 50  nber 17, 50  nber 17, 50  nber 17, 50  nber 17, 50  nber 17, 50  nber 17, 50  nber 17, 50  nber 17, 50  nber 17, 50  nber 17, 50  nber 17, 50  nber 17, 50  nber 17, 50  nber 17, 50  nber 17, 50  nber 17, 50  nber 17, 50  nber 17, 50  nber 18, 44  ting 373  nber 385, 73  nber 385, 73	62 48 666 66 66 66 66 66 66 66 66 66 66 66 6	102 538 54 127 285 89 127 285 92 127 318 5 55 208 894 12, 742 14 76 104 13 365 2, 356 109 40, 711 14 0 6, 402 559 25, 584 572 101, 202 24 388 572 101, 202 24 36 572 115 24 778 32 27 36 32, 832 155 24 6, 365 27 29 5, 634 6, 362 24 778 32 47 6, 365 24 778 32 47 6, 365 24 778 32 47 6, 365 24 778 32 47 6, 365 24 778 32 47 6, 365 24 778 32 47 6, 365 24 778 32 47 6, 365 24 778 318 6, 365 6, 365 27 20 27 318 6, 365 6, 367 29 1, 507 29 1, 507 29 1, 507 29 1, 507 29 1, 507 29 1, 507 29 1, 507 29 1, 507 29 1, 507 29 1, 507 29 1, 507 29 1, 507 29 1, 507 29 1, 507 29 1, 507 29 1, 507 29 1, 507 29 1, 507 29 1, 507 29 1, 507 29 1, 507 29 1, 507 29 1, 507 29 1, 507 29 1, 507 29 1, 507 29 1, 507 29 1, 507 29 1, 507 29 1, 507 29 1, 507 29 1, 507 29 1, 507 29 1, 507 29 1, 507 29 1, 507 29 1, 507 29 1, 507 29 1, 507 29 1, 507 29 1, 507 29 1, 507 29 1, 507 29 1, 507 29 1, 507 29 1, 507 29 1, 507 29 1, 507 29 1, 507 29 1, 507 29 1, 507 29 1, 507 29 1, 507 29 1, 507 29 1, 507 29 1, 507 29 1, 507 29 1, 507 29 1, 507 29 1, 507 29 1, 507 29 1, 507 29 1, 507 29 1, 507 29 1, 507 29 1, 507 29 1, 507 29 1, 507 29 1, 507 29 1, 507 29 1, 507 29 1, 507 29 1, 507 29 1, 507 29 1, 507 29 1, 507 29 1, 507 29 1, 507 29 1, 507 29 1, 507 29 1, 507 29 1, 507 29 1, 507 29 1, 507 29 1, 507 29 1, 507 29 1, 507 29 1, 507 29 1, 507 29 1, 507 29 1, 507 29 1, 507 29 1, 507 29 1, 507 29 1, 507 29 1, 507 29 1, 507 29 1, 507 29 1, 507 29 1, 507 29 1, 507 29 1, 507 29 1, 507 29 1, 507 29 1, 507 29 1, 507 29 1, 507 29 1, 507 29 1, 507 29 1, 507 29 1, 507 29 1, 507 29 1, 507 29 1, 507 29 1, 507 29 1, 507 29 1, 507 29 1, 507 29 1, 507 29 1, 507 29 1, 507 29 1, 507 29 1, 507 29 1, 507 29 1, 507 29 1, 507 29 1, 507 29 1, 507 29 1, 507 29 1, 507 29 1, 507 29 1, 507 29 1, 507 29 1, 507 29 1, 507 29 1, 507 29 1, 507 29 1, 507 29 1, 507 29 1, 507 29 1, 507 29 1, 507 29 1, 507 29 1, 507 29 1, 507 29 1, 507 29 1, 507 29 1, 507 29 1, 507 29 1, 507 29 1, 507 29 1, 507 29 1, 507 29 1, 507 29 1, 507 29 1, 507 29 1, 507 29 1, 507 29 1, 507 29 1, 507 29 1, 507 29 1, 507 29 1, 5	7, 34 1, 64 1, 64 1, 130, 14 980, 76 11, 55 5, 17 3, 38 1, 88 7, 34 46 6, 67 6, 67 6, 67 1, 25 2, 68 1, 92 10, 16 11, 21 22, 23 10, 11 11, 22 21, 23 21, 21, 21 21, 23 21, 21, 21 21, 21 21, 21 21, 21 21, 21 21, 21 21, 21 21, 21 21, 21 21, 21 21, 21 21, 21 21, 21 21, 21 21, 21 21, 21 21, 21 21, 21 21, 21 21, 21 21, 21 21, 21 21, 21 21, 21 21, 21 21, 21 21, 21 21, 21 21, 21 21, 21 21, 21 21, 21 21, 21 21, 21 21, 21 21, 21 21, 21 21, 21 21, 21 21, 21 21, 21 21, 21 21, 21 21, 21 21, 21 21, 21 21, 21 21, 21 21, 21 21, 21 21, 21 21, 21 21, 21 21, 21 21, 21 21, 21 21, 21 21, 21 21, 21 21, 21 21, 21 21, 21 21, 21 21, 21 21, 21 21, 21 21, 21 21, 21 21, 21 21, 21 21, 21 21, 21 21, 21 21, 21 21, 21 21, 21 21, 21 21, 21 21, 21 21, 21 21, 21 21, 21 21, 21 21, 21 21, 21 21, 21 21, 21 21, 21 21, 21 21, 21 21, 21 21, 21 21, 21 21, 21 21, 21 21, 21 21, 21 21, 21 21, 21 21, 21 21, 21 21, 21 21, 21 21, 21 21, 21 21, 21 21, 21 21, 21 21, 21 21, 21 21, 21 21, 21 21, 21 21, 21 21, 21 21, 21 21, 21 21, 21 21, 21 21, 21 21, 21 21, 21 21, 21 21, 21 21, 21 21, 21 21, 21 21, 21 21, 21 21, 21 21, 21 21, 21 21, 21 21, 21 21, 21 21, 21 21, 21 21, 21 21, 21 21, 21 21, 21 21, 21 21, 21 21, 21 21, 21 21, 21 21, 21 21, 21 21, 21	12 12 14 14 14 13 17 18 18 18 18 18 18 18 18 18 18 18 18 18	66 12666 34848 44 15,0566 99 105 55 2046 6 99 105 55 204 184 188 4 17 5 55 204 10 10 10 10 10 10 10 10 10 10 10 10 10	284 284 4 1196 6 1 1 1 1 1 1 1 1 1 1 1 1 1 1 1 1	2 2 678 310 48 16 13 16 13 16 15 15 15 15 15 15 15 15 15 15 15 15 15
Daily production of milk, April, 1930	ting 2. 2. 25. 25. 25. 25. 25. 25. 25. 25. 2	62 48 666 66 66 66 66 66 66 66 66 66 66 66 6	102 538 54 127 285 89 127 285 92 127 318 5 55 208 894 12, 742 14 76 104 13 365 2, 356 109 40, 711 14 0 6, 402 559 25, 584 572 101, 202 24 388 572 101, 202 24 36 572 115 24 778 32 27 36 32, 832 155 24 6, 365 27 29 5, 634 6, 362 24 778 32 47 6, 365 24 778 32 47 6, 365 24 778 32 47 6, 365 24 778 32 47 6, 365 24 778 32 47 6, 365 24 778 32 47 6, 365 24 778 32 47 6, 365 24 778 318 6, 365 6, 365 27 20 27 318 6, 365 6, 367 29 1, 507 29 1, 507 29 1, 507 29 1, 507 29 1, 507 29 1, 507 29 1, 507 29 1, 507 29 1, 507 29 1, 507 29 1, 507 29 1, 507 29 1, 507 29 1, 507 29 1, 507 29 1, 507 29 1, 507 29 1, 507 29 1, 507 29 1, 507 29 1, 507 29 1, 507 29 1, 507 29 1, 507 29 1, 507 29 1, 507 29 1, 507 29 1, 507 29 1, 507 29 1, 507 29 1, 507 29 1, 507 29 1, 507 29 1, 507 29 1, 507 29 1, 507 29 1, 507 29 1, 507 29 1, 507 29 1, 507 29 1, 507 29 1, 507 29 1, 507 29 1, 507 29 1, 507 29 1, 507 29 1, 507 29 1, 507 29 1, 507 29 1, 507 29 1, 507 29 1, 507 29 1, 507 29 1, 507 29 1, 507 29 1, 507 29 1, 507 29 1, 507 29 1, 507 29 1, 507 29 1, 507 29 1, 507 29 1, 507 29 1, 507 29 1, 507 29 1, 507 29 1, 507 29 1, 507 29 1, 507 29 1, 507 29 1, 507 29 1, 507 29 1, 507 29 1, 507 29 1, 507 29 1, 507 29 1, 507 29 1, 507 29 1, 507 29 1, 507 29 1, 507 29 1, 507 29 1, 507 29 1, 507 29 1, 507 29 1, 507 29 1, 507 29 1, 507 29 1, 507 29 1, 507 29 1, 507 29 1, 507 29 1, 507 29 1, 507 29 1, 507 29 1, 507 29 1, 507 29 1, 507 29 1, 507 29 1, 507 29 1, 507 29 1, 507 29 1, 507 29 1, 507 29 1, 507 29 1, 507 29 1, 507 29 1, 507 29 1, 507 29 1, 507 29 1, 507 29 1, 507 29 1, 507 29 1, 507 29 1, 507 29 1, 507 29 1, 507 29 1, 507 29 1, 507 29 1, 507 29 1, 507 29 1, 507 29 1, 507 29 1, 507 29 1, 507 29 1, 507 29 1, 507 29 1, 507 29 1, 507 29 1, 507 29 1, 507 29 1, 507 29 1, 507 29 1, 507 29 1, 507 29 1, 507 29 1, 507 29 1, 507 29 1, 507 29 1, 507 29 1, 507 29 1, 507 29 1, 507 29 1, 507 29 1, 507 29 1, 507 29 1, 507 29 1, 507 29 1, 507 29 1, 507 29 1, 507 29 1, 507 29 1, 507 29 1, 507 29 1, 507 29 1, 507 29 1, 507 29 1, 507 29 1, 507 29 1, 507 29 1, 507 29 1, 507 29 1, 5	36 1, 64 1, 64 1, 136, 14 980, 7 ( 11, 51, 17 3, 38 1, 88 7, 34 4( 11, 22 2, 66, 44 6, 67 2, 68 1, 99 2, 33 10, 10 11, 21 2, 33 10, 10 11, 21 2, 33 10, 10 11, 21 11,	12 12 14 14 14 13 17 12 14 15 17 12 16 16 17 17 18 17 18 17 18 17 18 17 18 17 18 17 18 18 18 18 18 18 18 18 18 18 18 18 18	66 1266 3484 3484 15,056 69 106 66 69 107 22 2 2 3,999 200 6 5 5 10 10 10 10 10 10 10 10 10 10 10 10 10	284 4 1196 6 2 2 2 3 37 2 40 6 10 1 1 1 1 1 1 1 1 1 1 1 1 1 1 1 1 1	2,2,3,6,6,6,6,6,6,6,6,6,6,6,6,6,6,6,6,6,
Daily production of milk, April, 1930	ting 2. 2. 25  tlons 2. 48, 63  tlons 13,468,903  tlons 155, 26  ting 92  mds 155, 26  ting 975, 82  ting 975, 82  ting 107, 98  ting 107, 98  ting 47, 75  mber 47, 75  mber 47, 75  mber 60, 61  mber 1, 1, 50  mber 60, 61  mber 1, 1, 50  mber 1, 1, 50  mber 1, 1, 50  mber 1, 1, 50  mber 1, 1, 50  mber 1, 1, 50  mber 1, 1, 50  mber 1, 1, 50  mber 1, 1, 50  mber 1, 1, 50  mber 1, 1, 50  mber 1, 1, 50  mber 1, 1, 50  mber 1, 1, 50  mber 1, 1, 50  mber 1, 1, 50  mber 1, 1, 50  mber 1, 1, 50  mber 1, 1, 50  mber 1, 1, 50  mber 1, 1, 50  mber 1, 1, 50  mber 1, 1, 50  mber 1, 1, 50  mber 1, 1, 50  mber 1, 1, 50  mber 1, 1, 50  mber 1, 1, 50  mber 1, 1, 50  mber 1, 1, 50  mber 1, 1, 50  mber 1, 1, 50  mber 1, 1, 50  mber 1, 1, 50  mber 1, 1, 50  mber 1, 1, 50  mber 1, 1, 50  mber 1, 1, 50  mber 1, 1, 50  mber 2, 1, 26  mber 32, 1, 26  mber 4, 98  mber 4, 98  mber 4, 98	62 48 666 66 66 66 66 66 66 66 66 66 66 66 6	102 538 54 127 285 589 2422 242 208 2832 47 226 6, 235 6	36 1, 64 1, 64 1, 136, 14 980, 7 ( 11, 51, 17 3, 38 1, 88 7, 34 4( 11, 22 2, 66, 44 6, 67 2, 68 1, 99 2, 33 10, 10 11, 21 2, 33 10, 10 11, 21 2, 33 10, 10 11, 21 11,	12 12 14 14 14 13 17 18 18 18 18 18 18 18 18 18 18 18 18 18	66 1266 3484 3484 15,056 69 106 66 69 107 22 2 2 3,999 200 6 5 5 10 10 10 10 10 10 10 10 10 10 10 10 10	284 4 1196 6 2 2 2 3 37 2 40 6 10 1 1 1 1 1 1 1 1 1 1 1 1 1 1 1 1 1	2 2 3 3 3 4 3 3 5 5 5 5 5 5 5 5 5 5 5 5 5 5

¹ Including estimates for incomplete reports.

COUNTY TABLE X.—VALUE OF CROPS, 1929; VALUE OF LIVESTOCK, 1930; AND VALUE OF LIVESTOCK PRODUCTS, 1929

-	ITEM (See definitions in Introduction)	THE STATE	Apache	Cochise	Coconino	Gila
1 2 3 4 5 6	VALUE OF CROPS, 1929  Field and orchard crops, vegetables, and farm gardens, total value  Cereals.  Other grains and seeds  Hay and forage.  Vegetables (including all potatoes and sweetpotatoes)  Fruits and nuts  All other field crops	1, 222, 035 839, 773 5, 745, 444 4, 760, 526 1, 844, 664	Dollars 331, 739 106, 005 10, 498 119, 791 29, 715 26, 650	Dollars 379, 921 32, 611 29, 828 118, 911 110, 621 61, 633	Dollars 359, 167 47, 750 70, 076 80, 442 118, 842 35, 395	Dollars 152, 480 38, 408 4, 293 49, 444 12, 474 28, 636
8	All other field crops.  Farm garden vegetables (excluding potatoes and sweetpotatoes) grown for home use only.  Receipts from sales of nursery, greenhouse, and hothouse products, etc.;	216, 605	39, 075	26, 263	6, 662	19, 225
9 10 11	Trees, plants, vines, flower and vegetable seeds, bulbs, etc.  Flowers, plants, and vegetables grown under glass, and flowers grown in the open.  Value of forest products, cut on farms, for home use and for sale.	328, 457 47, 190 382, 006	70 55, 695	147 75 32, 742	1,001 3,775 11,636	1, 500 800 9, 207
	VALUE OF LIVESTOCK ON FARMS, APRIL 1, 1930				=	
12 13 14 15 16 17 18 19 20 21 22	Domestic animals, chickens, and bees, total value  Domestic animals, total value  Horses and coits  Mules and mule coits  Asses and burros  Cattle  Swine  Sheep and lambs  Goats and kids  Chickens  Bees  VALUE OF LIVESTOCK PRODUCTS, 1929	48, 049, 672 3, 220, 477 672, 455 34, 070 33, 670, 800 289, 765 9, 084, 649 1, 077, 456 487, 074	5, 211, 567 5, 200, 576 474, 978 31, 192 9, 950 1, 672, 025 8, 900 2, 755, 682 247, 849 8, 384 2, 607	4, 651, 505 4, 586, 299 159, 237 34, 436 1, 700 4, 287, 653 13, 760 61, 135 228, 378 48, 436 16, 770	4, 030, 182 4, 018, 472 279, 634 30, 464 5, 100 1, 308, 659 9, 234 2, 346, 405 38, 916 11, 268	5, 833, 847 5, 820, 941 835, 648 18, 163 5, 393, 818 14, 446 7, 720 10, 970 1, 936
23 24 25 26 27 28 29 30 31 32 33 34	Dairy products sold and butter churned:  Butter, cream, and whole milk sold, total value.  Butter sold.  Cream sold as butterfat.  Cream sold nn as butterfat.  Whole milk sold.  Butter churned.  Wool shorn (unwashed).  Mohair and kid hair clipped (unwashed).  Poultry raised, total value.  Chickens.  Turkeys.  Ducks.  Geese.  Geese.  Chicken products:	66, 072 590, 321 66, 204 4, 210, 799 243, 050 1, 308, 340 296, 366 1, 176, 775 879, 730 286, 072	18, 758 2, 272 8, 332 1, 140 7, 014 14, 933 803, 207 18, 559 16, 687 12, 993 3, 651 11	177, 965 7, 934 21, 971 2, 414 146, 546 29, 355 9, 355 9, 558 136, 709 92, 896 48, 187 598	47, 649 966 1, 848 762 44, 073 6, 020 447, 052 750 22, 429 18, 982 3, 295 96 56	102, 368 331 2, 460 99, 587 6, 792 77 2, 996 25, 764 20, 168 5, 484 84 28
36 37 38 39	Chicken eggs produced Chicken eggs sold Chickens sold Honey produced	1.466.313	33, 962 16, 675 5, 450 530	217, 007 171, 306 50, 391 7, 178	48, 820 34, 558 7, 525 267	40, 654 28, 017 4, 663 259

COUNTY TABLE XI.—FARM MORTGAGE DEBT, 1930; AND CHARGES ON MORTGAGE DEBT, AND TAXES, 1929

	(See definitions in Introduction)	THE STATE	Apache	Cochise	Coconino	Gila
	FARM MORTGAGE DEBT, 1980					
1	All farms operated by ownersnumber_	11, 204	1, 380	760	698	248
2	Free from mortgage deht nilmher	4, 822	336	483	176	186
3	Mortgaged number_	3, 606	54	227	48	55
4	Mortgagednumber_ Proportion of farms mortgagedper cent_	31.9	3.9	29. 9	6.9	22. 2
Ď	No mortgage report	2,866	990	50	474	1 .7
ē	Farms operated by full ownersnumber	9, 727	1, 259	517	640	245
7	Free from mortgage debtnumber_	4, 159	264	330	133	183
8	acres	889, 066	63, 110	198, 964	58, 452	21, 218
9	Value of land and buildingsdollarsdollarsnumber	27, 272, 474	609, 792	1, 871, 880	700, 298	819, 110
0	Mortgaged (amount of debt reported) number -	2,775	51	143	35 6, 858	7, 428
1		326, 259	12, 730	46, 314 862, 982	183, 200	460, 575
2	Value of land and buildingsdollarsdollars.	37, 253, 823	283, 800			164, 350
3	Amount of mortgage debtdollars_	11, 618, 069 31, 19	83, 034 29, 26	238, 532 27, 64	57, 175 31, 21	35.68
4	Ratio of debt to valueper cent	13. 425	29. 20 5. 565	8. 035	5, 234	8, 857
5	Average value per farm (land and buildings)dollars	4, 187	1, 628	1, 668	1.634	3, 161
6	A verage amount of mortgage debt, per farm dollars Average value per acre (land and buildings) dollars dollars	114. 18	22, 29	18.63	26.71	62.01
7	Average value per acre (tand and buildings)	35. 61	6. 52	5. 15	8.34	22. 13
8	Average amount of mortgage debt, per acredollars_ Mortgaged (amount of debt not reported)number_	46	0.02	3	3	3
9	Mortgaged (amount of debt not reported)	46, 175	42.308	897	330	138
1	Value of land and buildings	584. 555	166, 500	9, 200	12,300	9, 900
2	No mortgage reportnumber_	2, 747	942	41	469	7
-	Parmer amounted by full amount comming no other farm land:	-, , - ,				
2	Reporting both mortgage debt and chargesnumber_	2, 228	35	112	23	45
3		269, 293	9,008	40, 136	4,007	6,013
5	Value of land and buildingsdollars	29, 853, 887	215, 590	678, 582	111, 550	404, 875
ĕ	A mount of mortgage debtconservations and a mount of mortgage debtconservations are a mortgage debt	9, 269, 706	52, 442	189, 639	35, 797	146, 450
7	Dotio of dobt to volue	31.05	24, 32	27. 95	32, 09	36. 17
8	Charges on mortgage debt (interest, etc.), 1929 dollars. Ratio of charges to debt per cent.	699, 794	4, 024	16, 211	2,564	11, 355
9	Ratio of charges to debtper cent	7. 55	7.67	8. 55	7. 16	7.75
	FARM TAXES, 1929					
0	Rerms operated by full owners	9, 727	1, 259	517	640	245
ĭ	Farms operated by full ownersnumber	4, 456	191	411	86	186
ì	per cent reporting	45.8	15.2	79. 5	13. 4	75, 9
3	acres	911, 348	106, 736	198, 495	37, 666	23, 584
ĭ	Taxes on all farm propertydollars	862, 405	23, 196	34, 924	6, 735	15, 831
5	Value of land and buildingsdollars	51, 947, 182	1,076,185	2, 464, 357	431,868	1, 145, 595
6	Taxes on land and huildings onlydollars	680, 907	15, 911	22, 431	4, 848	7,816
7	A verage, per acredollars	0. 75	0.15	0.11	0.13	0.33
8	Ratio of taxes to valueper cent	1.31	1.48	0.91	1.12	0.68
	Farms operated by full owners owning no other farm land:			064		162
9	Reporting both total taxes and real-estate taxesnumber	3, 625	159 95, 375	354 170, 031	55 9, 811	18, 082
0		686, 638 658, 388	95, 376 18, 977	27, 760	3, 182	12, 404
1	Taxes on all farm propertydollarsdollars	40, 659, 142	932, 145	2, 115, 232	268, 558	913, 595
2	Value of land and buildingsdollarsTaxes on land and buildings onlydollarsdollars		13, 037	18, 222	2, 132	5,710
3 4	Taxes on land and buildings onlyper cent	524, 486 1. 29	13,037	0.86	0.79	0.63
:	Katio of taxes to valueper cent	1, 40		0.00	U. 18	

County Table X.—VALUE OF CROPS, 1929; VALUE OF LIVESTOCK, 1930; AND VALUE OF LIVESTOCK PRODUCTS 1929—Continued

	ITEM (See definitions in Introduction)	Graham	Greenlee	Maricopa	Mohave	Navajo
1 2 3 4 5 6 7 8	VALUE OF CROPS, 1929  Field and orchard crops, vegetables, and farm gardens, total value Cerenls Other grains and seeds Hay and forage. Vegetables (including all potatoes and sweetpotatoes) Fruits and nuts. All other field crops Farm garden vegetables (excluding potatoes and sweetpotatoes) grown for home use only Receipts from sales of nursery, greenhouse, and hothouse products, etc.: Trees, plants, vines, flower and vegetables seeds, bulbs, etc.	1, 284, 155 2, 405	Dollars 277, 633 38, 543 602 76, 968 24, 966 6, 921 108, 858 20, 775	Dollars 20, 223, 662 602, 195 232, 130 3, 130, 661 1, 364, 664 11, 565, 232 18, 134 298, 263	Dollars 63, 301 2, 340 1, 752 22, 622 13, 035 9, 152 4, 972 9, 428	Dollars 294, 310 80, 800 7, 608 118, 517 44, 319 19, 700 795 22, 511
10 11	Flowers, plants, and vegetables grown under glass, and flowers grown in the open  Value of forest products, cut on farms, for home use and for sale	6, 210	9, 641	14, 195 52, 526	850 7, 130	35 40, 967
12 13 14 15 16 17 18 19 20 21	VALUE OF LIVESTOCK ON FARMS, APRIL 1, 1930  Domestic animals, chickens, and bees, total value.  Domestic animals, total value.  Horses and colts.  Mules and mule colts.  Asses and burros.  Cattle.  Swine.  Sheep and lambs.  Goats and kids.  Chickens.  Bees.  VALUE OF LIVESTOCK PRODUCTS, 1929	2, 453, 857 2, 415, 782 131, 850 15, 427 910 2, 088, 605 10, 485 52, 551 115, 861 31, 499 6, 576	2, 066, 363 2, 056, 424 70, 961 13, 587 280 1, 913, 893 7, 289 16, 527 33, 887 8, 699 1, 240	6, 002, 555 5, 661, 444 413, 879 221, 947 1, 080 4, 245, 151 111, 322 663, 368 4, 707 207, 399 133, 712	1, 280, 669 1, 372, 612 119, 241 10, 868 2, 470 828, 489 7, 920 319, 230 84, 394 6, 393 1, 664	3, 572, 370 3, 561, 507 412, 917 37, 238 6, 210 1, 767, 613 12, 915 1, 185, 795 139, 669 9, 647 1, 216
23 24 25 26 27 28 29 30 31 32 33 34 35	Dairy products sold and butter churned: Butter, cream, and whole milk sold, total value Butter sold. Cream sold as butterfat. Cream sold not as butterfat. Whole milk sold. Butter churned. Wool shorn (unwashed). Mohair and kid hair clipped (unwashed). Poultry raised, total value. Chickens. Turkeys. Ducks. Geese.	2, 764 64, 509 604 31, 204 24, 853 8, 570 51, 786 78, 915 50, 881 27, 914 26	26, 424 2, 182 6, 339 1, 528 16, 375 7, 679 2, 966 20, 533 19, 915 16, 747 3, 101 67	3, 455, 560 19, 827 439, 123 38, 472 2, 958, 138 60, 865 111, 174 2, 469 483, 170 366, 840 100, 154 4, 733 2, 452	23, 119 447 1, 459 20, 446 3, 163 57, 451 34, 807 15, 330 12, 400 2, 693 179 58	83, 195 6, 371 6, 642 4, 948 65, 234 17, 592 121, 206 2, 205 25, 914 20, 367 5, 464 39
36 37 38 39	Chicken products: Chicken eggs produced	128, 397 100, 957 22, 794 2, 179	34, 584 26, 562 8, 445 739	808, 115 602, 826 157, 041 53, 145	25, 855 13, 692 4, 942 302	43, 094 29, 723 11, 166 422

COUNTY TABLE XI.—FARM MORTGAGE DEBT, 1930; AND CHARGES ON MORTGAGE DEBT, AND TAXES, 1929—Continued

	ITEM (See definitions in Introduction)	Graham	Greenlee	Maricopa	Mobave	Navajo
-	FARM MORTGAGE DEBT, 1930					
2	All farms operated by ownersnumber	522 216 234	181 102 56	3, 317 1, 128 2, 023	314 252 17	1, 228 440 105
3 4 5	Proportion of farms mortgaged per cent. No mortgage report. number. Farms operated by full owners number.	44.8 72 426	30.9 23 151	61. 0 166 2, 805	4.9 75 319	8. 6 683 1, 129
7 8	Free from mortgage debtnumber	187 24, 609	86 17, 570	1, 028 43, 682	232 82, 992	375 104, 218
9 10 11	Value of land and buildings acres.  Mortgaged (amount of debt reported) number acres.	1, 385, 550 172 22, 615	305, 097 41 3, 414	12, 893, 389 1, 609 81, 081	624, 958 16 3, 217	631, 053 76 19, 074
12 13 14	Value of land and buildings dollars Amount of mortgage debt dollars Ratio of debt to value per cent.	2,019,810 579,710 28,70	264, 900 103, 136 38, 93	25, 339, 508 7, 804, 785 30, 80	109, 790 38, 700 35, 25	355, 807 97, 241 27, 33
15 16 17	Average value per farm (land and buildings) dollars.  Average amount of mortgage debt, per farm dollars.  Average value per acre (land and buildings) dollars.	11, 743 3, 370 89, 31	6, 461 2, 516 77, 59	15, 749 4, 851 312, 52	6, 862 2, 419 34, 13	4, 682 1, 279 18, 65
18 19 20	Average amount of mortgage debt, per acredollars	25. 63 3 270	30. 21 2 646	96. 26 19	12, 03	5. 10
21	Value of land and buildings dollars.  No mortgage report number Farms operated by full owners owning no other farm land;	4, 750 64	5, 380 22	278, 000 149		678
23 24	Reporting both mortgage debt and chargesnumber_acres	146 18,725	33 2, 384 218, 100	1, 324 63, 295 20, 259, 048	13 3, 006 99, 790	46 16,615 296,346
25 26 27	Value of land and buildings dollars Amount of mortgage debt	1, 748, 810 480, 293 27, 46	83, 044 38. 08	6, 230, 768 30, 76 472, 700	36, 200 36, 28 2, 658	76, 661 25. 87 5, 078
28 29	Charges on mortgage debt (interest, etc.), 1929 dollars_ Ratio of charges to debtper cent	34, 264 7. 13	6, 432 7. 75	7. 59	7. 34	6.62
30 31	FARM TAXES, 1929  Farms operated by full ownersnumber  Reporting both total taxes and real-estate taxesnumber  per cent reporting	426 352	151 109	2, 805 1, 931	319 68	1, 129 161
32 33 34	acres Taxes on all farm property dollars	82. 6 120, 818 59, 118	72. 2 15, 912 13, 845	68, 8 93, 371 529, 856	21. 3 39, 232 5, 374	14. 3 47, 531 15, 872
35 36 37	Value of land and buildings dollars dollars dollars dollars dollars dollars dollars dollars	3, 334, 250 45, 878 0, 38	541, 332 7, 525 0, 47	31, 821, 961 437, 883 4, 69	366, 972 3, 772 0, 10	740, 119 10, 910 0, 23
90	Ratio of taxes to valueper cent	1. 38 266	1. 39 86	1, 38 1, 580	1. 03 56	1. 47
40 41	Toras on all form property dollars	34, 325 40, 961 2, 383, 240	8, 924 9, 015 408, 032	69, 534 404, 041 24, 663, 596	32, 216 4, 405 316, 622	44, 457 14, 267 674, 684
42 43 44	Value of land and buildings dollars.  Taxes on land and buildings only dollars.  Ratio of taxes to value per cent.	2, 383, 240 33, 210 1, 39	408, 032 5, 095 1. 25	24, 503, 596 337, 770 1. 37	3, 230 1, 02	9, 891 1. 47

## AGRICULTURE—ARIZONA

COUNTY TABLE X.—VALUE OF CROPS, 1929; VALUE OF LIVESTOCK, 1930; AND VALUE OF LIVESTOCK PRODUCTS, 1929—Continued

	(See definitions in Introduction)		Pinal	Santa Cruz	Yavapai	Yuma
1 2 3 4 5 6 7 8	VALUE OF CROPS, 1929  Field and orchard crops, vegetables, and farm gardens, total value  Cereals. Other grains and seeds. Hay and forage. Vegetables (including all potatoes and sweetpotatoes) Fruits and nuts. All other field crops. Farm garden vegetables (excluding potatoes and sweetpotatoes) grown for home use only- Receipts from sales of nursery, greenhouse, and hothouse products, etc.:	9, 032 278, 030 77, 985 21, 448 493, 600	Dollars 1, 806, 268 94, 634 2, 208 213, 840 209, 716 16, 810 1, 172, 600 7, 460	Dollars 77, 927 17, 490 5, 365 35, 238 5, 937 2, 783 9, 229 1, 885	Dollars 510, 537 34, 540 5, 281 270, 676 77, 669 96, 650	3, 098, 026 10, 794
9 10 11	Farm garden vegetables (excluding potatoes and sweet potatoes) grown for home use only- leceipts from sales of nursery, greenhouse, and hothouse products, etc.:  Trees, plants, vines, flower and vegetable seeds, bulbs, etc.  Flowers, plants, and vegetables grown under glass, and flowers grown in the open  Value of forest products, cut on farms, for home use and for sale.  VALUE OF LIVESTOCK ON FARMS. APRIL 1, 1930	56, 215	800 20, 470 73, 634	6, 669	4, 900 10, 900	
12 13 14 15 16 17 18 19 20 21 22	VALUE OF LIVESTOCK ON FARMS, APRIL 1, 1930  Domestic animals, chickens, and bees, total value.  Domestic animals, total value.  Horses and colts.  Mules and mule colts.  Asses and burros. Cattle. Swine. Sheep and lambs. Goats and kids. Chickens. Bees.  VALUE OF LIVESTOCK PRODUCTS, 1929	5, 031, 947 4, 966, 734 293, 750 74, 915 660 4, 511, 499 22, 528 53, 667 9, 715 55, 817	1, 503, 605 1, 464, 704 186, 604 47, 054 1, 082, 103 22, 445 59, 681 66, 277 20, 428 18, 473	1, 532, 411 1, 523, 919 54, 370 13, 555 340 1, 450, 760 3, 916 240 738 7, 129 1, 363	4, 763, 238 4, 713, 982 130, 068 25, 142 3, 940 2, 706, 016 26, 920 1, 523, 440 298, 456 35, 568 13, 688	778, 993 686, 276 108, 240 98, 417 110 414, 426 17, 685 46, 512 25, 437 67, 280
23 24 25 26 27 28 29 30 31 32 33 34 35	Dairy products sold and butter churned:  Butter, cream, and whole milk sold, total value.  Butter sold.  Cream sold as butterfat.  Cream sold was butterfat.  Whole milk sold.  Butter churned.  Wool shorn (unwashed).  Mohair and kid hair clipped (unwashed)  Poultry raised, total value.  Chickens.  Turkeys.  Ducks.  Geese.	2, 536 1, 541 3, 774 343, 247 5, 640 13, 986 4, 141 119, 201 108, 386 10, 336 387 32	181, 274 5, 473 225, 395 1, 018 149, 388 11, 183 11, 215 30, 866 53, 423 33, 880 10, 118 389	59, 807 1, 958 6, 926 50, 403 4, 902 16, 112 10, 257 12, 091 4, 083 67 16	179, 022 4, 930 403 6, 254 167, 435 17, 875 213, 367 117, 506 94, 114 68, 406 24, 863 572 208	128, 076 8, 081 6, 733 1, 553 111, 709 23, 198 8, 748 68, 848 44, 633 23, 724 401 90
36 37 38 39	Chicken products: Chicken eggs produced Chicken eggs sold Chickens sold Honey produced	217, 282 64, 751	67, 077 37, 429 9, 727 3, 467	28, 213 20, 413 5, 727 437	150, 206 112, 196 33, 811 1, 452	88,856 54,677 15,851 21,478

COUNTY TABLE XI.—FARM MORTGAGE DEBT, 1930; AND CHARGES ON MORTGAGE DEBT, AND TAXES 1929—Continued

(See definitions in Introduction)	Pima	Pinal	Santa Cruz	Yavapai	Yuma
FARM MORTGAGE DEBT, 1930				,	
All farms operated by ownersnumber_	644	783	173	518	
Free from mortgage debtnumber_	431	535	109	264	-
Mortgagednumber_		125	47	170	
Proportion of farms mortgagedper cent	26.1		27.2	32.8	
No mortgage reportnumber	45	123	17	84	
No mortgage reportnumbernumbernumbernumbernumber	575	707	143	439	
Free from mortgage debtnumbernumber	401	498	89	223	
Free from mortgage deutnumber_	89.184	34, 780	60.877	80, 509	8
Value of land and buildingsdollars_ Mortgaged (amount of debt reported)number_	1, 335, 161	2, 860, 280	458, 551	1, 550, 860	1. 226
Value of land and buildings.	1, 355, 161	2, 800, 280	408,001		1, 220
Mortgaged (amount of debt reported)number_	120	92		137	مَٰ ا
		15, 138	17, 392	59, 735	13
Value of land and buildingsdollarsdollars	1, 325, 570	1, 397, 075	348, 100	1, 369, 670	2, 933
Amount of mortgage debtdollars_	430, 599	453, 085	117, 032	517, 474	933
Ratio of debt to valueper cent	32.48	32. 43	33.62	37. 78	3
Average value per farm (land and buildings)dollars	10, 520	15, 186	9,408	9, 998	10
Average amount of mortgage debt, per farmdollarsdollars	3,417	4, 925	3, 163	3,777	4
Average value per acre (land and buildings)dollars_	75.89	92, 29	20, 01	22, 93	21
A vergge amount of mortgage debt, per acre	24.65	29.93	6.73	8, 66	
Mortgaged (amount of debt not reported) number acres	. 3		2	4	
acres	. 178		127	235	
Value of land and buildingsdollarsdollars_	17, 200		4,400	10.025	66
No mortgage report	4.5	117	15	75	1
Farms operated by full owners owning no other farm land: Reporting both mortgage debt and chargesnumber				1	! ;
Departing both mortgage debt and charges	105	72	29	111	
acres.	16,050	13, 141	9, 760	57, 221	
Volve of land and huildings	1 027 005	1, 104, 475	191, 500	1, 229, 090	2, 26
Amount of mortgage debtdollars	327, 765	377, 735	68, 274	469, 260	69
Ratio of debt to valueper cent	31.88	34. 20	35.65	38.18	00
Ratio of debt to value	23,852	28, 587	4, 455	33, 994	5
Charges on mortgage debt (interest, etc.), 1929 dollars Ratio of charges to debt per cent	7, 28		6.53	7.24	"
Ratio of charges to debt	1.45	1.01	0. 00	1.24	<u> </u>
FARM TAXES, 1929 Farms operated by full owners					- 1 A . 1
Dumber	575	707	143	439	Page 1
rarms operated by full owners and not extent toyon	199	140	106	439 284	
per cent reporting	34.6	19.8	74.1	64.7	
		24, 348		99,082	
acres  Taxes on all farm propertydollars	11,0/2	24, 548	42, 192	99, 082	19
Taxes on all farm property	21, 236		14, 991	32, 943	6
Value of land and buildingsdollars	1, 569, 180	1,799,150	632, 851	2, 422, 611	3, 60
Taxes on land and buildings onlydollars	14, 386	16, 993	10, 960	22, 947	51
Value of land and buildings Taxes on land and buildings only dollars Average, per acre Ratio of taxes to value  Farms operated by full owners owning no other farm land: Reporting both total taxes and real-estate taxes  Order	0.32	0.70	0. 26	0. 23	1
Ratio of taxes to valueper cent_	0.92	0.94	1.73	0.95	
Farms operated by full owners owning no other farm land:	1		_	l	1
Reporting both total taxes and real-estate taxesnumber_	169	104		230	
		20, 434	39, 840	89, 098	13
Taxes on all farm propertydollars_	18, 408	15, 510	13, 560	28, 061	47
Value of land and buildings dollars.	1. 341, 480	1, 330, 600	571, 651	2, 123, 076	2, 616
Cover on land and buildings only	12.178	12,640	9, 883	20, 051	41
Ratio of taxes to valueper cent	0.91	0.95	1.73	0.94	1

COUNTY TABLE XII.—COOPERATIVE MARKETING AND FARM EXPENDITURES, 1929; FARM MACHINERY, FACILITIES, ROADS, AND LAND OWNED AND RENTED BY PART OWNERS, 1930; TENANCY, 1930, 1925, AND 1920; TENANTS RELATED TO LANDLORD AND CASH RENT PAID, 1930; AND MOVEMENT OF FARM POPULATION, APRIL 1, 1929, TO MARCH 31, 1930

(See definitions in Introduction)	THE STATE	Apache	Cochise	Coconino	Gila	Graham	Gree les
COOPERATIVE MARKETING, 1929							
Cooperative marketing: Value of farm products solddollarsdollars	2, 952, 999	44,376	122, 146	17, 557	57, 741	298, 808	15,
Value of farm supplies purchased farms reporting dollars.	639 94, 937	20 325	33 11,419	1,923	3 1,416	88 1,453	
farms reporting	182 5, 972, 465	123,831	212, 434	41,783	71,683	819,457	41,
FARM EXPENDITURES, 1929							—-
Expenditures for— Feed (hay, grain, mill feed, etc., "not raised on this farm")—————dollars— farms reporting—	3, 471, 950	83,442	359, 090	68, 299	122, 365	158, 564	29,
Fertilizer (including commercial fertilizer, manure, marl, lime, and	6, 885	491	693	206	176	414	
ground limestone)dollars	176,021 524	590 2	592 17	141 4	270	694 6	
Commercial fertilizer (quantity purchased) farms reporting tons farms reporting	3,704 512	2	11 15	3 4	(2)	18	
Farm labor, exclusive of housework (cash)	10, 388, 821 6, 158	129,370 221	206, 608 352	113, 127 167	103, 257 140	496, 231 471	44
Days of labor employednumber_	3, 945, 948 2, 831, 795	65, 578 77, 240	82, 315 157, 338	31,250 43,179	41,628 48,780	180, 623 140, 684	19 15
Farm implements and machinery (incl. automobiles, trucks, tractors, etc.)dollars_ farms reportingdollars Electric light and power (paid to a power company)farms reporting	3, 565 772, 854	269 3,815	241 3,054	80 1,552	69 3, 754	238 6,443	
farms reporting	3,070	. 76	23	11	17	139	
FARM MACHINERY, FACILITIES, AND ROADS, 1930							
Farm machinery: Automobilesnumber	9, 916	302	848	240	198	571	
Motor trucks farms reporting number farms reporting farms reporting.	8, 211 3, 062	280 106	707 321	221 131	182 94	532 146	
farms reporting.	2, 719 2, 558	100	296 46	125 25	80 13	139 96	
farms reporting  Tractors	2,043 2,054	16	44 22	23	12 50	86 10	
Electric motors for farm work. farms reporting	1,427	2	12	4	18	8 108	
Stationary gas engines	3,095 2,357	33 24	607 430	43 42	64 49	76	
	2,672	68	154	33	48	102	
Telephones farms reporting Water piped into farmer's dwelling house farms reporting Water piped into bathroom farms reporting. Farmer's dwelling house lighted by electricity farms reporting.	4,083 2,772	108 30	405 196	57 26	68 45	203 144	
	2, 772 3, 671	81	65	28	29	162	
All farms	14,173	1,444	927	789	306	749	
Farms located on— Concrete roadnumber	1,187 150		5	8	4	54 28	•••
Asphalt roadnumber_ Macadam roadnumber_	75	200	15 61	8 58	5 29	205	
Gravel roadnumbernumbernumber	1,759 10					1 178	
Improved dirt road	3,442 5,085	121 546	310 466	71 283	96 154	235	
	2,465	577	70	361	17	48	
LAND OWNED AND RENTED BY PART OWNERS, 1930				05 050	400	057 500	-00
All land in farms operated by part owners	4, 564, 156 1, 018, 024	102, 175	1, 340, 785 395, 843	25, 683 15, 931 9, 752	439 241	257, 506 38, 276 219, 230	23 5 17
	3, 546, 132	591, 603	944, 942	9, 752	198	219, 230	17
TENANCY Proportion of tenancy1930_per cent	10.4		10 1	8, 1	14.7	28.7	
1925per cent	16. 4 21. 5	4.0 11.6	16. 1 11. 8 7. 7	7.2	11.0	21.4	
1920_per cent_	18. 1	6, 8	7.7	9. 7	7.3	14.7	
TENANTS RELATED TO LANDLORD AND CASH RENT PAID, 1930							
All tenants  Tenants related to landlord  Proportion of all tenants  Cash tenants related to landlord  Cash tenants related to landlord  Proportion of all cash tenants  Per cent  Cash tenants reporting amount of rent  Related to landlord  Innumber  Related to landlord  Innumber  Related to landlord  Innumber  Related to landlord  Innumber  Related to landlord  Innumber  Regres	2, 331 265	58 14	149 15	64 6	45 3	215 72	
Proportion of all tenantsper cent	11. 4 1, 115	24.1 16	10.1 99	9.4 23	6. 7 32	33. 5 45	
Cash tenants related to landlord number Proportion of all cash tenants	72 6. 5	6.3	3 3.0		32 3 9. 4	5 11. 1	
Cash tenants reporting amount of rent	1,113	16	98	23	32 3	45 5	-
	4, 965	160 250	50 180		37 310	572 5, 250	1
rent per year, total_dollars_ average rent per farm_dollars_	59, 150 845	250	90		103	1, 050 9, 18	
Not related to landlordnumber	11, 91 825	1. 56 11	3. 60 76	18	8. 38 26	31	
average rent per farm_dollars_average rent per farm_dollars_average rent per acre_dollars_number_land in farmsacres_rent per year, total_dollars_average rent per farm_dollars_	474, 333 975, 768	11, 455 2, 268	45, 663 19, 659 259	103, 925 6, 830 379	2, 951 7, 545	11, 327 19, 171	1 6
average rent per farm_dollars_ average rent per acre_dollars_	1, 183 2. 06	206 0. 20	0.43	379 0.07	290 2, 56	618 1. 69	,
Relationship not reportednumber	218 1, 216	4 42	20 50	5 41	3 13	9 170	
Relationship not reported average rent per acre. dollars  All other tenants	193 15. 9	13 31, 0	12 24.0	6 14. 6		67 39, 4	
MOVEMENT OF FARM POPULATION, APRIL 1, 1929, TO MARCH 31, 1930		01.0					
Persons who moved—				,			
To farms from cities, villages, or other incorporated places number	3,896	31	355 125	104	83 27	240 61	
farms reporting.  From farms to cities, villages, or other incorporated placesnumber farms reporting	1,107 1,588	31 14 22 18	148	34 38	33	72	
forms ronorting	495	18	65	11	12	20	

COUNTY TABLE XII.—COOPERATIVE MARKETING AND FARM EXPENDITURES, 1929; FARM MACHINERY, FACILITIES, ROADS, AND LAND OWNED AND RENTED BY PART OWNERS, 1930; TENANCY, 1930, 1925, AND 1920; TENANTS RELATED TO LANDLORD AND CASH RENT PAID, 1930; AND MOVEMENT OF FARM POPULATION, APRIL 1, 1929, TO MARCH 31, 1930—Continued

(See definitions in Introduction)	Maricopa	Mo- have	Navajo	Pima	Pinal	Santa Cruz	Yavapai	Yun
COOPERATIVE MARKETING, 1929								
Value of farm products solddoilars	1,848,105		10,639 15	132, 564 33	700 2	25, 969	31, 214	347,
Value of farm products sold dollars  Value of farm supplies purchased drams reporting dollars  farms reporting farms reporting	55, 140		1,490	13, 650	150	4	5,080	2,
Value of all farm products 1 on farms reporting cooperative salesdollars	3,448,829		32,148	240, 311	2, 900	29, 585	46, 625	861,
FARM EXPENDITURES, 1929								
Expenditures for— Feed (hay, grain, mill feed, etc., "not raised on this farm")—————dollars— farms reporting—	1,584,717 2,693	57, 548 242	55, 943 238	306, 612 310	133,057 291	72, 487 121	314, 052 493	126,
Fertilizer (including commercial fertilizer, manure, marl, lime, and ground limestone) dollars.	136, 498	140	170	1,048	1,518		1, 126	33,
farms reporting	381 3, 261	3	2	. 9 5	59 59		12 6	
Farm labor, exclusive of housework (cash) farms reporting dollars.  Days of labor employed farms reporting number.  Farm implements and machinery (incl. automobiles, trucks, tractors, etc.)dollars.	6, 257, 228	50,806	55, 499	481, 793	562, 675	73, 834	373, 454	1,440
Days of labor employednumber.	2, 962 2, 407, 936	104 21,433	153 26, 536	245 194, 926	227 223, 843	86 29, 015	294 131, 641	489
Farm implements and machinery (incl. automobiles, trucks, tractors, etc.)dollars	1,557,115 1,578	54,711 91	50, 741 142	121, 014 146	130, 124 158	44, 499 52	96, 093 151	294
Electric light and power (paid to a power company) farms reporting farms reporting farms reporting.	524, 405 2, 134	1,345 12	3,352 101	29, 254 132	134, 232 92	200	5, 979 53	55
FARM MACHINERY, FACILITIES, AND ROADS, 1980								
farm machinery: Automobilesnumber	4,655	215	234 209	455	576	177	519	
Motor trucks farms reporting number farms reporting farms reporting.	3,653 1,115	202 112	209	391 197	480 195	148 60	438 313	
	948 1, 621	100	61 58 20 20 2 2	167 107	175 224	55	284 62	
Tractors farms reporting number.  Floatric waster for form work	1,278	21 17	20	76	166	23 22	61	
	1,411 1,039	5 2	2	197 112	84 52	1	59 36	
farms reporting.	869 748	70 52	17 14	296 189	260 179	152 101	334 254	
Telephones ferms reporting	1,715	20	41	104	83	19	52	
Water piped into farmer's dwelling house farms reporting.  Water piped into bathroom farms reporting.  Farmer's dwelling house lighted by electricity. farms reporting.	1, 715 2, 108 1, 583	53 29	79 49	200 137	191 111	77 51	251 155	
Farmer's dwelling house lighted by electricity	2,537	15	107	163	61	13	104	
All farmsnumbernumber	4, 597	384	1, 287	757	1,008	220	675	
Goncrete roadnumber_ Asphalt roadnumber_	1, 109		1	7	1	5	<i>-</i>	
Macadam roadnumber	1		1	2	2	8	6	
Gravel roadnumber_ Sand-clay roadnumber_	530	12 8	97	137	54		126	
Improved dirt roadnumber_	1,508 1,051	128 198	103 389	206 355	255 627	94 104	151 360	
Unimproved dirt roadnumber_ All other (including not reported)number_	396	38	696	48	69	9	32	
LAND OWNED AND RENTED BY PART OWNERS, 1980	121, 176	118, 075	632, 630	599, 790	261, 800	58. 788	405, 253	25
All land in farms operated by part ownersacres.  Owned and operated by part ownersacres.	41.540	118, 075 43, 146 74, 929	79, 726	91, 392 508, 398	261, 800 25, 970 235, 830	58, 788 22, 092 36, 696	146, 393	9
Rented and operated by part ownersacres	79, 636	13, 548	002, 8US	505, 595	200, 80U	au, 090	258, 860	15
Proportion of tenancy1930_per cent	21. 7	8.1	4.0	10. <b>4</b>	18.8	19.5	16.1	
1925per cent 1920per cent	28. 9 25. 7	13. 5 9. 2	11.7 7.9	19. 2 14. 3	28. 6 23. 5	21. 2 15. 3	13, 4 13, 5	
TENANTS RELATED TO LANDLORD AND CASH RENT PAID, 1930								
All tenantsnumber	997 80	31 2	51 15	79 7	189 15	43	109 4	
Proportion of all tenantsper cent	8, 0 529	6. 5 17	29. 4 23	8. 9 33	7. 9 100	29	3. 7 63	
Cash tenants related to landlordnumber	39 7.4	11,8	17. 4	4 12, I	3.0		3, 2	
Proportion of all cash tenantsper cent	529	17	23	32	100	29	3. 2 63 2	
Related to landlordnumberland in farmsacres	2, 859	265	58	140	184		80	
land in farmsacres rent per year, totaldollars average rent per farmdollars average rent per acredollars number land in farmsacres rent per year, totaldollars rent per ger, totaldollars average rent per farmdollars	47, 213 1, 211	350 175	640 160	1, 100 367	1, 377 459		400 200	
Not related to landlord average rent per acre_dollars_	16. 51 363	1.32	11. 03 17	7.86	7. 48 85	24	5. 00 54	
laud in farmsacres	39, 637 557, 839	22,215 1,910	140, 360 8, 118	27 6, 131 7 956	19, 105 158, 825	52, 742 14, 229	6, 333 13, 065	10 151
average rent per farm dollars		273 0.09	477	7, 956 295	1, 869 8. 31	593 0. 27	242	2
Relationship not reportednumber	14. 07 127	8	0.06	1.30	12 (	5	2.06	13
Relationship not reported	468 41	14	28 11	46 3	89 12	14	46	
Proportion of all other tenantsper cent	8.8	<b></b>	39, 3	6. 5	13. 5		4.3	
To farms from cities, villages, or other incorporated placesnumber.	1, 879 454	41 25 24 9	77 30	108	339 88	55 15	272 88	
farms reporting	780 190	24	68 15	39 91 32	46 13	20 7	88 38	
			18 1	291	11/			

¹ Sold, traded, or consumed by operator's family.