

DELAWARE

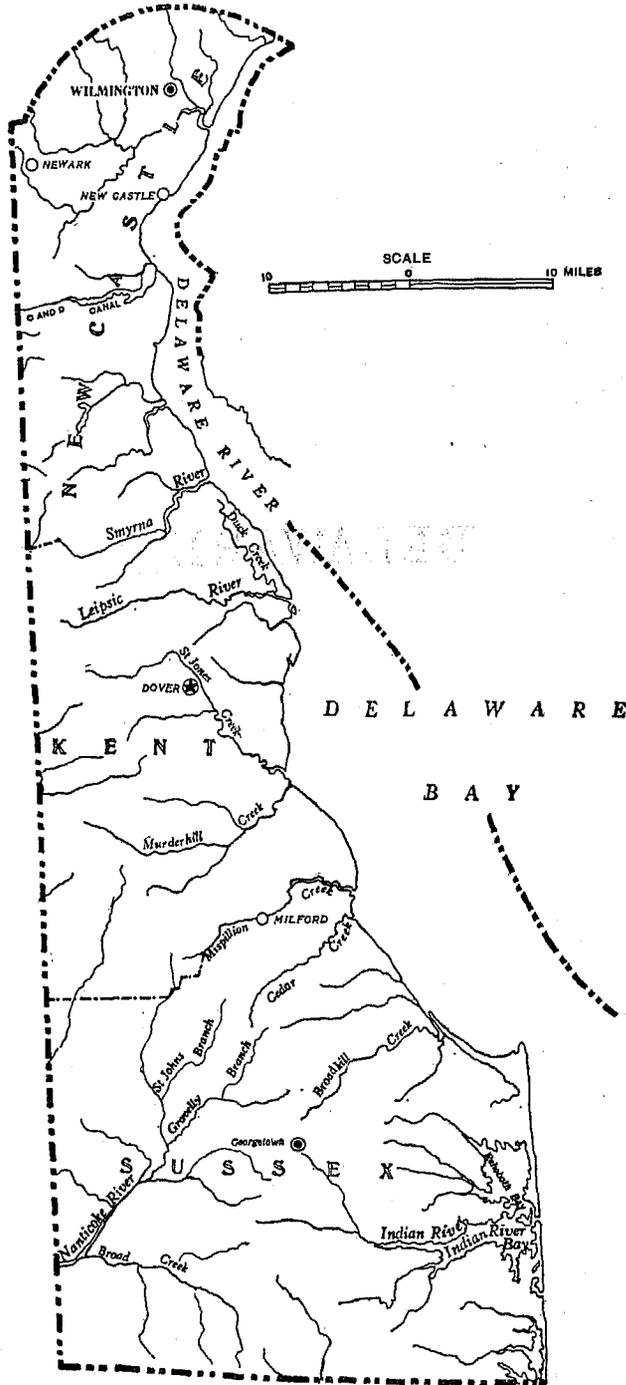
DELAWARE

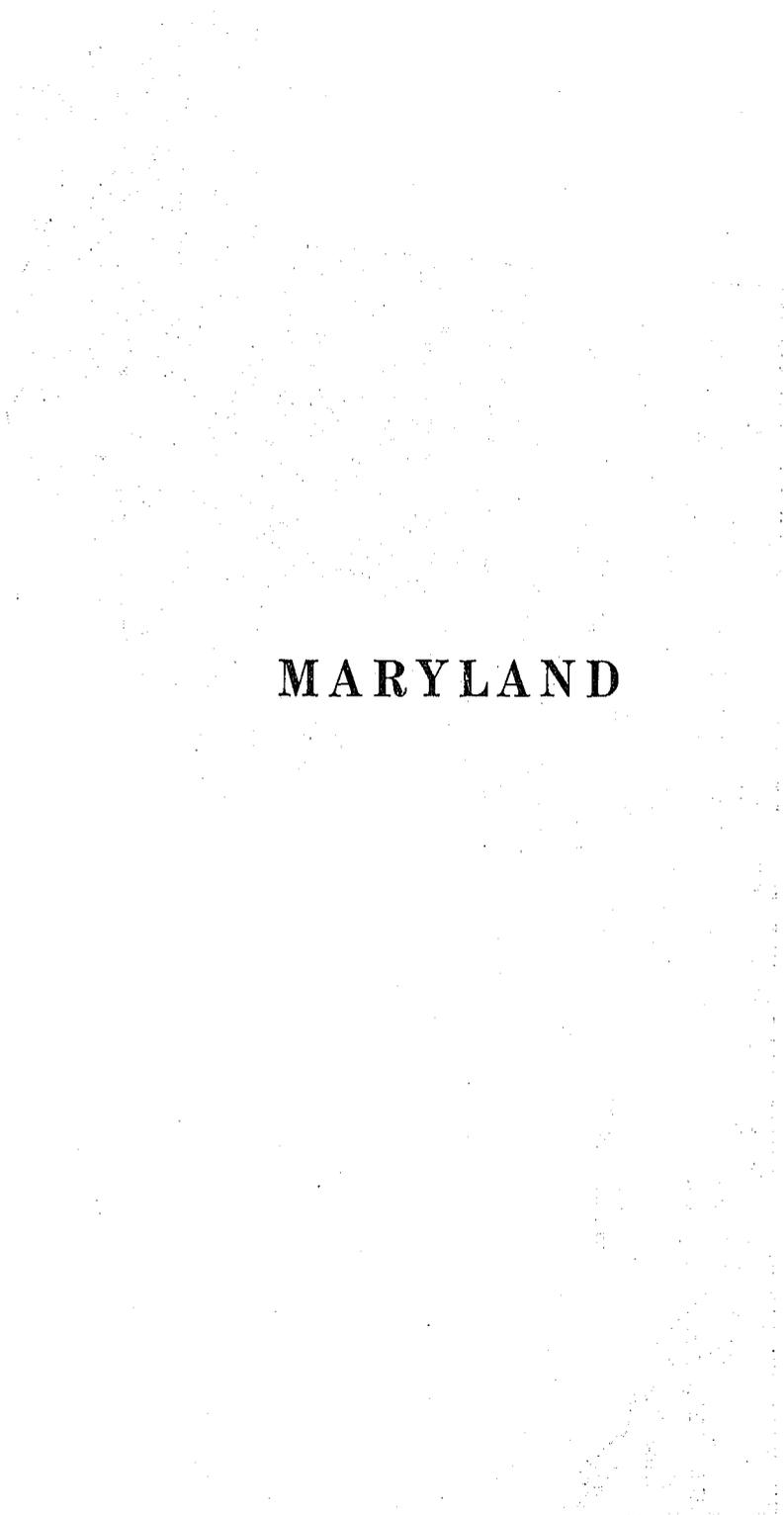
DELAWARE

DELAWARE

DELAWARE

COUNTIES, PRINCIPAL CITIES, AND RIVERS

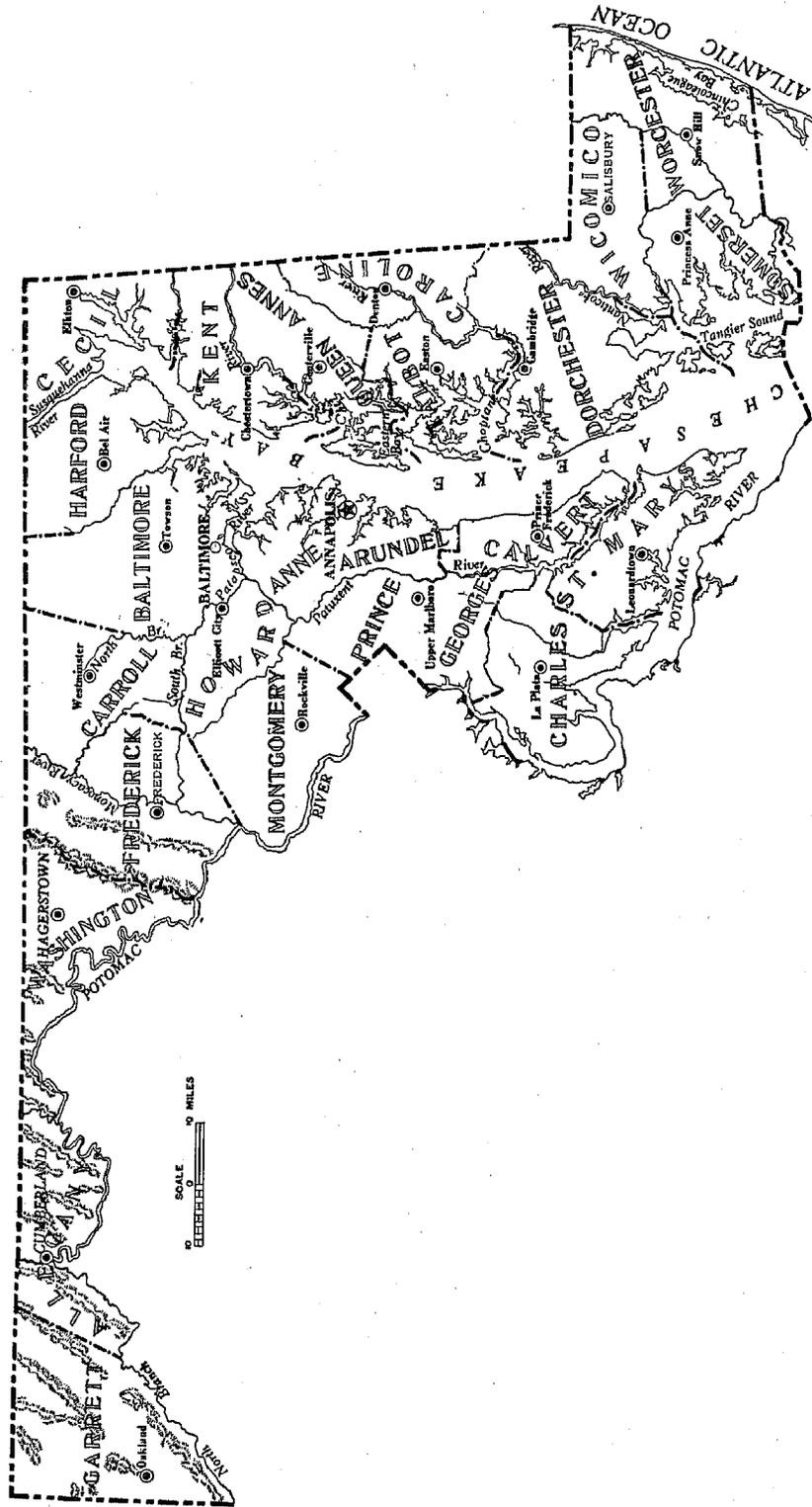




MARYLAND

MARYLAND

COUNTIES, PRINCIPAL CITIES, RIVERS, AND MOUNTAINS



AGRICULTURE—MARYLAND

COUNTY TABLE V.—TYPE OF FARM, BY SIZE, 1930

[See NOTE, bottom of p. 8]

Table with columns for farm types (General, Cash-grain, Crop-specialty, Fruit, Truck, Dairy, Animal-specialty, Poultry, Self-sufficing, Abnormal) and sizes (Under 3 acres, 3 to 9 acres, etc.), and rows for counties (Allegany, Anne Arundel, Baltimore, Baltimore city, Calvert, Caroline, Carroll, Cecil, Charles, Dorchester, Frederick).

DISTRICT OF COLUMBIA

AGRICULTURE—DISTRICT OF COLUMBIA

TABLE I.—FARMS AND FARM ACREAGE, 1930 AND 1929, BY TYPE OF FARM

[See NOTE, bottom of p. 8]

ITEM AND TYPE OF FARM (See definitions in Introduction)		District of Columbia	ITEM AND TYPE OF FARM (See definitions in Introduction)		District of Columbia	ITEM AND TYPE OF FARM (See definitions in Introduction)		District of Columbia
FARMS, BY TYPE, 1930		<i>Number</i>	FARM LAND, BY TYPE—Continued			FARM LAND, BY TYPE—Continued		
1	All types.....	104	All land in farms, 1930—Continued		<i>Acres</i>	Crop land harvested, 1929—Continued		<i>Acres</i>
2	General.....	2	14	Abnormal.....	1,937	27	Abnormal.....	1,044
3	Truck.....	48	15	Institution or country estate.....	1,880	28	Institution or country estate.....	1,024
4	Poultry.....	5	16	Part-time.....	57	29	Part-time.....	20
5	Self-sufficing.....	3	17	Unclassified.....	250	30	Unclassified.....	101
6	Abnormal.....	25	Average acres per farm, 1930:			Flowable pasture, 1929:		
7	Institution or country estate.....	19	18	All types.....	30	31	All types.....	236
8	Part-time.....	6	19	Truck.....	18	32	Truck.....	29
9	Unclassified.....	21	20	Poultry.....	4	33	Abnormal.....	180
FARM LAND, BY TYPE			21	Self-sufficing.....	1	34	Unclassified.....	27
All land in farms, 1930:		<i>Acres</i>	22	Abnormal.....	77	Other pasture (excl. woodland), 1929:		
10	All types.....	3,071	23	Crop land harvested, 1929:			All types.....	60
11	Truck.....	859	24	1,737	35	Abnormal.....	60	
12	Poultry.....	21	25	582	36			
13	Self-sufficing.....	4	26	9				
				1				

TABLE II.—VALUE OF SPECIFIED FARM PROPERTY, 1930, BY TYPE OF FARM

[See NOTE, bottom of p. 8]

ITEM AND TYPE OF FARM (See definitions in Introduction)		District of Columbia	ITEM AND TYPE OF FARM (See definitions in Introduction)		District of Columbia	ITEM AND TYPE OF FARM (See definitions in Introduction)		District of Columbia
Land and buildings:		<i>Dollars</i>	Land and buildings, per acre:		<i>Dollars</i>	Farmers' dwellings:		<i>Dollars</i>
1	All types.....	7,143,712	14	All types.....	2,328	27	All types.....	436,500
2	Truck.....	1,228,700	15	Truck.....	1,432	28	Truck.....	138,600
3	Poultry.....	55,500	16	Poultry.....	2,643	29	Poultry.....	17,200
4	Self-sufficing.....	11,800	17	Self-sufficing.....	2,950	30	Self-sufficing.....	5,550
5	Abnormal.....	4,887,912	18	Abnormal.....	2,523	31	Abnormal.....	142,150
6	Institution or country estate.....	4,752,412	Farm buildings (including dwellings):			32	Institution or country estate.....	125,400
7	Part-time.....	135,500	19	All types.....	1,003,635	33	Part-time.....	16,750
8	Unclassified.....	953,800	20	Truck.....	206,925	34	Unclassified.....	133,000
Land and buildings, per farm:			21	Poultry.....	20,500	Implements and machinery:		
9	All types.....	68,690	22	Self-sufficing.....	7,000	35	All types.....	92,816
10	Truck.....	25,619	23	Abnormal.....	352,510	36	Truck.....	17,430
11	Poultry.....	11,100	24	Institution or country estate.....	333,310	37	Poultry.....	775
12	Self-sufficing.....	3,933	25	Part-time.....	19,200	38	Self-sufficing.....	15
13	Abnormal.....	195,516	26	Unclassified.....	416,100	39	Abnormal.....	62,920
						40	Unclassified.....	21,675

TABLE III.—VALUE OF FARM PRODUCTS SOLD, TRADED, OR USED BY OPERATOR'S FAMILY; AND RECEIPTS FROM BOARDERS, ETC.; 1929, BY TYPE OF FARM

[Due to crop failure, new operations, etc., the farms reporting specific items will not always agree with those reporting "All products," as the latter represent the total number of farms of each type in The District; also see NOTE, bottom of p. 8]

CLASS OF PRODUCT AND TYPE OF FARM (See definitions in Introduction)		DISTRICT OF COLUMBIA		CLASS OF PRODUCT AND TYPE OF FARM (See definitions in Introduction)		DISTRICT OF COLUMBIA		CLASS OF PRODUCT AND TYPE OF FARM (See definitions in Introduction)		DISTRICT OF COLUMBIA	
		Farms report- ing	Value			Farms report- ing	Value			Farms report- ing	Value
All products (sold, traded, or used by operator's family):		<i>Num-ber</i>	<i>Dollars</i>	Livestock, sold or traded:		<i>Num-ber</i>	<i>Dollars</i>	Farm products used by opera-tor's family:		<i>Num-ber</i>	<i>Dollars</i>
1	All types.....	83	481,716	10	All types.....	16	13,278	21	All types.....	76	30,495
2	Truck.....	48	114,789	11	Truck.....	8	865	22	Truck.....	46	12,905
3	Poultry.....	5	4,350	12	Poultry.....	1	150	23	Poultry.....	4	825
4	Self-sufficing.....	3	915	13	Abnormal.....	7	12,261	24	Self-sufficing.....	3	875
5	Abnormal.....	27	341,662	Livestock products, sold or traded:				25	Abnormal.....	23	15,890
Crops (incl. plants, flowers, etc.), sold or traded:				14	All types.....	35	267,455	RECEIPTS FROM BOARDERS, LODGERS, ETC.			
6	All types.....	66	150,143	15	Truck.....	10	795	All types.....		1	180
7	Truck.....	48	100,224	16	Poultry.....	5	3,160	Abnormal.....		1	180
8	Poultry.....	2	215	17	Self-sufficing.....	1	40				
9	Abnormal.....	16	49,704	18	Abnormal.....	19	263,460				
Forest products sold:				19	All types.....	4	347				
	All types.....			20	Abnormal.....	4	347				

AGRICULTURE—DISTRICT OF COLUMBIA

TABLE IV.—SPECIFIED LIVESTOCK, 1930, AND LIVESTOCK PRODUCTS, 1929, BY TYPE OF FARM

[See NOTE, bottom of p. 8]

	TYPE OF FARM, BY CLASS OF ANIMALS (See definitions in Introduction)	DISTRICT OF COLUMBIA			TYPE OF FARM, BY CLASS OF ANIMALS (See definitions in Introduction)	DISTRICT OF COLUMBIA	
		Farms reporting	Animals or quantity			Farms reporting	Animals or quantity
	Truck farms:				SPECIFIED ITEMS, BY TWO TYPES OF FARMS		
1	Horses and mules, excluding colts.....number..	42	80	19	Steers, 2 years old and over.....{Ranches.....number.....		
2	Cows and heifers kept mainly for milk.....number..	15	17	20	{All other.....number.....		3
3	Other cattle, including calves.....number.....	2	4	21	Sheep, excluding lambs.....{Ranches.....number.....		
4	Sows and gilts.....number.....	2	4	22	{All other.....number.....	3	6
5	Other hogs, excl. pigs under 3 mos. old.....number..	10	53	23	All cows milked.....{Dairy.....number.....		
	Poultry farms:			24	{All other.....number.....	38	464
6	Horses and mules, excluding colts.....number..	3	4	25	Of beef or dual-purpose {Dairy.....number.....		
7	Sows and gilts.....number.....	1	3	26	breeding..... {All other.....number.....	2	4
8	Other hogs, excl. pigs under 3 mos. old.....number..	1	9	27	Milk produced.....{Dairy.....No. and gals..		
	Self-sufficing farms:			28	{All other.....No. and gals..	38	503, 619
9	Horses and mules, excluding colts.....number..	1	1	29	Production, per cow.....{Dairy.....gallons.....		
10	Cows and heifers kept mainly for milk.....number..	1	1	30	{All other.....gallons.....		1, 085
11	Other cattle, including calves.....number.....	1	1	31	Whole milk sold.....{Dairy.....gallons.....		
12	Other hogs, excl. pigs under 3 mos. old.....number..	2	4	32	{All other.....gallons.....		475, 934
	Abnormal and unclassified farms:			33	Chickens over 3 months old {Poultry.....number.....	5	980
13	Horses and mules, excluding colts.....number..	24	86	34	on farms, Apr. 1, 1930.....{All other.....number.....	63	11, 549
14	Cows and heifers kept mainly for milk.....number..	22	433	35	Chicken eggs produced.....{Poultry.....dozens.....		5, 090
15	beef.....number..	2	5	36	{All other.....dozens.....		96, 549
16	Other cattle, including calves.....number.....	13	428	37	Production, per chicken {Poultry.....dozens.....		5. 1
17	Sows and gilts.....number.....	5	166	38	on hand..... {All other.....dozens.....		8. 4
18	Other hogs, excl. pigs under 3 mos. old.....number..	8	778				

TABLE V.—TYPE OF FARM, BY SIZE, 1930

[See NOTE, bottom of p. 8]

	TYPE AND SIZE (See definitions in Introduction)	District of Columbia		TYPE AND SIZE (See definitions in Introduction)	District of Columbia		TYPE AND SIZE (See definitions in Introduction)	District of Columbia
	Truck farms:			Poultry farms—Continued			Abnormal farms—Continued	
1	Under 3 acres.....	2	7	3 to 9 acres.....	2	11	3 to 9 acres.....	4
2	3 to 9 acres.....	9	8	10 to 19 acres.....	1	12	10 to 19 acres.....	4
3	10 to 19 acres.....	19				13	20 to 49 acres.....	10
4	20 to 49 acres.....	17		Self-sufficing farms:		14	50 to 99 acres.....	2
5	50 to 99 acres.....	1	9	Under 3 acres.....	3	15	100 to 174 acres.....	1
	Poultry farms:					16	175 to 269 acres.....	2
6	Under 3 acres.....	2	10	Abnormal farms:		17	269 to 499 acres.....	1
				Under 3 acres.....	2	18	500 to 999 acres.....	1

TABLE VI.—TYPE OF FARM, BY SPECIFIED VALUE OF FARM PRODUCTS SOLD, TRADED, OR USED BY OPERATOR'S FAMILY, 1929

[See NOTE, bottom of p. 8]

	TYPE, BY VALUE OF PRODUCTS (See definitions in Introduction)	District of Columbia		TYPE, BY VALUE OF PRODUCTS (See definitions in Introduction)	District of Columbia		TYPE, BY VALUE OF PRODUCTS (See definitions in Introduction)	District of Columbia
	Truck farms:			Poultry farms:			Abnormal farms:	
1	\$250-\$399.....	2	10	\$250-\$399.....	1	17	\$250-\$399.....	3
2	\$400-\$599.....	3	11	\$400-\$599.....	1	18	\$400-\$599.....	4
3	\$600-\$999.....	4	12	\$600-\$999.....	1	19	\$600-\$999.....	4
4	\$1,000-\$1,499.....	12	13	\$1,000-\$1,499.....	1	20	\$1,000-\$1,499.....	1
5	\$1,500-\$2,499.....	9	14	\$1,500-\$2,499.....	1	21	\$1,500-\$2,499.....	1
6	\$2,500-\$3,999.....	12				22	\$2,500-\$3,999.....	3
7	\$4,000-\$5,999.....	4		Self-sufficing farms:		23	\$4,000-\$5,999.....	3
8	\$6,000-\$9,999.....	1	15	\$250-\$399.....	2	24	\$6,000-\$9,999.....	3
9	\$10,000-\$19,999.....	1	16	\$400-\$599.....	1	25	\$10,000-\$19,999.....	2
						26	\$20,000 and over.....	3

TABLE VII.—TYPE OF FARM, BY TENURE OF FARM OPERATOR, 1930

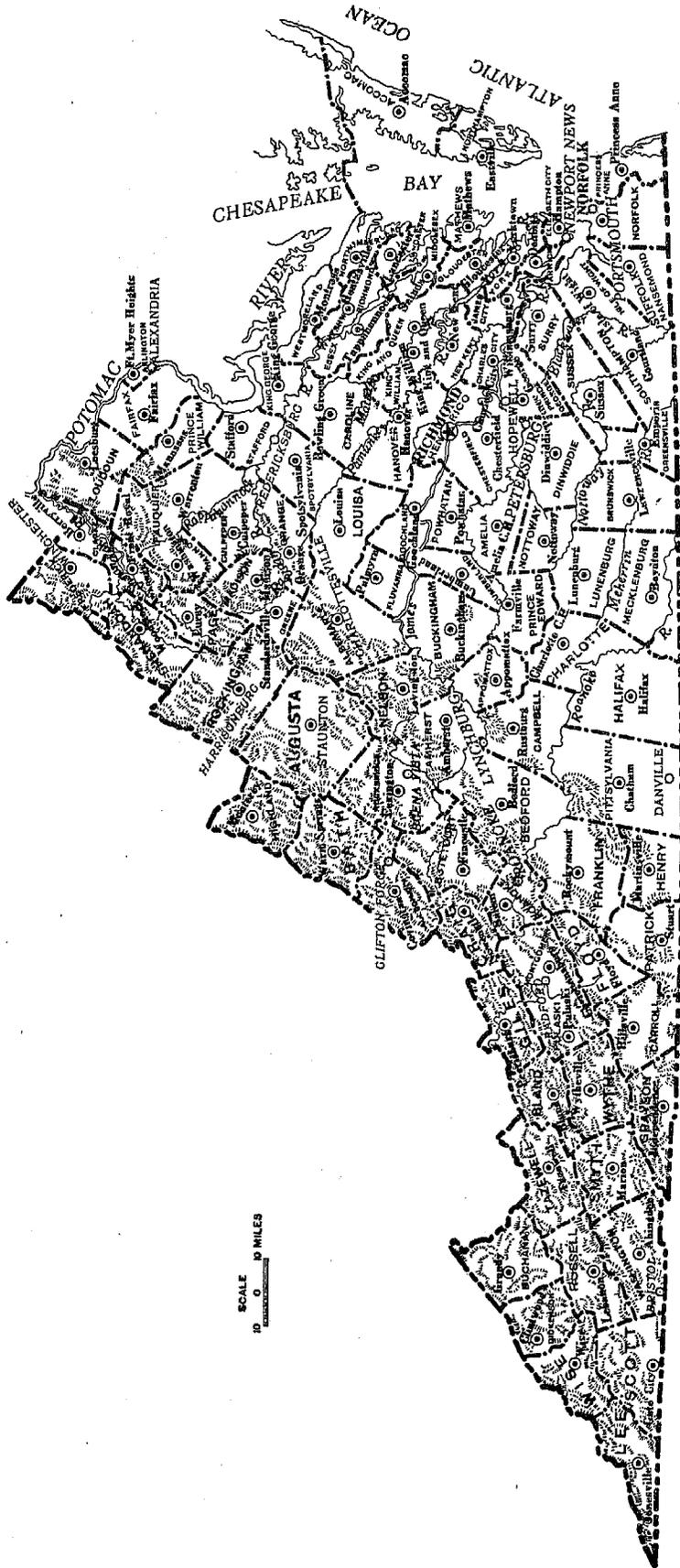
[See NOTE, bottom of p. 8]

	TYPE, BY TENURE OF OPERATOR (See definitions in Introduction)	District of Columbia		TYPE, BY TENURE OF OPERATOR (See definitions in Introduction)	District of Columbia		TYPE, BY TENURE OF OPERATOR (See definitions in Introduction)	District of Columbia
	Truck farms:			Poultry farms:			Abnormal and unclassified farms:	
1	Full owners.....	22	5	Full owners.....	3	9	Full owners.....	25
2	Part owners.....	6		Tenants—		10	Managers.....	19
3	Managers.....	2	6	Cash.....	1	11	Tenants, cash.....	4
4	Tenants, cash.....	18	7	Other.....	1			
			8	Self-sufficing farms, full owners.....	3			

VIRGINIA

VIRGINIA

COUNTIES, PRINCIPAL CITIES, RIVERS, AND MOUNTAINS



1930 AND 1929, BY TYPE OF FARM—Continued

bottom of p. 8]

Scott	Shenandoah	Smyth	Southampton	Spotsylvania	Stafford	Surry	Sussex	Tazewell	Warren	Warwick	Washington	Westmoreland	Wise	Wythe	York	Independent cities	
Number 3,791 814 7	Number 2,805 833 34	Number 1,822 388 22	Number 3,212 522	Number 1,484 238 3	Number 928 297 7	Number 988 163	Number 1,285 207	Number 1,748 260 9	Number 593 872 45	Number 243 36 1	Number 3,813 872 30	Number 1,047 333 46	Number 1,833 135	Number 1,986 561 36	Number 650 110	Number 273 18 4 3 4 1 7 5 6 7 8 7 9 10 11 12 13 14 15 16 17 18 19	
Acres 264,589 64,902 588	Acres 213,288 96,915 5,535	Acres 180,941 48,085 2,110	Acres 269,572 47,210	Acres 164,661 37,268 507	Acres 103,471 43,528 1,520	Acres 92,558 10,971	Acres 172,081 31,622	Acres 215,280 34,045 970	Acres 91,155 41,385 12,306	Acres 12,880 2,752	Acres 274,168 74,458 1,825	Acres 99,207 38,408 8,281	Acres 86,383 8,281	Acres 234,998 53,528 4,881	Acres 33,938 4,579	Acres 15,113 1,597 309	20 21 22 23 24 25 26 27 28 29 30 31 32 33 34 35 36 37 38 39 40 41 42 43 44 45 46 47 48 49 50 51 52 53 54 55 56 57 58 59 60 61 62 63 64 65 66 67 68 69 70 71 72 73 74 75 76 77 78 79 80 81 82 83 84 85 86 87 88 89 90 91 92 93 94 95 96 97 98

