CHAPTER V

FARM OPERATORS BY AGE NUMBER OF YEARS ON FARM, AND DAYS OF OTHER OCCUPATION

CONTENTS

Introduction Farm operators classified according to age Farm operators by age and color Farm operators by age, color, and tenure Farm operators classified according to number of years on farm	Page 307 307 308 309 370 S FOR 313 314	Farm operators by years on farm and by color Farm operators by years on farm, color, and tenure_ Days of other occupation THE UNITED STATES Farm operators, by years on farm, color, and tenure: 1930, 1925, and 1920 Per cent distribution of white and colored farm operators, by years on farm and by tenure: 1930, 1925, and 1920_ Days of other occupation of farm operators, with per cent distribution, by specified groups, 1929	Page 374 375 430 376 377 430
Farm operators, by age and tenure, with per cent distribution: 1890 to 1930	315 372	Days of other occupation in 1929 reported by farm operators, by color and tenure, with per cent distribution	431
Farm operators, by age, color, and tenure: 1930, 1920,		Farm operators, by years on farm, color, and tenure:	
and 1910Per cent distribution of white and colored farm operators, by age and by tenure: 1930, 1920, and 1910	316 317	1930, 1925 and 1920 Per cent distribution of white and colored farm operators, by years on farm and by tenure: 1930, 1925, and 1920_	378 379
		D DIVISIONS AND STATES	
Farm operators, by age, color, and tenure: 1930, 1920 Per cent distribution of farm operators in each tenure class, by age: 1930 and 1920 Per cent distribution of farm operators in each age group, by tenure: 1930 and 1920 Farm owners and tenants, with ratio of owners to all operators, by age: 1890 to 1930 Croppers in the South, classified by age and color, 1930 Farm operators by tenure, by years on farm: 1930, 1925, and 1920 Farm operators by color and tenure, by years on farm: 1930 and 1920 Per cent distribution of farm operators by color and tenure, by years on farm; and per cent distribution of farm operators, by years on farm, by color and tenure: 1930, 1925, and 1920	318 340 350 368 380 396 412	Croppers in the South, classified by years on farm and color, with per cent distribution, 1930	428 432 434 435 436 437
	M	APS	
Per cent of all farm operators, 45 years of age and over, April 1, 1930 Per cent of all farm operators, 65 years of age and over, April 1, 1930	310 310	Per cent of all farm operators with term of occupancy less than 2 years, April 1, 1930 Per cent of all farm operators with term of occupancy 10 years and over, April 1, 1930	371
	DIAG	RAMS	
All farm tenants and owners in the United States—Per cent distribution by age: 1930 and 1920All white farm tenants and owners in the South—Per cent distribution by age: 1930 and 1920All colored farm tenants and owners in the South—Per cent distribution by age: 1930 and 1920	311 312 312	All farm tenants and owners in the United States—Per cent distribution by years on farm: 1930 and 1920 White farm tenants and owners in the South—Per cent distribution by years on farm: 1930 and 1920 Colored farm tenants and owners in the South—Per cent distribution by years on farm: 1930 and 1920	372 373

CHAPTER V.—FARM OPERATORS BY AGE, NUMBER OF YEARS ON FARM, AND DAYS OF OTHER OCCUPATION

Introduction.—Statistics are presented in the first section of this chapter for the number of farm operators classified according to age; in the second section for farm operators classified according to the period each had conducted farming operations on the particular farm occupied on the census date; and in the third section for farm operators classified according to the time spent off their farms in 1929 "at work for pay." For convenience the figures presented in the second section are grouped under the heading "Number of years on farm" and those in the third section under the term "Days of other occupation."

In addition to the 1930 data, comparative figures for 1920, 1910, 1900, and 1890 are given in the section on "Age of farm operators," and for 1925, 1920, and 1910 in the section relating to farm operators

classified according to number of years on farm. The information on days spent off the farm at work for pay was obtained for the first time in 1930.

Most of the data are further classified by tenure, or by color and tenure, of operator, such classification being essential to an effective presentation of the data. More detailed information on the subject of color and tenure is presented in Chapter III, "Statistics by color and tenure of farm operator."

The reader should bear in mind that the number of farm operators coincides with the number of farms; also that the figures here presented refer to the actual operator of the farm, and not to the total farming population, nor to the total number of workers engaged in agriculture.

FARM OPERATORS CLASSIFIED ACCORDING TO AGE

This section presents most of the statistics relating to the age of farm operators. One very important classification, however, age of white and colored full owners by mortgage status, has been reserved for presentation as a part of Chapter VI, "Farm mortgages and farm taxes."

Figures relating to the number of farm operators by age were first published in the reports of the census of 1910. The data on the proprietorship of farms and homes collected in 1890 and 1900 as a part of the census of population included the number of persons owning or hiring farm homes classified by age and tenure. The figures for persons owning or hiring farm homes for these earlier years are presented herein as a part of historical Tables 4 and 10 under the term "Occupants of farm homes"; while these data are on a slightly different basis than those for more recent years for farm operators, the relative age distribution in each tenure class for the occupants of farm homes in 1890 and 1900 is approximately comparable with the age distribution of farm operators in 1910, 1920, and 1930.

However, the "farm home" figures for 1890 showed a semewhat higher proportion of tenants than did the "farm operator" figures for the same date; therefore, in using the percentages in each age group, by tenure, for 1890, it should be remembered that the proportion of tenants shown in these figures is a little higher than the proportion among farm operators, and hence the changes in the age distribution between 1890 and 1900 which were due to the increase of tenancy during

that period are not as noticeable as would otherwise be the case.

Of the 6,288,648 farm operators in the United States on April 1, 1930, the ages of 6,073,523, or 96.6 per cent, were reported. Since the schedules were tabulated by age groups in 1930, the average age is not shown. However, during the period 1920 to 1930. there appears to have been a continuance of the tendency shown during the period 1910 to 1920 for the average age of farm operators to increase; thus, 52.7 per cent of all operators reporting in 1930 were 45 years or more of age, against 48.1 per cent in 1920 and 46.3 per cent in 1910. The average age in 1910 was 44.5 years and in 1920 had advanced to 45.1 years, and unless there was a heavy concentration of numbers around the lower limits in the age groups for 1930, with a similar concentration toward the upper limits for 1920, the average age of farm operators in 1930 would be somewhat in excess of the average for 1920. In 1930, the proportion of all operators 45 years or more of age exceeded the proportion in 1920 in all States with the exception of Mississippi, where the percentage of 41.3 in 1930 was practically identical for the two years, and the lowest reported for any State in 1930.

In making a study of the trend in the average age of farm operators, the per cent of those 45 years or more of age is one of the best indications. In 1890, the percentage of occupants of farm homes 45 years old and over was 47.9 per cent, compared with 48.9

per cent in 1900. As shown above, the corresponding percentages for farm operators were 46.3 in 1910, 48.1 in 1920, and 52.7 in 1930. Thus the average age of farm operators appears to have increased steadily since 1890, except in the decade 1900 to 1910.

While in 1930 for the country as a whole, 52.7 per cent of all operators were 45 years or more of age, the percentage in this age group for the North was 56.8 per cent, for the South, 48.5, and for the West, 58.5, indicating that the average age for farm operators was highest in the West and lowest in the South. But wide differences appear in all sections of the country as are shown in the accompanying map. In the North, the percentage of operators 45 years or more of age in 1930 was highest in the New England States with 69.1 per cent; but decreased progressively westward until in the West North Central division the percentage was 50.7; in the South, the highest percentage, 53, was reported in the South Atlantic division and the lowest, 44.7, in the West South Central division; while in the West, the Pacific division was high with 63.6 and the Mountain division low with 52.9. For the individual States, the percentage of all operators 45 years or more of age in 1930 was in excess of 70 in 3 of the New England States; the percentage ranged between 60 and 69.9 in 16 States (9 in the North, 4 in the South, and 3 in the West); between 50 and 59.9 in 15 States (5 in the North, 3 in the South, and 7 in the West); and between 40 and 49.9 in 14 States (4 in the North, 9 in the South, and 1 in the West).

In 1930, from a numerical standpoint, the age group 45 to 54 years was of the greatest relative importance in 26 States, the age group 35 to 44 years in 20 States, and the 2 groups 25 to 34 years and 55 to 64 years in 1 State each. In this same year, 6.1 per cent of all operators were under 25 years of age as compared with 6 per cent in 1920. While, for the United States as a whole, the proportion for 1930 was slightly in excess of that for 1920, for the individual States the 1930 figures exceeded those for 1920 in 11 States only, 9 of which were in the South. The proportion of all operators 65 years and over in 1930 was 11.1 per cent and in 1920 was 9.2 per cent. The 1930 figures for this age group ranged from 6.9 per cent in both North Dakota and South Dakota to 22.6 in New Hampshire.

Farm operators by age and color.—The percentage distribution of the age groups by color of operator as presented in Table 1 shows that in 1930, with one exception, as the age of operators increased, a higher proportion of all operators in each age group were white. The one exception was the age group 35 to 44 years, which group doubtless felt most keenly the effects of the draft for military service or for voluntary employment in industrial plants during the World War and immediately thereafter. These and other factors affecting this age group seem to have caused heavier withdrawals from the ranks of colored farm operators

than from those of white farm operators. If the proportion of operators 45 years of age and over are also indicative of the average age then the average age of both white and colored operators for the entire country was higher in 1930 than in the earlier years for which data are available. For 1930, 1920, and 1910 the percentages, for white operators 45 years of age and over were, respectively 53.6, 48.4, and 47.2, and the corresponding percentages for colored operators were 47.3, 46.2, and 40.8. Thus, the average age of white operators seems to have been higher than for colored operators and to have increased more rapidly from 1920 to 1930 whereas that for colored showed the greater increase during the period 1910 to 1920.

The percentages of all white operators 45 years of age and over in 1930 were 57.1 for the Northern and Western States combined, and only 49.1 for all Southern States. Since 96.2 per cent of all colored farm operators were located in the South in 1930, better comparisons for white and colored are available when figures for the South alone are used. In this territory the percentages, for white farm operators 45 years and over for 1930, 1920, and 1910 were respectively 49.1, 45.1, and 42.5, and for colored were 47, 46.1, and 40.4. Apparently, then, the average ages of white and of colored operators have been more nearly uniform for the South than for the United States as a whole. In 8 of the 16 Southern States the proportion of white operators 45 years or more of age exceeded the proportion of like age for colored.

For the country as a whole, only 5.2 per cent of all white operators in 1930 were under 25 years of age as compared with 11.3 per cent of all colored. The spread between the percentages in this age group for white and colored operators has been widening, in 1910, being 3.6 percentage points, 4.2 in 1920, and 6.1 points in 1930. A marked increase was noted in the colored age group under 25, which increased from 9.6 per cent in 1920 to 11.3 per cent in 1930. The situation in the South, where 96.2 per cent of the colored farmers live, contrasts strongly with the rest of the country. This is probably due to regional crop factors; to the facility with which farm hands become "Corppers" where landlords furnish work animals and implements, and make advances to cover feed, seed, fertilizer, and living expenses; and to the fact that about 43 per cent of all colored farm operators in the South are "Croppers."

In the territory outside of the South only 2 States, Colorado and Montana, showed a higher proportion of farm operators under 25 years of age in 1930 than in 1920. In the South, the States which showed increases for the decade in the percentages of both white and colored operators under 25 years of age were as follows: Alabama, Arkansas, Louisiana, Mississippi, North Carolina, Oklahoma, Tennessee, and Texas. In this same territory the proportion of both white and colored

operators under 25 years of age decreased in Delaware, Florida, Georgia, Kentucky, and Maryland; in South Carolina the percentage of white operators under 25 increased, and the percentage of colored decreased; and in Virginia and West Virginia the percentages of white decreased while the percentages of colored increased.

For the South, 10.2 per cent of all white operators in 1930 were in the age group 65 years and over, against 8.1 per cent of all colored. In 12 of the 16 Southern States the percentage of white operators in this age group exceeded the percentage of colored.

Farm operators by age, color, and tenure.—In Tables 2 and 3 are presented the figures for farm operators classified according to age, color, and tenure for the United States as a whole, while Tables 5 and 6 present the same information for the South. Table 4 presents historical figures for the United States, by age and tenure for the years 1890 to 1930. The percentage distribution of farmers by age and tenure is shown on two separate bases. First, the tenure classes are distributed by age, affording an indication of the average age in each tenure class; and second, the age groups are distributed by tenure, showing the prevalence of the different forms of tenure among operators of each specified age group.

Since 66.7 per cent of all owners in 1930 were 45 years of age or over as compared with 43.9 per cent of all managers and 34.1 per cent of all tenants, with corresponding percentages in 1920 of 59, 36.6, and 30.9, it is apparent that owners as a group were older than managers or tenants, and managers were older

than tenants, also that the average age for each tenure had increased over 1920, the increase being greater for owners and managers than for tenants. In 1920 the average age of owners was 48.8 years and of tenants was 39.1 years. This relationship between the ages of owners, managers, and tenants held true for 1920 and 1910, and between owners and tenants for the years 1890 and 1900 when managers were included with tenants. Full owners apparently were older than part owners and cash tenants were older than other tenants.

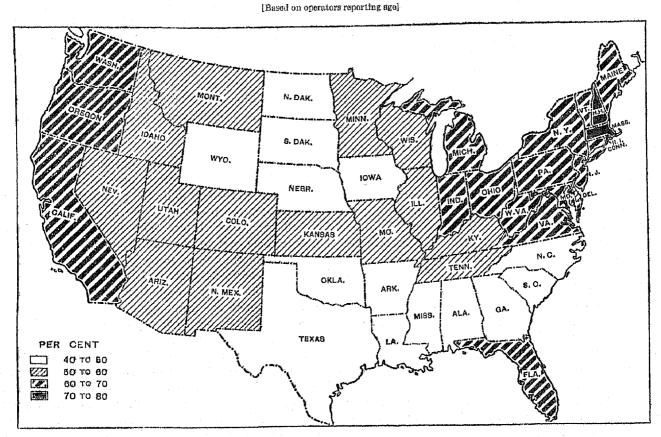
In 1930 the proportion of owners 45 years or more of age exceeded the proportion of managers and of tenants in all States, while the proportion of managers in this age group exceeded the proportion of tenants in all except 3 States. The highest percentage of owners occurred in the age group 35 to 44 years in 4 States, in the group 45 to 54 years in 42 States, in the group 55 to 64 years in 1 State, while the remaining State had the same relative proportion in the last two mentioned age groups; for managers, the greatest relative number occurred in the age group 25 to 34 years in 7 States, in the group 35 to 44 years in 38 States, and in the group 45 to 54 years in 3 States; and for tenants, the greatest relative number occurred in the age group 25 to 34 years in 21 States, and in the group 35 to 44 years in 27 States. The average age of both full owners and of part owners appears lower in the South than in the North and West combined, while for managers, cash tenants, and other tenants the average age appears higher in the South.

TABLE 1.—FARM OPERATORS, BY AGE AND COLOR, WITH PER CENT DISTRIBUTION, FOR THE UNITED STATES: 1930, 1920, AND 1910

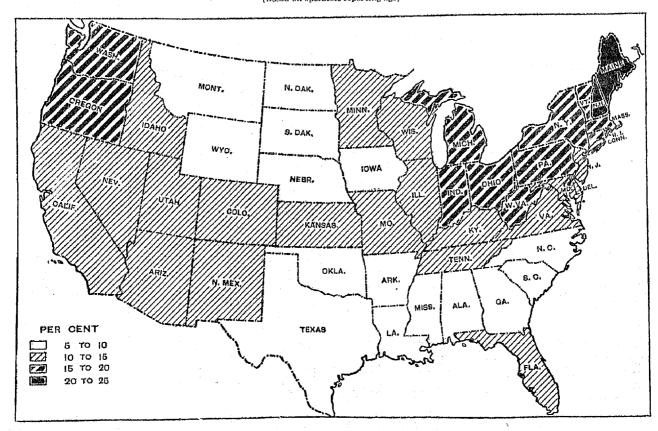
[Statistics for 1930 relate to April 1; for 1920 to January 1; and for 1910 to April 15. Figures for divisions and States in Tables 7 and 8. "White" includes Mexicans and Illindus. "Colored" includes Negroes, Indians, Chinese, Japanese, and all other nonwhite races]

AGE AND COLOR		NUMBER			OISTRIBUTION OUTS, BY AG			DISTRIBUTION JPS, BY COLO	
AGE AND COLOR	1980	1920	1910	1930	1920	1910	1980	1920	1910
All farm operators Reporting age Under 26 years 25 to 34 years 36 to 44 years 46 to 54 years 55 to 64 years 65 years and over	6, 288, 648 6, 073, 523 371, 679 1, 049, 052 1, 462, 425 1, 460, 059 1, 084, 034 676, 374	6, 448, 343 6, 304, 163 383, 680 1, 333, 020 1, 587, 510 1, 482, 494 903, 771 583, 079	6, 881, 502 0, 339, 470 410, 330 1, 418, 876 1, 571, 460 1, 432, 707 947, 524 554, 570	100. 0 6, 1 17, 3 23, 9 24, 0 17, 5 11, 1	100. 0 6. 0 20. 0 24. 9 23. 3 15. 6 9. 2	100, 0 6, 0 22, 3 24, 8 22, 6 14, 9 8, 7	100. 0 100. 0 100. 0 100. 0 100. 0 100. 0 100. 0 100. 0	100. 0 100. 0 100. 0 100. 0 100. 0 100. 0 100. 0 100. 0	100. 0 100. 0 100. 0 100. 0 100. 0 100. 0 100. 0
Not reporting age	215, 125	84, 180	22, 026				100, 0	100, 0	100.0
White farm operators, total. Reporting age. Under 25 years 25 to 34 years 35 to 44 years 45 to 54 years 55 to 64 years 65 years and over	5, 188, 239 271, 406 875, 914 1, 259, 651 1, 247, 069	5, 498, 464 5, 426, 650 293, 796 1, 142, 232 1, 363, 044 1, 246, 550 872, 861 507, 167	5, 440, 619 5, 423, 927 830, 574 1, 187, 452 1, 344, 237 1, 243, 727 832, 312 485, 626	100, 0 5, 2 16, 9 24, 8 24, 0 17, 9 11, 6	100. 0 5. 4 21. 1 25. 1 23. 0 16. 1 9. 3	100. 0 6, 1 21. 9 24. 8 22. 0 15. 3 9. 0	85. 4 85. 4 78. 0 83. 5 86. 7 85. 4 87. 4 89. 8	85. 8 76. 6 85. 7 85. 9 84. 1 87. 8 86. 9	85. 5 85. 6 78. 8 84. 0 85. 5 86. 6 87. 8
Not reporting ago	184, 339	72, 795	16, 692				85, 7	86. 5	75.8
Colored farm operators, total Reporting ago Under 25 years 25 to 34 years 35 to 44 years 45 to 54 years 55 to 64 years 65 years and over	885, 284 100, 213 173, 188 192, 774	949, 889 938, 504 80, 884 100, 788 224, 475 235, 936 120, 910 76, 512	920, 888 915, 549 88, 750 226, 424 227, 232 188, 980 115, 212 68, 945	100, 0 11, 3 19, 6 21, 8 24, 0 15, 1 8, 2	100. 0 9. 6 20. 3 23. 9 25. 1 12. 0 8. 2	100. 0 9, 7 24. 7 24. 8 20. 6 12. 6 7. 5	14. 6 14. 6 27. 0 16. 5 13. 3 14. 6 12. 6 10. 7	14.7 14.7 23.4 14.8 14.1 15.9 12.2 13.1	14. \$ 14. 4 21. 2 16. 0 14. 5 13. 2 12. 2 12. 4
Not reporting age	30,786	11, 385	5, 334				14. 3	13, 5	24, 2

PER CENT OF ALL FARM OPERATORS, 45 YEARS OF AGE AND OVER, APRIL 1, 1930

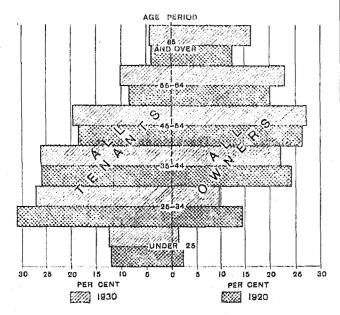


PER CENT OF ALL FARM OPERATORS, 65 YEARS OF AGE AND OVER, APRIL 1, 1930
[Bosed on operators reporting age]



In the South for 1930, 1920, and 1910, the proportion of farm operators 45 years or more of age was less in every tenure class for white operators than for colored, though for this section as a whole the proportion of that age for all white was higher in 1930 and in 1910 than for all colored. This is due to the fact that a higher percentage of the colored operators are tenants, and tenants for both white and colored are of a lower age than owners or managers. Cash tenants for both white and colored appear to be considerably older than the group other tenants. The difference between the average ages of cash tenants for white and colored is greater than the difference between the average ages of other tenants for these two color classes. In 1930, in every tenure class, except for full owners, the proportion of white operators under 25 years was in excess of the proportion for colored, while for the age group 65 years and over a lower proportion was reported for white than for colored in all tenure classes except for

ALL FARM TENANTS AND OWNERS IN THE UNITED STATES— PER CENT DISTRIBUTION BY AGE: 1930 AND 1920

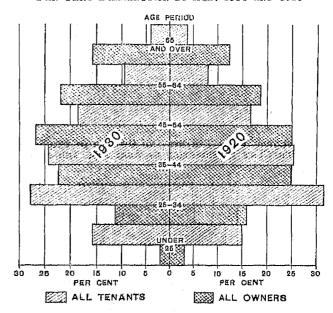


managers; however, the percentage for all white operators in the youngest age group was lower than for colored, and in the oldest age group was higher than for colored.

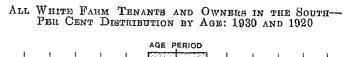
In 1930 in every State, the proportion of tenants was highest among the youngest farm operators and fell steadily as the age increased; in 1920 the one exception was Rhode Island. Conversely, and without exception, the lowest proportion of owners in the 2 years occurred in the youngest age group and increased as the age advanced.

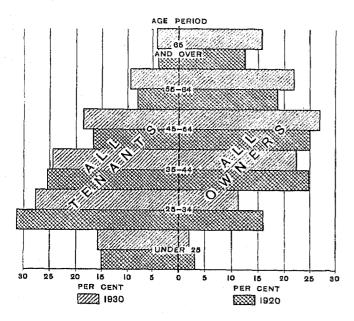
The age distribution of croppers in the Southern States for 1930 is given in Table 11. For the South as a whole 70.2 per cent of all croppers, 73.7 per cent of white croppers, and 66.8 per cent of colored croppers, were under 45 years of age. In all States except South Carolina and Florida, the greatest relative number were 25 to 34 years of age; in the 2 States excepted, those in the age group 35 to 44 years slightly outnumbered those 25 to 34 years of age.

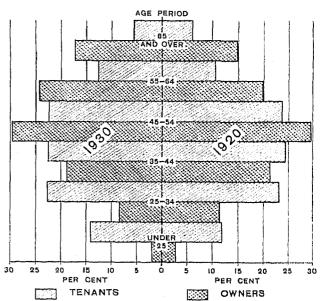
ALL FARM TENANTS AND OWNERS IN THE UNITED STATES— PER CENT DISTRIBUTION BY AGE: 1930 AND 1920



ALL WHITE FARM TENANTS AND OWNERS IN THE SOUTH—PER CENT DISTRIBUTION BY AGE: 1930 AND 1920







ALL COLORED FARM TENANTS AND OWNERS IN THE SOUTH—PER CENT DISTRIBUTION BY AGE: 1930 AND 1920

All Colored Farm Tenants and Owners in the South— Per Cent Distribution by Age: 1930 and 1920 AGE PERIOD

30 25 l's

PER CENT

TENANTS

25

PER CENT

OWNERS

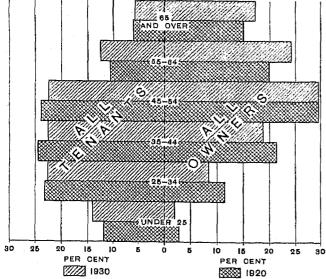


Table 2.—FARM OPERATORS, BY AGE, COLOR, AND TENURE, FOR THE UNITED STATES: 1930, 1920, AND 1910 [Statistics for 1930 relate to April 1; for 1920 to January 1; and for 1910 to April 15. Figures for divisions and States in Table 7, and for croppers in the South in Table 11, "White" includes Mexicans and Hindus. "Colored" includes Negroes, Indians, Chinese, Japanese, and all other nonwhite races]

AGE, COLOR, AND CENSUS YEAR		Total		OWNERS		3.50		TENANTS	
AGE, COLOR, AND GENSUS YEAR		Total	All owners	Full owners 1	Part owners	Managers	All tenants	Cash 2	Other!
All farm operators.	1930 1920 1910	6, 288, 648 6, 448, 348 6, 361, 502	3, 568, 394 3, 925, 090 3, 948, 722	2, 911, 644 3, 366, 510 8, 364, 897	656, 750 558, 580 593, 825	55, 889 68, 449 58, 104	2, 664, 365 2, 454, 804 2, 354, 676	489, 210 648, 170 826, 287	2, 175, 156 1, 806, 634 1, 528, 386
Reporting age	1993 3	6, 078, 523 6, 364, 168	3, 447, 119 8, 873, 034	2, 808, 122 3, 320, 649	638, 997 552, 385	50, 957 66, 636	2, 575, 447 2, 424, 493 2, 347, 662	473, 702 689, 141	2, 101, 748 1, 785, 85
Under 25 years	1910 1930 1920	6, 078, 523 6, 384, 476 371, 679 883, 680 419, 380 1, 049, 052 1, 333, 020 1, 418, 870 1, 452, 425 1, 587, 519 1, 571, 400 1, 450, 059 1, 482, 404 1, 432, 707 1, 064, 034 903, 771 047, 524	3, 447, 119 3, 873, 084 3, 984, 908 47, 256 87, 400 97, 690 334, 780 561, 442 620, 961 766, 025 988, 174 969, 850 942, 620 1, 021, 445 1, 036, 493 798, 861 780, 570 741, 614	2,808, 122 3,320,649 3,342,361 37,395 68,081	638, 997 552, 385 592, 607 9, 861 19, 319 19, 560	56, 840 2, 782 5, 484	821, 641 290, 796	639, 141 823, 168 30, 650 47, 480	2, 101, 748 1, 785, 85 1, 524, 49 290, 99 243, 316
25 to 34 years	1910 1930 1920	419, 330 1, 049, 052 1, 383, 020	97, 690 334, 789 561, 442	68, 081 78, 180 250, 764 443, 272 400, 008 576, 845	19, 560 84, 025 118, 170	4, 820 11, 183 17, 983	316, 820 703, 080 753, 595	118 567	243, 31, 236, 87, 584, 51, 560, 83
35 to 44 years	1920[1, 413, 876 1, 452, 425 1, 587, 519	620, 961 766, 025 938, 174	400, 008 576, 845 771, 482	130, 953 189, 180 100, 692	15,700	777, 215	183, 761 252, 299 187, 658 175, 524	524, 916 534, 14 455, 06
45 to 54 years	1910 1930 1920	1, 571, 460 1, 450, 059 1, 482, 494	969, 859 942, 629 1, 021, 445	788, 815 747, 751 876, 818	181, 044 194, 878 144, 632	18, 757 16, 212 12, 340 14, 063	030, 588 585, 398 504, 990 446, 986	216, 438 104, 179 183, 788	368, 96 400, 81 813, 19
55 to 64 years	1910 1930 1920	1, 432, 707 1, 064, 034 993, 771	1, 036, 493 793, 861 780, 579	880, 140 678, 233 704, 520	156, 858 115, 628 76, 053	11, 724 7, 044	384, 490 263, 129 205, 966	152,769 56,165 65,053	231,72
65 years and over	1910 1930 1920 1910	947, 524 676, 874 583, 679 554, 570	741, 614 562, 559 483, 904 468, 851	676, 845 771, 482 788, 815 747, 761 876, 813 880, 140 678, 233 704, 520 063, 107 517, 134 456, 476 442, 161	84, 025 118, 170 180, 953 180, 180 100, 602 181, 044 104, 878 144, 632 156, 882 116, 628 76, 053 78, 507 46, 425 27, 510 26, 100	7, 226 5, 840 8, 007 8, 128 2, 550	446, 986 384, 490 203, 129 205, 666 200, 070 110, 808 96, 562 83, 669	82, 361 26, 483 83, 535 88, 855	140,01 117,70 84,32 63,02 44,81
Not reporting age	1930 1920 1010	215, 125 84, 180 22, 026	121, 275 52, 056 13, 754	103, 522 45, 861 12, 538	17, 753 6, 195 1, 218	4, 932 1, 813 1, 258	88, 018 80, 311 7, 014	15, 508 9, 029 8, 119	73, 41 21, 28 3, 89
White farm operators, total	1930 1920 1910	5, 372, 578 5, 498, 454 5, 440, 619	3, 365, 674 3, 691, 868 8, 707, 501	2, 752, 787 3, 174, 109 3, 159, 088	612, 887 517, 759 548, 413	52, 767 66, 223 56, 560	1, 954, 137 1, 740, 363 1, 676, 558	387, 834 457, 026 536, 343	1, 566, 30 1, 283, 33 1, 140, 21
Reporting age					1	47 000	1, 889, 350 1, 718, 664	1 1	
Under 25 years		5, 188, 280 5, 425, 650 5, 423, 927 271, 460 208, 790	3, 250, 897 3, 642, 520 3, 696, 434 43, 331 80, 961 01, 010	2, 654, 676 8, 130, 408 8, 149, 104 84, 238 63, 309 72, 751 237, 485 422, 907	596, 221 512, 031 547, 830 9, 008	04, 406 55, 822 2, 730 5, 800	1, 072, 171 225, 405 207, 535	374, 836 450, 045 584, 218 23, 487 35, 848 55, 502	1, 514, 514 1, 268, 616 1, 137, 956 201, 966 171, 68 179, 36 445, 66 442, 60 407, 926 401, 63
25 to 34 years	1010	330, 574 875, 014 1, 142, 232 1, 187, 452	01, 010 817, 478 534, 868	72, 751 237, 485	17, 652 18, 259 79, 993 111, 901	4,608 10,758	284, 806 547, 683 589, 841	10 102.111 6 1	179, 38- 445, 66
85 to 44 years	1010	1, 187, 452 1, 259, 651 1, 363, 044	585, 562 728, 905	461, 956 649, 577 782, 080	123, 606 179, 418 156, 417	17, 523 15, 315 18, 781 18, 165 15, 780	586, 575 516, 875 456, 382	147, 745 178, 647 115, 242 128, 356	407, 926 401, 63 828, 02
45 to 54 years	1010	1, 344, 237 1, 247, 060	888, 497 914, 979 885, 292 953, 784	746, 053 704, 082 821, 555	168, 926 180, 310 132, 229	15, 786 11, 132 18, 500	413, 472 850, 645	140, 301 76, 348 79, 802	278, 17 274, 29 199, 47
55 to 64 years	1910	1, 246, 550 1, 243, 727 930, 178 872, 861	972, 941 746, 872 784, 705	829, 505	148, 346 106, 219 69, 641	11, 394 6, 660 6, 970	270, 275 259, 392 176, 646 181, 090	91,782 39,614 39,565	167, 616 187, 03: 91, 53
68 years and over	1910	832, 312 603, 961 607, 107 485, 625	695, 855 528, 929 449, 024 430, 087	605, 154 625, 275 487, 746 425, 498 413, 474	70, 580 41, 183 24, 131 22, 613	5,664 2,936 8,008 2,465	130, 793 72, 096 54, 535 47, 078	47, 988 18, 179 18, 729 19, 993	82, 80 58, 91 35, 80 27, 08
Not reporting ago	19201	184, 839 72, 795 16, 602	114, 777 40, 339 11, 007	98, 111 48, 611	16, 666 5, 728 1, 083	4,775 1,757	64,787 21,600 4,387	12,998 6,981 2,130	51, 789 14, 718 2, 257
Colored farm operators, total	1010 1930 1920 1910	916, 070 949, 889 920, 883	202, 720 233, 222 241, 221	0, 984 158, 857 192, 401 195, 809	45, 863 40, 821 45, 412	1, 238 3, 122 2, 226 1, 544	710, 228 714, 441 678, 118	101, 876 191, 144 289, 944	608, 859 523, 29 388, 17
Reporting age		885, 284 038, 504	196, 222 230, 505	158, 448	42,776	2,065	686, 097 705, 829	98, 806	587, 23 516, 73
Under 25 years	1010	015, 840 100, 213 80, 884	238, 534 3, 925 6, 439 6, 680	198, 257 3, 162	45, 277 763 1, 607	1,524 52 184	075, 491 96, 236 83, 261	288, 955 7, 213 11, 632	886, 536 89, 02 71, 62 57, 016
25 to 34 years	1010	015, 540 100, 213 80, 884 88, 750 173, 138 190, 788 226, 424 192, 774 224, 475 227, 232 212, 890 235, 935 185, 980	6, 080 17, 311 26, 574	4,772 5,370 13,270 20,365	40, 304 45, 277 763 1, 667 1, 801 4, 032 6, 200 7, 347	122 430 460	81, 954 155, 897 168, 754	288, 955 7, 218 11, 632 24, 944 16, 551 36, 016 73, 652 22, 416 47, 168 76, 137	57, 010 138, 846 127, 78
35 to 44 years	1010	226, 424 192, 774 224, 475	35, 309 37, 030 40, 877	13, 270 20, 365 28, 052 27, 208 30, 402 42, 762 42, 762	7, 847 9, 762 10, 275	592	190, 640 154, 924 174, 206	73, 652 22, 416 47, 168	116, 989 132, 500 127, 039
45 to 54 years	1010	227, 232 212, 890 235, 935	54, 880 57, 337 67, 661	42,762 42,769 55,258	9, 762 10, 276 12, 118 14, 568 12, 403	1,208 563	171, 926 154, 345 167, 711	70, 187 27, 831 53, 986 60, 987	95, 789 126, 514 113, 72
55 to 64 years	1010	188, 980 183, 856 120, 910	63, 552 46, 989 45, 784	50, 545 87, 580 89, 872	9, 409	830 884 250 176	125, 098 86, 483 74, 870	60, 987 16, 551 25, 488 34, 373	64, 11 69, 93 49, 38
65 years and over	1910 1930 1920	133, 856 120, 910 115, 212 72, 418 76, 512 68, 945	17, 311 20, 574 35, 399 37, 030 40, 077 54, 880 57, 337 67, 661 03, 552 46, 989 45, 784 45, 750 33, 630 34, 370	42,700 55,258 50,545 87,580 89,372 87,832 20,388 30,982	6, 412 7, 927 4, 242 3, 388 3, 577	115	076, 491 90, 230 83, 201 81, 954 156, 397 168, 754 190, 640 174, 204 174, 206 154, 345 107, 711 125, 098 80, 483 74, 870 60, 277 38, 712 42, 027	8,304 14,806	138, 84 127, 73 116, 98 132, 50 127, 93 95, 78 126, 51 113, 72 64, 11 69, 93 49, 38 34, 90 27, 22 17, 73
Not reporting age	1910	68, 945 80, 786 11, 885 5, 384		28, 687 5, 411 2, 250 2, 552	3, 577 1, 087 467	85 157 50	24, 131 8, 612 2, 627	18, 862 2, 510 2, 048	17, 73 21, 62 6, 56 1, 63
	1010	5, 884	2, 687	2, 552	135	20	2, 627	989	1, 63

Full owners by color, age, and mortgage status are shown in Chapter VI.
1930 figures are for "cash tenants" only, while 1920 and 1910 figures are for "cash," "standing renters," and "unspecified."
1930 figures are for tenants other than those designated as "cash," while 1920 and 1910 figures are for share, share-cash, and croppers only.

TABLE 3.—PER CENT DISTRIBUTION OF WHITE AND COLORED FARM OPERATORS, BY AGE AND BY TENURE FOR THE UNITED STATES: 1930, 1920, AND 1910

[Statistics for 1930 relate to April 1; for 1920 to January 1; and for 1910 to April 15. All percentages based on number of farm operators reporting age, as shown in Table 2. See notes on that tuble. Figures for divisions and States in Tables 8 and 9]

	***************************************	TOTAL			The state of the s	mangadhambhidin Mi Balan (Madeslin	0 1/	NEW	j				мл	NAGE	118				TE	NANT	Я	Marine Carlo (1973)	Production of	d wither with the
AGE AND COLOR				A.II	own	ers	Ful	lown	ors	Par	town	ers			- April 100 mars	All	tema	nts		Cash		,,,154 HVM174	Other	r
	1930	1020	1910	1930	1920	1910	1930	1920	1910	1980	1820	1010	1930	1920	1910	1930	1920	1910	1930	1920	1910	1930	1850	1910
			-	PR	n Ce	NT DIS	TRIBU	TION	OF T	enur	CLA:	8888	BY YO	ł K				po wellowing	·	P	Statem temperature	-chapteriorphismiss	ente entente el	NOORTHONOUS MANY
All farm operators 100.0 100.0 100.0 100.0 100.0 100.0 100.0 100.0 100.0 100.0 100.0 100.0 100.0 100.0 100.0 100.0 100.0 100.0 100.0 100.0 100.0 100.0 100.0 100.0 100.0 100.0 100.0 100.0 100.0 100.0 100.0 100.0 100.0 100.0 100.0 100.0 100.0 100.0 100.0 100.0 100.0 100.0 100.0 100.0 100.0 100.0 100.0 100.0 100.0 100.0 100.0 100.0 100.0 100.0 100.0 100.0 100.0 100.0 100.0 100.0 100.0 100.0 100.0 100.0 100.0 100.0 100.0 100.0 100.0 100.0 100.0 100.0 100.0 100.0 100.0 100.0 100.0 100.0 100.0 100.0 100.0 100.0 100.0 100.0 100.0 100.0 100.0 100.0 100.0 100.0 100.0 100.0 100.0 100.0 100.0 100.0 100.0 100.0 100.0 100.0 100.0 100.0 100.0 100.0 100.0 100.0 100.0 100.0 100.0 100.0 100.0 100.0 100.0 100.0 100.0 100.0 100.0 100.0 100.0 100.0 100.0 100.0 100.0 100.0 100.0 100.0 100.0 100.0 100.0 100.0 100.0 100.0 100.0 100.0 100.0 100.0 100.0 100.0 100.0 100.0 100.0 100.0 100.0 100.0 100.0 100.0 100.0 100.0 100.0 100.0 100.0 100.0 100.0 100.0 100.0 100.0 100.0 100.0 100.0 100.0 100.0 100.0 100.0 100.0 100.0 100.0 100.0 100.0 100.0 100.0 100.0 100.0 100.0 100.0 100.0 100.0 100.0 100.0 100.0 100.0 100.0 100.0 100.0 100.0 100.0 100.0 100.0 100.0 100.0 100.0 100.0 100.0 100.0 100.0 100.0 100.0 100.0 100.0 100.0 100.0 100.0 100.0 100.0 100.0 100.0 100.0 100.0 100.0 100.0 100.0 100.0 100.0 100.0 100.0 100.0 100.0 100.0 100.0 100.0 100.0 100.0 100.0 100.0 100.0 100.0 100.0 100.0 100.0 100.0 100.0 100.0 100.0 100.0 100.0 100.0 100.0 100.0 100.0 100.0 100.0 100.0 100.0 100.0 100.0 100.0 100.0 100.0 100.0 100.0 100.0 100.0 100.0 100.0 100.0 100.0 100.0 100.0 100.0 100.0 100.0 100.0 100.0 100.0 100.0 100.0 100.0 100.0 100.0 100.0 100.0 100.0 100.0 100.0 100.0 100.0 100.0 100.0 100.0 100.0 100.0 100.0 100.0 100.0 100.0 100.0 100.0 100.0 100.0 100.0 100.0 100.0 100.0 100.0 100.0 100.0 100.0 100.0 100.0 100.0 100.0 100.0 100.0 100.0 100.0 100.0 100.0 100.0 100.0 100.0 100.0 100.0 100.0 100.0 100.0 100.0 100.0 100.0 100.0 100.0 100.0 100.0 100.0 100.0 100.0 100.0 100.0 100.0 100.0 100.0 100.0 100.0 100.0 100.0 100.0 100.0 100.0 100.0 100.0																								
White farm operators, total	100. (5. 1 16. 1 24. 1	2 5. 4 21. 1 3 25. 1 0 23. 0 16. 1	6. 1 21. 0 24. 8 22. 0 15. 3	1. 3 9. 8 22. 4 27. 2 23. 0 16. 3	2. 2 14. 7 24. 4 26. 3 20. 3 12. 3	2,5 15,8 24,8 26,3 18,8 11,8	1. 3 8. 9 20. 7 26. 0 24. 1 18. 4	2, 0 13, 5 23, 4 26, 2 21, 2 13, 6	2. 3 14. 7 23. 7 26. 3 19. 9 13. 1	1. 5 13. 4 30. 1 30. 2 17. 8 0. 9	3. 4 21. 9 30. 5 25. 8 13. 6 4. 7	22. 0 30. 0 26. 2 12. 0 4. 1	22, 4 28, 7 23, 2 13, 9 6, 1	27. 2 28. 2 20. 9 10. 8 4. 7	100. 0 8, 5 27. 7 28. 5 20. 0 10. 2 4. 5	100. 0 11. 9 29. 0 27. 4 18. 0 9. 3 3. 8	34. 3 26. 6 10. 2 7. 6 3. 2	100, 0 14, 0 35, 1 24, 7 15, 5 7, 8 2, 8	27, 2 30, 7 20, 4 10, 6 4, 8	32.8 28.6 17.7 8.8 4.1	33.4 26.3 17.3 0.0 3.7	20. 4 26. 5 18. 1 9. 0 3. 6	34. K 25. G 15. 7 2. 5	16.) 24. (14.) 2.)
Colored farm operators, total. Under 25 years 25 to 34 years 35 to 44 years 45 to 54 years 55 to 64 years 05 years and over	11.	3 0.0 6 20.5 8 23.0 0 25.5	5 0.5 3 24.5 6 24.8 1 20.6 1 12.6	18. 18. 18. 18. 18. 18. 18. 18. 18. 18.	100. (2.) 11. (21. (20.) 10. (14. (H 19.2	27. 1	100. 0 2. 8 10. 7 20. 7 20. 1 20. 1 10. 8	100. 0 2. 1 14. 2 22. 1 26. 3 19. 0 14. 8	100. 0 1. 8 0. 4 22. 8 34. 1 22. 0	30. 7 15. 1	28. 7 17. 8	40.7	25. (21. 7 11. 6	100. 0 14. 0 22. 0 22. 6 12. 6 5. 0	23. 8 10. 0	100. 0 12. 1 28. 2 25. 5 18. 5 10. 3	100. 0 7. 3 10. 7 22. 7 28. 3 10. 3	100. 0 0. 1 10. 0 24. 1 28. 1 13. 1	8. f 25. t	100. 0 15. 2 23. 6 22. 6 21. 5 11. 0 5. 2	13. 0 24. 7 24. 6 22. 0 9. 6	14. 30. 24. 10. 0
<u> </u>		are law they are an area.	The second second	P	ER CI	ent di	BTRIB	UTION	OF	ACIE C	RÓUP	a by	TEN U	iie					qyddhwyntired	KÇIN DANKEWAYA	1000 to	·LP>25700464dft070	Čalakova vijoga r	ng Maggarana
All farm operators	100. 100. 100. 100. 100. 100.	0 100. 0 100. 0 100. 0 100. 0 100.	0 100.0 0 100.0 0 100.0 0 100.0 0 100.0	12. 31. 52. 64. 74.	7 22. 7 42. 7 50. 6 68. 7 78. 2 82.	8 23.3 1 43.0 1 01.7 0 72.3 6 78.3 0 84.5	40. 9 10. 1 23. 9 39. 7 51. 9 63. 7	17. 33. 48. 2 80. 70. 78.	59.5 18.6 34.5 60.5 70.6	10.4 2.5 8.6 13.6 13.6 10.6	5.0 8.1 10.3 9.5 7.7	4.3 0.1 11.4 10.4 7 4.	1. 0. 0. 0. 0. 0. 0. 0. 0. 0. 0. 0. 0. 0.	7 1. 4 1 1. 3 1 1. 2 3 0. 4 7 0. 5	1. 1 1. 1 0. 8 0. 6		75.2 56.4 30.2 30.2 120.	75. 0 5 55. 0 7 37. 3 2 20. 8 7 21. 1 5 15. 1	8. 11.	1 11. 1 1 0. 0	17. 13. 10. 10.	78. 8 6 55. 7 4 36 6	63. 4 42 28 21. 1	1 16 1 17 1 16 1 12
White farm operators, total. Under 25 years	_ 300). _ 100).	0 100. 0 100. 0 100. 0 100. 0 100. 0 100.	0 100. 0 100. 0 100. 0 100. 0 100. 0 100.	0 69. 16. 36. 57. 0 71.	7 67. 0 27. 2 46. 0 65. 0 76. 8 84.	1 68, 2 0 27, 6 8 40, 3 2 68, 1 5 78, 2	81.5 12.6 27.	67. 21. 37.	7 58. 5 22. 38. 7 55. 2 75.	1 11. 0 3. 0 9. 5 14. 7 14.	9.4 6.6 9.8 11.4 5 10.6	10. 5. 10. 5. 12. 11.	1 0.1 5 1.6 1 1.1 5 0.1	1.5 1.8 2 1.8 1 1.3 0 1.3 7 0.8	1. 0 1. 3 1. 3 1. 3 1. 3 1. 3 1. 3	86.4 83.6 62.4	81. 1 70. 0 5 51. 0 1 22. 1 1 15. 1	8 9.7	8.0 11.0 0. 4.1	5 12 1 12 1 0 1 0 1 0 1 0 3 4	2 10. 1 15. 1 10. 1 7.	0 60.0 4 31.4 4 22.0 8 14.3	38. 24. 16 (4 64. 7 34. 1 20. 0 13. 8 9.
Colored farm operators, total Undor 25 years	- 100. - 100.	0 100. 0 100. 0 100. 0 100. 0 100. 0 100. 0 100.	0 100. 0 100. 0 100. 0 100. 0 100. 0 100. 0 100.	0 22. 0 3. 10. 10. 0 20. 0 35. 0 46.	9 24. 0 7. 0 13. 2 22. 0 28. 1 37. 4 44.	6 26.1 2 7.8 9 15.0 1 24.3 7 33.0 9 46.8	17. 3. 7. 14. 20. 28. 40.	2 5. 7 10.	7 12. 6 18. 4 26. 6 32.	1 0.1 4 2. 7 6. 7 8.	1.1 3 3.1 1 4. 8 5.	1. 3 3. 6 5. 3 6.	5 0. 2 0. 3 0. 9 0.	1 0. 2 0. 4 0. 5 0.	2 0. 2 0. 3 0. 2 0.	2 80.1 2 80.1 2 72.1 2 64.1	0 02. 8 85. 4 77. 6 71. 6 01.	8 84. 3 6 75. 1 06. 3	11. 7. 9. 11. 12. 13. 11. 11.	0] 21. 1 22. 4 21.	24.22.23.24.25.25.25.25.25.25.25.25.25.25.25.25.25.	1 88. H 5 80. 2 6 68. 7	79. 67. 50. 48.	7 64. 6 61. 6 42. 8 88. 8 80.

TABLE 4.—FARM OPERATORS, BY AGE AND TENURE, WITH PER CENT DISTRIBUTION, FOR THE UNITED STATES: 1890 TO 1930

[Statistics for 1930 relate to April 1; for 1920 to January 1; for 1910 to April 15; and for earlier years to June 1. Figures for divisions and States in Tables 7, 8, 9, and 10]

		,													
AGE AND TENURE	FA1	M OPERATO	rs	OCCUPANTS HOM			R CENT					R CRNT SE GRO			
AGA AND IMAGAB	1980	1920	1910	1900 1	1890 1	1930	1920	1910	1900	1890	1930	1920	1910	1900	1890
All farm operators	6, 288, 648	6, 448, 343	6, 861, 502	2 5, 649, 008	4, 767, 179					100. 0	100. 0	100. 0	100.0	100, 0	100, 0
Reporting ago. Under 25 years. 25 to 34 years. 85 to 44 years. 45 to 54 years. 55 years and over. 55 to 64 years. 65 years and over.	6, 073, 523 871, 670 1, 040, 052 1, 452, 425 1, 450, 950 1, 740, 408 1, 064, 034 676, 374	6, 304, 103 883, 680 1, 833, 020 1, 587, 510 1, 482, 494 1, 577, 450 993, 771 583, 679	6, 330, 476 410, 330 1, 413, 876 1, 671, 469 1, 432, 707 1, 502, 094 947, 524 554, 570	5, 635, 747 275, 608 1, 104, 482 1, 400, 820 1, 200, 147 1, 460, 101 864, 760 595, 422	(8) 218, 531 1, 082, 020 1, 182, 056 1, 084, 792 1, 249, 180	100. 0 6. 1 17. 3 23. 0 24. 0 28. 7 17. 5 11. 1	100. 0 6. 0 20. 9 24. 0 23. 3 24. 8 15. 6 9. 2	100. 0 6. 0 22, 3 24. 8 22. 6 23. 7 14. 9 8. 7	100. 0 4. 9 21. 2 25. 0 23. 0 25. 9 15. 3 10. 6	4. 6 22. 7 24. 8 21. 7 26. 2	100, 0 100, 0 100, 0 100, 0 100, 0 100, 0 100, 0	100, 0 100, 0 100, 0 100, 0 100, 0 100, 0 100, 0 100, 0	100, 0 100, 0 100, 0 100, 0 100, 0 100, 0 100, 0	100, 0 100, 0 100, 0 100, 0 100, 0 100, 0 100, 0	100. 0 100. 0 100. 0 100. 0 100. 0
Not reporting age	215, 125	84, 180	22, 026	13, 261	(1)										
Owners, total	3, 568, 894	8, 925, 090	3, 948, 722	3, 638, 403	8, 142, 746					100, 0	56. 7	60. 9	62, 1	64.4	65. 9
Reporting ago	3, 447, 110 47, 250 334, 780 766, 025 942, 629 1, 356, 420 703, 861 562, 559	3, 873, 034 87, 400 561, 442 938, 174 1, 021, 445 1, 264, 573 780, 570 483, 904	3, 934, 968 97, 690 620, 961 969, 859 1, 036, 493 1, 209, 965 741, 614 408, 351	3, 031, 030 70, 410 541, 004 908, 250 916, 375 1, 188, 928 983, 475 505, 453	71, 140 539, 470 756, 555 748, 609 1, 026, 972	100. 0 1. 4 9. 7 22. 2 27. 3 39. 3 23. 0 16. 3	100. 0 2, 8 14. 5 24. 2 26. 4 32. 7 20. 2 12. 5	100. 0 2. 5 15. 8 24. 6 26. 3 30. 7 18. 8 11. 9	100. 0 2. 1 14. 0 25. 0 25. 2 32. 7 18. 8 18. 9	2, 3 17, 2 24, 1 23, 8 32, 7	56. 8 12. 7 31. 9 52. 7 64. 6 77. 9 74. 6 83. 2	60. 9 22. 8 42. 1 59. 1 68. 9 80. 2 78. 5 82. 0	62, 1 23, 3 43, 9 61, 7 72, 3 80, 6 78, 3 84, 5	04. 4 27. 8 45. 3 64. 4 70. 7 81. 4 70. 0 84. 0	32, 6 40, 8 64, 0 72, 3 82, 2
Not reporting ago	121, 275	52, 056	13, 754	7, 307	(8)										
Managers, total	55, 889	68, 449	58, 104	(4)	(4)				 -		0, 9	1, 1	0. Đ		
Reporting ago	50, 057 2, 782 11, 183 14, 001 12, 340 10, 051 7, 044 3, 007	66, 636 6, 484 17, 083 18, 757 14, 063 10, 349 7, 226 3, 123	50, 846 4, 820 15, 700 16, 212 11, 724 8, 390 5, 840 2, 550	22222222	3333333	100. 0 5. 5 21. 9 28. 7 24. 2 10. 7 13. 8 5. 0	100. 0 8. 2 27. 0 28. 1 21. 1 15. 5 10. 8 4. 7	100. 0 8. 5 27. 6 28. 5 20. 6 14. 8 10. 3 4. 5			0.8 0.7 1.1 1.0 0.8 0.6 0.7 0.4	1.0 1.4 1.3 1.2 0.9 0.7 0.7 0.5	0.9 1,1 1.1 1.0 0.8 0.6 0.6 0.5		
Not reporting age	4, 932	1,813	1, 258	(1)	(1)]		·}		
Tenants, total	2, 664, 865	2, 454, 804	2, 854, 676	2, 010, 605	1, 624, 488				·	100.0	42.4	58, 1	87.0	35. 6	34.1
Reporting age	703, 080 671, 799 504, 090 873, 937 263, 129	2, 424, 493 290, 790 763, 505 630, 688 440, 980 302, 528 205, 960 96, 562	2, 847, 002 316, 820 777, 215 585, 398 884, 400 283, 739 200, 070 83, 060	2, 004, 711 198, 670 063, 418 601, 570 870, 772 271, 203 181, 204 80, 960	(8) 147, 801 543, 150 425, 501 286, 183 222, 208	100.0 12.5 27.3 26.1 19.6 14.5 10.2 4.3	100.0 12.0 31.1 20.0 18.4 12.5 8.5 4.0	100.0 13.5 33.1 24.9 16.4 12.1 8.5 3.6	100. 0 9. 0 82. 0 25. 0 18. 9 13. 5 9. 0 4. 5	0, 1 83, 4 26, 2 17, 6 13, 7	42, 4 86, 5 67, 0 46, 3 34, 6 21, 5 24, 7 16, 4	38. 1 75. 8 56. 5 89. 7 80. 2 10. 2 20. 7 10. 5	87. 0 75. 6 55. 0 87. 8 26. 8 18. 9 21. 1 15. 1	85. 6 72. 2 54. 7 85. 0 20. 3 18. 6 21. 0 15. 1	07. 4 50. 2 36. 0 27. 7 17. 8
Not reporting age	88, 918	30, 311	7, 014	5,804	(8)							-			

In 1900 the number of occupants of farm homes was \$8,364 less than the number of farm operators, while in 1800 the number of occupants of farm homes exceeded the number of farm operators by 202,538. For further information see text discussion.

1 Excludes 40,872 occupants of farm homes with form of tenure not reported.

1 Not shown in the reports of the census of 1890, as the number not reporting age was distributed among the several age groups.

4 Included with tenants

TABLE 5.—FARM OPERATORS IN THE SOUTH, BY AGE, COLOR, AND TENURE: 1930, 1920, AND 1910

[Statistics for 1930 relate to April 1; for 1920 to January 1; and for 1910 to April 15. Figures for divisions and States in Table 7. Corresponding data for croppers for 1930 are given in Table 1. "White" includes Mexicans and Hindus. "Colored" includes Negroes, Indians, Chinese, Japanese, and all other nonwhite races]

				OWNERS				TENANTS	
AGE, COLOR, AND CENSUS YEAR	R	TOTAL	All owners	Full owners	Part owners	MANAGERS	All tenants	Cash ¹	Other 1
All farm operators	1930 1920 1910	3, 223, 816 3, 206, 664 3, 097, 547	1, 415, 675 1, 597, 925 1, 544, 511	1, 190, 683 1, 405, 769 1, 829, 890	224, 092 191, 463 215, 121	17, 358 18, 318 16, 284	1, 790, 783 1, 591, 121 1, 536, 752	238, 038 356, 134 515, 411	1, 559, 751 1, 234, 987 1, 091, 341
Reporting age	1		1, 372, 976 1, 579, 401	1, 153, 759	219, 217 180, 454 214, 728	15, 897 17, 820	· · · II	231, 362 352, 019	1, 500, 407 1, 220, 890
Under 25 years	19101930	3, 089, 909 290, 717	1, 541, 702 27, 102	1, 326, 074 21, 937	214, 728 5, 165 10, 156 9, 636	15,921 845	1, 731, 769 1, 672, 918 1, 532, 286 262, 770 214, 453	513, 735 18, 680	1, 018, 551 244, 090 185, 335
25 to 34 years	1910	278, 233 600, 478	49, 518 149, 757	39, 882 118, 377	1 81.380	1, 425 1, 368 3, 347 4, 549	227, 847 447, 874 487, 050	55, 180 48, 973 84, 086 145, 912	172, 167 398, 401
35 to 44 years	1920 1910 1930	762, 109 714, 571	276, 105 300, 869	1, 153, 759 1, 389, 947 1, 320, 974 21, 937 38, 398 39, 882 118, 377 220, 710 225, 899 238, 842 331, 319 310, 024	50, 206 62, 027	4, 649 4, 497 4, 584 4, 927	481, 507 409, 118	145, 912 58, 775 90, 176	852, 965 835, 595 350, 843
45 to 54 years	1920 1910 1930	3, 120, 642 3, 170, 130 3, 089, 000 290, 717 264, 482 278, 233 600, 478 683, 178 702, 100 714, 571 783, 432 750, 490 723, 019 719, 407 641, 962 492, 759 442, 103	1, 372, 976 1, 579, 401 1, 541, 702 27, 102 48, 554 49, 518 149, 767 211, 579 276, 105 300, 800 385, 973 382, 819 372, 563 404, 669 385, 023 386, 023 386, 025 386, 025	331, 319 319, 024 306, 298	40, 860 50, 208 62, 027 54, 654 63, 795 66, 286 48, 601 53, 070 39, 009 24, 422 28, 360 10, 371 10, 765 9, 655	4,418 3,826	392, 632 369, 262 340, 630	130, 145 56, 236 83, 798	302, 356 239, 117 200, 394 226, 940
55 to 64 years	1920 1910 1930	719, 407 641, 962 492, 759	404, 669 385, 022 304, 588	319, 024 306, 298 356, 068 331, 946 265, 579 271, 728 263, 972 202, 726 191, 724 156, 251	48, 601 53, 076 39, 009	4,000 3,204 2,830 1,938	310, 738 253, 736 185, 841	83, 798 98, 801 82, 630 41, 370	154, 875 153, 202
65 years and over	1910	442, 103 422, 883 299, 098	363, 642 304, 588 296, 150 282, 332 218, 097 202, 476	271, 728 253, 972 202, 726	24, 422 28, 360 15, 371	1, 938 1, 676 965	144, 015 138, 875 80, 036 74, 130	56, 163 16, 059	102, 645 82, 712 63, 977
	1920 1910	422, 883 299, 098 277, 587 228, 223	202, 476 165, 906	191, 724 156, 251	10, 752 9, 655	981 758	61, 559	23, 472 27, 474	50, 658 84, 085
Not reporting age	1930 1920 1910	103, 174 36, 525 7, 638	42, 609 17, 824 2, 809	36, 924 15, 815 2, 416	5, 775 2, 009 393	1, 401 498 303	59, 014 18, 203 4, 466	8, 670 4, 115 1, 670	52, 344 14, 088 2, 790
White farm operators, total	1930 1920 1910	2, 342, 129 2, 283, 750 2, 207, 408	1, 233, 658 1, 379, 636 1, 326, 044	1, 050, 187 1, 227, 204 1, 154, 100	183, 469 152, 432 171, 944	16, 529 16, 548 15, 084	1, 091, 944 887, 566 866, 278	140, 112 171, 210 229, 461	951, 832 716, 356 636, 817
Reporting age		2, 267, 156 2, 258, 017 2, 202, 933	1, 195, 372 1, 364, 199	1, 016, 653 1, 213, 347	178, 710 150, 852	15, 119 10, 092	1, 056, 065 877, 726	· 1	•
Under 25 years	1910 1930	2, 203, 017 2, 202, 933 191, 937 175, 320	1, 323, 794 23, 709 42, 543	1, 152, 121 19, 252	171, 078 4, 457	14,736	864, 403 167, 418	135, 774 168, 907 228, 752 11, 055	920, 891 708, 720 735, 651 155, 765 115, 380 201, 074 220, 174 220, 174 2410, 548 2410, 816 170, 944 144, 336 105, 879 114, 305 91, 531 84, 344 53, 767 48, 280 34, 016 23, 074 18, 551
25 to 34 years	1020 1910 1930	190, 505 432, 107	43, 418 134, 842	34, 023 85, 026 107, 210	8, 520 8, 392 27, 632	1, 266 1, 274 3, 222	131, 511 145, 813 204, 043	17, 030 30, 427 32, 969	113, 878 115, 386 201, 074
35 to 44 years	1920 1910 1930	490, 689 541, 198 529, 149	217, 055 243, 931 267, 758	182, 104 200, 754 214, 061 295, 033	34, 051 48, 177 52, 707 44, 838	4, 177 4, 203 4, 374	278, 457 293, 064 257, 017	32, 069 40, 283 73, 510 37, 202 45, 750	220, 174 219, 548 219, 815
45 to 54 years	1910 1030	567, 049 536, 366 519, 024	339, 871 332, 708 820, 023	295, 033 280, 534 267, 712 804, 176	44, 838 52, 234 52, 311	4,484 4,091 3,579	222, 604 199, 507 105, 422	45, 750 55, 171 29, 543 81, 191	176, 944 144, 336 105, 879
55 to 64 years	1920 1910 1930	489, 947 459, 665 304, 633	340, 805 326, 569 261, 552	285, 886 231, 460	52, 234 52, 231 52, 311 30, 719 40, 683 30, 086 18, 319	3,550 2,941 2,211	145, 400 130, 145 100, 870	81, 191 38, 614 16, 526	114, 805 91, 531 84, 344
65 years and over	1910 1930	325, 140 312, 423 230, 306	253, 362 240, 388 187, 488	235, 043 219, 506 176, 052	18, 310 20, 882 11, 436	1, 720 1, 535	70, 052 70, 500 41, 805	10, 205 22, 211 7, 879	58, 767 48, 280 34, 016
	1920 1910	203, 872 162, 786	170, 478 186, 720	162, 968 180, 415	7, 505 6, 805	923 883 692	32, 516 25, 374	8, 842 8, 813	23, 074 16, 561
Not reporting ago	1930 1920 1010	74, 073 25, 733 4, 478	38, 284 15, 437 2, 250	33, 534 18, 857 1, 979	4, 750 1, 580 271	1, 410 456 848	85, 270 9, 840 1, 875	4, 838 2, 213 700	80, 941 7, 627 1, 100
Colored farm operators, total	1930 1920 1910	881, 687 922, 914 890, 141	182, 019 917, 589 218, 467	140, 496 178, 558 175, 290	41, 523 39, 031	829 1,770 1,200	698, 839 703, 555 670, 474	97, 920 184, 924 285, 950	600, 919 518, 631 884, 524
Reporting age	1930 1920	853, 486 912, 122	177, 604 215, 202	137, 106 176, 600	40, 408	778 1,728	675, 104 695, 192	95, 588 183, 022	579, 510 512, 170
Under 25 years	1910 1930 1920	886, 976	217, 908 8, 393 6, 011	174, 853 2, 685 4, 375	43,055 708	1, 185 35	007, 883 95, 352 82, 042	284, 083 7, 025	882, 900 88, 327
25 to 34 years	1010	87, 728 168, 371 186, 480	6, 100 14, 915	4, 856 11, 167 18, 606	1, 244 8, 748	94 125 872	81, 534 153, 331	24, 753 10, 004	50, 781 187, 827
35 to 44 years	4040	220, 911 185, 422	24, 524 32, 174 33, 111 46, 102	25, 145 23, 881 36, 286	7, 029 9, 230	294 210	188, 443 152, 101	284, 083 7, 025 11, 482 24, 768 10, 004 34, 802 72, 396 21, 573 44, 420 74, 074 26, 603 52, 607 60, 247	116, 04 116, 04 130, 52
45 to 54 years	1910 1930	220, 133 203, 995	56, 051 52, 540 63, 774 58, 453	30, 280 38, 490 88, 586 51, 892 46, 060	9, 816 11, 561 13, 954	443 327 247	169, 755 161, 208	74, 974 26, 693	125, 415 04, 78 124, 516
55 to 64 years		182, 307 128, 126	58, 453 43, 036	11 34, 113	1 8, 923	1 119	165, 242 123, 591 84, 971	52, 607 60, 247 16, 113	112, 635 63, 846 68, 858
65 years and over	1920 1910 1930	98, 780 89, 112 87, 728 168, 37, 186, 480 220, 911 186, 422 216, 383 220, 133 203, 995 229, 460 182, 307 128, 126 110, 460 68, 792 73, 716	43, 036 42, 788 41, 944 30, 609	36, 685 34, 466 26, 674	7, 478 3, 935	212 141 42	067, 883 95, 352 82, 942 81, 534 161, 503 188, 443 152, 101 109, 838 109, 755 161, 242 123, 591 73, 903 68, 376 38, 141 41, 614 36, 186	10, 113 25, 075 83, 952 8, 180	882, 900 88, 32 71, 466 50, 78, 78, 71, 82 120, 70 110, 04 130, 52 124, 51 112, 63, 84 124, 51 112, 63, 84 48, 88 44, 22 20, 96 26, 98 17, 52
	1920 1910	65, 437	32, 003 29, 186	28, 756 25, 836	3, 247 3, 350	98 66	1	14, 630 18, 661	
Not reporting age	1930 1920 1910	28, 201 10, 792 3, 165	4, 415 2, 387 559	3, 390 1, 958 437	1, 025 429 122	51 42 15	23, 785 8, 363 2, 591	2, 832 1, 902 967	21, 40 6, 46 1, 62
1 1020 florings one for floors town that			1	10/	122	1 18	2, 001	1 207	1, 02

^{1 1930} figures are for "cash tenants" only, while 1920 and 1910 figures are for "cash," "standing renters," and "unspecified."
1 1930 figures are for tenants other than those designated as "cash," while 1920 and 1910 figures are for share, share-cash, and croppers only.

Table 6.—PER CENT DISTRIBUTION OF WHITE AND COLORED FARM OPERATORS IN THE SOUTH, BY AGE AND BY TENURE: 1930, 1920, AND 1910

[Statistics for 1930 relate to April 1; for 1920 to January 1; and for 1910 to April 15. All percentages based on number of farm operators reporting age, as shown in Table 5. See notes on that table. Figures for divisions and States in Tables 8 and 9]

OWNERS TENANTS AGE AND COLOR All owners Full owners Part owners All tenants Cash Other																								
	,	የመጥተ ፕ.					01	VNER	8		····	***********	354	NI A COLO	าวตี				т	rnang	8			
AGE AND COLOR		LOTAL		All	own	ers	Ful	l own	iers	Par	rt owi	ners				All	l tena	nts		Cash			Other	,
	1930	1920	1910	1930	1920	1910	1930	1920	1910	1930	1920	1010	1930	1920	1910	1930	1920	1910	1930	1920	1910	1930	1920	1910
				PI	R CE	NT DIS	TRIBI	ITION	OF T	ENUR	E CLA	eses	пт а	3E										
26 to 84 years												16. 9 32. 9 23. 8 15. 2 8. 1 3. 8												
White farm operators, total Under 25 years	8. 5 19, 1 23, 3	7, 8 22, 0 25, 1 21, 7 14, 4	8.6	2. 0 11. 3 22. 4 26. 8 21. 9	3. 1 15. 0	3. 3 18. 4 25. 1 24. 7 18. 2	100, 0 1, 0 10, 5 21, 1 26, 3 22, 8 17, 3	100, 0 2, 8 15, 0 24, 3 25, 1 10, 4 13, 4	100. 0 3. 0 17. 4 24. 3 24. 8 10. 1 11. 3	2. 5 15. 5 20. 5 20. 3 16. 8	5. 0 23. 2 20. 7 24. 3 12. 1	100, 0 4, 9 25, 2 30, 4 12, 2 3, 7	28. 9 28. 7	100. 0 7. 9 26. 0 27. 9 22. 1 10. 7 5. 5	27. 8 20. 0 10. 4	24. 3 18. 5 9. 5	25, 4 16, 6 8, 0	23. 1 15. 1 8. 2	1 27.4	27. 1 18. 5 9. 0	24. 1 16. 9 9. 7	23. 0 18. 0 0. 2	25. 0 16. 1	22. 7 14. 4 7. 6
Colored farm operators, total. Under 25 years. 25 to 34 years. 35 to 44 years. 45 to 54 years. 45 to 54 years. 65 to 64 years. 65 years and over.	11. 6 10. 7 21. 7 23. 0 15. 0	9. 8 20. 4 23. 7 25. 2 12. 8	20.6	20. 0 24. 2	20, 0	100. 0 2. 8 14. 8 23. 0 26. 8 19. 2 13. 4	28.1 24.0	$\begin{vmatrix} 29.4 \\ 20.8 \end{vmatrix}$	2. 8 14. 4 22. 0 26. 3 10. 7	1. 7 9. 3 22. 8 34. 5 22. 0	4. 2 15. 3 25. 4 30. 8	2 2. (3 10. 3 4 20. (3 28. 8 3 17. 4	100, 0 4, 5 16, 1 27, 0 31, 7 15, 3 5, 4	100. 0 9. 2 21. 5 25. 6 25. 7 12. 3 5. 7	7. 9 24. 8 27. 0 22. 2 11. 9	14. 1 22. 7 22. 6 22. 4 12. 0	11. 0 23, 2 24, 4 23, 8 10, 6	12. 2 28. 2 25. 4 18. 5 10. 2	7. 3 10. 7 22. 0 27. 0 10. 9	6, 3 10, 0 24, 3 28, 7	8, 7 25, 4 26, 3 21, 1 11, 9	15. 2 23. 7 22. 5 21. 5 11. 9	14. 0 24. 8 24. 5 22. 0 0. 5	14.8 30.3 24.8 16.6
			· • • • • • • • • • • • • • • • • • • •	ľ	KR CI	NT DI	STRIB	TOITU	OF	AGE G	ROUP	e dy	TENU	RE										
All farm operators. Under 25 years 25 to 34 years 35 to 44 years 45 to 54 years 55 to 64 years 55 to 69 years 55 years and over	100. 0 100. 0 100. 0 100. 0	100. 0 100. 0 100. 0 100. 0 100. 0 100. 0	100. 0 100. 0 100. 0 100. 0	9. 3 24. 9 42. 1 51. 6	18. 4 35. 4 49. 3 50. 3	17.8 36.2 50.6 60.0	33, 4 42, 4 53, 9	14. 5 20. 4 42. 8 40. 5 61. 5	14. 3 20. 6 42. 2 51. 7 60. 1	1.8 5.2 8.7 9.2 7.9	3. 8 6. 6 7. 7. 6 8. 6. 8	3. 8. 6. 6 3. 8. 6 3. 8. 6 5. 6. 6	0. 3 0. 0 0. 0 0. 5	0.7 0.6 0.0 0.4	0.5 0.0 0.0 0.5 0.4	90. 4 74. 8 57. 8 47. 9 37. 7	81. 1 64. 0 50. 1 43. 2 7 32. 0	81.7 63.2 48.8 39.5 32.8	8. 2 8. 2 7. 8	12. 3 11. 5 11. 6 11. 0	19.8 19.1 17.2 15.4	48. 1 84. 0 66. 3 49. 0 40. 2 31. 1 21. 4	51. 7 38. 0 31. 5 23. 2	61. 44. 31. 24.
White farm operators, total	100. 0 100. 0 100. 0	100, 0 100, 0 100, 0 100, 0 100, 0 100, 0	100.0 100.0 100.0 100.0 100.0	12. 4 31. 2 50. 6 61. 7	43. 7 59. 0 69. 0	22.8 45.1 62.0 71.0 76.0	24, 8 40, 6 51, 6 63, 6	10. 4 30. 7 52. 0 62. 1 72. 3	18. 4 87. 1 52. 8 62. 2	1 2. 3 1 6. 4 3 10. 6 2 10. 1 3 8. 3	4. (1 7. (1 7. (1 7. (1 7. (1 5. (9 4.4 9 8.4 9 9.1 5 8.4	0.4 0.7 0.8 0.7 0.7	0.7 0.8 0.8 0.7	0.7 0.8 0.8 0.0 0.0	87. 2 68. 6 48. 6 37. 7	55. 5 30. 3 29. 7 21. 5	76. 5 54. 2 37. 2 28. 3	7.0 7.0 5.7 4.5	10. 1 0. 0 8. 1 6. 4	16.0 13.6 10.8 8.4 7.1	23. 1	85. 0 45. 5 31. 2 23. 3	00. 40. 26. 10.
Oslored farm operators, total. Under 25 years. 25 to 34 years. 35 to 44 years. 45 to 54 years. 55 to 64 years. 65 years and over.	100.0	100. 0 100. 0 100. 0 100. 0 100. 0	100.0 100.0 100.0 100.0 100.0	3. 4 8. 9 17. 9 25. 8	23. 6 6. 13. 2 21. 3 27. 8 36. 6 43. 4	7. 0 2 14. 0 3 22. 7 3 32. 1 3 38. 0	2, 7 6, 0 12, 0 18, 0 20, 0	4. 0 10. 0 10. 8 22. 0	11. 4 17. 6 25. 3 1 31. 2	5 0.3 1 2.3 5 5.0 8 0.8	1.8 2 3.8 3.5 5.5	3 1. 2 3. 5 5. 2 6.	(1) 2 0. 1 3 0. 1 3 0. 1	0. 2 0. 2 0. 2 0. 2 0. 2	0.1 0.1 0.1 0.1 0.1	91, 1 82, 6 74, 1 66, 3	03. 1 86. 7 78. 6 72. 0	02.0 85.3 77.1	0. 8 11. 6 13. 1 12, 6	12. 0 18. 7 120. 5 1 22. 0 1 21. 4	28. 2 32. 8 34. 1 33. 0 30. 7	67. 9 89. 4 81. 6 70. 4 61. 0 53. 7 43. 6	58.0 49.1 41.8	64. 52. 43. 34. 31.

¹ Less than one-tenth of 1 per cent.

TABLE 7.—FARM OPERATORS, BY AGE, COLOR, AND TENURE, BY DIVISIONS AND STATES: 1930 AND 1920 [Statistics for 1930 relate to April 1, and for 1920 to January 1. See Table 11 for croppers in the South. "White" includes Mexicans and Hindus. "Colored" includes Negroes, Indians, Chinese, Japanese, and all other nonwhite races]

			alike samu rushura, i heminana heri samu Malania ay yangin ri Milana ayar (i Angas	age (filosopage) ng ayan ni Palapanaga Asabig (ng An anakaga gan nika ja katina ni Palapana, 186 yaga t	OWNI	ns	non and I game the the way in the last		regulati e vir kontinen, prejume Regulati e vir rekontrarge di 141		den en e	ightinggapa aith ann amhr mae air aigh Bar Naeachtan aid a na bhliadh cuirinn an cair Bar Naeachtan aid	TENA	NTS	gaden och verd i 16 vil 2001/Erdelbestäten Printe 27 verd i 16 vil 2006/Erdelbestäten (h. 16	の中国のであった。 では、 では、 では、 では、 では、 では、 では、 では、
DIVISION OR STATE, AGE,	TOT	AI.	All ov	vners	Full o	wners	Part o	wners	MANA	GERS	All to	nants	t'as	11 1	Oth	S. I. I
	1930	1920	1930	1920	1930	1920	1930	1920	1930	1920	1980	1920	1930	1920	1930	1920
UNITED STATES																
All farm operators Reporting age. Under 25 years 25 to 34 years 35 to 44 years 45 to 64 years 55 to 64 years 65 years and over. Not reporting age	6, 073, 523 371, 670 1, 040, 052 1, 452, 425 1, 450, 959 1, 004, 034 670, 374			8, 925, 090 3, 873, 034 87, 400 561, 442 (38, 174 1, 021, 445 780, 570 483, 094 52, 056	2, 911, 644 2, 803, 122 37, 395 250, 764 576, 845 747, 751 678, 233 517, 134 103, 522	3, 320, 649 68, 081 443, 272 771, 482 876, 813	039, 007 9, 861 81, 025 189, 180 104, 878 115, 628 45, 425	558, 580 552, 385 10, 310 118, 170 166, 602 144, 632 76, 053 27, 510 6, 105	55, 889 50, 957 2, 782 11, 183 14, 601 12, 340 7, 041 3, 007 4, 932	68, 440 66, 636 5, 484 17, 983 18, 757 14, 063 7, 226 3, 123 1, 813	2, 664, 365 2, 575, 447 321, 611 703, 050 671, 700 504, 900 263, 129 110, 808 88, 018		489, 210 473, 702 30, 650 118, 567 137, 658 104, 170 56, 165 20, 483 15, 508		2, 175, 155; 2, 101, 745; 280, 891; 554, 513; 534, 141; 400, 811; 206, 964; 84, 825; 73, 410;	
White farm operators, total Reporting ago Undur 25 years 25 to 34 years 35 to 44 years 45 to 54 years 55 to 64 years 65 years and over Not reporting ago	5, 379, 578 5, 188, 239 271, 446 875, 914 1, 259, 651 1, 247, 069 930, 178 603, 961 184, 339	5, 498, 464 5, 425, 650 293, 799 1, 142, 232 1, 363, 044 1, 246, 550 872, 861 507, 167 72, 705	3, 865, 674 3, 250, 807 43, 331 317, 478 725, 995 885, 202 746, 872 523, 920 114, 777	3, 691, 868 3, 642, 520 80, 901 534, 864 888, 467 953, 784 734, 795 440, 624 40, 339	2, 758, 787, 2, 054, 676 34, 233 237, 485 549, 577 704, 082 640, 653 487, 740 98, 111	63, 300 422, 907 732, 080 821, 555	9,008 79,003	517, 759 512, 031 17, 052 111, 961 156, 417 132, 220 60, 641 24, 131 5, 728	52, 767 47, 992 2, 730 10, 753 13, 781 11, 132 0, 600 2, 936 4, 775	64, 406 5, 300 17, 523 18, 165	1, 954, 137 1, 880, 350 225, 405 547, 683 616, 875 350, 645 170, 646 72, 096 64, 787	1, 740, 363 1, 718, 664 207, 535 580, 841 456, 382 270, 275 131, 000 54, 535 21, 699	987, 984 374, 830 23, 437 102, 016 115, 242 76, 348 39, 614 18, 179 12, 908	450, 045 35, 848 147, 745	1, 568, 903 1, 514, 514 201, 968 445, 667 401, 633 274, 297 137, 032 53, 917 51, 789	1, 983, 937 1, 908, 619 171, 687 442, 098 328, 028 109, 473 91, 531 88, 886 14, 718
Colored farm operators, total Beporting age. Under 25 years. 25 to 31 years. 35 to 44 years. 45 to 54 years. 55 to 64 years. 65 years and over. Not reporting age.	916, 070 886, 244 100, 213 173, 138 192, 774 212, 890 133, 866 72, 413 30, 780	949, 889, 938, 501 89, 884 190, 788; 223, 475 235, 935 120, 910 76, 512 11, 385	902, 780 196, 223 3, 025 17, 311 37, 030 57, 337 46, 989 33, 630 6, 408	288, 222 230, 505 0, 430 26, 574 40, 677 67, 061 45, 784 34, 370 2, 717	168, 867 163, 446 3, 162 13, 279 27, 208 42, 769 37, 580 20, 388 5, 411	20, 365 39, 402	43, 863 42, 776 763 4, 032 0, 762 14, 568 0, 400 4, 242 1, 087	40, 821 40, 354 1, 607 0, 209 10, 275 12, 403 0, 412 3, 385 407	8, 199 2, 965 62 430 1, 208 1, 208 71 157	8, 226 2, 170 184 460 502 563 256 115 56	710, 228 686, 007 90, 236 155, 307 154, 024 154, 345 86, 483 38, 742 24, 131	714, 441 705, 829 83, 261 163, 751 174, 206 167, 711 74, 870 42, 027 8, 612	101, 976 08, 866 7, 213 16, 651 27, 831 16, 651 8, 304 2, 510	191, 144 189, 086 11, 632 30, 016 47, 168 53, 986 25, 488 14, 806 2, 048	008, 852 587, 231 89, 023 138, 816 122, 508 126, 514 60, 932 30, 408 21, 621	593, 297 516, 733 71, 629 127, 738 127, 038 113, 726 49, 382 27, 221 6, 564
GEOG. DIVISIONS NEW ENGLAND					}											
All farm operators Roporting ago Under 25 years 25 to 34 years 35 to 44 years 45 to 54 years 55 to 64 years 65 years and over	118, 856 1, 421 10, 001 24, 373 30, 459	153, 455 2, 593 17, 437 31, 801	108, 686 969 9, 683 21, 405 28, 147 27, 008 22, 413	137, 409 1, 783 13, 554 27, 270 35, 935 32, 055 26, 812	102, 153	131, 208 1, 667 12, 713 25, 750 34, 189	6, 804 6, 532 6, 532 639 1, 652 1, 852 1, 486 272	116 841 1, 520 1, 746	2, 673 70 432	4, 808 4, 869 232 923 1, 264 1, 170 726 355	373 1,780 2,197 1,631 984 527	11, 002 11, 377 678 2, 060 3, 267 2, 498 1, 377 207	1, 201 1, 515 1, 129	8, 809 8, 042 369 2, 136 2, 453 1, 058 1, 049 678	9, 547 2, 3%: 13A 585 682 502 305 176 162	2, 793 2, 735 200 824 814 844 840 210 110
White farm operators, total	118, 701 1, 420 10, 802 24, 342 30, 400 28, 528 23, 110	163, 100 2, 589 17, 411 31, 747 39, 520 34, 013 27, 910	908 8, 070 21, 381 28, 104 27, 031 22, 390	137, 195 1, 781 13, 535 27, 230 35, 868 32, 020 26, 761	25, 540 21, 540	1, 605 12, 696 25, 711 34, 127 30, 755 26, 050	51 039 1, 051 1, 850 1, 482 850	6, 101 116 839 1, 510 1, 741 1, 265 711	79 432 788 679 615	4, 052 232 921 1, 261 1, 163 721 364	7, 484 873 1, 784 2, 103 1, 626 082 526	576 2, 055 3, 250 2, 490 1, 272 705	5, 896 5, 103 23× 1, 200 1, 512 1, 126 077 850 223	2, 132 2, 445	081 500 305 176	2, 788 2, 728 200 823 811 530 227 119
Colored farm opera- tors, total Roporting age. Under 25 years. 25 to 34 years. 35 to 44 years. 46 to 54 years. 55 to 64 years. 65 years and over. Not reporting age.	158 158 1 1 1 1 1 1 1 1 1 1 1 1 1 1 1 1 1 1 1	200 4 20 54 83	135 1 7 24 43	214 2 10 40	23 41 33	204 2 17 30 02 84) 1 2 4				14		10			7 7 1 3 1 2
MIDDLE ATLANTIC	0,500		000 00		AV							, ,,,,,,,,,,,,,,,,,,,,,,,,,,,,,,,,,,,,,				
All farm operators. Reporting age. Under 25 years. 25 to 34 years. 35 to 44 years. 45 to 54 years. 55 to 64 years. 65 years and over. Not reporting age.	5, 471 87, 941 78, 993 89, 976 75, 986	417, 237 10, 509 62, 147 96, 169 106, 848 85, 200 56, 300	286, 351 2, 501 5 24, 127 61, 858 77, 687 68, 748	321, 102 4, 106 33, 731 68, 401 87, 411 75, 224 52, 169	2, 290 21, 941 56, 210 71, 730 64, 581 49, 461	30, 348 62, 418 81, 250 71, 136 50, 19	2, 180 5, 643 5, 952 4, 163	22, 110 522 3, 383 6, 087 6, 155 4, 088 1, 975	280 1,123 1,530 1,411 820 304	9, 50 530 2, 32 2, 71 2, 22 1, 28	7 49, 90; 0 2, 690 12, 691 15, 600 1 10, 87; 3 5, 500 5 2, 538	80, 508 5, 813 20, 000 25, 050 17, 214 8, 690 1, 8, 690	10, 880 781 4, 686 6, 252 4, 590 2, 401 1, 162	35, 06/ 1, 67/ 9, 310 10, 47/ 7, 490 4, 02/ 2, 08/	80, 022 1, 901 8, 003 9, 333 6, 282 3, 102 1, 370	51, 503 4, 141 10, 771 14, 578 0, 724 4, 678 1, 614
White farm opera- tors, total	356, 396, 396, 340, 621 5, 454 78, 742 89, 628 74, 807 54, 156	415, 721 10, 480 61, 970 95, 828 100, 397 84, 908 56, 138 7, 800	285, 602 2, 402 24, 005 3 61, 606 7 77, 446 8 68, 531 51, 273 12, 721	320, 130 4, 150 33, 652 68, 220 87, 127 74, 993 51, 991 5, 990	205, 44° 2, 28° 21, 89° 50, 06° 71, 50° 04, 38° 49, 31° 11, 94°	7 803, 714 7 298, 114 7 3, 63 8 30, 28 7 62, 256 8 80, 995 7 70, 925 9 50, 02 5, 600	20, 840 20, 056 207 3 2, 177 5, 033 5, 034 1, 140 1, 062 788	5 22, 024 5 522 5 3, 360 2 5, 970 6 128 4, 068 2 1, 907 5 390	280 1,110 1,523 1,401 824 7 861 0 513	0, 480 52; 50; 2, 300 2, 190 2, 190 1, 27; 40; 28	59, 15; 40, 616 5, 68; 115, 52 10, 78; 10, 78; 10, 78; 10, 78; 11, 52; 12, 53; 13, 45; 14, 53; 15, 52; 16, 45; 17, 45; 18, 45; 19,	87, 719 3 80, 105 5, 799 26, 000	10, 788 783 4, 67- 6, 224 4, 556 2, 37: 1, 15	34, 843 1, 66 1, 66 10, 41 7, 42 2 3, 09 1 2, 05	1, 566 7, 977 2, 9, 301 6, 231 3, 8, 086 7, 1, 370	61, 269 4, 185 16, 722 14, 505 9, 653 4, 647 1, 697

¹ 1930 figures are for "cash tenants" only, while 1920 figures are for "cash," "standing renters," and "unspecified." ¹ 1930 figures are for tenants other than those designated as "cash," while 1920 figures are for share, share-cash, and croppers only.

Table 7.—FARM OPERATORS, BY AGE, COLOR, AND TENURE, BY DIVISIONS AND STATES: 1930 AND 1920—Con. [Statistics for 1930 relate to April 1, and for 1920 to January 1. See Table 11 for croppers in the South. "White" includes Mexicans and Hindus. "Colored" includes Negroes, Indians, Chinese, Japanese, and all other nonwhite races]

					OWNE	Rs							TENA	NTS		
DIVISION OR STATE, AGE,	TOT	AL	All ov	ners	Full o	wners	Part o	wners	MANA	GERS	All ter	nants	Cas	da 1	Oth	er ?
	1930	1020	1930	1920	1930	1920	1930	1020	1930	1920	1930	1920	1930	1920	1930	1920
GEOG. DIVISIONS— Continued																
MIDDLE ATLANTIC-Con.												-				
Golored farm opora- tors, total	1, 207 1, 160 17 107 251 342 273 179	1, 536 1, 510 20 175 341 451 298 222 20	868 840 9 59 150 247 214 161	975 963 10 79 181 284 231 178	806 700 9 54 148 230 197 152	888 877 10 65 104 257 211 170	62 50 5 11 17 17 17 9	87 80 14 17 27 20 8	97 34 8 8 10 5 8	90 87 5 15 21 33 11 2	302 280 8 40 84 85 54 15	471 400 14 81 180 134 50 42 5	124 122 0 12 82 34 20 9	225 222 8 32 66 63 28 25 8	178 164 2 28 52 51 25 6 14	246 244 6 49 73 71 28 17
EAST NORTH CENTRAL									- 4					***		***
All farm operators Reporting age Under 25 years 25 to 34 years 45 to 44 years 46 to 54 years 55 to 64 years 65 years and over Not reporting age 55	966, 502 932, 867 10, 217 127, 207 230, 002 236, 201 100, 705 129, 445 33, 635	1, 084, 744 1, 069, 490 37, 753 209, 815 264, 839 258, 619 101, 537 106, 927 15, 254	693, 892 670, 625 5, 095 53, 425 145, 227 183, 398 104, 428 110, 052 23, 267	766, 780 750, 098 11, 344 90, 244 176, 264 206, 610 168, 037 98, 503 10, 688	570, 660 550, 945 4, 060 40, 648 110, 145 140, 157 140, 674 109, 261 19, 715	659, 947 650, 443 8, 886 76, 240 143, 608 177, 054 151, 463 93, 192 9, 504	123, 932 119, 080 1, 035 12, 777 35, 082 37, 241 23, 754 9, 791 3, 552	106, 839 105, 655 2, 458 20, 004 31, 050 20, 502 16, 574 5, 401 1, 184	8, 638 7, 951 483 1, 853 2, 299 1, 784 1, 072 400 682	1, 108 3, 846 3, 775 2, 561	263, 977 254, 201 13, 680 71, 020 82, 476 51, 109 25, 205 9, 033 0, 680	804, 407 300, 185 25, 211 100, 725 85, 800 49, 442 22, 172 7, 835 4, 222	62, 846 00, 025 2, 407 16, 575 20, 472 12, 407 6, 017 2, 657 2, 221	88, 587 87, 127 5, 120 20, 976 20, 430 15, 510 7, 122 2, 945 1, 460	201, 181 193, 660 11, 232 55, 354 62, 004 38, 612 10, 188 7, 276 7, 405	216, 820 213, 058 20, 085 70, 749 50, 361 33, 923 15, 050 4, 890 2, 762
White farm operators, total. Reporting age. Under 25 years. 25 to 34 years. 35 to 44 years. 45 to 54 years. 65 to 64 years. 65 years and over. Not reporting age.	19, 178 126, 959 220, 362 235, 380 180, 864 128, 747	1, 080, 267 1, 065, 094 37, 630 209, 259 263, 878 267, 492 190, 615 106, 220 15, 173	691, 646 668, 449 5, 088 53, 325 144, 871 182, 841 163, 832 118, 492 23, 197	763, 702 763, 070 11, 202 95, 954 174, 077 205, 851 167, 310 97, 986 10, 632	568, 876 549, 218 4, 055 40, 570 109, 877 145, 715 140, 190 108, 802 19, 658	657, 369 647, 912 8, 842 76, 016 143, 127 176, 442 150, 847 92, 638 0, 457	122,770 110,231 1,033 12,755 34,904 37,120 23,033 0,600 3,530	108, 838 105, 158 2, 450 10, 038 31, 550 20, 400 16, 403 5, 348 1, 175	8, 606 7, 924 483 1, 848 2, 201 1, 776 1, 008 459 681	13, 480 13, 137 1, 189 3, 832 3, 754 2, 549 1, 316 407 843	202, 768 253, 120 13, 607 71, 780 82, 200 50, 773 24, 004 9, 700 0, 642	903, 085 208, 887 25, 140 100, 473 85, 447 40, 002 21, 080 7, 737 4, 108	62, 566 60, 354 2, 401 16, 547 20, 394 12, 410 5, 071 2, 631 2, 212	88, 244 80, 789 5, 108 29, 925 26, 349 15, 419 7, 079 2, 909 1, 455	200, 202 102, 772 11, 200 55, 239 61, 806 88, 363 18, 093 7, 165 7, 430	214, 841 212, 008 20, 041 79, 548 59, 008 33, 673 14, 910 4, 828 2, 743
Colored farm operators, total Reporting age Under 25 years 25 to 34 years 35 to 44 years 45 to 54 years 55 to 64 years 65 years and over Not reporting age	3, 368 39 248 640 902 841 698	4, 477, 4, 396, 123, 550, 961, 1, 127, 922, 707, 81	2, 246 2, 170 7 100 356 557 590 70	3, 084 3, 028 52 200 587 705 727 607 58	1, 784 1, 727 5 78 268 442 475 459 67	2, 578 2, 531 44 224 481 612 616 554	402 449 22 22 88 116 121 101	506 497 8 66 106 153 111 53	28 27 5 8 0 4 1	71 70 0 14 21 12 12 2 1 12	32 143 270 330	1, 822 1, 208 02 252 353 350 183 08 24	280 271 0 28 78 78 40 26 0	843 838 18 51 90 100 43 36 5	929 894 26 115 198 249 195 111 35	979 960 44 201 203 250 140
WEST NORTH CENTRAL	1 110 NEE	1 000 051	001 115	W11 1KD	457, 770	543, 949	203, 345	167, 907	7, 471	10, 778	444, 169	375, 019	121,600	119, 999	322, 569	255, 020
All farm operators. Reporting ago Under 25 years 25 to 34 years 35 to 44 years 45 to 54 years 55 to 64 years 65 years and over Not reporting ago	1, 081, 747 42, 580 207, 724 283, 151 254, 280 183, 837 110, 166	1, 083, 072 52, 704 263, 565 284, 120 244, 728 161, 085 77, 374	661, 115 642, 886 6, 711 62, 014 149, 155 179, 973 148, 355 96, 678 18, 229	711, 156 702, 546 12, 898 108, 777 182, 802 190, 906 137, 539 69, 504 8, 610	444, 311 4, 338 34, 788 87, 077 118, 001 114, 090 84, 761 13, 459	530, 291 8, 640 70, 989 120, 310 147, 660 110, 232 63, 445	198, 576 2, 378 27, 231 61, 478 61, 312 34, 259	166, 255 4, 252	0, 051 622 2, 044 1, 933 1, 373 691 288	10, 570 1, 340 3, 430 2, 802 1, 880	431,910	370, 550 38, 550 151, 358 98, 402 51, 873 22, 744 7, 503 4, 403	118, 247 6, 818 38, 303 38, 501 20, 522 9, 809 4, 234 8, 353	118, 878 9, 241 47, 512 83, 439 17, 440 7, 838 2, 908 1, 621	313, 603 28, 420 105, 363 93, 502 52, 421 24, 922 8, 960 8, 900	252, 178 29, 316 103, 840 65, 023 34, 433 14, 000 4, 055 2, 842
White farm operators, total	1, 070, 882 41, 844 205, 837 280, 662 251, 741 181, 923 108, 875	202, 558 282, 537 243, 052 150, 763 76, 391	178, 778 147, 214 05, 710	12,700	453, 587 440, 252 4, 237 34, 272 86, 932 117, 727 113, 180 83, 904 13, 335	128, 502 146, 728 115, 317	107, 641 2, 367 27, 110 61, 273 61, 051 34, 034 11, 806	165, 460 4, 283 37, 680 53, 347 43, 065 21, 163 5, 992	i 683	10, 602 10, 480 1, 238 3, 411 2, 781 1, 802 704 303 203	34, 619 142, 416 130, 531 71, 599 84, 026 12, 882	973, 060 368, 636 38, 469 150, 900 07, 907 51, 397 22, 489 7, 414 4, 424	121, 061 117, 721 0, 781 38, 200 38, 362 20, 403 9, 788 4, 187 3, 340	119, 463 117, 853 9, 221 47, 409 33, 200 17, 307 7, 772 2, 854 1, 610	\$17, 177 808, 352 27, 888 104, 210 02, 100 51, 100 24, 238 8, 695 8, 825	263, 597 250, 783 29, 248 103, 551 64, 617 34, 090 14, 717 4, 500 2, 814
Colored farm operators, total Reporting age Under 25 years 25 to 34 years 35 to 44 years 45 to 54 years 55 to 64 years 65 years and over Not reporting age	780 1, 887 2, 480 2, 548 1, 014 1, 201	1,007 1,589 1,670 1,322 983	107 632 950 1,195 1,141 908	4, 876 4, 773 108 500 1, 013 1, 173 1, 059 830 103	4, 183 4, 059 96 511 745 934 916 857 124	80 402 817 932 915 763	11 121 205 261 225 111	816 705 10 128 106 241 144 67 21	7	84 81 20 21 21 27 8 4	5, 837 628 1, 250 1, 532 1, 344	1, 959 1, 020 87 398 556 476 255 140	81 47	586 525 20 103 140 133 06 54	5, 392 5, 311 591 1, 147 1, 893 1, 225 084 271 81	1, 423 1, 895 67 295 406 843 189 95 28
SOUTH ATLANTIC All farm operators Reporting ago Under 25 years 25 to 34 years 35 to 44 years 45 to 54 years 55 to 64 years 65 years and over Not reporting ago	1, 021, 423 72, 829 172, 104 235, 074 249, 776 178, 843 113, 297	227, 043 282, 403 266, 073 172, 574 112, 069	522, 809 8, 718 52, 576 112, 233 143, 462	15, 550 83, 848 144, 775 154, 570	467, 100 451, 825 7, 306 43, 398 02, 766 121, 470 105, 311 81, 674 15, 275	539, 980 12, 995 72, 350 127, 414 138, 760 109, 550 78, 905	1, 412 9, 178 19, 407 21, 992 13, 338 5, 507	2, 564 11, 498 17, 361 15, 819 8, 496 4, 097	8, 097 344 1, 541 2, 318 2, 020 1, 290 584	9, 523 629 2, 214 2, 703 2, 289 1, 112 570	490, 517 03, 767 117, 087 120, 523 104, 204 58, 404 25, 542	100,205	16, 154 20, 171 17,080	11, 838 35, 281 38, 361 35, 117 17, 961 10, 136	430, 776 414, 023 57, 571 101, 833 100, 352 86, 305 47, 678 20, 284 16, 762	96, 564 74, 088 35, 449 18, 355

^{1 1930} figures are for "cash tenants" only, while 1920 figures are for "cash," "standing reuters," and "unspecified."
1930 figures are for tenants other than those designated as "cash," while 1920 figures are for share, share-cash, and croppers only.

Table 7. —FARM OPERATORS, BY AGE, COLOR, AND TENURE, BY DIVISIONS AND STATES: 1930 AND 1920—Con.

[Statistics for 1930 relate to April 1, and for 1920 to January 1. See Table 11 for croppers in the South. "White" includes Mexicans and Hindus. "Colored" includes Negroes, Indians, Chinese, Japanese, and all other nonwhite races]

		,			OWNE	rs							TENA	NTS	Water Care and Tax of the Care and Care	
DIVISION OR STATE, AGE,	тот	AL	All ow	ners	Full o	wners	Part o	wners	MANA	GERS	All to	nants	Cas	_{]]1} 1	Oth	er :
•	1930	1920	1930	1920	1930	1920	1930	1920	1930	1920	1980	1920	1930	1920	1930	1920
GEOG, DIVISIONS— Continued																
SOUTH ATLANTIC—Con.																
White farm operators,	760, 089 733, 988	775, 144	459, 427	504, 426	406, 386 302, 583	463, 541 457, 819	58, 041 51 074	40, 88 5 40, 41 9	8, 485 7, 650	8, 842 8, 586	992, 177 282, 081	261, 876 258, 537	49, 479 47, 934	68, 430 67, 520	242, 705 234 147	193, 446 191, 017
white larm operators, total Reporting age Under 25 years 25 to 34 years 35 to 44 years 45 to 54 years 55 to 64 years 65 years and over Not reporting age	47, 513 124, 032 170, 226 176, 507 129, 363 86, 347 26, 101	765, 861 48, 129 152, 351 192, 807 171, 413 121, 074 80, 087 9, 783	444, 257 7, 487 46, 608 97, 108 120, 053 99, 474 73, 527 15, 170	408, 238 13, 004 72, 634 121, 919 125, 166 97, 506 68, 009 6, 188	6, 840 39, 037 82, 122 104, 738 90, 470 09, 876 13, 803	11, 102 63, 892 109, 769 115, 147 92, 277 65, 632 5, 722	51, 674 1, 147 7, 571 14, 980 15, 315 9, 004 8, 651 1, 367	1, 902 8, 742 12, 150 10, 019 6, 229 2, 377 406	1, 472 2, 211 1, 879 1, 211 553 835	2, 025 2, 458 2, 034 2, 034 997 531 256	282, 081 89, 702 75, 952 70, 907 54, 575 28, 678 12, 267 10, 098	34, 584 77, 692 07, 930 44, 213 22, 571 11, 547 3, 339	3, 825 11, 597 13, 349 10, 581 5, 894 2, 688 1, 538	6, 442 19, 352 18, 681 12, 613 6, 715 3, 717	234, 147 35, 877 64, 355 67, 558 43, 094 22, 784 0, 579 8, 558	28, 142 58, 340 49, 249 31, 600 15, 856 7, 830 2, 429
Colored farm operators, total Reporting age. Under 25 years 25 to 34 years 35 to 44 years 45 to 54 years 55 to 64 years 65 years and over	000 070	383, 832 378, 397 34, 867 75, 292 90, 096 94, 060 51, 500 31, 982 5, 435	80, 503 78, 552 1, 231 5, 968 15, 125 23, 409 19, 175	102, 663 101, 577 2, 555 11, 214 22, 856 29, 413 20, 546	60, 714 59, 242 966 4, 361 10, 044 10, 732 14, 841	83, 022 82, 161 1, 893 8, 458 17, 645 23, 613 17, 279	19, 789 19, 310 205 1, 607 4, 481 6, 077 4, 334	19, 641 19, 416 662 2, 756 5, 211 5, 800 3, 207 1, 720	479 447 20 69 107 141 70 81	957 937 88 189 245 255 115	217, 397 208, 436 24, 065 42, 035 49, 016 49, 719 20, 726 13, 275 8, 961	280, 212 275, 883 32, 224 63, 889 60, 995 64, 902 30, 839	29, 327 28, 560 2, 371 4, 557 6, 822 7, 408 4, 832	82, 169 81, 174 5, 396 15, 929 10, 680 22, 504 11, 246	188, 070 179, 876 21, 094 37, 478 42, 794 42, 311 24, 894 10, 705	198, 043 104, 700 26, 828 47, 900 47, 315 42, 488 19, 593
Not reporting age EAST SOUTH CENTRAL	28, 950 10, 944	5, 435	13, 644 1, 951	14, 993 1, 086	11, 608 1, 472	13, 273 861	1, 946 479	1, 720 225	32	45 20	8, 961	16, 944 4, 320	2, 570 767	6, 419 995	8, 104	10, 525 3, 334
	1, 062, 214 1, 031, 002	1, 051, 600 1, 040, 712	465, 348 452, 788	525, 808 520, 373	397, 594 386, 524	468, 054 463, 238	67, 754 66, 264	57, 754 57, 135 8, 483	2, 888 2, 679	3, 508 3, 419	593, 978 575, 535	522, 286 516, 920	98, 914 94, 529	187, 766 136, 424	497, 064 481, 006	384, 520 380, 496
Reporting age. Under 25 years. 25 to 34 years. 35 to 44 years. 45 to 54 years. 55 to 64 years. 65 years and over. Not reporting age.	105, 324 202, 420 227, 169 235, 713 159, 690 100, 677 31, 212	92, 899 224, 193 250, 689 234, 293 143, 308 95, 330 10, 888	10,010 51,064 98,575 121,094 98,305 72,840 12,500	17, 386 82, 247 125, 058 131, 068 05, 633 68, 981 5, 435	8, 116 42, 003 80, 010	13, 903 69, 400 109, 117 116, 703 88, 438 65, 677 4, 816	1,894 9,961 18,505 19,042 11,539 4,663 1,490	3, 483 12, 847 15, 941 14, 365 7, 195 8, 304 610	121 505 818 663 431 141 209	3,410 333 883 011 755 340 188 87	05, 193 149, 960 127, 776 113, 956 60, 984 27, 696 18, 443	75, 180 141, 063 124, 720 102, 470 47, 326 26, 161 5, 306	7,897 19,368 22,155 24,277	11,531 31,476 33,800 33,860 16,200 0,530 1,342	87, 200 130, 502 105, 621 80, 670 47, 072 20, 746 16, 058	63,640 109,587 90,920 68,601 31,117 16,622 4,024
White farm operators,		744, 368 736, 683	414, 760	470, 268	358, 174	422, 252 418, 001	56, 586	48, 016 47, 511	2, 747	3, 099	893, 748 313, 220	271, 001	48, 543	57, 024	280, 205	213,077
Notal Reporting age Under 25 years 25 to 34 years 36 to 44 years 46 to 54 years 55 to 64 years 66 years and over Not reporting age	65,091 137,941 163,241 162,421 114,338 76,047 22,176	62, 621 162, 500 179, 651 157, 457 104, 607 60, 841 7, 685	403, 311 9, 091 48, 083 90, 319 106, 170 85, 894 63, 754 11, 449	465, 512 16, 076 76, 058 114, 538 114, 318 84, 119 59, 803 4, 756	347, 957 7, 401 39, 023 73, 933 90, 396 76, 905 60, 299 10, 217	13,000 65,100 100,755 103,008 78,542 57,431 4,251	55, 354 1, 690 9, 000 16, 386 15, 774 8, 989 3, 455 1, 232	3,067 11,402	2, 548 120 486 770 622 412 138 199	8, 026 200 705 818 053 302 162 73	55, 880 89, 372 72, 152 55, 629 28, 032 12, 165 10, 528	268, 145 46, 249 85, 053 64, 295 42, 486 20, 186 9, 876 2, 856	42, 324 4, 078 10, 403 11, 236 9, 274 4, 964 2, 309 1, 219	50, 381 0, 772 10, 744 14, 820 10, 120 5, 000 2, 853	270, 896 51, 802 78, 969 60, 916 46, 355 23, 968 9, 780 0, 309	211,764 39,477 68,309 49,475 32,360 15,120 7,023 2,213
Colored farm operators, total	320, 969 311, 923 40, 233 64, 488 63, 928 73, 292 46, 362 24, 630	71, 038 76, 836 38, 701 25, 489	50, 588 49, 477 919 3, 881 8, 256 14, 924 12, 411 9, 086 1, 111	55, 540 54, 861 1, 310 5, 589 10, 520 16, 750 11, 514 9, 178 679	39, 420 · 38, 567 715 2, 080 6, 077 11, 056 9, 861 7, 878 853	45, 802 45, 287 894 4, 284 8, 302 13, 605 9, 800 8, 246	11, 168 10, 910 204 901 2, 179 3, 808 2, 550 1, 208 258	9, 788 9, 624 416 1, 855 2, 158 3, 145 1, 618 982 114	141 131 19 48 41 19 8	407 393 37 88 93 102 47 26 14	270, 230 262, 315 80, 313 60, 588 55, 024 58, 327 82, 922 16, 641 7, 915	251, 285 248, 775 28, 931 50, 010 00, 425 50, 984 27, 140 10, 285 2, 510	58, 371 52, 205 3, 819 8, 905 10, 919 15, 003 8, 018 4, 581 1, 166	80, 742 80, 043 4, 750 14, 732 18, 980 23, 743 11, 143 6, 680	216, 859 210, 110 35, 404 51, 623 44, 705 43, 324 24, 004 10, 060 0, 749	170, 543 168, 732 24, 172 41, 278 41, 445 36, 241 15, 907 9, 509 1, 811
WEST SOUTH CENTRAL								-			,,,,,	_, -,,	-,		5,120	,,,,,,
All farm operators. Reporting age. Under 25 years. 25 to 34 years. 35 to 44 years. 45 to 54 years. 55 to 64 years. 65 years and over. Not reporting age.	1, 108, 184 1, 068, 217 112, 564 225, 045 262, 328 237, 530 164, 720 85, 124 34, 917	996, 088 985, 669 88, 537 231, 342 250, 340 219, 041 126, 221 70, 188 10, 419	410, 397 897, 379 8, 374 45, 217 90, 061 108, 007 87, 634 58, 086 13, 018	464, 528 459, 213 15, 609 75, 484 116, 140 119, 022 82, 465 50, 493 5, 115	\$25, 989 \$15, 410 6, 515 32, 976 66, 066 83, 376 73, 502 52, 975 10, 579	47, 142	24,631 14,132 5,111	78, 188 72, 484 4, 109 16, 524 21, 352 18, 417 8, 731 3, 351	5, 506 5, 121 880 1, 301 1, 448 1, 143 609 240 385	5, 013 4, 878 468 1, 452 1, 818 056 477 217 135	687, 281 065, 717 103, 810 170, 427 160, 810 128, 380 60, 483 20, 798 21, 514	526, 747 521, 578 72, 465 154, 406 132, 887 09, 063 43, 279 19, 478 5, 169	62, 319 60, 330 4, 587 13, 451 16, 440 13, 970 8, 031 3, 851 1, 980	67, 769 66, 001 5, 749 17, 328 18, 015 14, 812 7, 200 3, 797 868	624, 912 605, 378 09, 223 166, 976 144, 870 114, 410 58, 452 22, 947 19, 584	458, 978 454, 677 06, 716 137, 078 114, 872 84, 251 36, 079 15, 681 4, 301
White farm operators, total. Reporting age. Under 25 years. 25 to 34 years. 35 to 44 years. 45 to 54 years. 55 to 64 years. 65 years and over. Not reporting age.	840, 785 814, 089 79, 333 170, 134 195, 682 180, 096 120, 932 67, 912	764, 238 755, 973 64, 570 181, 832 195, 091	359, 469 347, 804 7, 131 40, 151 80, 331 93, 800 76, 184 50, 207 11, 665	404, 942 400, 449 13, 463 67, 763 103, 414 101, 411 71, 787 42, 661 4, 493	285, 627 276, 113 5, 511 29, 150 58, 906 72, 578 64, 091 45, 877 9, 514	\$41, 411 837, 527 9, 912 53, 046 84, 509 85, 981 64, 224 39, 905 3, 884	21,425 21,222 12,003	63, 531 62, 922 3, 551 14, 717 18, 905 15, 480 7, 513 2, 756 609	5, 297 4, 921 366 1, 264 1, 393 1, 078 588 232 376	4, 607 4, 480 429 1, 357 1, 208 869 427 190	476, 019 461, 864 71, 836 128, 719 113, 958 85, 218 44, 160 17, 473 14, 665	854, 689 351, 044 50, 678	47, 097 45, 510 8, 752 10, 969 12, 617 9, 688 5, 608 2, 822	45, 756 45, 096 4, 422 13, 187 12, 240 8, 452 4, 514 2, 272 660	428, 922 415, 848 68, 084 117, 750 101, 841 75, 530 38, 492	308, 933 305, 948 46, 256 99, 525 78, 220
Colored farm opera- tors, total Reporting age. Under 25 years 25 to 34 years 35 to 44 years 45 to 54 years 55 to 64 years 65 years and over Not reporting age. 1 1930 figures are for to 1930 figures are for the store to 1930 figures are for the 1930 figures are for the store to	262, 349 254, 128 33, 231 55, 811 56, 646 57, 434 33, 794 17, 212 8, 221	281, 850 229, 696 28, 967 49, 510 55, 249 57, 964 26, 762 16, 244 2, 154	50, 928 49, 575 1, 243 5, 066 9, 730 14, 207 11, 450 7, 879 1, 353	59, 386 58, 764 2, 146 7, 721 12, 726 17, 611 10, 728 7, 832 622	40, \$62 89, 297 1, 004 3, 826 7, 160 10, 798 9, 411 7, 098 1, 065	49, 734 49, 202 1, 588 5, 914 10, 279 14, 674 9, 510 7, 237	10, 566 10, 278 239 1, 240 2, 570 3, 409 2, 039 781 288	9, 652 9, 562 558 1, 807 2, 447 2, 937 1, 218 595	209 200 14 37 55 65 21 8	406 398 34 95 105 87 50 27	911, 212 204, 353 31, 074 50, 708 46, 861 43, 162 22, 323 0, 325 6, 850	172, 058 170, 534 21, 787 41, 694 42, 418 40, 206 15, 984 8, 385	15, 222 14, 823 835 2, 482 3, 832 4, 282 2, 363 1, 029	29, 013 21, 805 1, 327 4, 141 5, 760 6, 360 2, 686 1, 525	195, 990 189, 530 81, 139 48, 226 43, 020 38, 880 19, 960 8, 296	150, 045 148, 720 20, 460 87, 553 86, 652 33, 906 18, 298 6, 860

^{1 1930} figures are for "cash tenants" only, while 1920 figures are for "cash," "standing renters," and "unspecified."
2 1930 figures are for tenants other than those designated as "cash," while 1920 figures are for share, share-cash, and croppers only.

Table 7.—FARM OPERATORS, BY AGE, COLOR, AND TENURE, BY DIVISIONS AND STATES: 1930 AND 1920—Con. [Statistics for 1930 relate to April 1, and for 1920 to January 1. See Table 11 for croppers in the South. "White" includes Mexicans and Hindus. "Colored" includes Negroes, Indians, Chinese, Japanese, and all other nonwhite races]

			110)	31003, 1110	ians, Ohir	1030, 141/11	nese, an	u an oun	or more	11160146	caj					
	тот				оwир	RS			371371	onna			TENA	NTS		
DIVISION OR STATE, AGE, AND COLOR	701	AL .	All ow	ners .	Full o	wners	Part o	wners	MANA	GERS	All ter	nants	Cas	ih i	Oth	or :
	1980	1920	1930	1920	1930	1920	1930	1920	1930	1920	1930	1920	1930	1920	1930	1920
GEOG, DIVISIONS— Continued MOUNTAIN																
All farm operators Reporting ago Under 25 years 25 to 34 years 35 to 44 years 45 to 54 years 55 to 64 years 65 years and over Not reporting ago	241, 314 220, 714 8, 409 37, 658 62, 225 58, 397 39, 769 23, 256 11, 600	244, 109 240, 015 9, 446 57, 741 60, 936 54, 556 35, 930 15, 406 4, 094	178, 898 170, 114 3, 252 21, 396 44, 882 46, 258 83, 571 20, 755 8, 784	202, 515 190, 188 5, 775 44, 310 55, 223 47, 222 82, 455 14, 203 3, 327	130, 287 123, 003 2, 484 14, 680 29, 621 32, 302 26, 112 17, 705 7, 224	165, 094 162, 239 4, 620 34, 164 43, 525 38, 867 28, 131 12, 932 2, 855	48, 611 47, 051 768 6, 707 15, 261 13, 866 7, 459 2, 990 1, 560	37, 421 36, 949 1, 155 10, 140 11, 698 8, 355 4, 324 1, 271 472	3, 590 8, 216 221 765 918 709 425 178 874	4, 116 3, 908 381 1, 208 1, 115 707 359 138 148	58, 826 56, 384 4, 936 15, 407 16, 425 11, 430 5, 773 2, 323 2, 442	37, 478 36, 859 3, 290 12, 163 10, 598 6, 627 3, 116 1, 065 610	15, 712 15, 054 801 8, 578 4, 593 8, 454 1, 814 814 058	12, 724 12, 450 814 3, 670 3, 748 2, 498 1, 233 481 274	43, 114 41, 830 4, 135 11, 919 11, 832 7, 976 8, 959 1, 509 1, 784	24, 754 24, 400 2, 476 8, 487 6, 850 4, 129 1, 883 594 346
White farm operators, total	280, 891 220, 591 8, 086 36, 100 59, 976 55, 952 38, 169 22, 303 9, 800	288, 662 234, 715 0, 231 50, 745 05, 358 53, 256 35, 204 14, 021 8, 047	169, 864 102, 301 2, 970 20, 040 42, 983 44, 301 32, 146 10, 861 7, 053	198, 168 104, 046 5, 677 43, 520 54, 062 46, 153 31, 847 13, 777 3, 208	121, 290 115, 788 2, 218 13, 431 27, 880 30, 571 24, 765 16, 923 5, 508	160, 854 158, 115 4, 423 33, 411 42, 411 37, 820 27, 533 12, 508 2, 730	48, 058 40, 513 752 6, 000 15, 103 13, 780 7, 381 2, 038 1, 545	\$7, 290 36, 830 1, 154 10, 118 11, 051 8, 324 4, 314 1, 200 469	8, 502 3, 132 221 751 893 682 410 175 370	4, 089 3, 043 377 1, 262 1, 108 701 357 138 146	57, 535 55, 158 4, 895 15, 309 10, 100 10, 909 5, 613 2, 272 2, 377	36, 420 35, 827 3, 277 11, 954 10, 188 6, 402 3, 000 1, 006 593	15, 183 14, 550 700 3, 510 4, 467 3, 244 1, 740 700 633	12, 119 11, 805 805 8, 546 3, 473 2, 382 1, 102 467 254	42, 852 40, 603 4, 105 11, 799 11, 633 7, 725 3, 873 1, 473 1, 744	24, 301 23, 902 2, 472 8, 408 6, 715 4, 020 1, 808 539 339
Colored farm operators, total. Reporting ago. Under 25 years. 25 to 34 years. 35 to 44 years. 45 to 54 years. 55 to 64 years. 65 years and over. Not reporting ago.	10, 923 0, 123 323 1, 558 2, 249 2, 445 1, 000 948 1, 800	5, 447 5, 300 215 900 1, 578 1, 300 726 485 147	9, 544 7, 813 282 1, 350 1, 890 1, 057 1, 425 894 1, 731	4, 302 4, 243 108 781 1, 101 1, 069 008 420 119	8, 901 7, 275 200 1, 258 1, 741 1, 821 1, 347 842 1, 716	4, 240 4, 124 197: 753 1, 114 1, 038 598 424 110	553 538 10 98 158 136 78 52	122 119 1 28 47 31 10 2	88 84 14 25 27 15 3	27 25 4 6 7 6 2	1, 291 1, 226 41 188 325 461 160 51 65	1, 058 1, 032 13 209 410 225 116 50 20	520 504 11 63 126 210 74 15	805 586 0 130 275 116 41 14 20	762 722 30 120 190 251 86 86 40	453 447 79 135 109 75 45
PACIFIC All farm operators Reporting age Under 25 years 25 to 34 years 35 to 44 years 45 to 54 years 55 to 64 years 65 years and over Not reporting age	261, 733 247, 907 3, 864 27, 143 50, 110 67, 534 53, 317 36, 939 13, 826	234, 164 230, 155 0, 153 39, 130 60, 210 58, 733 43, 853 22, 061 4, 009	205, 615 195, 482 1, 020 15, 387 42, 620 54, 603 47, 106 34, 131 10, 133	180, 144 177, 290 2, 880; 23, 247 43, 181 48, 626 39, 119 20, 237 2, 854	176, 751 107, 054 1, 307 12, 276 34, 502 46, 213 41, 608 31, 598 0, 007	154, 014 151, 520 2, 220 18, 108 35, 547 41, 710 35, 047 18, 888 2, 485	28, 804 27, 828 259 3, 111 8, 037 8, 390 5, 498 2, 633 1, 030	26, 180 25, 761 000 5, 139 7, 034 6, 007 4, 072 1, 849	9, 848 8, 732 252 1, 619 2, 560 2, 550 1, 182 557 1, 110	7, 093 0, 835 378 1, 043 2, 102 1, 513 791 348 198	40, 270 43, 693 1, 986 10, 137 13, 915 10, 375 5, 029 2, 251 2, 577	48, 987 46, 030 2, 895 14, 240 14, 873 8, 504 3, 043 1, 470	24, 807 23, 421 017 5, 251 7, 550 5, 751 2, 740 1, 200 1, 386	26, 028 25, 460 1, 140 7, 057 8, 791 5, 085 2, 418 069 508	21, 468 20, 272 1, 009 4, 880 6, 805 4, 624 2, 238 1, 045 1, 191	20, 959 20, 570 1, 755 7, 192 0, 982 3, 509 1, 525 507 389
White farm operators, total	254, 220 240, 789 3, 547 26, 185 57, 418 64, 926 52, 254 30, 459 13, 440	225, 889 222, 024 5, 049 37, 000 50, 047 50, 895 43, 218 21, 715 3, 815	202, 846 192, 830 1, 500 16, 146 42, 098 53, 805 46, 506 83, 716 10, 016	178, 026 175, 208 2, 822 22, 956 42, 588 48, 097 38, 783 19, 002 2, 818	174, 281 105, 291 1, 207 12, 072 34, 130 45, 498 41, 109 31, 215 8, 990	84, 734 18, 023	28, 565 27, 539 233 3, 073 7, 068 8, 307 5, 457 2, 501 1, 026	5, 080 7, 542 6, 848	7, 752 6, 731 236 1, 340 2, 007 1, 052 949 541 1, 021	6, 867 6, 673 373 1, 611 2, 086 1, 470 784 840	48, 031 41, 228 1, 811 0, 604 13, 313 0, 400 4, 730 2, 202 2, 403	40, 046 40, 143 2, 754 13, 033 11, 073 7, 310 3, 051 1, 413 803	22, 835 21, 570 789 4, 910 7, 985 5, 900 2, 540 1, 180 1, 259	21, 546 21, 083 1, 047 0, 163 6, 037 4, 126 2, 180 924 462	20, 796 10, 652 1, 022 4, 778 0, 228 4, 403 2, 109 1, 022 1, 144	19, 401 10, 000 1, 707 6, 870 5, 336 3, 193 1, 405 489 341
Colored farm operators, total	317 958 1,092 2,608 1,063 480	204 1,539 3,509 1,838 635 840	531 798 540 415	2, 118 2, 082 58 201 593 520 830 275	2, 470 2, 863 100 204 402 715 409 883 107	1,887 55 238 501 405 313 265	289 26 38 60 83 41 82	8 53 92 04 23 10	550 904 233	102 5 32 76 34 7	175 443 602 906 290	5, 887 141 1, 210 2, 900 1, 275 292 63	1,845 128 335 405 685 200 20	4, 377 93 894 2, 154 959 282	667 620 47 108 137 221 84 23 47	1, 558 1, 510 48 322 740 316 60 18 48
NEW ENGLAND																
MAINE All farm operators Reporting age Under 26 years 25 to 34 years 35 to 44 years 45 to 64 years 55 to 64 years 65 years and over Not reporting age	489 3, 730 7, 166 9, 023 8, 893 7, 034	47, 484 867 5, 529 9 617 11, 858 10, 706 8, 907	0 591 8, 593 8, 604	45, 497 44, 730 600 4, 820 8, 915 11, 277 10, 353 8, 666	8, 240 8, 288 8, 348	43, 545 673 4, 651 8, 590 3 10, 967 3 10, 133 0 8, 522	1, 227 13 160 345 308 256 2 151	26 178 316 316 317 317 317 317 317 317 317 317 317 317	128 128 108 108 26	3 128 3 187 3 198 3 198 3 198 3 148	1, 607 97 405 452 822 207	121 572 515 388 210	1, 270 71 850 850 250 162	1, 682 91 492 427 841 186	28 115 102 70 45 30	303 204 30 80 88 47 24 25
White farm operators, total Roporting ago Under 26 years 25 to 84 years 35 to 44 years 45 to 54 years 55 to 64 years 55 to 64 years 65 years and over Not reporting age	38, 989 36, 919 480 7, 163 9, 910 8, 888 7, 630	48, 214 47, 471 867 5, 529 0, 615 11, 850 10, 702 8, 902	36, 732 34, 811 370 3, 179 0, 588 8, 580 8, 590 7, 477 1, 921	44, 726 699 4, 829 8, 913 11, 275 10, 349 8, 661 698	83, 585 800 8, 010 6, 240 8, 28 8, 34 7, 320	5 48, 532 673 7 4, 651 8, 593 1 10, 994 1 10, 126 8, 517 8, 517	1, 220 1, 220 1, 160 7, 842 80 25 7, 15	1, 104 3 26 178 2 316 5 316 5 220 1 144	441 3 13 8 86 123 10 100 8 82 1 21 10 65	1 766 3 4' 3 126 8 18 8 19 2 14 9 7	1, 667 7 97 8 468 7 452 8 32 8 207 1 12	7 121 5 572 2 516 2 388 7 210	1, 270 2 35 3 35 3 25 3 10	0 492 0 427 2 341 2 186	888 26 115 102 70 1 45	80 80 88 47 24 25

^{1 1930} figures are for "cash tenants" only, while 1920 figures are for "cash," "standing renters," and "unspecified."
1 1930 figures are for tenants other than those designated as "cash," while 1920 figures are for share, share-cash, and croppers only,

TABLE 7.—FARM OPERATORS, BY AGE, COLOR, AND TENURE, BY DIVISIONS AND STATES: 1930 AND 1920—Con. [Statistics for 1930 relate to April 1, and for 1920 to January 1. See Table 11 for croppers in the South. "White" includes Mexicans and Hindus. "Colored" includes Negroes, Indians, Chinese, Japanese, and all other nonwhite races]

				egroes, Ind									معمرون تحصول والدوار والمراد	nagaring page spine managaring	ern eurodonational hanning open eine Openheimen in der eine eine eine	· - Michiganor was assembly as
	тот	141			OWNI	ers							TEN.	ANTS	Control of the Contro	en - i ser i ado e uniqui
DIVISION OR STATE, AGE, AND COLOR	101		All o	wners	Fullo	wners	Part o	wners	MANA	GERS	All te	nants	Ca	sh t	oa	er 1
1	1930	1920	1930	1920	1930	1920	1930	1920	1930	1920	1980	1920	1080	1920	1930	1920
NEW ENGLAND—Contd.												1 - 600 filesing wall a requisiting	Name and Address of the	126,1, - 19 1-	err Schiller - Franzo dyla	Assemble of the N
MAINE—Continued																
Colored farm opera- tors, total Reporting age	17 16	18 13	16 16	13 13	15	18	1			****	1		1	39200053		
Under 25 years					15	13]: 					*********	********	**************************************	***********	**************************************
35 to 44 years 45 to 54 years 55 to 64 years	8 4 5	2 2 4	4 5	2 2	3 4	2 2						********			(4) 数 2) の 2 2 2 2 2 2 2 2 2 2 2 2 2 2 2 2 2	**************************************
65 years and over Not reporting age	4 1		ă	Ĝ	4	5		******			••••••••••••••••••••••••••••••••••••••	********		# \$ \$ \$ # # # # # # # # # # # # # # # #	*************	***************
NEW HAMPSHIRE						ŀ						*****	•	*·********	********	* * * * * * * * * *
All farm operators Reporting age Under 25 years	14, 906 14, 006	20, 523 20, 006	13, 755 12, 920 124	18, 804 18, 147	12, 966 12, 162	17, 838 17, 401	789 758	768 746	355 325	548 528	798 761	1, 379 1, 331	620 597	1, 248 1, 211	176 184	125
25 to 84 years 35 to 44 years	175 1, 118 2, 540	201 1, 954 8, 811	124 012 2, 238	191 1, 526 3, 311	116 846 2, 065	181 1, 436 8, 182	0 66 178	10 90	325 11 54	528 36 110	40 152	318	27 116	13 201	13 36	120 11 22
45 to 54 years 55 to 64 years	8, 481 3, 528	4, 961 4, 733	3, 228 3, 353	4, 510 4, 498	8, 027 3, 163	4, 312 4, 318	201 190	179 198 180	90 80 67	127 132 79	212 173 108	373 319 156	178 139 89	341 290 143	34 34 10	11 27 32 29 13
05 years and over Not reporting age	3, 164 900	4, 256 517	8, 005 835	4, 111 457	2, 940 804	4, 022 435	119 31	89 22	2 3	44 18	70 35	101 42	48	133 87	28 12	N.
White farm operators, total	14, 808 13, 908	20, 509 19, 992	13, 749	18, 592	19, 960	17, 824	780	768	355	545	704	1, 879	618	1, 947	176	195
Reporting age Under 25 years 25 to 84 years	175 1. 118	290 1, 952 3, 807	12, 914 124 912	18, 135 190 1, 520	12, 156 115 846	17, 380 180	758 9 60	746 10 90	825 11 54	527 36 109	759 40 152	1, 830	595 27	1, 210 63	164 13 36	120
45 to 54 years	2, 588 3, 478 3, 525	3, 807 4, 058 4, 732	2, 236 3, 225	3, 307 4, 507	2, 063 3, 024	1, 436 3, 128 4, 300	173 201 190	179 108	90 80	127 132	919	317 378 319	116 178 139	200 841 200	36 34	27 32
55 to 64 years 65 years and over Not reporting age	8, 104 900	4, 732 4, 253 517	3, 852 3, 065 835	4, 407 4, 108 457	8, 162 2, 946 804	4, 317 4, 010 435	190 119 31	180 89 22	67 23 30	79 44	173 100 70 35	156 101	87 48	148 93	10 28	29 13 8
Colored farm opera- tors, total	8	14		[]		ļ	1	عم	30	18	30	42	23	37	12	ត
Reporting age Under 25 years	8	14	6 6	12 12	6		*******			1	2	1 1	2	1 1	**********	*********
25 to 84 years 85 to 44 years 45 to 54 years	2	2 4	2	4	2	4		*******		ī		ī	****	1	2 10 日日改造出版 1. 2 10 日日改造出版 10	левероние Реживнизи
55 to 64 years		1	i	3 1 8	1	3					2	*****		*******	名。据赞及杂歌题》 不改 安佛教会雕造为 罪论格尔智范特殊(*********
Not reporting age VERMONT	**********							*******			*******		# # # # # # # # # #	*******	an manageres	*****
All farm operators	24, 898	29, 075 28, 501	88, 009	25, 121	20, 662	23, 926	1, 347	1, 195	480	588	9 400	* **				4.45
Reporting age Under 25 years 26 to 34 years	24, 114 362 2, 703	3, 986	21, 358 212 2, 102	24, 674 427 2, 880	20,040 209 1,038	23, 494	1, 347 1, 312	1, 180 21	448	556	2, 409 2, 308 133	3, 386 3, 331 225	691	I, 780 1, 712 00	1, 938) 1, 170) 64)	1, 647 1, 619 126
45 to 54 years	362 2,703 5,215 6,082	0, 375 7, 200	4, 398 5, 494	2, 880 5, 22 9 6, 503	4,065 5,122	2,686 4,934 6,167	164 338 372	194 295 836	90 141 99	150	601 676 489	984 996 678	300 318	480) 479	301 388	484 617
55 to 64 years 65 years and over Not reporting age	5, 453 4, 209 784	5, 707 4, 498 514	5, 109 4, 043 651	5, 821 4, 814 447	4,812 3,900 616	5, 114 4, 187 432	207 143 35	207 127 15	70 81 82	142 150 118 70 82 12	274 135	310 152	300 318 227 138 77 42	302 182 110	262 136 58	316 134 42
White farm operators,	24, 876	20, 047	21, 992							13	101	55	42	27	60)	28
Under 25 years	24, 092 362	28, 533 696	21, 341 212	25, 100 24, 653 427	20, 649 20, 033 209	23, 900 23, 474 406	1, 348	1, 194 1, 170 21	479 447 17	565 558	2, 405 2, 304	3, 389 3, 327	1, 169 1, 127	1, 738 1, 700	1, 286 1, 177	1, 648 1, 618
25 to 34 years 35 to 44 years 45 to 54 years	2, 791 5, 212 6, 073	3, 982 6, 369 7, 291	2, 100 4, 397 5, 486	2, 877 5, 225	1, 936 4, 064	2 , 683 4 , 930	164 333	194 295	90 141	142 150 116	133 601 674	3, 327 225 908 904	89 300 317	99) 480) 477	301 357	126 483 517
65 years and over	5, 451 4, 208	5, 702 4, 493 514	5, 107 4, 039	6, 498 5, 817 4, 800	5, 110 4, 811 3, 807	6, 163 5, 110 4, 182	370 200 142	335 207 127	99 70 30	116 69 82	488 274	67 7 816	227 138	301 182	261 180	316 134
Colored farm opera-	784	514	651	447	616	432	86	18	32	12	101	15 <u>9</u> 55	70 42	110 27	58 59	42 28
Reporting age	22 22	28 28	17 17	21 21	18 13	20 20	4	1	1	3	4	4	2	3	2	1
25 to 84 years 85 to 44 years	2 3	4	2	3	2	3					~~~~~~		2	3	2	1
45 to 64 years 55 to 64 years 65 years and over	2	8	8	5	2 1 6 1	4	2	1		2	2	2	1	22	1	*
Not reporting age		5		5	3		1		1		i	*******	1	**************************************		*******
MASSACHUSETTS All farm operators	25, 59B	32, 001	09 100	00 000	01 41-	20										
Reporting age Under 25 years	24, 176 233	31, 192 393	23, 198 21, 961 153	28, 087 27, 893 250	21, 410 20, 262 187	28, 515 25, 853 214	1, 788 1, 699 16	1, 572 1, 540 38	958 868 22	I, 627 1, 560	1, 442 1, 347	2, 287 2, 230	1,085 1,028	1, 984 1, 884	357 319	353 340
25 to 34 years 35 to 44 years 45 to 54 years	1, 822 5, 137 6, 483	8, 072 6, 388 8, 580	1, 429 4, 484	2, 815 5, 312	1, 280 4, 086	2, 147 4, 976	140 418	108 836 466	108 252	289 440	58 285 401	87 468 636	41 212 311	68 354	73	19 114
65 to 64 years	5, 964 4, 537	7, 146 5, 613	5, 044 5, 587 4, 364	7, 594 6, 606 5, 316	5, 455 5, 192 4, 123	7, 128 6, 270 8, 118	480 305 241	466 336 198	238 176 72	410 250	301 201	567 290	242 147	551 480 261	90 59 54	85 78 29
1 1930 figures are for ton	1, 422	809	1, 237	694	1, 148	662	89	32	90	115 58	101 95	182 57	7.5 57	161 50	26 38	21 7

^{1 1930} figures are for "cash tenants" only, while 1920 figures are for "cash," "standing renters," and "unspecified."
1930 figures are for tenants other than those designated as "cash," while 1920 figures are for share, share-cash, and croppers only.

Table 7.—FARM OPERATORS, BY AGE, COLOR, AND TENURE, BY DIVISIONS AND STATES: 1930 AND 1920—Con. [Statistics for 1930 relate to April 1, and for 1920 to January 1. See Table 11 for croppers in the South. "White" includes Mexicans and Hindus. "Colored" includes Negroes, Indians, Chinese, Japanese, and all other nonwhite races]

					оwия	RS							TENA	NTS		
DIVISION OR STATE, AGE, AND COLOR	тот	'AI.	All ov	vners	Full o	wners	Part o	wners	MANA	GERS	All te	nants	Cas	h i	Oth	er *
	1930	1920	1980	1920	1930	1920	1980	1920	1930	1920	1930	1920	1930	1920	1930	1920
NEW ENGLAND—Contd. MASSACHUSETTS— Continued			***									·				
White farm operators, total	25, 534 24, 113 233 1, 818 5, 122 6, 467 5, 944 4, 529 1, 421	\$1, 880 \$1, 077 \$92 \$, 060 6, 365 8, 540 7, 129 5, 591 803	23, 138 21, 901 153 1, 420 4, 470 5, 929 5, 567 4, 356 1, 237	27, 980 27, 290 249 2, 305 5, 291 7, 559 6, 500 5, 296 600	21, 352 20, 204 137 1, 286 4, 053 5, 440 5, 173 4, 115 1, 148	26, 411 25, 753 213 2, 139 4, 956 7, 093 6, 254 5, 098 658	1, 786 1, 697 16 140 417 489 804 241 80	1, 589 1, 537 36 160 835 460 330 198 32	967 867 22 108 251 238 176 72 90	1, 620 1, 503 50 288 439 417 249 114 67	1, 439 1, 345 58 284 401 800 201 101 94	2, 280 2, 224 87 467 635 564 290 181 56	1,083 1,027 41 212 811 241 147 75 50	1, 927 1, 878 08 353 550 486 261 160 49	358 318 17 72 90 59 54 26 38	358 346 19 114 85 78 29 21
Golored farm opera- tors, total	64 63	121 115 1 1 12	80 60	107 103 1 10	58 58	104 100 1	2 2	\$ 3	1 1	7 6	8 2	7 6	2 1	7 6	1	
35 to 4 years	15 16 20 8 1	23 40 17 22 6	14 15 20 8	21 35 16 20 4	13 15 10 8	20 35 16 20 4	i	1	 	1 2 1 1 1	ī	î 3 1 1	1	1 3 1		
RHODE ISLAND All farm operators	3, 329 8, 180	4, 083	2, 808	3, 245	2, 528	2, 971	285	274	99	205 201	415	633	885	611	80	22
Reporting age. Under 25 years. 25 to 34 years. 35 to 44 years. 45 to 54 years. 55 to 64 years. 55 years and over. Not reporting age.	8, 139 32 245 584 845 804 629 183	3, 901 40 363 774 1, 064 916 825	2, 655 16 158 448 723 716 504 163	8, 166 21 108 542 848 802 755	2, 523 2, 385 16 140 888 644 643 554 138	2, 800 19 167 474 772 746 721 72	270 18 60 70 78 40 15	267 2 31 68 76 56 34 7	88 15 15 25 28 7	201 12 32 53 47 32 25	300 13 72 121 97 05 28 19	624 16 133 179 169 82 45	320 10 58 100 80 54 18 15	602 14 127 170 165 78 42	76 3 14 21 17 11 10 4	22 2 0 3 4 4 3
White farm operators, total Reporting age	3, 311 8, 129	4, 063 8, 071	2, 799 2, 047	3, 231 3, 152	2, 514 2, 377	2, 957 2, 885	285 270	274 267	98 87	204 200	414 895	628 619	334 819	806 597	80 76	22 22 2 6
Under 25 years 25 to 34 years 35 to 44 years 45 to 54 years 55 to 64 years 65 years and over Not reporting age.	32 245 582 843 801 626	48 800 770 1,058 914 821	16 158 447 722 713 501	21 196 539 844 801 751	140 140 387	2, 885 10 165 471 768 745 717	18 80 79 73 40 15	2) 81 68 76 56 84	87 3 15 14 25 23 7	12 32 53 40 32 26	13 72 121 96 65 28 19	15 132 178 168 81 45	10 58 100 79 54 18 15	18 120 175 164 77 42 9	8 14 21 17 11 10 4	2 6 3 4 4 8
Colored farm opera- tors, total Reporting age Under 25 years	11 10	20 20 1	9 8	14 14	9 8	14 14			1 1	1 1	1	5 5 1	1	5 5 1		
25 to 34 years		8	1 1 3	3 4 1 4	1 1 3 8 1	3 4 1 4			1	1	I	1 1 1	1	1 1 1		
CONNECTIOUT All farm operators	17, 195	22, 655	15, 586	19, 666	14, 271	18, 369	1, 315	1, 297	541	1,070	1, 068 1, 019	1, 919	798	1, 578	270	34 3
Reporting age Under 25 years 25 to 34 years 35 to 44 years 45 to 54 years 55 to 64 years 55 to 64 years Not reporting age.	10, 486 180 1, 193 3, 781	22, 221 207 2, 533 4, 836 5, 841 4, 849 8, 805	14, 964 85 903 3, 246 4, 165 3, 699 2, 866	10, 290 105 1, 806 3, 961 5, 203 4, 475 3, 650	3,759 3,424 2,708	174 1, 626 8, 635 4, 843 4, 208 8, 530	10 91 826 408 275 158	1, 274 21 180 326 860 207 120 23	150 131 97 38	307 261 151 68	32 211 335 249 129	65 505 568 377 223 147	20 165 258 180 89 89	44 392 479 811 198 127	12 46 77 60 40 24	89 66 25
White farm operators, total age Reporting age Under 25 years 25 to 34 years 35 to 44 years 45 to 54 years 55 to 64 years 65 years and over Not reporting age	120 1, 190 8, 725 4, 520 3, 910 2, 958	22, 146 206 2, 528 4, 821 5, 817 4, 834 8, 850	14, 936 84 901 3, 243 4, 163 3, 693 2, 862	198 1,802 3,955 5,185 4,466 2,8636	13, 072 74 810 2, 017 3, 747 3, 416 2, 700	17, 971 174 1, 622 3, 629 4, 829 4, 200 5 3, 51	91 91 826 9 406 9 274 7 157	1, 291 1, 268 21 180 326 356 206 110 23	500 13 70 149 120 97	1,040 37 222 808 250 140	1, 014 32 210 833 247 120	1, 867 64 504 561 373 210	756 20 164 256 188 89	1, 589 43 391 475 808 196 126	258 12 46 77 59 40 24	328 21 113 86 65 28 20
Colored farm opera- tors, total Reporting age Under 25 years 25 to 34 years 35 to 44 years 45 to 54 years 55 to 04 years 66 years and over	36	70 1 3 3 1 1 3 24	5 28 5 2 5 8 1 12 5 0	51 1 2 3 6 2 1 1 1	20 1 3 1	3 4 2 3 2 1	5 2 1 3 3			1	i		4			6 6

^{1 1930} figures are for "cash tenants" only, while 1920 figures are for "cash," "standing renters," and "unspecified." 2 1930 figures are for tenants other than those designated as "cash," while 1920 figures are for share, share-cash, and eroppers only.

TABLE 7.—FARM OPERATORS, BY AGE, COLOR, AND TENURE, BY DIVISIONS AND STATES: 1930 AND 1920—Con. [Statistics for 1930 relate to April 1, and for 1920 to January 1. See Table 11 for croppers in the South. "White" includes Mexicans and Hindus. "Colored" includes Negroes, Indians, Chinese, Japanese, and all other nonwhite races.]

				gross, ma	OWNE	rs	·				Andrew Spring Community Co	ng Selvin ng Sel	TENA	NTS	eron, surere, energe an apetitiva uniter es un compo y servicipa de maio a apetiti	Bithous on About our standings, to complete a country sequence
DIVISION OR STATE, AGE,	TOT.	AL	All ow	ners	Full or	vners	Part o	wners	ANAM	GERS	All ter	ants	Cas	h i	Oth	r t
	1980	1920	1950	1920	1930	1920	1980	1920	1980	1920	1930	1920	1980	1920	1930	1920
MIDDLE ATLANTIC NEW YORK All farm operators	159, 806 159, 114	193, 195	130, 041 129, 777	151, 717 149, 074	124, 206 118, 410	139, 158 130, 754	11, 835 11, 358	12, 564 12, 320	2, 6 52 2, 405	4, 376 4, 210	21, 113 10, 932	37, 102 36, 451	8, 715 8, 215	15, 889 15, 590	12, 398 11, 657	21, 220 20, 861
Reporting age. Under 25 years. 25 to 34 years. 35 to 44 years. 45 to 54 years. 55 to 64 years. 65 years and over. Not reporting age.	152, 114 2, 217 16, 438 34, 679 39, 483 34, 140 25, 157 7, 692	189, 765 4, 733 28, 144 43, 170 48, 220 39, 248 26, 250 3, 430	1, 162 11, 006 27, 817 34, 508 31, 406 23, 878 6, 264	2, 057 16, 185 81, 466 40, 155 34, 788 24, 423 2, 643	1, 054 9, 731 24, 579 31, 213 29, 003 22, 839 5, 787	1, 805 14, 242 28, 085 36, 771 32, 536 23, 315 2, 399	108 1,275 3,238 3,295 2,403 1,039 477	252 1,943 3,381 3,384 2,252 1,108 244	91 467 671 610 301 175 247	197 996 1, 189 1, 002 022 234 136	964 4, 965 6, 191 4, 365 2, 343 1, 104 1, 181	36, 451 2, 479 10, 963 10, 515 7, 063 3, 838 1, 693 651	8, 215 323 2, 009 2, 897 1, 794 1, 020 502 470	783 4, 229 4, 566 3, 218 1, 871 923 202	641 2, 956 3, 594 2, 571 1, 323 602 711	1, 696 0, 734 5, 040 3, 845 1, 967 670 350
White farm operators, total. Reporting age. Under 25 years. 25 to 34 years. 35 to 44 years. 45 to 54 years. 55 to 64 years. Not reporting age.	159, 346 151, 670 2, 210 10, 405 34, 588 39, 356 34, 038 25, 073 7, 676	192, 645 189, 226 4, 722 28, 085 43, 048 48, 075 39, 136 20, 100 8, 410	135, 646 129, 394 1, 157 10, 978 27, 742 34, 404 31, 314 23, 799 6, 252	151, 288 148, 652 2, 054 10, 154 31, 370 40, 027 34, 694 24, 344 2, 630	128, 838 118, 060 1, 040 0, 705 24, 507 31, 114 28, 920 22, 765 5, 778	138, 762 136, 370 1, 802 14, 217 23, 005 30, 651 32, 463 23, 239 2, 392	11, 808 11, 334 108 1, 273 3, 235 3, 290 2, 304 1, 034	12, 526 12, 282 252 1, 937 3, 374 3, 373 2, 211 1, 105 244	2, 644 2, 399 01 465 670 603 390 175 245	4, 351 4, 217 195 991 1, 181 998 610 233 134	21, 056 19, 877 902 4, 902 6, 170 4, 344 2, 334 1, 179	37, 008 36, 357 2, 473 10, 910 10, 488 7, 050 3, 823 1, 583	2, 592	15, 893 15, 543 770 4, 221 4, 553 8, 210 1, 863 017 290	19, 365 11, 656 640 2, 954 9, 558 1, 310 601 709	21, 173 20, 814 1, 091 6, 719 5, 035 3, 840 1, 060 696 359
Colored farm operators, total	460 444 7 33 91 127 102 84 16	90	28 75 104 92 79	87 128 94 79	368 350 5 26 72 90 83 74 9	391 38-1 3 25 80 117 83 70	27 24 	38 38 6 7 11 11 3	8 0 1 2 1 2	23 2 5 8 4 3	57 56 2 3 15 21 0 5 2	00 04 6 23 27 13 15 10 2	24 24 1 1 5 8 6	40 77 4 23 22 20 21	39 31 12 10 13 4	47 47 22 13 14 5 7
NEW JERSEY All farm operators Reporting ago Under 25 years 25 to 34 years 35 to 44 years 45 to 54 years 55 to 64 years (15 years and over Not roporting age	25, 378 24, 150 280 2, 433 5, 801 0, 828 5, 343 3, 384 1, 219	29, 071 045 4, 186 6, 833 7, 845 5, 987 3, 576	19, 823 132 1, 471 4, 530 5, 773 4, 773 8, 138	21, 432 270 2, 118 4, 655 0, 092 5, 108 3, 189	19, 564 18, 675 112 1, 360 4, 109 5, 392 4, 581 8, 031	20, 752 20, 315 237 1, 040 4, 374 5, 703 4, 802 8, 073	20 111 337 381 192 107	1, 197 1, 117 33 172 281 209 210 116	669 603 23 110 145 173 00 44 50	061 54 217 241 260 134 49	943 1,210 982 471 202	6, 826 6, 678 321 1, 851 1, 937 1, 487 745 337 148	409 633 459 260	118 778 806 734 891 203	1,800 1,798 434 434 434 423 211 87 101	8, 640 8, 563 203 1, 078 1, 041 753 854 134 77
White farm opera- tors, total. Reporting age. Under 25 years. 25 to 34 years. 35 to 44 years. 45 to 54 years. 55 to 64 years. 65 years and over. Not reporting age.	24, 994 23, 788 277 2, 387 5, 802 6, 723 5, 260 8, 339 1, 200	28, 541 640 4, 110 6, 696 7, 683 5, 892 3, 514	131 1, 452 4, 493 5, 705 4, 700 3, 097	21, 150 267 2, 094 4, 594 6, 012 5, 035 3, 148	19, 347 18, 402 111 1, 344 4, 160 5, 332 4, 521 2, 094	20, 493 20, 058 234 1, 920 4, 320 5, 720 4, 820 3, 035 435	1, 125 20 108 333 373 188 103	1,092 33 165 274 202 215 113	23 110 141	911 54 213 237 257 132 48	199	6, 596 6, 450 3 19 1, 809 1, 865 1, 414 725 318 146	1, 894 57 404 618 451 251	760 760 807 704 383 101	1, 812 1, 718 (90 415 550 202 86 01	5, 505 3, 425 203 1, 669 710 312 127 76
Octored farm opera- tors, total. Reporting age. Under 25 years. 25 to 34 years. 35 to 44 years. 45 to 55 years. 55 to 64 years. 05 years and over. Not reporting age.		530 5 70 137 5 162 6 95	236 1 19 43 68 64 41	282 3 24 61 80 73 41	39 60 60	3 17 54 73 72	23	25 7 7	14 3 4 6	20		230 228 22 42 72 73 20 19	41 2 8 18	94 2 13	10 27 24 0	136 134 29 43 43 12
PENNSYLVANIA All farm operators Reporting age Under 25 years 25 to 34 years 35 to 44 years 45 to 54 years 55 to 64 years 65 years and over Not reporting age	172, 419 105, 517 2, 974 19, 070 88, 423 43, 650 35, 597 25, 794 6, 902	7 198, 401 5, 131 29, 815 46, 160 50, 783	136, 751 1, 207 11, 650 29, 508 87, 406 82, 566 24, 417	150, 596 1, 839 15, 428 32, 280 41, 164 35, 328 24, 557	10, 856 27, 437 35, 130 30, 998 23, 592	141, 023 1, 602 14, 160 29, 058 38, 692 33, 708 23, 800	7, 608 7, 608 7, 794 5, 2, 068 2, 2, 276 1, 568	8, 673 237 1, 268 2, 325 2, 472 1, 620 751	2, 520 160 537 714 628 330	4,366 270 1,111 1,281 050 521	26, 237 1, 601 0, 883 8, 204 5, 025 7 2, 602 1, 232	44, 262 43, 430 3, 013 13, 276 12, 604 8, 604 4, 116 1, 766 823	2, 200 3, 022 2, 33 1, 12 54	771 4,317 5,010 8,538 1,762	1, 104 4, 015 5, 182 3, 288 1, 571	27, 079 2, 242 8, 959 7, 584 5, 126 2, 354
White farm operators, total		3 197, 954 7 5, 118 2 29, 769 2 46, 084 50, 630 30, 880 4 26, 464 8 8, 845	136, 521 1, 200 11, 038 20, 460 37, 331 32, 508 24, 370 5, 526	150, 337 1, 835 15, 404 82, 247 41, 088 35, 264 324, 409 2, 900	1, 127 10, 844 27, 400 35, 050 30, 944 23, 551 5, 277	141, 687 1, 598 14, 137 20, 928 88, 628 33, 657 23, 750 2, 778	7, 596 3, 77 7, 794 5, 2, 064 5, 2, 275 2, 1, 564 3, 255	8, 650 237 1, 267 2, 322 2, 463 1, 612 1, 612	584 711 628 836 143 213	1, 10; 1, 27; 1, 27; 5 93; 52; 8 21;	2 26, 127 1, 597 6 0, 870 8, 177 6 5, 593 2, 005 1, 225 1, 151	44, 117 43, 205 3, 007 13, 206 12, 566 8, 016 4, 002 1, 763 822	5 9,043 7 40- 2,263 1 3,016 2,316 5 1,106	10, 270 700 4, 300 4, 002 0 3, 513 0 1, 750	10, 484 1, 193 4, 008 5, 167 8, 274 1, 550	2, 238 8, 954 7, 572 5, 103 2, 345 804

^{1 1030} figures are for "cash tenants" only, while 1920 figures are for "cash," "standing rontors," and "unspecified."
1 1930 figures are for tenants other than those designated as "cash," while 1920 figures are for share, share-cash, and croppers only.

Table 7.—FARM OPERATORS, BY AGE, COLOR, AND TENURE, BY DIVISIONS AND STATES: 1930 AND 1920—Con. [Statistics for 1930 relate to April 1, and for 1920 to January 1. See Table 11 for croppers in the South. "White" includes Mexicans and Hindus. "Colored" includes Negroes, Indians, Chinese, Japanese, and all other nonwhite races]

					OWNE	ns							TENA	NTS		
DIVISION OR STATE, AGE,	TOT	AI.	All ov	vners	Full or	wners	Part o	wners	MANA	GERS	All to	ants	Cas	lı t	Oth	or 2
	1980	1920	1980	1920	1980	1920	1930	1920	1930	1920	1930	1920	1930	1920	1980	1920
MIDDLE ATLANTIC— Continued PENNSYLVANIA—Con. Colored farm operators, total. Reporting ago. Under 25 years. 25 to 34 years. 45 to 54 years. 55 to 64 years. 65 years and over. Not reporting ago.	363 364 7 28 71 110 85 50 6	451 447 18 46 82 144 91 71 4	233 280 3 12 41 75 58 41 3	281 259 4 24 33 76 04 58 2	921 218 3 12 37 71 54 41	238 286 4 23 30 67 56 56 2	12 12 4 4 4	23 23 1 3 9 8 2	14 14 3 3 3 3 2	48 44 3 6 9 20 6	116 110 4 13 27 32 27 7	145 144 0 140 48 21 13 1	58 57 3 6 12 18 15	81 81 2 11 24 25 12 7	58 53 1 7 15 14 12 4 5	64 03 4 5 10 23 9 6
All farm operators Reporting age Under 25 years 25 to 34 years 35 to 44 years 45 to 54 years 55 to 64 years 65 years and over Not reporting age	219, 296 211, 046 4, 012 25, 200 48, 304 54, 074 46, 155 33, 241 8, 250	256, 695 252, 860 8, 112 43, 721 60, 368 62, 186 48, 175 30, 358 8, 835	159, 849 153, 975 1, 027 10, 085 80, 234 41, 847 39, 904 30, 818 5, 874	177, 986 176, 352 1, 856 17, 080 37, 937 48, 506 41, 915 28, 058 2, 634	136, 832 131, 195 835, 7, 952 23, 767 34, 609 35, 228 28, 804 5, 137	157, 116 154, 733 1, 304 13, 709 31, 788 42, 559 38, 432 20, 851 2, 383	28, 517 22, 780 102 2, 133 0, 467 7, 238 4, 730 2, 014 737	20, 870 20, 619 402 3, 871 6, 149 5, 947 3, 483 1, 207	1, 843 1, 085 70 354 470 393 266 123 158	8, 065 2, 972 240 744 855 643 372 118 93	57, 604 55, 386 2, 006 14, 821 17, 600 11, 834 5, 925 2, 300 2, 218	75, 644 74, 536 6, 016 25, 807 21, 516 13, 037 5, 888 2, 182 1, 108	14, 151 13, 620 506 3, 340 4, 495 3, 058 1, 550 071 531	23, 401 22, 970 1, 217 7, 231 7, 081 4, 447 2, 078 922 425	43, 453 41, 766 2, 400 11, 481 18, 105 8, 776 4, 375 1, 629 1, 687	52, 243 51, 560 4, 700 18, 666 14, 435 8, 590 3, 810 1, 260 683
White farm operators, total	218, 059 209, 854 4, 001 25, 165 48, 075 53, 778 45, 866 32, 979 8, 205	255, 079 251, 271 8, 071 43, 532 59, 967 61, 762 47, 832 30, 107 3, 808	159, 066 153, 214 1, 024 10, 046 30, 106 41, 675 30, 753 30, 610 5, 852	170, 933 174, 314 1, 838 16, 998 37, 746 48, 234 41, 653 27, 845 2, 610	135, 692 130, 574 832 7, 921 23, 664 34, 469 35, 059 28, 629 5, 118	156, 214 153, 845 1, 379 13, 043 31, 027 42, 832 38, 207 20, 057 2, 360	28, 374 22, 640 192 2, 125 6, 442 7, 206 4, 604 1, 981 734	20, 719 20, 469 459 3, 355 6, 119 5, 902 3, 446 1, 188 250	1, 831 1, 674 79 351 408 300 204 122 157	8, 029 2, 930 237 735 845 637 804 118 03	57, 162 54, 000 2, 808 14, 708 17, 501 11, 713 5, 830 2, 247 2, 106	75, 117 74, 021 5, 906 25, 709 21, 376 12, 801 5, 815 2, 144 1, 096	14, 020 13, 504 503 3, 327 4, 473 3, 018 1, 526 657 525	23, 264 22, 842 1, 211 7, 209 7, 042 4, 408 2, 061 011 422	43, 133 41, 462 2, 395 11, 441 13, 028 8, 695 4, 313 1, 590 1, 671	51, 853 51, 170 4, 785 18, 590 14, 334 8, 488 3, 754 1, 233 674
Colored farm operators, total Reporting age Under 25 years 25 to 34 years 35 to 44 years 45 to 54 years 55 to 64 years 65 years and over Not reporting age	1, 837 1, 192 11 95 220 200 202 45	1, 618 1, 580 41 189 341 424 343 251 27	783 761 3 30 128 172 211 208 22	1,059 1,038 18 82 191 272 202 213 15	640 621 3 31 103 140 160 175	902 888 15 00 161 227 225 194 14	143 140 8 25 82 42 93 8	181 160 8 10 80 45 87 19	12 11 3 2 3 2 1	36 30 3 9 10 6 8	449 420 8 53 90 121 86 53 22	527 515 20 08 140 146 73 38 12	122 116 8 13 22 40 24 14 6	187 134 0 222 39 30 17 11	320 304 5 40 77 81 02 39	380 381 14 76 101 107 56 27
INDIANA All farm operators Reporting age. Under 25 years 25 to 34 years 35 to 44 years 45 to 54 years 55 to 64 years 65 years and over Not reporting age.	174, 023 3, 020 22, 000 40, 834 42, 572 37, 281 27, 326	205, 120 202, 130 8, 335 39, 082 47, 704 47, 025 36, 020 22, 167 2, 987	125, 517 121, 076 825 8, 763 23, 860 31, 552 31, 205 24, 781 4, 441	187, 210 185, 137 1, 942 15, 081 20, 190 36, 867 31, 769 20, 282 2, 073	07, 553 93, 952 504 6, 020 15, 903 23, 177 25, 083 22, 485 3, 601	112, 664 110, 868 1, 201 10, 376 21, 927 30, 204 28, 031 10, 030 1, 706	27, 964 27, 124 231 2, 743 7, 807 8, 375 5, 612 2, 206	24, 546 24, 260 651 4, 705 7, 269 0, 063 3, 738 1, 243 277	1, 478 1, 350 80 304 800 322 210 83 110	90	54, 575 52, 488 3, 015 13, 923 16, 014 10, 008 5, 770 2, 462 2, 087	65, 587 64, 731 6, 200 23, 397 17, 804 10, 509 4, 900 1, 705 850	816 420	13, 914 13, 003 847 4, 428 3, 752 2, 333 1, 105 538 221	48, 690 44, 891 2, 685 11, 952 14, 081 9, 171 4, 960 2, 042 1, 799	52, 278 51, 638 5, 350 18, 009 14, 112 8, 236 3, 705 1, 257
White farm operators, total. Reporting age Under 25 years 25 to 34 years 35 to 44 years 45 to 54 years 55 to 64 years 65 years and over Not reporting age	181, 095 174, 462 3, 913 22, 957 40, 749 42, 457 37, 168 27, 218 6, 633	204, 554 201, 578 8, 311 80, 010 47, 787 36, 800 22, 078 2, 976	126, 234 120, 804 825 8, 755 23, 823 31, 487 31, 220 24, 094 4, 430	186, 904 134, 838 1, 037 15, 053 20, 143 30, 707 31, 693 20, 215 2, 060	97, 346 93, 754 504 6, 015 15, 907 23, 125 26, 620 22, 424 3, 592	112, 452 110, 660 1, 289 10, 363 21, 890 30, 159 27, 081 18, 978 1, 702	07 050	24, 452 24, 178 4, 674 4, 690 7, 253 6, 638 3, 712 1, 237	300 321 209	2, 257 186 004 639 484 255	3, 008 13, 808 10, 560 10, 649 5, 730 2, 441	65, 935 64, 483 6, 188 23, 353 17, 804 10, 500 4, 858 1, 774 852	7, 556 329 1, 966 2, 517 1, 519	13, 253 13, 032 844 4, 410 8, 740 2, 317 1, 188 527 221	48, 541 44, 745 2, 679 11, 932 14, 040 9, 130 4, 929 2, 026 1, 796	52, 082 51, 451 5, 344 18, 937 14, 064 8, 189 3, 670 1, 247 631
Colored farm opera- tors, total. Reporting ago Under 25 years 25 to 34 years 35 to 44 years 46 to 64 years 55 to 64 years 65 years and over Not reporting ago	475 401 7 33 85 115 113 108	120 89	87	308 209 5 28 28 53 70 70 67 7	207 198 5 20 52 54 01	212 208 2 13 37 46 50 61	76 74 3 11 13 21	94 91 3 15 10 25 20 0	2	14 14 1 5 5 2 1	187 7 25 48 49	252 248 18 44 60 63 42 21	16 8 6	61 61 8 12 12 16 7	149 146 0 20 32 41 31 31 33	191 187 15 32 48 47 85 10
All farm operators. Reporting age. Under 25 years. 25 to 34 years. 35 to 44 years. 46 to 54 years. 55 to 64 years. 55 years and over. Not reporting age.	53, 982 50, 982 39, 504 24, 657	233, 755 9, 202 51, 356 60, 176 56, 173 37, 920 18, 928	741 8, 197 23, 249 32, 015 30, 230 21, 270	130, 629 1, 059 14, 284 29, 399 38, 355 30, 162 16, 470	85,069 81,950 476 4,690 13,550 21,327 23,317 18,590 3,119	90, 326 1, 337 8, 854 10, 977 20, 007 25, 12 14, 008	33, 761 265 1 3, 507 9, 699 7 10, 688 5 0, 913 3 2, 680	31, 303 024 5, 430 9, 422 9, 288 5, 033	1, 906 117 0 456 2 581 456 7 264 2 9	8, 324 7 274 1, 084 5 1, 022 0 508 4 257	4, 016 24, 320 30, 148 18, 517 0, 010 3, 287	99, 802 0, 909 85, 988 29, 755 17, 220 7, 503	18, 443 609 4, 587 6, 601 4, 013 1, 862 771	28, 082 1, 365 9, 660 8, 901 5, 182 2, 217 751	70, 855 3, 407 10, 733 23, 547 14, 504 7, 148 2, 510	20, 322 20, 854 12, 038 6, 286 1, 616

¹⁰³⁰ figures are for "eash tenants" only, while 1920 figures are for "eash," "standing renters," and "unspecified." 1930 figures are for tenants other than those designated as "eash," while 1920 figures are for share, share-eash, and croppers only.

Table 7.—FARM OPERATORS, BY AGE, COLOR, AND TENURE, BY DIVISIONS AND STATES: 1930 AND 1920—Con. [Statistics for 1930 relate to April 1, and for 1920 to January I. See Table 11 for croppers in the South. "White" includes Mexicans and Hindus. "Colored" includes Negroes, Indians, Chinese, Japanese, and all other nonwhite races]

			Ne	groes, Ind	ians, Ohi	nese, Japa	nese, an	d all oth	er nonw	hite rac	:es]					
	то	PAL			OWNI	ers			MANA	GERS			TENA	NTS		-
DIVISION OR STATE, AGE, AND COLOR			All ov	vners	Full o	wners	Part o	wners	,,,,,,,,,,,,,,,,,,,,,,,,,,,,,,,,,,,,,,,		All te	nants	Cas	sh 1	Oth	er 3
Andrew Williams	1930	1920	1930	1920	1930	1920	1930	1920	1930	1920	1930	1920	1930	1920	1930	1020
EAST NORTH CENTRAL— Continued					:							•				
ILLINOIS—Continued																
White farm operators, total	213,608	286, 288	119, 432	132, 040	84, 760	100, 521	34, 672	81, 519	2, 117	3, 402	92, 054	100, 846		28, 457	72, 961	72, 389
Reporting age Under 25 years 25 to 34 years 35 to 44 years	206, 113 4, 862 32, 909	9, 183 51, 243	115, 269 739 8, 181	130, 104 1, 952 14, 237	81, 653 475 4, 683	98, 950 1, 329 8, 826	38, 616 204 8, 498	31, 154 623 5, 411	1, 957 117 455	3, 315 272 1, 083	88, 887 4, 006 24, 273	99, 457 0, 959 35, 923	18, 380 600 4, 582	28, 003 1, 362 0, 660	70, 507 3, 397 19, 691	71, 454 5, 597 26, 263
45 to 54 years 55 to 64 years 65 years and over	53, 817 50, 723 39, 290	55,946 37,749	8, 181 23, 173 31, 891 30, 108	14, 237 20, 292 88, 222 30, 039	18, 504 21, 245 23, 232	19, 902 28, 979 25, 931	9, 669 10, 646 6, 876	9, 390 9, 243 5, 008	582 448 264	1, 020 597 253	30, 062 18, 384 8, 918	29, 656 17, 127 7, 457	3, 985	8, 874 5, 160 2, 205	23, 481 14, 399 7, 062	26, 263 20, 782 11, 967 5, 252
Not reporting age	24, 512 7, 490	18, 787 3, 412	21, 177 4, 163	16, 362 1, 936	18, 514 3, 107	14, 883 1, 571	2, 663 1, 056	1, 479 865	91 100	90 87	8, 918 3, 244 3, 167	7, 457 2, 335 1, 389	1107	2, 205 742 454	2, 477 2, 454	1, 593 935
Colored farm opera- tors, total	894 859		460 442	534 525	309 297	382 376	151 145	152 149	8	9	428 411	350 845	65 63	79 70	368 348	271
Reporting age Under 25 years 25 to 34 years 35 to 44 years	12 64 165	19 113	16 76	7 47 107	1 7 46	6 28 75	9 80	1 19 32	<u>1</u>	2 1	10 47 86	10 65	<u>5</u>	3	10 42 66	266 7 59
45 to 54 years 55 to 64 years 65 years and over	209	227 171	124 122 102	133 123 108	82 85 76	88	42 37 26	45 29 23	2	2 1 2 1	133 92 43	93 46 32	28 6	27 22 12	105 86	59 72 71 34 23 5
Not reporting age	35		18	9	12	Ö	6	3			17	5 5	2	0	39 15	23 5
All farm operatorsReporting ago	169, 372 163, 800	196, 447 194, 077	141, 647 137, 146	159, 406 157, 539	118, 928 114, 951	139, 874 138, 196	22, 719	19, 532	1, 580	2, 319	28, 105	34, 722	7, 880	11,020	18, 306	23, 702
Under 25 years 25 to 34 years 35 to 44 years	2,901 18,313	5,775 34,327	1, 240 11, 154	2, 307 21, 193 37, 388	1, 017 8, 568	1, 855 17, 161	22, 719 22, 195 223 2, 586	4,032	1, 415 62 202	2, 268 204 624	25, 230 1, 509 6, 867	84, 270 8, 264 12, 510	7, 646 202 1, 882	3, 621	17, 593 1, 807 4, 985	23, 423 2, 543 8, 889
45 to 54 years 55 to 64 years	35, 146	37, 474	37, 769 32, 345	41, 408 34, 674	24, 142 30, 990 28, 244	31, 531 36, 370 31, 772	2, 586 6, 725 6, 770 4, 101 1, 781	5, 857 5, 128 2, 902 072	429 387 198	029 442 252	7, 792 5, 195 2, 608 1, 178	5. 8201	2,403 1,758 868	3, 200 1, 895 944	5, 389 3, 437 1, 740	0, 374 3, 425 1, 604
65 years and over Not reporting age	25, 051 5, 572	21, 650 2, 370	23, 771 4, 501	20, 479 1, 867	28, 244 21, 990 3, 977	19, 507 1, 678	1, 781 524	972 189	102 115	117 51	1, 178 956	1, 054 452	443 243	466 178	735 713	588 279
White farm operators, total	168, 811 163, 254	193, 360	141, 197 136, 710	158, 843 156, 989	118, 546 114, 582	139, 388 137, 721	22, 651 22, 128	19, 455 10, 268	1, 525 1, 410	2, 310 2, 250	26, 089 25, 134	34, 561 84, 112	7, 857 7, 614	10, 976 10, 805	18, 932 17, 520	25, 585 23, 307
Under 25 years 25 to 34 years 35 to 44 years	2, 895 18, 276 38, 990	34, 239 47, 451	1, 239 11, 130 30, 796	2, 300 21, 146 87, 297	1, 017 8, 540 24, 087 30, 895	1, 848 17, 124 81, 458	22, 651 22, 128 222 2, 584 6, 700	452 4,022 5,839	62 291 427	202 621 625	1, 594 6, 855 7, 767	8, 253 12, 472 0, 520	7, 614 291 1, 878	717 8, 616 8, 192	1, 803 4, 977 6, 373	2, 530 8, 850 6, 337
45 to 54 years 55 to 64 years 65 years and over	43, 150 35, 007 24, 930	37, 311 21, 524	37, 653 82, 224 23, 668	41, 355 34, 531 20, 360	28, 138 21, 899	81, 458 86, 253 31, 647 10, 801	6, 758 4, 086 1, 769	5, 102 2, 884 960	836 102 102	442 252 117	5, 167 2, 591 1, 160	5, 283 2, 528 1, 047	2, 304 1, 750 860 441	1, 881 938 401	8, 417 1, 731 710	3, 402 1, 500
Not reporting age Colored farm opera-	5, 557	2, 354	4, 487	1, 854	3, 964	1, 667	523	187	115	51	7 055	449	243	171	712	586 278
tors, total Reporting age Under 25 years	561 546 6	733 717 20	450 436	563 550 7	382 869	486 475	68 67	77 75	Ď	9 9 2	106 105	161 158	32 32	44 42	74 78	117 11 <u>0</u>
25 to 34 years 35 to 44 years 45 to 54 years	37 98 145	20 88 140 180	24 71 116	47 91 143	22 55 95	37 73 117	16 21	10 18 26	1 2	3 4	12 25	158 11 38 45 37	4 9	8	1 8 16	7 33 37
55 to 64 years 65 years and over Not reporting age	130 121 15	163 126 16	121 103 14	143 119 13	100 91 13	125 110 11	15 12	18 3 2	î		28 17 18	7	8 8 2	14 6 5	20 9 10	23 14 2 1
Wisconsin								اً ا			1	3		2	1)	1
All farm operators Reporting age Under 25 years	181, 767 176, 126 3, 510	189, 295 186, 659 6, 329	146, 987 142, 717 1, 262	159, 610 157, 441 3, 280	132, 778 128, 897 1, 138	149, 890 147, 320	14, 209 13, 820	10, 220 10, 121	1, 659 1, 520	2, 427 2, 372	88, 121 81, 880 2, 103	27, 258 20, 840	18, 768 13, 310	12, 316 12, 129	19, 358 18, 561	14, 94 <u>9</u> 14, 717
25 to 34 years 35 to 44 years 45 to 54 years	27, 671 47, 794	41, 329 49, 060 45, 075	15, 226 87, 017 40, 215	28, 606 41, 344 41, 390	13, 418 32, 693 36, 054	3, 011 26, 140 38, 385	1,808 4,324	269 2,466 2,950 2,536	145 447 455	203 700 025	11,998 10,322	2,756 11,933 7,091	670 4, 795 4, 440	976 5, 030 3, 505	1, 433 7, 203 5, 882	1,780 6,903 3,586
55 to 64 years 65 years and over Not reporting age	45, 362 32, 619 10, 170 5, 641	31, 042 13, 824 2, 636	30, 594 18, 403	20, 517 13, 304	28, 202 17, 392	38, 854 28, 103 12, 827	4, 161 2, 392 1, 011	477	282 189 61	389 192 83 55	4, 805 1, 886 700	8, 206 1, 333 437	2, 141 921 852	1, 602 088 208	5, 882 2, 724 965 354	1, 634 645 169
White farm operators,	181, 451	188, 632	4, 270 146, 717	2, 169	3, 881	2,070	389	90	180		1, 241	412	444	187	797	225
Reporting age. Under 25 years. 25 to 34 years.	175, 816 3, 507	180, 009 6, 310 41, 235	142, 452 1, 261	158, 982 156, 825 3, 205	132, 532 128, 655 1, 137	148, 794 146, 736 2, 997	14, 185 13, 707 124	10, 188 10, 089 268	1, 656 1, 526 145	2, 424 2, 370 292	33, 078 31, 838 2, 101	27, 226 26, 814 2, 753	18, 743 13, 300 660	12, 294 12, 107 974	19, 335 18, 538	14, 932 14, 707 1, 779
35 to 44 years	27, 052 47, 731 45, 275	48, 906 44, 917	15, 213 36, 973 40, 135	28, 520 41, 199 41, 243	13, 405 32, 655 35, 981	26, 060 38, 250 38, 710	1,808 4,318 4,154	2, 460 2, 949 2, 524 1, 413	447 454 280	780 625 389	11, 992 10, 304 4, 800	11, 020 7, 082 3, 285	4,704 4,429 2,138	5, 024 3, 501	1,432 7,198 5,875	6, 902 3, 581
65 years and over Not reporting age	32, 543 19, 108 5, 635	30, 917 13, 724 2, 623	30, 527 18, 343 4, 265	29, 394 13, 204 2, 157	28, 141 17, 336 3, 877	27, 981 12, 720 2, 058	2,386 1,007 388	1,413 475 99	139 61 180	192 83 54	1,877 704 1,240	1, 331 437 412	919 351 443	1, 653 687 268	2, 722 958 353 767	1, 632 644 169
Colored farm opera- tors, total	316	663	270	628	246	596	24	32	8	3	43	32	20	187	797	225
Reporting age. Under 25 years. 25 to 34 years.	310 3 19	050 19 94	265 1 13	616 15 86	242 1 13	584 14 80	23	32 1 6	3	2 1 1	42 2	32 3	10 10	22 22 2	23 23 1	10 10 1
35 to 44 years 45 to 54 years 55 to 64 years 65 years and over	63 87 76	154 158 125	44 80 67	145 147 123	88 78 61	135 135 122	6 7 6	10 12 1	1 2		18 5	0 11 2	11 3	6 4 9	5 7 2	1 5 2
Not reporting age	62 6	100	60 5	100 12	56 4	98 12	1	2		1	2		1	1	í	1

1930 figures are for "cash tenants" only, while 1920 figures are for "cash," "standing renters," and "unspecified." 1930 figures are for tenants other than those designated as "cash," while 1920 figures are for share, share-cash, and eroppers only.

TABLE 7.—FARM OPERATORS, BY AGE, COLOR, AND TENURE, BY DIVISIONS AND STATES: 1930 AND 1920—Con. [Statistics for 1930 relate to April 1, and for 1920 to January 1. See Table 11 for croppers in the South. "White" includes Moxicans and Hindus. "Oelored" includes Nogroes, Indians, Chinese, Japanese, and all other nonwhite races]

				gross, rnu	OWNE						-		TENA	NTS		
DIVISION OR STATE, AGE,	TOT	AL	.All ov	vners	Full o	wners	. Part o	wners	МКИМ	GERS	All te	ants	Cas	h 1	Oth	or 2
	1080	1020	1930	1920	1930	1920	1980	1920	1930	1920	1980	1920	1930	1920	1980	1920
WEST NORTH CENTRAL MINNESOTA																
All farm operators Reporting ago Under 25 years 25 to 34 years 35 to 44 years 45 to 54 years 56 to 64 years 66 years and over Not reporting ago	185, 255 170, 762 4, 380 82, 731 48, 400 43, 045 32, 394 18, 704 5, 493	178, 478 176, 130 6, 645 40, 281 45, 340 42, 790 29, 376 11, 698 2, 339	126, 570 122, 940 1, 021 12, 195 20, 930 34, 137 28, 341 17, 316 3, 630	182, 744 181, 091 2, 154 20, 828 33, 496 36, 787 26, 842 10, 984 1, 653	97, 878 94, 976 810 8, 536 21, 275 25, 871 23, 107 15, 287 2, 002	112, 880 111, 420 1, 744 10, 403 27, 707 31, 438 23, 947 10, 190 1, 451	28, 692 27, 964 211 3, 659 8, 655 8, 266 5, 144 2, 029 728	10, 864 19, 662 410 4, 425 5, 780 5, 840 2, 806 704 202	1, 047 978 60 294 208 207 81 32 74	1, 596 1, 563 188 562 411 256 107 39	57, 698 55, 840 3, 802 20, 242 18, 276 8, 701 3, 972 1, 356 1, 789	44, 138 43, 485 4, 803 18, 801 11, 442 5, 747 2, 427 075 653	28, 242 22, 548 1, 152 8, 252 7, 544 9, 440 1, 559 601	16, 787 16, 526 1, 387 6, 983 4, 505 2, 315 901 285 201	84, 396 33, 301 2, 150 11, 900 10, 732 5, 261 2, 413 755 1, 095	27, 861 26, 959 2, 916 11, 908 6, 847 3, 432 1, 466 390 392
White farm operators, total. Reporting ago Under 25 years 25 to 34 years 45 to 54 years 46 to 54 years 65 years and over Not reporting age	185, 010 170, 526 4, 385 32, 700 48, 442 42, 988 32, 341 18, 670 5, 484	178, 271 175, 036 6, 641 40, 251 45, 299 42, 728 20, 330 11, 678 2, 835	126, 370 122, 747 1, 017 12, 174 20, 888 34, 092 28, 292 17, 284 8, 623	182, 567 180, 916 2, 151 20, 802 33, 453 86, 732 26, 809 10, 909 1, 651	97, 706 94, 811 806 8, 520 21, 241 25, 832 23, 152 15, 200 2, 895	112, 721 111, 272 1, 741 16, 879 27, 070 31, 390 23, 916 10, 176 1, 449	28, 664 27, 036 211 3, 654 8, 647 8, 200 5, 140 2, 024 728	19, 846 10, 644 410 4, 428 5, 783 5, 842 2, 803 703 202	1, 047 978 00 294 208 207 81 32 74	1, 502 188 502 411 255 107	57, 593 55, 806 3, 302 20, 282 18, 201 8, 689 3, 908 1, 354 1, 787	44, 109 43, 458 4, 302 18, 887 11, 435 5, 741 2, 423 670 651	23, 221 22, 529 1, 152 8, 245 7, 540 3, 433 1, 559 600 692	16, 768 16, 508 1, 380 0, 082 4, 590 2, 310 958 282 260	34, 372 33, 277 2, 150 11, 987 10, 721 5, 250 2, 400 1, 005	27, 341 26, 950 2, 916 11, 905 6, 845 3, 431 1, 465 388 391
Colored farm operators, total. Reporting age. Under 25 years. 25 to 34 years. 45 to 44 years. 45 to 54 years. 65 to 64 years. 65 years and over. Not reporting age.	245 236 4 81 57 57 53 84	207 203 4 30 50 62 37 20	200 193 4 21 42 45 40 32 7	177 175 3 20 43 55 33 18	172 105 4 10 84 80 45 27 7	159 157 3 24 87 48 31 14 2	28 28 5 8 0 4	18 18 20 7 7 2		1	45 43 10 15 12 4 2 2	29 27 1 4 7 0 4 5	91 10 7 4 7 1 2	10 18 1 5 5 8 3	24 24 3 11 5 4 1	10 9 3 2 1 1 2 1
All farm operators Reporting age. Under 25 years 25 to 34 years 35 to 44 years 45 to 54 years 55 to 64 years 05 years and over Not reporting age.	214, 928 208, 463 7, 284 43, 035 50, 801 40, 142 34, 061 18, 140 6, 465	213, 439, 210, 705, 0, 805, 55, 121, 50, 282, 48, 502, 28, 609, 12, 230, 2, 734	111, 838 107, 941 700 8, 351 24, 005 82, 160 26, 843 15, 882 3, 392	121, 888 120, 322 1, 505 16, 216 31, 824 36, 136 23, 708 10, 844 1, 566	86, 972 82, 557 503 5, 278 16, 000 23, 704 22, 806 14, 400 2, 715	99, 008 97, 702 1, 013 11, 348 24, 240 29, 714 21, 280 10, 142 1, 300	26, 061 25, 384 197 3, 073 7, 015 8, 360 4, 447 1, 380	22, 880 22, 620 402 4, 868 7, 675 6, 421 2, 562 702 260	1, 980 1, 841 204 597 478 318 170 68	2, 420 348 842 620 423 154	84, 087 82, 318 16, 064 7, 042 2, 100	89, 064 87, 954 8, 012 88, 063 28, 838 12, 034 4, 057 1, 350 1, 110	45, 978 44, 708 2, 410 15, 100 15, 318 7, 633 3, 183 998 1, 270	47, 057 46, 447 3, 325 20, 483 13, 154 0, 307 2, 430 748 610	55, 637, 53, 978 3, 964 18, 927 17, 000 9, 031 8, 859 1, 192 1, 664	42, 007 41, 507 4, 087 17, 580 10, 684 5, 727 2, 227 602 500
White farm operators, total Reporting ago. Under 25 years 25 to 34 years 35 to 44 years 45 to 54 years 55 to 64 years 65 years and over Not reporting ago.	914, 774 208, 313 7, 274 43, 015 50, 770 49, 112 34, 021 18, 121 0, 461	55, 114 56, 262 48, 558 28, 593 12, 208	111, 231 107, 842 695 8, 941 23, 985 32, 142 26, 814 15, 805 3, 380	121, 814 120, 251 1, 505 16, 211 31, 818 36, 112 28, 784	85, 182 82, 470 490 5, 270 10, 070 23, 778 22, 873 14, 480 2, 712	98, 948 07, 645 1, 013 11, 845 24, 244 20, 697 21, 226 10, 120 1, 808	26, 049 25, 372 190 3, 071 7, 915 8, 904 4, 441 1, 885 077	22, 866 22, 000 402 4, 860 7, E74 0, 415 2, 558 701 260	170	2, 428 848 842 020 422 154 42	84, 077 82, 307 10, 652 7, 031 2, 188	89,030 87,920 8,011 88,061 28,824 12,024 4,655 1,345 1,110	45, 950 44, 680 2, 415 15, 158 15, 313 7, 627 8, 170 907 1, 270	47, 041 46, 431 3, 824 20, 481 13, 150 6, 302 2, 429 745 610	55, 604 53, 941 3, 960 18, 919 16, 904 9, 925 3, 852 1, 663	41, 989 41, 489 4, 687 17, 580 10, 674 5, 722 2, 226 000 500
Colored farm operators, total. Reporting age	150 10 20 81 30 40	100 1 7 20 31	5	71 5	90 87 4 8 20 16 28 16	60 57 8 5 17 10 22 8	1 2 2 0	14 14 2 1 0 4 1		1	52 51 5 10 11 12 11 2	84 34 1 2 14 10 2 5	10 1 2 5	1	32 4	18 18 10 5 1 2
MISSOURI							aw 000				DO 074	75, 727	18, 962	22, 487	70, 114	53, 240
All farm operators Reporting age Under 25 years 25 to 34 years 45 to 44 years 45 to 54 years 55 to 64 years 56 years and over Not reporting age	10,604 30,392	250, 901 12, 934 52, 622 62, 399 59, 523 44, 405 28, 108	165, 318 161, 322 2, 030 14, 902 83, 135 40, 754 38, 705 31, 616 3, 906	185, 080 182, 856 4, 855 26, 412 42, 113 46, 793 37, 874 25, 309 2, 174	197, 989 124, 734 1, 465 10, 019 22, 851 30, 100 31, 978 28, 821 3, 255	152,012 3,215	30, 588 505 4, 978 10, 784 10, 654 6, 817	1, 140 6, 041 9, 206 7, 985 4, 150	1,444 76 311 414 353 3 201	1 2, 204 1 195 1 580 1 002 2 476 1 220 7 115	87, 168 8, 495 24, 089 23, 574 16, 713 9, 640 4, 648	74, 031 8, 384 25, 621 10, 684 12, 255 6, 305 2, 682	18, 534 1, 311 4, 900 5, 265 8, 617 2, 158 1, 283	22, 220 1, 999 7, 173 5, 981 3, 910	08, 634 7, 184 19, 189 18, 309 13, 090 7, 491 3, 365	53, 240 52, 711 6, 385 18, 448 13, 703 8, 346 4, 150 1, 680 529
White farm operators, total	250, 076 244, 153 10, 047 88, 376 55, 802 56, 471 47, 700 35, 751	257, 244 12, 860 52, 280	164, 148 160, 178	183, 886 181, 269 4, 329 20, 280 41, 803 46, 395 37, 421 24, 965	127, 174 123, 036 1, 462 9, 083 22, 262 20, 022 31, 701 28, 546 3, 238	150, 742 3, 105 19, 382 32, 720 38, 504 33, 340 23, 520	30, 245 562 4, 965 10, 717 10, 556 0, 718 2, 786 78	30, 517 1, 136 6, 906 7, 9, 13 7, 83 1, 43 1, 43 2, 82	7 1, 42 1 7 1 31 7 41 1 34 2 10 8 8 2 10	0 2, 150 0 100 0 583 1 580 6 450 0 210 4 110	82, 540 7, 942 23, 130 22, 411 15, 647 0, 033 4, 380 1, 850	2, 50	18, 346 1, 207 4, 874 5, 231 8, 578 2, 112 1, 253	22, 017 1, 003 7, 136 5, 937 3, 847 2, 125	64, 203 6, 645 18, 256 7 17, 180 7 12, 069 2 6, 920 0 3, 138	18, 279 13, 454 8, 100 4, 017 1, 615

^{1 1930} figures are for "cash tenants" only, while 1920 figures are for "cash," "standing renters," and "unspecified."
1 1930 figures are for tenants other than those designated as "cash," while 1920 figures are for share, share-cash, and croppers only.

TABLE 7.—FARM OPERATORS, BY AGE, COLOR, AND TENURE, BY DIVISIONS AND STATES: 1930 AND 1920—Con. [Statistics for 1930 relate to April 1, and for 1920 to January 1. See Table 11 for croppers in the South. "White" includes Mexicans and Hindus. "Colored" includes Negroes, Indians, Chinese, Japanese, and all other nonwhite races]

				ve de la companya	OWNE	ns							TENA	NTS	en de la companya de La companya de la co	nichten, son Monge, agnoringene Petron ann Sitterature versterst
DIVISION OR STATE, AGE,	тот	AL	All ov	vners	Full o	wners	Part o	wners	MANA	GERS	All te	nants	Cas	h t	Oth	er 1
	1030	1920	1930	1920	1930	1920	1980	1920	1930	1920	1930	1920	1930	1920	1930	1990
West North Central— Continued														eminopies in an a		MANAGE STREET, MANAGE
MISSOURI—Continued Colored farm opera-				:												
Consist tarm opera- tors, total	5, 861 5, 781 559 1, 017 1, 321 1, 348 936 600 80	3, 896 2, 747 74 336 556 722 026 433 79	1, 170 1, 144 6 57 155 276 315 335 26	1, 644 1, 507 26 126 250 398 453 344 47	815 708 30 88 178 217 270	1, 305 1, 270 20 80 182 204 370 315 35	355 346 3 3 21 67 98 98 50	839 327 6 37 68 104 83 20 12	20 18 3 6 5 8	48 45 1 7 13 10 7 1 3	4, 071 4, 019 553 059 1, 163 1, 000 616 262 52	1, 134 1, 105 47 203 203 308 166 88 20	188 188 14 26 34 39 45 30	909 203 6 34 44 63 33 23 6	4 483 4,431 539 933 - 1,129 1,027 571 232 52	985 902 41 100 249 245 133 05
All farm operators Reporting ago	77, 975 75, 516 3, 206	77, 600 76, 023	50, 105 48, 580	58, 017 56, 354	23, 807 22, 986	34, 051 33, 080	26, 298 25, 594	92, 866 22, 674	470 434	855 845	97, 400 20, 502	19, 918 19, 724	2, 927 2, 152	9, 084 2, 037	95, 178 24, 350	17, 834 17, 687
Under 25 years	3, 206 15, 860 20, 371 19, 110 11, 733 5, 236 2, 450	3, 668 20, 176 23, 122 17, 201 9, 468 3, 108 767	881 6, 475 12, 243 14, 662 9, 730 4, 589 1, 525	1, 244 11, 166 17, 941 14, 639 8, 429 2, 935 563	468 2, 451 4, 838 6, 477 5, 405 3, 347 821	700 5, 754 9, 885 9, 027 5, 940 2, 365 371	413 4, 024 7, 405 8, 185 4, 325 1, 242 704	535 5, 412 8, 056 5, 612 2, 480 570 102	434 52 145 120 71 32 14	845 130 823 197 138 47 10	26, 502 2, 273 0, 240 8, 008 4, 377 1, 071 633 808	10, 724 2, 294 8, 087 4, 084 2, 514 002 253 104	105 603 671 443 228 102 75	208 706 545 302 159 57 47	2, 108 8, 637 7, 337 3, 934 1, 743 631 823	2, 080 7, 921 4, 439 2, 212 833 196 147
White farm operators, total Reporting ago	77, 174 74, 752	77, 147 76, 390	49, 481 47, 983	56, 448 55, 894	23, 289 22, 402	33, 627 33, 263	26, 192 25, 491	22, 631	470 434	853 843 130	27, 223 26, 335 2, 268	19, 846 19, 653 2, 285	9, 164 2, 092	2, 047 2, 001	25, 059 21, 243	17, 799 17, 652
Reporting age Under 25 years 25 to 34 years 35 to 44 years 45 to 54 years 56 to 64 years 65 years and over Not reporting age	3, 101 15, 714 20, 225 18, 932 11, 570 5, 111 2, 422	3, 640 20, 103 22, 080 17, 170 9, 351 3, 137 757	871 0, 387 12, 148 14, 514 0, 502 4, 471 1, 408	1, 225 11, 111 17, 820 14, 530 8, 318 2, 881 554	450 2, 381 4, 700 0, 303 5, 284 3, 230 707	8, 036 5, 830	412 4,006 7,382 8,151 4,308 1,232 701	532 5, 408 8, 042 5, 603 2, 470 507	52 145 120 71 32 14 36	130 322 106 138 47 10 10	2, 208 0, 182 7, 957 4, 347 1, 955 620 888	2, 285 8, 670 4, 964 2, 502 986 246 193	102 583 650 435 221 101 72	203 757 536 205 157 53 46	2, 166 8, 500 7, 307 8, 912 1, 734 525 818	2, 082 7, 913 4, 428 2, 207 829 193 147
Colored farm operators, total Reporting ago Under 25 years 25 to 34 years 35 to 44 years 45 to 54 years 55 to 64 years 65 years and over Not reporting ago	801 704 15 140 146 178 154 125 37	543 533 28 73 142 112 117 01	694 597 10 88 95 148 138 118	469 400 19 55 121 100 111 54	518 404 0 70 72 114 121 108 24	51 107	106 103 1 18 23 34 17 10	45 43 3 4 14 0 10		9 2 1 1	177 167 58 58 51 30 16 7	79 71 9 17 20 12 6	63 60 30 20 21 8 7	87 36 55 57 57 57 57	114 107 23 35 30 22 0	35 4 8 11 5 4
SOUTH DAKOTA								•		*******		*	3		(*****
All farm operators Reporting ago. Under 25 years 25 to 34 years 35 to 44 years 45 to 54 years 56 to 64 years 66 years and over Not reporting ago.	88, 167 80, 347 3, 830 17, 824 23, 658 18, 868 11, 007 5, 504 2, 810	74, 037 73, 703 8, 946 21, 374 21, 177 15, 109 8, 791 3, 309 034	5, 258 11, 046 12, 880 8, 735 4, 754	47, 815 47, 226 1, 091 9, 671 14, 111 11, 833 7, 550 2, 004 580	29, 379 21, 595 308 1, 943 4, 804 5, 800 5, 132 3, 518 777	26, 864		20, 562 20, 362 628 4, 941 6, 750 4, 886 2, 520 728 200	484 424 39 141 111 84 30 19	781 7722 116 280 197 124 41 14	87, 094 85, 756 2, 712 12, 425 11, 601 5, 895 2, 332 701 1, 308	26, 041 25, 705 2, 730 11, 423 6, 860 3, 140 1, 104 331 836	6, 606 6, 867 2, 945 2, 136 1, 178 486 221 230	5, 881 5, 701 463 2, 428 1, 706 775 308 111	30, 488 29, 389 2, 367 10, 424 0, 465 4, 717 1, 846 570 1, 000	80, 180 10, 914 2, 276 8, 993 5, 163 2, 374 886 220 246
White farm operators, total. Reporting age. Under 25 years. 26 to 34 years. 35 to 44 years. 46 to 54 years. 65 years and over. Not reporting age.	80, 417 77, 607 3, 236 17, 288 23, 032 18, 205 10, 633 5, 243 2, 720	78, 025 72, 118 3, 880 21, 084 20, 775 14, 745 8, 525 3, 100 907	41, 953 515 4, 854 11, 449 12, 381 8, 310 4, 444	2,704	80, 302 19, 590 243 1, 594 4, 360 5, 432 4, 741 3, 220 712		23, 021 22, 363 272 3, 260 7, 080 6, 040 3, 560 1, 224 658	90, 487 20, 237 524 4, 903 0, 725 4, 860 2, 506 719 200	447 417 38 139 109 82 30 19	771 762 115 275 194 124 41 13	86, 647 85, 327 2, 683 12, 295 11, 474 5, 802 2, 203 780 1, 320	25, 904 25, 671 2, 720 11, 38a 6, 833 3, 120 1, 180 323 333	6, 479 0, 245 336 1, 967 2, 998 1, 148 480 216 234	5, 807 5, 718 460 2, 409 1, 684 760 300 105	30, 168 20, 082 2, 347 10, 328 0, 376 4, 651 1, 814 1, 086	80, 097 19, 853 2, 209 9, 077 5, 149 2, 360 880 218 214
Colored farm operators, total	2, 740 2, 050 100 536 028 603 404 321	1, 612 1, 585 57 290 402 361 206 209 27	407 508 425	1, 465 1, 441 46 248 303 332 252 200 24	2, 070 2, 005 65 849 444 458 801 208	1, 340 1, 316 42 210 320 336 238 191 24	5	195 125 4 38 34 20 14 0	77 77 11 22 22	10 10 1 5 3	447 420 20 1300 127 03 30) 11 18	187 134 10 87 86 29 14 8	197 122 0 34 38 30 5 5	74 73 19 22 15 6	890 307 20 96 89 63 33 61	63 61 15 14 14 6
NEBRASKA All farm operators	120, 458	124, 417	67, 418	69, 672	43, 801	50, 585	24, 117	19, 107	1,020	1, 315	61, 020	53, 430	19, 728	18, 121	48, 202	40.409
Reporting ago Under 25 years 25 to 34 years 35 to 44 years 45 to 54 years 55 to 64 years 65 years and over Not reporting ago	125, 541 6, 285 28, 808 35, 688 28, 290 17, 671 8, 787 3, 917	122, 902 7, 218 34, 956 33, 503 25, 439 15, 786 6, 000 1, 515	65, 385 600 6, 702 17, 324 19, 223 13, 854 7, 502 2, 033	68, 810 1, 158 11, 730 19, 250 18, 555 12, 005 5, 218 856	41, 881 395 3, 392 9, 175 12, 038 10, 395 0, 480 1, 420	49, 879 689 7, 105 13, 167 13, 700	23, 504 205 3, 370 8, 149 7, 185 3, 459 1, 076 013	18, 037 460 4, 625 0, 083 4, 795 2, 415 550 170	7, 045 00 315 250 173 74 25 75	1, 316 1, 280 108 403 344 218 90 33 29	59, 211 5, 529 21, 731 18, 105 8, 903 3, 743 1, 200 1, 800	52, 800 5, 862 22, 823 13, 909 6, 666 2, 791 740 630	12, 352 813 4, 291 3, 960 1, 993 926 309 370	12, 936 1, 080 5, 346 3, 750 1, 725 770 250 185	46, 859 4, 716 17, 440 14, 145 6, 910 2, 817 831 1, 433	40, 809 80, 864 4, 782 17, 477 10, 159 4, 041 2, 013 493 445

^{1 1030} figures are for "cash tenants" only, while 1920 figures are for "cash," "standing renters," and "unspecified." 2 1030 figures are for tenants other than those designated as "cash," while 1920 figures are for share, share cash, and croppers only.

TABLE 7.—FARM OPERATORS, BY AGE, COLOR, AND TENURE, BY DIVISIONS AND STATES: 1930 AND 1920—Con. [Statistics for 1930 relate to April 1, and for 1920 to January 1. See Table 11 for croppors in the South. "White" includes Mexicans and Hindus. "Colored" includes Negroes, Indians, Chinese, Japanese, and all other nonwhite races]

	bereicht der er der er der der der der der der d		-100	3-4-0,	owne						•	7	TENA	NTS		
DIVISION OR STATE, AGE,	TOT	AL .	All ow	vuers	Full ov	vners	Part o	wners	MANA	GERS	All ter	nants	Cas	lı i	Oth	or 2
	1950	1920	1980	1920	1930	1920	1980	1920	1980	1920	1930	1920	1930	1920	1930	1920
West North Central— Continued		-														
NEBRASKA-Continued	. [i					
White farm operators, total	120, 188 125, 279 6, 274 28, 782 35, 611 28, 224 17, 623 8, 765 3, 909	124, 038 122, 523 7, 209 34, 880 33, 361 25, 371 15, 743 6, 959 1, 510	67, 269 65, 238 65, 238 6, 750 17, 290 19, 181 13, 821 7, 544 2, 031	69, 418 68, 565 1, 153 11, 685 19, 179 18, 500 12, 868 5, 180 853	48, 164 41, 746 388 3, 381 0, 143 11, 000 10, 367 6, 408 1, 418	50, 352 40, 669 685 7, 073 13, 110 13, 712 10, 456 4, 633 683	24, 105 23, 402 204 8, 300 8, 147 7, 182 3, 454 1, 076 613	19, 066 18, 806 468 4, 612 6, 069 4, 788 2, 412 547 170	1, 020 945 99 315 259 173 74 25 75	1, 311 1, 282 108 402 342 217 90 33 20	60, 899 59, 090 6, 523 21, 717 18, 002 8, 870 3, 728 1, 100 1, 803	58, 304 52, 670 5, 858 22, 793 13, 840 6, 654 2, 785 746 628	12, 678 12, 305 811 4, 285 3, 945 1, 979 919 386 373	18, 064 12, 880 1, 078 5, 334 3, 718 1, 710 777 254 184	48, 221 46, 701 4, 712 17, 432 14, 117 0, 891 2, 809 830 1, 430	40, 240 39, 706 4, 780 17, 459 10, 122 4, 035 2, 008 492 444
Colored farm operators, total Reporting ago Under 25 years 25 to 34 years 35 to 44 years 45 to 54 years 55 to 64 years 65 years and over Not reporting ago	270 202 14 20 77 75 48 22 8	384 379 9 70 142 08 43 41 5	149 147 8 12 34 42 33 18	254 251 5 45 71 55 37 38	187 185 7 11 32 89 28 18 2	213 210 4 32 57 48 34 35 3	12 12 1 1 1 2 3 5	41 41 13 14 7 8 3		4 4 1 2 1	121 115 0 14 43 33 15 4	128 124 4 30 69 12 0 3	50 47 2 0 15 14 7 3	57. 50. 2. 12. 32. 0. 2. 2.	71 68 4 8 28 19 8 1	69 08 2 18 37 6 4 1
KANSAS						an A10	- W 011		224	4 40.	W 0 000	22 821		10 500	ro 400	F4 110
All farm operators Reporting age Under 25 years 25 to 34 years 35 to 44 years 45 to 54 years 55 to 64 years 65 years and over Not reporting age	166, 042 162, 184 7, 473 30, 074 41, 011 38, 006 28, 230 17, 384 3, 858	165, 286 163, 309 8, 518 80, 035 42, 294 35, 987 24, 650 12, 825 1, 977	94, 762 92, 551 834 7, 981 20, 572 26, 148 22, 057 14, 950 2, 211	97, 090 95, 881 1, 391 12, 754 24, 127 20, 224 20, 135 11, 250 1, 209	57, 161 55, 582 884 3, 164 9, 144 14, 401 15, 593 12, 806 1, 509	65, 640 04, 725 713 6, 178 14, 051 17, 916 15, 864 10, 003	37, 611 36, 969 450 4, 817 11, 428 11, 057 6, 404 2, 153 642	31, 450 31, 156 678 6, 570 10, 076 8, 308 4, 271 1, 247 204	954 890 83 241 259 108 97 43 04	1, 495 1, 471 165 431 431 255 137 52 24	70, 326 68, 743 6, 556 21, 852 20, 181 11, 600 6, 082 2, 382 1, 583	68, 701 65, 957 6, 962 25, 850 17, 730 9, 508 4, 378 1, 523 744	11, 867 11, 580 676 3, 096 3, 607 2, 218 1, 329 660 271	12, 582 12, 421 770 4, 333 3, 708 2, 106 1, 046 449 161	58, 460 57, 157 5, 880 18, 750 16, 574 0, 472 4, 753 1, 722 1, 312	54, 119 53, 536 6, 183 21, 517 14, 028 7, 402 3, 332 1, 074 583
White farm operators, total	165, 006 101, 162 7, 439 20, 963 40, 780 37, 749 28, 017 17, 214 3, 844	164, 048 102, 088 8, 491 38, 840 42, 017 35, 670 24, 433 12, 634 1, 960	25, 990 21, 905 14, 821	96, 297 95, 103 1, 382 12, 669 23, 968 20, 014 19, 976 11, 094 1, 194	56, 770 55, 207 380 3, 143 9, 089 14, 401 15, 502 12, 692 1, 563	65, 081 04, 174 709 6, 125 13, 051 17, 788 15, 733 0, 808	37, 385 30, 745 450 4, 798 11, 370 11, 589 0, 403 2, 120 040	\$1,216 \$0,029 673 6,644 10,017 8,226 4,243 1,226 287	048 880 83 230 250 167 94 41	1, 477 1, 453 105 420 420 247 130 50	69, 908 68, 830 6, 520 21, 783 20, 059 11, 592 6, 018 2, 352 1, 578	66, 274 65, 532 6, 047 25, 745 17, 620 9, 409 4, 321 1, 400 742	11,786 11,515 608 3,088 3,585 2,203 1,317 654 271	19, 458 12, 208 777 4, 307 3, 075 2, 074 1, 020 436 160	58, 122 50, 815 5, 858 18, 695 16, 474 9, 389 4, 701 1, 608 1, 307	53, 816 53, 234 6, 170 21, 438 13, 945 7, 335 3, 292 1, 054 582
Golored farm operators, total Reporting age. Undor 25 years. 25 to 34 years. 35 to 44 years. 45 to 54 years. 56 to 64 years. 65 years and over. Not reporting age.	257 210	1, 238 1, 221 24 195 277 317 217 191	599 4 40 107 168 152 138	798 778; 95 85 159 210 150 150	381 375 4 21 55 90 01 114 6	559 551 4 53 100 128 131 135	10 52 68 61	1 28	2 2 1 3	5 2 8 1	418 413 30 09 122 98 64 30	427 425 15 105 116 90 57 83	71 71 8 8 22 15 12 6	32 17	52	\$08 302 13 79 88 67 40 20
SOUTH ATLANTIC		:									* 					
All farm operators Reporting age Under 25 years 25 to 34 years 35 to 44 years 45 to 64 years 55 to 04 years 65 years and over Not reporting age	2, 257 1, 328 2, 257 2, 377 1, 872 1, 371	9, 073 444 1, 014 2, 300 2, 307 1, 820 1, 028	6, 100 78 544 5, 1, 311 7, 1, 607 6, 1, 458 1, 110	5,899 117 775 1,298 1,572 1,321 816	1,382	10 706 1, 217 1, 486 1, 278	435 151 151 108 3 70	316 11 00 8: 8: 8: 4: 2:	159	0 140 8 8 3 24 3 87 4 42 6 23	170 745 800	319 1,115 1,030 783 481 200	477 16 97 144 107 70 43	045 44 144 173 134	160 648 740 629 2 328	276 971 857 649 379 158
White farm operators total age. Reporting age. Under 25 years. 25 to 34 years. 35 to 44 years. 46 to 64 years. 55 to 64 years. 65 years and over. Not reporting age.	8, 900 8, 670 24 1, 24 2, 078 2, 148 1, 700 1, 25	9, 111 400 1, 781 3, 2, 150 3, 2, 150 1, 675	5, 745 526 1, 246 1, 506 2, 1, 36 2, 1, 036	5,546 112 744 1,229 1,467 1,237	5, 371 66 473 1, 112 1, 412 1, 800 1, 008	5, 28: 100 68: 1, 160 1, 400 1, 20 3 73	1 87: 0 5: 0 13: 0 9: 1 6:	1 26 1 1 2 6 2 6 1 6 1 3	5 14 2 3 0 3 0 4 7 3 6 1	8 131 2 122 8 2 2 2 9 33 1 33 4 22 4 24	7 2, 701 3 163	1,018 1,018 6 898 6 658	428 11 9: 12- 3 9: 2 6: 4	5 579 5 40 1 185 4 15 6 11 0 90 1 4	2, 300 148 2 500 7 06 2 51 3 27 5 16	2,859 248 881 736 7541 4 319 7 134
Colored farm operators, total	80° 78° 17° 17° 17° 17° 12° 10° 11° 12° 12° 12° 12° 12° 12° 12° 12° 12	4 86 0 3 8 13 0 21 0 24 3 15 9 8	2 36 6 3 1 0 6 4 10 3 9 6 8	7 353 3 E 9 31 7 69 1 102 7 84 0 59 6 5	303 5 11 14 5 5 8 8 8 7	30 30 30 30 30 30 30 30 30 30 30 30 30 3	3 6 4 2 2 7 1 6 1 7 1 6 7	4 6 0 0 9 1 4 1 5 0	0 1 1 0 2 2 9 7 2	9 1 7 1 4 3 2 12	3 400 - 15 4 10 9 12 - 6 3	0 40 3 8 5 10 6 13 5 13 4 6	5 1 2 7 7 0 1 9	2 6	6 34 4 1 2 4 6 8 22 13 9 8	8 430

^{1 1030} figures are for "cash tonants" only, while 1920 figures are for "cash," "standing ronters," and "unspecified." 1930 figures are for tonants other than those designated as "cash," while 1920 figures are for share, share-cash, and croppers only.

Table 7.—FARM OPERATORS, BY AGE, COLOR, AND TENURE, BY DIVISIONS AND STATES: 1930 AND 1920—Con.

[Statistics for 1930 relate to April 1, and for 1920 to January 1. See Table 11 for croppers in the South. "White" includes Mexicans and Hindus. "Colored" includes Negroes, Indians, Chinese, Japanese, and all other nonwhite races]

				roes, mo	OWNE								TENA	NTS		AND THE PROPERTY OF THE PROPER
DIVISION OR STATE, AGE,	TOT	AL.	All ow	ners	Full o	wners	Part o	wners	MANA	GERS	All te	nants	Cas	ի 1	Oth	er 2
	1930	1920	1980	1920	1930	1920	1930	1920	1930	1920	1980	1920	1930	1920	1930	1920
SOUTH ATLANTIC—Con. MARYLAND All farm operators Reporting age Under 25 years 25 to 34 years 35 to 44 years 45 to 54 years 55 to 64 years 65 years and over Not reporting age	43, 203 41, 636 819 5, 333 9, 828 10, 754 8, 928 5, 974 1, 667	47, 908 47, 828 1, 502 7, 841 11, 171 12, 470 8, 958 5, 380 580	30, 823 29, 814 227 2, 500 6, 302 8, 011 7, 433 5, 341 1, 009	32, 805 82, 430 487 3, 504 7, 126 0, 239 7, 301 4, 683	28, 833 27, 400 199 2, 235 5, 644 7, 279 6, 049 5, 004	30, 842 30, 400 428 3, 265 6, 031 8, 660 6, 958 4, 548	2, 490 2, 414 28 265 658 732 484 247 76	1, 063 1, 940 59 829 495 570 843 135	989 877 50 179 252 218 122 56	1, 262 1, 231 73 318 356 203 140 51	11, 441 10, 045 542 2, 654 3, 274 2, 525 1, 373 577 406	13, 841 13, 667 942 3, 929 3, 689 2, 944 1, 517 646 174	1, 842 1, 765 68 433 513 415 224 112 77	2, 792 2, 754 154 080 750 013 306 185	9, 599 9, 180 474 2, 221 2, 761 2, 110 1, 149 465 419	11, 049 10, 013 788 3, 243 2, 030 2, 831 1, 151 401
White farm operators, total Reporting age Under 25 years 25 to 34 years 35 to 44 years 45 to 54 years 55 to 64 years 55 years and over Not reporting age	\$7, 936 \$6, 571 711 4, 731 8, 723 9, 306 7, 811 5, 289 1, 305	41, 699 41, 190 1, 310 7, 027 9, 730 10, 720 7, 755 4, 648 500	27, 882 26, 943 211 2, 317 5, 761 7, 196 6, 645 4, 813 939	20, 256 28, 917 439 3, 296 6, 413 8, 104 6, 465 4, 120 330	25, 971 25, 098 189 2, 085 5, 227 0, 667 6, 293 4, 637 873	27, 751 27, 428 388 8, 027 6, 027 7, 753 6, 208 4, 025 323	1, 911 1, 845 22 232 534 529 352 176 68	1, 505 1, 489 51 209 386 441 247 95	819 768 47 160 226	1, 111 1, 085 68	9, 235 8, 860 453 2, 254 2, 736 1, 030 1, 062 425 375	11, 332 11, 197 812 3, 437 3, 017 2, 273 1, 178 480 135	1, 629 1, 505 59 305 405 360 101 95 64	2, 894 2, 365 138 618 630 507 303 163 29	7, 608 7, 295 894 1, 859 2, 271 1, 570 871 830 811	8, 938 8, 832 674 2, 819 2, 381 1, 760 875 817 106
Colored farm operators, total Reporting age Under 25 years 25 to 34 years 35 to 44 years 45 to 54 years 55 to 64 years 65 years and over Not reporting age	5, 267 5, 005 108 602 1, 105 1, 448 1, 117 085 202	6, 200 6, 129 183 814 1, 441 1, 756 1, 203 732 80	2, 941 2, 871 16 183 541 815 788 528 70	3, 549 3, 513 48 298 713 1, 045 846 563 36	2, 362 2, 302 10 150 417 612 650 457 60	3, 091 3, 002 40 238 604 907 750 523	579 560 6 33 124 263 182 71	458 451 8 60 109 138 96 40	190 100 3 19 20 88 18 5	151 146 5 24 56 40 18	2, 206 2, 085 89 400 538 - 595 311 152 121	2, 509 2, 470 130 402 672 671 330 166 39	913 200 9 38 48 55 33 17 13	398 389 16 68 114 100 63 22 9	1, 993 1, 885 802 490 540 278 135 108	2, 111 2, 081 114 424 658 565 276 144 30
DIST. OF COLUMBIA All farm operators Reporting age Under 25 years 25 to 34 years 35 to 44 years 45 to 54 years 55 to 64 years 55 to 64 years 75 to 69 years and over Not reporting age	104 104 2 9 18 30 24 21	43	59 59 1 5 6 21 10	100 98 1 7 18 26 24 22 2	53 53; 5 5 18 10	91 80 1 5 10 25 21 21 21	6 6 3 3	9 9 2 2 1 3	21 21 20 4 4 2	19 14 2 4 4 2 2	24 24 1 2 3 5 10 3	85 84 3 11 21 26 21 2	28 23 1 2 3 4 10 8	77 76 3 8 20 24 10 2	1	8 8 1 2 2
White farm operators, total	9 17 25 20 20	184 176 4 19 39 49 41 24 8	51 51 5 6 17 7 15	91 89 1 7 17 22 22 22 20	46 46 1 5 5 15 13	83 81 1 5 15 21 19 20 2	5 5	8 8 2 2 2 1 3	20 20 2 2 8 4 4 2	18 13 14 4 2 2 2	22 22 1 2 3 4 9	75 74 3 11 18 23 17,	21 21 1 2 3 3 9 9	09 68 33 88 18 22 15 21	1	6 6 1 2
Colored farm operators, total Reporting age Under 25 years 25 to 34 years 85 to 44 years 45 to 54 years 55 to 64 years 65 years and over Not reporting age	11 11 	20 20 1 4 7 6 2		9 9 1 4 2 2	7 7 3 3 3	8 8 1 4 2 1	1 1 1	1 1	1	1 1	2 2	10 10 3 3 4	2 2 1 1	8 8 8 2 2 4		2 2
VIRGINIA All farm operators Reporting age. Under 25 years 25 to 34 years 85 to 44 years 45 to 54 years 55 to 64 years 65 years and over Not reporting age.	170, 610 165, 603 7, 041 21, 826 37, 022 42, 406 33, 168 24, 140 5, 007	186, 242 184, 022 7, 771 80, 120 45, 055 46, 183 81, 785 23, 108 2, 220	121, 104 117, 989 1, 667 10, 247 24, 493 32, 378 27, 702 21, 502 3, 115	186, 863 184, 870 2, 89; 16, 800 31, 752 36, 097 27, 014 20, 302 1, 493	104, 956 102, 186 1, 430 8, 605 20, 338 27, 204 24, 405 20, 102 2, 770	121, 454 120, 097 2, 375 14, 202 27, 422 31, 986 24, 806 10, 246 1, 357	16, 148 15, 803 228 1, 639 4, 155 5, 084 3, 297 1, 400 345	14, 909 14, 773 524 2, 604 4, 930 4, 111 2, 148 1, 056	1, 536 1, 470 76 283 424 341 253 03	9, 134 2, 08u 162 474 614 402 218 120 46	47, 970 46, 144 5, 298 11, 296 12, 105 0, 687 5, 213 2, 545 1, 82¢	47, 745 47, 063 4, 710 12, 840 12, 689 9, 594 4, 553 2, 677 682	7, 283 7, 048 393 1, 533 1, 004 1, 660 937 402 236	9, 647 9, 510 624 2, 298 2, 727 2, 108 1, 046 713	40, 687, 39, 006 4, 905 9, 763 10, 111 7, 988 4, 270 2, 053 1, 591	38, 098 37, 547 4, 086 10, 542 9, 062 7, 486 3, 507 1, 964 551
White farm operators, total Reporting age Under 25 years 25 to 34 years 35 to 44 years 45 to 54 years 55 to 64 years 65 years and over Not reporting age	130, 987 127, 136 5, 257 17, 254 28, 388 31, 678 25, 610 18, 949 3, 801	138, 458 136, 809 5, 771 23, 098 33, 572 33, 259 23, 860 17, 249 1, 647	96, 656 94, 092 1, 358 8, 611 19, 699 25, 195 21, 982 17, 247 2, 564	105, 414 104, 209 2, 288 13, 608 24, 721 27, 113 20, 016 15, 563 1, 205	85, 756 83, 438 1, 180 7, 277 16, 750 21, 920 19, 915 16, 396 2, 318	95, 984 94, 818 1, 903 11, 722 21, 892 24, 667 19, 655 14, 979 1, 116	10, 900 10, 654 178 1, 334 2, 949 8, 275 2, 007 851 246	9, 480 0, 391 385 1, 886 2, 829 2, 446 1, 261 584 80	1, 459 1, 395 70 274 409 316 236 90	1, 937 1, 894 146 435 501 439 194 119 43	32, 822 31, 649 3, 829 8, 369 8, 280 6, 167 3, 302 1, 612	31, 105 30, 706 3, 337 9, 055 8, 290 5, 701 2, 756 1, 567 399	5, 516 5, 329 319 1, 252 1, 530 1, 194 704 321	7, 000 6, 905 502 1, 773 2, 007 1, 423 704 490 95	27, 806 26, 320 3, 510 7, 117 6, 741 4, 973 2, 685 1, 291	24, 105 23, 801 2, 835 7, 282 6, 283 4, 278 2, 052 1, 071 304

^{1 1930} figures are for "eash tenants" only, while 1920 figures are for "eash," "standing renters," and "unspecified."
2 1930 figures are for tenants other than those designated as "eash," while 1920 figures are for share, share-eash, and croppers only.

Table 7.—FARM OPERATORS, BY AGE, COLOR, AND TENURE, BY DIVISIONS AND STATES: 1930 AND 1920—Con. [Statistics for 1930 relate to April 1, and for 1920 to January 1. See Table 11 for croppers in the South. "White" includes Mexicans and Hindus. "Colored" includes Negroes, Indians, Ohinese, Japanese, and all other nonwhite races]

					OWNE	RS					s) 		TENA	NTS	***************************************	
DIVISION OR STATE, AGE,	TOT.	AJ.	All ow	ners	Full or	vners	Part o	wners	MANA	GERS -	All ten	ants	Cas	h 1	Oth	3r \$
	1990	1920	1930	1920	1980	1920	1930	1920	1930	1920	1930	1920	1930	1920	1980	1920
SOUTH ATLANTIC—Con. VIRGINIA—Continued Colored farm operators, total	89, 678	47, 786	24, 448	30, 949	19, 200	25, 520	5, 248	5, 429	77	197	15, 148	16, 640	1, 767	2,847	13, 881	18, 993
Roporting ago Under 25 years 25 to 34 years 36 to 44 years 45 to 54 years 55 to 64 years 66 years and over Not reporting ago WEST VIRGINIA	38, 407 1, 784 4, 572 8, 634 10, 728 7, 558 6, 101 1, 206	47, 213 2, 000 7, 022 11, 483 12, 930 7, 919 6, 859 573	23, 807 309 1, 636 4, 794 7, 183 5, 720 4, 255 551	30, 661 611 3, 198 7, 031 8, 984 6, 098 4, 739 288	18, 748 259 1, 331 3, 585 5, 374 4, 400 3, 706 452	25, 270 472 2, 480 5, 530 7, 319 5, 211 4, 267 241	5, 14u 50 305 1, 206 1, 809 1, 230 549	5, 882 139 718 1, 501 1, 605 887 472 47	75 0 9 15 25 17 3	105 10 30 53 53 24 10	14, 405 1, 469 2, 927 3, 826 8, 520 1, 821 933 653	16, 857 1, 373 3, 786 4, 399 3, 893 1, 707 1, 110 285	1, 719 74 281 455 505 233 171 48	2, 611 122 525 720 685 342 217 36	12, 776 1, 395 2, 646 8, 370 8, 015 1, 585 762 CO5	13,746 1,251 3,260 3,679 3,208 1,455 893 247
All farm operators. Reporting age. Under 25 years 25 to 34 years 35 to 44 years 45 to 54 years 65 to 64 years 66 years and over. Not reporting age.	89, 641 80, 073 1, 930 0, 077 16, 894 20, 633 17, 561 13, 378 2, 568	87, 989 86, 320 2, 233 12, 457 21, 211 22, 076 10, 212 12, 140 060	66, 573 04, 505 702 5, 902 12, 782 17, 243 15, 461 12, 325 1, 978	78, 101 71, 335 1, 271 8, 504 16, 808 18, 843 14, 570 11, 218 706	60, 881, 58, 757, 72, 5, 345 11, 886 15, 526 14, 124 11, 654 1, 824	66, 220 65, 512 1, 091 7, 563 15, 184 17, 273 13, 635 10, 768	5, 992 5, 83b 64 047 1, 396 1, 725 1, 337 671 154	5, 881 5, 825 180 1, 001 1, 684 1, 570 941 447 58	721 077 32 134 189 100 100 47	1, 090 1, 058 52 250 322 250 119 59	15, 847 14, 801 1, 106 3, 551 3, 923 3, 224 1, 901 1, 006 646	14,098 13,036 010 3,643 4,021 2,977 1,517 802	7, 084 6, 855 308 1, 581 1, 905 1, 604 911 450 229	0,835 362 1,656 2,019 1,521 775	8, 963 7, 946 708 1, 970 2, 018 1, 620 1, 080 550 317	7, 171 7, 101 548 1, 987 2, 002 1, 456 738 370 70
White farm operators, total. Reporting age Under 25 years 25 to 34 years 35 to 44 years 46 to 54 years 65 years and over Not reporting age	89, 160 79, 600 1, 920 9, 631 16, 799 20, 510 17, 457 13, 283 2, 550	86, 785 85, 834 2, 223 12, 411 21, 102 21, 953 16, 007 12, 048 951	66, 200 64, 235 785 5, 961 12, 712 17, 154 15, 377 12, 246 1, 965	8, 532 16, 780 18, 751 14, 480	60, 253 58, 440 721 6, 318 11, 330 15, 442 14, 048 11, 580 1, 813	65, 854 05, 152 1, 087 7, 532 15, 106 17, 186 13, 544 10, 694	1,328 660	5, 844 5, 786 178 1, 000 1, 671 1, 565 936 430 58	32 134 188 102 108 47	1, 050 52 249 321 252 118 58	15, 236 14, 694 1, 168 3, 536 8, 89 8, 191 1, 972 900 542	14,005 18,846 906 3,630 4,001 2,950 1,406 800	7, 046 6, 819 398 1, 570 1, 890 1, 500 440 227	6,792 859 1,648 2,010 1,509 771 400	7,875 705 1,960 2,003 1,598 1,068	1, 982 1, 991 1, 441 728 305
Colored farm operators, total Reporting age Under 25 years 26 to 34 years 45 to 44 years 45 to 54 years 55 to 64 years 65 years and over Not reporting age	401 473 10 40 97 123 104 97	109 123 115	373 301 71 81 84 71	1 807 6 6 82 9 92 1 90 3 83	317 77 27 50 78	81 76 87 01 72	4 14 11	13		8 8 8 1 1 1 4 1 1	111 107: 3 15: 24: 30 19: 16: 4	93 90 4 13 20 27 18 8		5 43	3 71 3 10 10	47 1 5 5 11 11
NORTH CAROLINA All farm operators	279, 708	269, 768	141, 44	5 151, 876	115, 76	191, 843		10, 52 19, 30	9 64 2 59 1 2	928 2 880	197, 615 131, 203	117,458 115,630	31 8, 91	2 17.92	2 122, 20	97,714
Reporting age. Under 25 years. 25 to 34 years. 35 to 34 years. 45 to 64 years. 55 to 64 years. 65 years and over. Not reporting age.	51, 71, 63, 80, 04, 05, 42, 34, 20, 07,	17, 944 56, 720 60, 867 8 58, 748 0 40, 147 1 26, 740	2, 78 10, 62 81, 74 87, 50 28, 47	1 23,079 0 86,58 4 36,359 0 28,81 0 20,62	2, 186 12, 700 124, 513 20, 886 3 24, 39 7 18, 67	3, 297 18, 900 30, 907 31, 53 5 26, 244 1 19, 38	7 592 3,811 7,230 1 7,010	90 4,08 5,67 1 4,82 4 2,57 0 1,24	0 13 4 17 7 14 0 0	880 6 71 4 240 6 24- 2 190 1 80 3 41 6 30	35, 050 31, 878 26, 412 18, 770 5, 753	18, 678 32, 404 80, 045 22, 194 11, 244 6, 076	70 1 2, 27 2 2, 48 1 1, 92 5 98 6 48	5 1,47 4 4,72 4 4,71 1 3,04 4 2,13 4 1,24	1 17, 55 0 32, 78 5 29, 39 2 24, 49 4 12, 79 0 5, 26	5 27, 684 4 25, 327 1 18, 552 5 9, 111 0 4, 836
White farm operators total	202, 85 195, 96 14, 41 37, 31 46, 92 40, 22 31, 14	0 101,096 8 11,73 0 40,27 8 48,18 0 41,00 5 20,83 4 19,97	3 118, 18 1 2, 40 1 14, 90 1 28, 00 4 81, 87 4 28, 02 1 17, 00	127, 65 10 8, 69 10 20, 60 11 31, 64	5 99, 53 7 1, 97 0 11, 67 7 22, 23 9 20, 47 5 21, 18 1 15, 99	2 114, 10 3, 00 2 17, 36 7 27, 52 3 27, 21 8 22, 64 2 16, 43	0 18, 05 3 49 5 3, 23 8 5, 76 4 5, 39 9 2, 78 7 1, 01	1 13, 45 0 60 4 3, 24 4 4, 11 8 8, 14 0 1, 56 7 66	0 57 4 2 1 15 9 16 5 15 60 (0 79 6 6	7 77, 210 2 11, 92 7 22, 28 3 18, 75 1 14, 21 4 7, 12 0 2, 91	62, 64 7, 97 1 19, 45 6 16, 81 10, 55 8 5, 54 5 2, 80	4 6, 40 5 62 6 1, 70 4 1, 85 4 1, 31 5 62 60 20	56 10, 49 26 1, 00 33 8, 20 30 2, 78 16 1, 77 27 1, 04	0 70, 76 8 11, 29 3 20, 48 9 16, 92 7 12, 89 6, 50 17 2, 65	0 52, 154 5 6, 907 8 16, 193 8 13, 525 8 8, 777 1 4, 499
Colored farm operators, total Reporting age Under 25 years 25 to 34 years 35 to 44 years 45 to 54 years 55 to 64 years 65 years and over Not reporting age	76, 87 78, 15 8, 71 14, 89 16, 87 17, 88	0 75, 08 2 8, 21 8 15, 45 5 18, 68 17, 65 10, 31 12 0, 77	5 10, 16 0 1, 6 3 8, 7 4 5, 6 3 4, 5	50 22, 00 11 50 15 2, 47 48 4, 93 33 5, 99 52 4, 50	12, 82 11 21, 82 13 1, 03 14 2, 27 10 3, 41	16, 16, 16, 16, 16, 16, 16, 16, 16, 16,	8 6, 32 4 5 5 5 70 1, 47 17 2, 27 14 1, 34	5, 8, 8, 8, 8, 8, 8, 8, 8, 8, 8, 8, 8, 8,	18 18 55 82	5 2 7 2 6 1	6 57, 13 2 53, 08 9 6, 40 10 12, 77 11 18, 12 15 10, 05 3 2, 83 4 8, 10	7 52,99 1 5,70 8 12,94 0 13,72 9 11,64 1 5,70 8 3,23	22 2, 4 30 1; 18 4 28 6 10 6 30 3 76 2	45 7, 56 50 7, 43 39 40 81 1, 41 54 1, 90 00 1, 88 57 1, 00 19 00 80 13	32	11 45,500 32 5,297 37 11,491 36 11,802
SOUTH CAROLINA All farm operators. Reporting age. Under 25 years. 25 to 34 years. 35 to 44 years. 55 to 64 years. 65 years and over. Not reporting age.	153, 1 14, 2 27, 6 37, 8 36, 4 23, 8	18 190, 04 53 18, 36 88 42, 53 40 49, 64 18 42, 13 64 23, 39 46 14, 6	15 53, 2 1, 0 20 5, 3 12 11, 0 20 15, 3 11, 7 50 7, 7	05 67, 0 51 2, 1 45 10, 2 90 17, 5 118 17, 0 87 11, 9	87 44, 4 89 8 50 4, 2 49 9, 5 25 12, 5 60 10, 1	59, 50, 50, 50, 50, 50, 50, 50, 50, 50, 50	38 8, 7 26 1 18 1, 1 60 2, 4 65 2, 7 52 1, 6 08 6	67 7, 5 88 3 11 1, 4 72 2, 2 76 1, 9 09 1, 0	49 6	58 7: 27 34 1 85 2 81 1 07 34	38 102, 74 23 99, 24 31 13, 1 88 22, 2 25, 6 40 20, 9 75 11, 9 80 5, 2 15 8, 5	56 122, 8 75 16, 0 09 32, 0 74 31, 8 10 24, 9 80 11, 3 08 6, 5	35 17, 8 51 2, 0 91 3, 0 73 4, 5 46 3, 9 50 2, 5 24 1,	100 41, 1 101 3, 6 178 0, 7 193 10, 7 140 9, 8 1243 4, 0 127 2, 7	17 81, 4 80 11, 1 87 18, 5	46 81, 71, 56 12, 36 31 22, 32, 32, 31 21, 07 15, 43 37 6, 72 71 3, 79

^{1 1930} figures are for "cash tenants" only, while 1920 figures are for "cash," "standing renters," and "unspecified." 1930 figures are for tenants other than those designated as "cash," while 1920 figures are for share, share-cash, and croppers only.

TABLE 7.—FARM OPERATORS, BY AGE, COLOR, AND TENURE, BY DIVISIONS AND STATES: 1930 AND 1920—Con. [Statistics for 1930 relate to April 1, and for 1920 to January 1. See Table 11 for croppers in the South. "White" includes Mexicans and Hindus. "Colored" includes Negroes, Indians, Chinese, Japanese, and all other nonwhite races]

					owni	Rs							TENA	NTS		hammer outling
DIVISION OR STATE, AGE, AND COLOR	TOT	AL	All ov	vnors	Full o	wners	Part o	wners	MANA	GERS	All te	nants	Cas	ih 1	Oth	ier 3
	1930	1920	1930	1920	1930	1920	1930	1920	1930	1920	1930	1920	1930	1920	1930	• 1920
SOUTH ATLANTIC—Con. SOUTH CAROLINA— Continued								-								
White farm operators, total Reporting age Under 25 years 25 to 34 years 35 to 44 years 45 to 54 years 55 to 64 years 55 to 64 years 65 years and over. Not reporting age	80, 506 78, 314 6, 912 14, 700 18, 975 18, 392 12, 205 7, 070 2, 192	18, 842 22, 174 16, 916 11, 035 6, 881		44, 965 44, 524 1, 402 7, 274 11, 902 10, 764 7, 943 5, 239 441	33, 578 32, 755 594 3, 244 7, 164 9, 130 7, 457 5, 160 823	1, 225 6, 557 10, 872 10, 061 7, 593 5, 007	4, 900 4, 708 120 600 1, 432 1, 471 803 273 102	8, 164 3, 119 177 717 1, 030 703 350 142 35	622 500 23 122 170 162 84 29	555 547 42 153 169 107 55 21	41, 406 40, 171 6, 175 10, 635 10, 209 7, 629 3, 921 1, 602 1, 235	11, 415 10, 103 6, 045 3, 037 1, 621	6, 511 6, 340 649 1, 586 1, 772 1, 318 706 309 171	19, 142 12, 021 1, 402 3, 679 3, 244 2, 053 1, 041 602 121	34, 895 33, 831 5, 526 9, 049 8, 437 6, 311 3, 216 1, 203 1, 004	25, 738 4, 136 7, 736 6, 859 3, 992 1, 996 1, 019
Colored farm operators, total. Reporting age. Under 25 years. 25 to 34 years. 35 to 44 years. 45 to 54 years. 55 to 64 years. 55 to 64 years. 65 years and over. Not reporting age.	77, 425 74, 804 7, 341 12, 988 18, 874 18, 026 11, 500 5, 976 2, 021	107, 815 11, 319 23, 687 27, 468 25, 204 12, 359 7, 778	337 1, 402 3, 394 4, 717 3, 527 2, 275	5, 647 6, 261 4, 026 2, 866	11, 987 11, 683 269 990 2, 854 3, 412 2, 721 1, 937 254	2, 261 4, 307 5, 004 3, 359 2, 511	338	186 715 1, 250 1, 257 667 355	71 08 12 15 19 13 5	183 176 19 36 51 42 20 9 7	61, 362 59, 081 7, 000 11, 574 15, 465 13, 290 8, 050 2, 278	20, 070 21, 770 18, 901 8, 813 4, 903	818	29, 356 29, 006 2, 284 6, 088 7, 552 7, 457 3, 587 2, 128 260	49, 603 47, 016 5, 030 9, 482 12, 444 10, 650 6, 522 2, 878 1, 988	55, 080 8, 220 14, 688 14, 218 11, 444 4, 728 2, 775
GEORGIA All farm operators Reporting age Undor 25 years 25 to 34 years 35 to 44 years 45 to 54 years 55 to 64 years 65 years and over Not reporting age	255, 598 248, 379 25, 373 47, 129 55, 434 59, 251 30, 478 21, 714 7, 219	306, 258 32, 520 68, 734 78, 472	1, 530 7, 861 16, 381	100, 850	70, 596 68, 990 1, 310 6, 762 13, 917 19, 052 16, 977 11, 872 1, 606	93, 410 2, 984 14, 294 22, 874 23, 558 18, 184 11, 522	8,984	7,434 430 1,487	1, 408 1, 318 54 207 402 300 173 50 88	1,055 1,018 134 432 404 345 104 79	174, 390 169, 087 23, 783 30, 001 38, 651 36, 005 21, 548 9, 100 5, 303	206, 954 203, 790 28, 972 52, 521 48, 007 42, 434 21, 202 10, 504 8, 164	97, 588 26, 840 2, 102 5, 227 6, 550 6, 577 4, 330 2, 054 603	64, 067 63, 255 5, 039 14, 646 15, 524 15, 853 8, 039 4, 154 812	146, 857 142, 247 21, 681 33, 701 30, 418 17, 218 7, 055 4, 610	140, 535 23, 933 37, 875 32, 543 26, 581 13, 163
White farm opera- tors, total. Reporting age. Under 25 years. 25 to 34 years. 35 to 44 years. 45 to 54 years. 55 to 64 years. 55 to 64 years. Not reporting ago.	168, 809 104, 317 10, 436 33, 029 38, 550 37, 391 24, 528 14, 383 4, 402	178, 255 18, 020 42, 310 45, 016 35, 472 23, 310 13, 512	68, 721 67, 112 1, 367 7, 109 14, 803 18, 580 14, 798 10, 395 1, 609	86, 081 85, 005 2, 968 14, 171 21, 814 20, 520 15, 768 0, 758 1, 076	61, 582 60, 143 1, 175 6, 234 12, 692 16, 450 13, 623 9, 960 1, 439	79, 800 2, 641 12, 991	7, 189 6, 060 102 935 2, 111 2, 121 1, 176 435	5, 190 5, 115 327 1, 180 1, 522 1, 205 605 276	1, 334 1, 250 49 258 388 345 100 50	1, 448 1, 412 100 380 424 205 141 00 30	98, 754 95, 955 15, 020 25, 002 23, 359 18, 460 9, 570 3, 938 2, 799	98, 018 01, 838 14, 958 27, 753 23, 378 14, 651 7, 410 3, 638 1, 178	17, 001 16, 564 1, 440 3, 920 4, 406 3, 672 2, 116 942 437	25, 680 25, 322 2, 668 7, 470 7, 021 4, 584 2, 380 1, 181 308	81, 768 79, 391 13, 571 21, 582 18, 893 14, 704 7, 455 2, 900 2, 362	67, 386 66, 516 12, 200 20, 274 16, 357 10, 007 5, 021 2, 507
Colored farm operators, total. Reporting ago. Under 25 years. 25 to 34 years. 35 to 44 years. 45 to 54 years. 55 to 64 years. 55 years and over. Not reporting age.	86, 789 84, 002 8, 937 14, 100 10, 884 21, 860 14, 950 7, 331 2, 727	128, 003 14, 494	11, 081 10, 862 169 092 1, 578 3, 810 2, 050 2, 154 210	16, 042 15, 845 440 1, 010 3, 127 4, 944 2, 254	9, 014 8, 847 135 528 1, 225 2, 503 2, 454 1, 012	13, 684 13, 526 343 1, 303 2, 582 4, 237 8, 021 2, 040 158	2, 067 2, 015 34 164 363 717 505 242 52	2, 358 2, 319 103 307 545 707 443 214 89	72 68 5 14 21 13 6 4	207 206 34 46 40 50 28 13	75, 686 73, 132 8, 763 13, 390 15, 202 18, 529 11, 978 5, 171 2, 504	118, 938 111, 052 14, 014 24, 768 24, 689 27, 783 18, 792 6, 000 1, 980	10, 592 10, 270 053 1, 307 2, 084 2, 905 2, 215 1, 112 250	38, 437 37, 933 2, 371 7, 107 8, 503 11, 260 5, 050 2, 973 504	65, 104 62, 856 8, 110 12, 002 13, 208 15, 624 9, 763 4, 059 2, 248	75, 501 74, 010 11, 043 17, 061 16, 180 16, 514 8, 142 3, 933
All farm operators Reporting ago Under 25 years 25 to 34 years 35 to 44 years 45 to 54 years 55 to 64 years 65 years and over Not reporting ago	58, 966 53, 923 2, 026 7, 403 11, 960 13, 840 11, 009 7, 577 5, 043		39, 394 35, 731 591 3, 561 7, 219 9, 490 8, 502 6, 308 3, 663	38, 487 37, 590 983 4, 992 8, 642 9, 949 7, 802 5, 222 897	35, 485 31, 970 510 8, 021 6, 285 8, 378 7, 791 5, 985 3, 515	35, 767. 34, 000 889 4, 507 7, 894 1, 176 7, 410 5, 015 857	8, 909 3, 701 81 540 934 1, 112 771 823 148	2,730 2,690 94 485 748 773 883 207 40	2, 885 2, 325 71 372 625 508 425 264 510	1, 829 1, 761 68 280 442 512 282 177 68	16, 787 15, 867 1, 304 8, 470 4, 125 3, 791 2, 112 1, 005 870	13, 689 13, 475 1, 226 3, 027 3, 403 3, 307 1, 524 808 214	7, 033 0, 705 434 1, 320 1, 785 1, 713 1, 017 487 268	0, 607 6, 574 455 1, 360 1, 637 1, 712 848 566 123	9, 704 9, 102 930 2, 141 2, 340 2, 078 1, 095 518 602	6,001 771 1,671
White farm operators, total Reporting age Under 25 years 25 to 34 years 35 to 44 years 45 to 64 years 55 to 64 years 65 years and over Not reporting age.	47, 923 43, 313 1, 618 6, 115 9, 768 10, 837 8, 818 6, 157 4, 610	41, 051 40, 051 1, 662 6, 584 9, 735 9, 803 7, 455 4, 812 1, 000	33, 818 30, 346 512 3, 171 6, 288 7, 933 7, 117 5, 327 3, 472	82, 167 81, 355 832 4, 396 7, 396 7, 970 6, 470 4, 291	31, 126 27, 760 444 2, 729 6, 605 7, 220 6, 638 5, 124 3, 366	80, 852 20, 568 754 4, 000 6, 874 7, 524 6, 245 4, 162 784	2, 692 2, 580 68 442 681 713 479 203 106	1, 815 1, 787 78 887 522 446 225 129 28	72,746 22,244 09 801 604 543 411 256 502	1, 728 1, 661 63 266 423 470 268 171 67	11, 869 10, 723 1, 037 2, 583 2, 878 2, 801 1, 290 574 630	7, 156 7, 035 767 1, 922 1, 910 1, 363 717 850 121	4, 616 4, 415 309 082 1, 254 1, 029 578 263 201	3, 050 2, 978 202 752 799 626 353 186 72	6, 748 6, 308 728 1, 601 1, 024 1, 332 712 311 435	1,170
Colored farm operators, total Reporting age. Under 25 years. 25 to 34 years. 35 to 44 years. 45 to 54 years. 55 to 64 years. 65 years and over. Not reporting age.	11, 048 10, 610 408 1, 288 2, 201 3, 012 2, 281 1, 420 433 ash tenan	12, 954 12, 775 615 1, 715 2, 842 3, 965 2, 153 1, 485 179	5, 576 5, 385 79 390 933 1, 557 1, 445 981 191	6, \$20 6, 235 151 596 1, 246 1, 979 1, 332 931 85	4, \$59 4, 210 66 292 680 1, 158 1, 153 801 149	5, 405 5, 832 135 498 1, 020 1, 652 1, 174 853 73	1, 217 1, 175 13 98 253 309 292 120 42	915 903 16 98 226 327 158 78 12	89 81 2 11 21 25 14 8	101 100 5 14 19 42 14 0	5, 878 5, 144 327 887 1, 247 1, 430 822 431 234	6, 533 6, 440 450 1, 105 1, 577 1, 944 807 548 93	2, 417 2, 850 125 847 531 684 430 224	3, 647 8, 596 193 604 838 1, 086 495 380 51	2, 961 2, 704 202 540 716 746 383 207 107	2, 886 2, 844 200 501 739 858 312 108 42

^{1 1930} figures are for "cash tenants" only, while 1920 figures are for "cash," "standing renters," and "unspecified." 2 1930 figures are for tenants other than those designated as "cash," while 1920 figures are for share, share-eash, and croppers only.

Table 7.—FARM OPERATORS, BY AGE, COLOR, AND TENURE, BY DIVISIONS AND STATES: 1930 AND 1920—Con. [Statistics for 1930 relate to April 1, and for 1920 to January I. See Table 11 for croppers in the South. "White" includes Mexicans and Hindus. "Colored" includes Negroes, Indians, Chinese, Japanese, and all other nonwhite races]

					OWNE		·						TENA	NTS		+
DIVISION OR STATE, AGE, AND COLOR	TOT	AI	All or	vners	Full o	wners	Part o	wners	MANA	GERS	All te	nants	Cas	ili i	Oth	er 3
	1930	1920	1930	1020	1930	1920	1930	1920	1930	1920	1930	1920	1980	1920	1930	1920
East South Central KENTUCKY											·					
All farm operators Reporting age Under 25 years 25 to 34 years 35 to 44 years 45 to 64 years 55 to 64 years 65 years and over Not reporting age	246, 499 238, 220 16, 602 41, 246 54, 494 53, 237 41, 997 30, 644 8, 279	270, 626 207, 496 21, 870 57, 098 63, 876 58, 737 38, 034 26, 981 3, 130	167, 403 152, 496 3, 031 17, 364 03, 508 38, 412 33, 455 20, 636 4, 907	170, 827 177, 295 6, 170 29, 126 42, 393 43, 992 31, 955 23, 659 2, 032	185, 216 130, 853 2, 448 13, 953 27, 217 32, 441 29, 677 25, 117 4, 362	159, 206 157, 388 4, 789 24, 302 36, 853 30, 264 29, 563 22, 617 1, 818	22, 188 21, 643 583 3, 411 6, 381 5, 971 3, 778 1, 519 545	20, 191 10, 907 1, 381 4, 824 5, 540 4, 728 2, 392 1, 042	678 619 23 105 184 164 101 42 56	960 937 108 266 222 181 91 69 32	88, 421 85, 105 13, 548 23, 777 20, 712 14, 601 8, 441 3, 900 8, 310	90, 380 89, 264 15, 592 27, 706 21, 261 14, 564 6, 888 3, 253 1, 066	8,888 8,571 710 2,163 2,884 1,783 1,010 521 317	14, 454 14, 274 1, 809 4, 278 3, 094 2, 481 1, 192 700 180	79, 588 76, 534 12, 838 21, 614 18, 328 12, 878 7, 431 3, 445 2, 099	75, 876 74, 990 13, 723 23, 428 17, 567 12, 983 5, 696 2, 493 886
White farm operators, total. Reporting age. Under 25 years. 25 to 34 years. 45 to 44 years. 45 to 54 years. 55 to 64 years. Not reporting age.	937, 395 229, 488 16, 036 39, 993 52, 624 51, 162 40, 371 20, 302 7, 907	257, 998 256, 123 20, 967 54, 865 61, 165 55, 555 36, 991 25, 580 2, 875	163, 228 148, 461 2, 975 17, 094 32, 909 37, 353 32, 479 25, 641 4, 777	174, 008 172, 032 6, 059 28, 032 41, 383 42, 519 30, 843 22, 646 1, 926	138, 160 127, 892 2, 405 13, 754 26, 780 31, 716 28, 949 24, 288 4, 208	155, 026 153, 295 4, 711 23, 967 36, 100 38, 141 28, 661 21, 709 1, 731	21, 068 20, 550 570 3, 840 6, 129 5, 637 3, 530 1, 353	18, 982 18, 787 1, 348 4, 005 5, 277 4, 378 2, 182 037 195	080 005 23 102 181 153 90 42	934 904 106 258 212 174 85 69	89, 507 80, 432 13, 038 22, 707 19, 534 13, 051 7, 793 3, 019 3, 075	83, 050 82, 137 14, 802 25, 075 19, 570 12, 862 0, 063 2, 865 910	8, 748 8, 438 707 2, 138 2, 352 1, 743 993 505 310	13, 973 13, 808 1, 828 4, 185 3, 507 2, 358 1, 128 712 105	74, 759 71, 994 12, 331 20, 659 17, 182 11, 908 6, 800 3, 114 2, 765	69, 083 68, 329 12, 974 21, 700 16, 973 10, 504 4, 935 2, 153 754
Colored farm operators, total Reporting age Under 25 years 25 to 34 years 35 to 44 years 45 to 54 years 55 to 61 years 65 years and over Not reporting age	9, 104 8, 732 566 1, 253 1, 870 2, 075 1, 626 1, 342 372	19, 628 12, 373 903 2, 233 2, 711 8, 182 1, 943 1, 401 255	4, 175 4, 045 56 270 089 1, 059 970 905 130	5, 819 5, 213 111 494 1, 010 1, 473 1, 112 1, 013 106	3, 055 2, 001 43 199 437 725 728 829 94	4, 180 4, 093 78 335 747 1, 123 902 908 87	1, 120 1, 084 13 71 252 334 248 166 86	1, 189 1, 120 33 159 263 350 210 105	15 14 3 3 6 2	35 33 2 8 10 7 6	4, 914 4, 673 510 980 1, 178 1, 010 648 347 241	7, 274 7, 127 700 1, 731 1, 091 1, 702 825 388 147	140 133 3 25 32 40 17 16 7	481 406 41 93 97 123 64 48 15	4,774 4,510 507 955 1,146 970 631 831 234	6, 798 6, 061 749 1, 638 1, 594 1, 579 761 340 132
TENNESSEE All farm operators	245, 657	252, 774	131, 526	148. 082	109, 853	129, 532	21, 673	18, 550	811	807	113, 520	103, 886	19, 216	21, 814	101, 304	89 071
Reporting ago. Under 25 years 26 to 34 years 35 to 44 years 45 to 54 years 55 to 64 years 65 years and over Not reporting ago.	237, 003 19, 825 42, 906 52, 563 55, 755 40, 500 20, 378 7, 664	240, 967 19, 935 52, 281 59, 098 56, 606 87, 200 24, 838 2, 807	127, 973 2, 337 13, 591 26, 929 34, 477 29, 000 21, 630 8, 553	146, 526 4, 187 21, 142 34, 554 37, 894 28, 109 20, 550 1, 556	100, 746 1, 790 10, 456 21, 031	128, 101 3, 284 17, 150 20, 257 33, 161 25, 807 10, 523 1, 341	21, 227 8, 136 5, 898 6, 429 3, 708 1, 509 446	18, 335 903 8, 983 5, 297 4, 733 2, 392 1, 027 215	507 35 108 153 139 94 38	788 08 185 209 182 70 38 19	109, 453 17, 453 29, 207 25, 481 21, 139 11, 403 4, 710 4, 007	102, 053 15, 050 30, 054 24, 335 18, 530 8, 934 4, 250 1, 232	12, 216 11, 850 808 2, 561 3, 137 2, 884 1, 690 770 360	21, 550 1, 949 5, 613 5, 514 4, 781 2, 413 1, 280	97, 597 16, 645 26, 646 22, 344 18, 255 9, 767 3, 940 3, 707	82, 071 81, 103 13, 701 26, 341 18, 821 13, 740 0, 521 2, 970 968
White farm operators, total Reporting age. Under 25 years 25 to 34 years 35 to 44 years 45 to 64 years 55 to 64 years 65 years and over Not reporting age.	\$10, 819 204, 048 15, 040 36, 600 45, 903 47, 765 36, 004 23, 130 6, 471	214, 592 212, 329 10, 187 44, 001 51, 404 47, 201 31, 487 21, 149 2, 263	188, 694 120, 321 2, 219 13, 100 25, 779 32, 314 20, 981 19, 910 3, 373	188, 242 136, 824 3, 995 20, 300 32, 930 35, 048 25, 855 18, 087 1, 418	104, 166 101, 197 1, 709 10, 124 20, 268 26, 610 23, 813 18, 673 2, 969	121, 661 120, 433 3, 146 16, 550 28, 043 30, 959 23, 864 17, 871 1, 228	19, 528 19, 124 510 2, 985 5, 511 5, 704 3, 108 1, 246 404	16, 581 16, 391 849 3, 750 4, 896 4, 089 1, 991 816	577 530 35 104 143 129 90 38	754 738 04 177 190 167 09 35	86, 248 83, 188 13, 302 23, 387 19, 981 15, 322 7, 933 3, 173 3, 000	75, 590 74, 767 12, 008 24, 424 18, 260 11, 986 2, 427 820	2,005 1,173 525	13, 999 13, 822 1, 470 4, 103 3, 714 2, 558 1, 300 662 177	76, 895 74, 119 12, 735 21, 257 17, 492 13, 227 6, 760 2, 648 2, 776	61, 597 60, 945 10, 619 20, 321 14, 555 9, 428 4, 257 1, 765 652
Colored farm operators, total Reporting age. Under 25 years. 25 to 34 years 35 to 44 years 45 to 54 years 55 to 64 years 65 years and over. Not reporting age.	85, 188 33, 945 4, 179 6, 300 7, 990 5, 502 5, 248 1, 193	3, 748 7, 380	118 482	9, 840 9, 702 102 842 1, 615 2, 846 2, 846 1, 863 138	5, 687 5, 540 81 831 763 1, 438 1, 448 1, 448	7, 871 7, 758 138 609 1, 214 2, 202 1, 043 1, 652	2, 145 2, 103 37 151 387 725 540 263 42	1, 969 1, 944 54 233 401 644 401 211	4 10 10 4	4 8 13 15 7	27, 272 26, 205 4, 061 5, 820 5, 500 5, 817 3, 530 1, 537 1, 007	28, 289 27, 886 3, 552 6, 530 6, 064 3, 371 1, 823 403	2, 787 151 431 648 780 523 245	7, 815 7, 728 470 1, 510 1, 800 2, 223 1, 107 618 87	24, 409 23, 478 3, 910 5, 389 4, 852 5, 028 3, 007 1, 292 931	20, 474 20, 158 3, 082 5, 020 4, 266 4, 321 2, 264 1, 205 310
ALABAMA All farm operators Reporting ago Under 25 years 25 to 34 years 35 to 44 years 45 to 54 years 55 to 64 years 65 years and over Not reporting age	267, 395 251, 353 20, 687 50, 016 62, 550 64, 345 36, 511 21, 238 6, 042	258, 090 253, 671 22, 040 54, 043 58, 481 61, 685 34, 407 21, 815 2, 428	90, 872 88, 432 2, 200 10, 251 10, 005 25, 889 18, 433 12, 465 1, 940	106, 151 3, 026 17, 228 25, 428 27, 304 19, 432 13, 133	75, 144 73, 515 1, 817 8, 161 15, 211 21, 038 15, 821 11, 407 1, 620	95, 548 94, 717 3, 018 14, 871 22, 384 24, 131 17, 800 12, 414	15, 228 14, 917 482 2, 000 3, 884 4, 851 2, 612 908 311	11, 541 11, 434 608 2, 357 3, 044 3, 173 1, 533 719	30 96 180	741 730 54 181 195 184 72 44	166, 420 162, 357 24, 358 36, 660 33, 281 38, 330 17, 975 8, 744 4, 063	148, 269, 140, 700 18, 960 37, 234 32, 858 34, 197 14, 903 8, 638 1, 479	47, 814 4, 230 9, 306 10, 076 13, 227 7, 102 3, 867	60, 163 59, 618 4, 774 12, 567 13, 696 16, 376 7, 566 4, 639 545	117, 718 114, 543 20, 122 30, 363 28, 205 25, 103 10, 873 4, 877 8, 170	88, 106 87, 172 14, 186 24, 667 10, 162 17, 821 7, 337 3, 990 934
White farm operators, total Reporting age Under 25 years 25 to 34 years 35 to 44 years 45 to 54 years 55 to 64 years 65 years and over Not reporting age 1 1930 flyures are for "	3, 981	150, 525 15, 103 37, 505 30, 187 38, 075 21, 444 13, 211 1, 371	14, 580 9, 799 1, 637	10, 449 732		81, 885 81, 227 2, 782 13, 074 20, 211 10, 524 14, 081 10, 055	10, 714 10, 500 405 1, 740 3, 111 3, 109 1, 586 555 208	8, 002 7, 928 479 1, 901 2, 319 1, 880 949 394 74	121 100 28 37	006 45 155 168 145 60 33	88, 545 86, 238 16, 807 24, 621 19, 013 16, 600 7, 124 3, 004 2, 307	70, 395 60, 704 11, 797 21, 775 16, 489 11, 520 5, 454 2, 729 631	16, 284 1, 755 3, 980 4, 148 3, 720 1, 818 803	18, 967 18, 703 2, 220 5, 487 4, 908 3, 487 1, 745 940 174		51, 428 50, 971 9, 571 16, 288 11, 581 8, 033 3, 709 1, 789 457

^{1 1930} figures are for "cash tenants" only, while 1920 figures are for "cash," "standing renters," and "unspecified."
1 1930 figures are for tenants other than those designated as "cash," while 1920 figures are for share, share-cash, and croppers only.

Table 7.—FARM OPERATORS, BY AGE, COLOR, AND TENURE, BY DIVISIONS AND STATES: 1930 AND 1920—Con. [Statistics for 1930 relate to April 1, and for 1920 to January 1. See Table 11 for croppers in the South. "White" includes Mexicans and Hindus. "Colored" includes Negroes, Indians, Chinese, Japanese, and all other nonwhite races]

					OWNE	RS	are a company of the second						TENA	NTS	Andread Company of the Andread Company of the Compa	evice and respective to the continue
DIVISION OR STATE, AGE, AND COLOR	TOT	AL	All ov	ners	Full o	wners	Part o	wners	MANA	GERS	All te	nants	Cas	h i	Oth	er ²
	1980	1920	1930	1920	1930	1920	1930	1920	1930	1920	1930	1920	1930	1920	1930	1020
EAST SOUTH CENTRAL— Continued									-							
ALAHAMA—Con. Colored farm operators, total	93, 829 91, 768 8, 822 10, 137 16, 004 27, 151 14, 707 8, 347 2, 061	95, 203 94, 146 7, 537 17, 138 19, 294 28, 610 12, 963 8, 604 1, 057	16, 931 15, 628 270 1, 080 2, 328 5, 425 3, 853 2, 600 303	17, 202 16, 006 305 1, 653 2, 898 5, 894 3, 502 2, 684 206	11, 417 11, 217 103 730 1, 555 3, 683 2, 827 2, 223 200	13, 663 13, 490 236 1, 197 2, 173 4, 607 2, 359 173	4, 514 4, 411 77, 350 773 1, 742 1, 026 443 103	3, 539 3, 506 129 456 725 1, 287 584 325	138531	127 124 9 26 27 39 12 11	77, 875 76, 119 8, 551 15, 048 14, 268 21, 721 10, 851 5, 080 1, 756	77, 874 77, 026 7, 163 15, 459 16, 369 22, 677 9, 449 5, 909 848	32, 055 31, 530 2, 481 5, 320 5, 928 9, 507 5, 284 3, 004 525	41, 196 40, 825 2, 548 7, 080 8, 788 12, 889 5, 821 3, 090 371	45, 820 44, 589 6, 070 9, 722 8, 340 12, 214 5, 567 2, 676 1, 231	\$6, 678 \$6, 201 4, 615 8, 370 7, 581 9, 788 3, 628 2, 210 477
MISSISSIPPI All farm operators Reporting age Under 25 years 25 to 34 years 35 to 44 years 45 to 54 years 55 to 64 years 65 years and over Not reporting age	312, 663 303, 436 42, 210 68, 261 67, 556 62, 376 40, 616 22, 417 9, 227	269, 578 28, 454 60, 171 69, 234 57, 205 32, 758	86, 047 83, 887 2, 343 10, 758 18, 953 22, 310 17, 408 12, 100 2, 100	91, 810 90, 401 3, 403 14, 751 22, 683 21, 878 16, 047 11, 639	77, 382 75, 410 2, 061 9, 434 10, 551 19, 925 15, 967 11, 472 1, 972	20, 623 20, 147 15, 169 11, 123	8, 665 8, 477 282 1, 324 2, 402 2, 301 1, 441 037 188	7, 542 7, 459 591 1, 683 2, 060 1, 731 878 516 83	999 020 33 196 301 234 133 32 70	989 964 73 251 285 208 110 37 25	925, 617 218, 620 30, 834 57, 307 48, 302 30, 826 23, 075 10, 270 6, 907	179, 802 178, 213 24, 978 45, 169 46, 260 35, 179 16, 601 10, 020 1, 580	97, 103 20, 288 2, 143 5, 338 6, 558 6, 383 4, 074 1, 702 815	41, 335 40, 982 2, 939 0, 018 10, 896 10, 231 5, 038 2, 860 353	198, 514 192, 332 37, 601 51, 969 41, 744 33, 443 19, 001 8, 484 6, 182	138, 467 137, 231 22, 039 36, 151 35, 370 24, 948 11, 503 7, 160 1, 230
White farm operators, total Reporting age Under 25 years 25 to 34 years 35 to 44 years 45 to 54 years 55 to 64 years 55 to 69 years and over Not reporting age	129, 775 126, 958 15, 544 27, 469 28, 762 26, 300 17, 159 10, 724 3, 817	27, 895 21, 626 14, 685 9, 901	1, 868 8, 715 14, 864 16, 039 11, 854 8, 395	68, 131 67, 451 2, 761 12, 151 17, 080 15, 341 11, 491 8, 021	58, 121 56, 570 1, 663 7, 720 13, 229 14, 715 11, 149 8, 094 1, 551	03, 046 2, 370 10, 975 16, 395 14, 474 11, 036	5, 276 5, 165 205 995 1, 635 1, 324 705 301 111	4, 451 4, 405 891 1, 176 1, 291 867 455 225	930 861 33 187 274 214 123 30 69	797 778 51 205 242 167 88 25	65, 448 63, 362 13, 643 18, 507 13, 624 10, 047 5, 182 2, 299 2, 086	41, 954 41, 477 7, 552 12, 870 9, 967 6, 118 3, 106 1, 855 477	8, 790 8, 533 950 2, 155 2, 247 1, 710 980 476 257	10, 085 0, 958 1, 230 2, 069 2, 601 1, 723 887 530 127	58, 658 54, 820 12, 684 16, 412 11, 377 8, 331 4, 202 1, 823 1, 820	\$1,869 31,519 6,313 9,010 7,300 4,395 2,219 1,316
Colored farm operators, total	182, 888 177, 478 20, 660 40, 792 38, 794 36, 076 23, 457 11, 693 5, 410	150, 872 18, 090 84, 936 41, 339 85, 639 18, 073 11, 705	32, 650 22, 152 475 2, 043 4, 083 6, 277 5, 554 3, 714 498	4, 997 6, 537 4, 556 8, 618	19, 261 18, 840 398 1, 714 3, 322 5, 210 4, 818 8, 378 421	19, 896 442 2, 093 4, 228 5, 673 4, 133 3, 327	3, 389 8, 312 77 320 767 1, 067 736 330	3, 091 3, 054 200 507 760 864 423 291	69 08 9 27 20 10 2	192 186 22 46 43 41 22 12 6	160, 169 155, 258 20, 101 38, 740 34, 678 20, 779 17, 803 7, 977 4, 011	137, 848 136, 730 17, 426 32, 290 30, 299 20, 001 13, 495 8, 165 1, 112	18, 313 17, 755 1, 184 3, 183 4, 311 4, 667 3, 004 1, 316 558	\$1, 250 \$1, 024 1, 700 6, 040 8, 205 8, 508 4, 151 2, 321 226	141, 856 137, 503 25, 007 35, 557 30, 367 25, 112 14, 709 6, 061 4, 353	108, 598 105, 712 15, 720 26, 241 28, 004 20, 553 9, 344 5, 844
WEST SOUTH CENTRAL ARKANSAS																
All farm operators Reporting age Under 25 years 25 to 34 years 35 to 44 years 45 to 54 years 55 to 64 years 65 years and over Not reporting age	242, 834 234, 973 27, 145 49, 510 53, 115 53, 794 83, 258 18, 151 7, 301	230, 426 21, 327 53, 034 56, 638 53, 614 28, 857 16, 956		112, 647 111, 577 4, 326 19, 774 27, 660 28, 328 18, 904 12, 585 1, 070		97, 128 8, 277 16, 121 23, 600 24, 775 17, 371 11, 975	528 2, 671 4, 600	14, 610 14, 449 1, 040 3, 653 4, 051 3, 553 1, 533 610	634 582 36 131 161 148 72 34 52	738 717 55 192 213 149 61 47	152, 691 147, 946 24, 847 38, 738 33, 502 30, 208 14, 901 5, 750 4, 745	16, 946 33, 068 28, 765 25, 137 0, 892 4, 324	14, 961 14, 530 1, 074 2, 948 3, 791 3, 783 2, 013 927 425	20, 500 20, 330 1, 722 4, 801 5, 277 5, 221 2, 219 1, 000	137, 780 133, 410 28, 773 35, 700 20, 711 26, 425 12, 888 4, 823 4, 320	98, 721 97, 802 15, 224 28, 177 23, 488 19, 916 7, 973 3, 324
White farm operators, total	162, 755 157, 680 16, 203 32, 630 36, 623 35, 222 23, 353 13, 658 5, 060	158, 828 14, 041 37, 884 39, 853 33, 604 20, 767 12, 679	9, 736 17, 372 19, 833 15, 670 10, 641	17, 934 24, 470 23, 177 16, 124	13, 345 15, 963 13, 623 9, 884	84, 402 2, 967 14, 757 21, 041 20, 451 14, 900 10, 286	14, 015 13, 606 473 2, 432 4, 027 3, 870 2, 047 757 409	12, 103 11, 965 923 3, 177 8, 420 2, 720 1, 224 480	34 128 154 139 70 34	38	84, 590 81, 855 14, 140 22, 706 19, 097 15, 250 7, 613 2, 983 2, 735	62, 407 61, 838 10, 100 19, 779 15, 196 10, 302 4, 592	8, 855 8, 587 705 2, 008 2, 300 1, 892 1, 062 2, 560 208	10, 885 10, 790 1, 244 3, 147 2, 770 2, 043 1, 082 495	75, 785 78, 268 13, 381 20, 758 16, 797 13, 368 6, 551 2, 423 2, 46;	51, 592 51, 048 8, 850 16, 632 12, 417 8, 259 3, 510 1, 374 474
Colored farm operators, total Reporting age Under 25 years 25 to 34 years 35 to 44 years 45 to 54 years 55 to 64 years 65 years and over Not reporting age	18, 572	71, 598 7, 286 15, 150 16, 785 20, 010 8, 090 4, 277	2, 080 8, 605 2, 615 1, 726	15, 210 436 1, 840 3, 190 5, 151 2, 780 1, 813	184 606 1, 507 2, 720 2, 198 1, 506	12, 726 310 1, 364 2, 568 4, 324 2, 471 1, 089	2, 330 55 239 573 885 417 161	2, 507 2, 484 120 476 622 827 300 124 23	23 2 3 7 9 2	95 94 4 21 26 24 10 9	68, 101 66, 091 10, 701 16, 972 14, 405 14, 958 7, 288 2, 767 2, 010	58, 814 50, 204 6, 846 13, 289 13, 569 14, 835 5, 300 2, 455	1, 491 1, 891	0, 615 9, 540 478 1, 744 2, 498 3, 178 1, 137 505	61, 995 60, 142 10, 392 15, 032 12, 914 13, 007 6, 337 2, 400 1, 853	40, 754 0, 368 11, 545 11, 071 11, 057 4, 163
All farm operators Reporting age Undor 25 years 25 to 34 years 35 to 44 years 45 to 54 years 55 to 64 years 55 to 64 years Not reporting age	21, 663 11, 403 4, 876	134, 036 12, 183 29, 473 35, 442 20, 873 16, 626 10, 439 1, 427	1, 244 6, 382 12, 462 14, 290	56, 588 2, 090 9, 845 15, 032 14, 070 9, 304 6, 247 666	1, 060 5, 438 10, 622 12, 476 9, 664 6, 290 1, 343	51, 294 1, 724 8, 597 13, 431 12, 855 8, 712 5, 975	944 1, 840 1, 814 961 334 189	5, 359 5, 204 366 1, 248 1, 601 1, 215 502 272 65	076 26 09 210 189 113 30 50	828 805 40 200 216 197 108 38 23	107, 551 104, 260 16, 554 27, 477 24, 533 20, 037 10, 925 4, 740 3, 285	77, 381 76, 643 10, 047 19, 428 20, 194 15, 606 7, 214 4, 154	924 2, 565 3, 305 3, 053 1, 850 820	14, 980 14, 199 1, 128 3, 128 3, 864 3, 373 1, 660 1, 046	94, 665 91, 749 15, 630 24, 912 21, 228 16, 984 9, 976 3, 920 2, 916	63, 001 02, 444 8, 010 16, 830 12, 233 5, 554 3, 108

^{1 1930} figures are for "cash tenants" only, while 1920 figures are for "cash," "standing renters," and "unspecified." 2 1930 figures are for tenants other than those designated as "cash," while 1920 figures are for share, share-cash, and croppers only.

TABLE 7.—FARM OPERATORS, BY AGE, COLOR, AND TENURE, BY DIVISIONS AND STATES: 1930 AND 1920—Con.

[Statistics for 1930 relate to April 1, and for 1920 to January 1. See Table 11 for croppers in the South. "White" includes Mexicans and Hindus. "Colored" includes Negroes, Indians, Chinese, Japanese, and all other nonwhite races]

				groes, inc	OWN		11050, 111	ia an ou		VIII O I RI	1091		TENA	NTS		
DIVISION OR STATE, AGE,	701	PAL .	All o	wners	Full	wners	Part	wners	MANA	GERS	All to	nants	Γ	sh 1	Oth	ner 2
	1980	1920	1980	1920	1930	1920	1930	1920	1930	1920	1930	1920	1930	1920	1930	1920
WEST SOUTH CENTRAL—Continued																
LOUISIANA—Contd. White farm operators,																
total. Reporting ago. Under 25 years 25 to 34 years. 35 to 44 years. 45 to 54 years. 55 to 64 years. 65 years and over Not reporting age.	87, 675 85, 007 8, 030 18, 274 20, 551 18, 726 11, 090 6, 530 2, 668	78, 404 72, 402 5, 097 10, 527 10, 688 15, 222 9, 342 5, 716	42, 656 41, 350 1, 023 5, 381 10, 302 11, 341 8, 230 5, 070 1, 300	46, 268 45, 730 1, 788 8, 526 12, 532 10, 921 7, 287 4, 676 538	38, 107 36, 950 876 4, 624 8, 913 10, 061 7, 616 4, 861 1, 157	42, 422 41, 931 1, 508 7, 518 11, 848 10, 136 6, 908 4, 513	4, 549 4, 406 148 757 1, 389 1, 280 623 209 143	3, 846 3, 799 280 1, 008 1, 184 785 379 103 47	941	736 714 39 182 189 175 94 85 22	44, 338 43, 826 7, 887 12, 700 10, 055 7, 217 3, 646 1, 422 1, 312	26, 400 26, 048 4, 170 7, 819 6, 967 4, 126 1, 961 1, 005 852	6, 194 6, 004 502 1, 476 1, 508 1, 262 777 829 190	5, 974 5, 871 594 1, 587 1, 570 1, 169 578 867 103	38, 144 37, 022 7, 326 11, 323 8, 457 6, 956 2, 869 1, 033 1, 122	90, 426 20, 177 3, 576 6, 232 5, 391 2, 957 1, 383 638 240
Colored farm operators, total. Preporting age	78, 770 71, 562 8, 888 15, 684 16, 054 15, 700 9, 673 4, 873 2, 208	69, 050 61, 544 6, 186 12, 946 15, 754 14, 051 7, 284 4, 723 515	10, 508 10, 271 221 1, 001 2, 100 2, 040 2, 886 1, 554 232	10, 986 10, 858 302 1, 319 2, 500 3, 140 2, 017 1, 571 128	8, 786 8, 600 185 814 1, 709 2, 415 2, 048 1, 429	9, 473 9, 363 1, 079 2, 083 2, 710 1, 804 1, 462	1, 717 1, 671 36 187 451 534 338 125 48	1, 513 1, 495 86 240 417 430 213 109 18	54 51 5 16 21 8 1	92 91 7 18 27 22 14 3	63, 213 61, 240 8, 067 14, 678 14, 478 12, 820 7, 270 3, 318 1, 973	50, 981 50, 505 5, 877 11, 609 13, 227 11, 480 5, 253 3, 140 386	6, 602 0, 513 362 1, 089 1, 707 1, 791 1, 078 491 179	8, 406 8, 328 534 1, 541 2, 288 2, 204 1, 082 78	56, 521 54, 727 8, 805 13, 580 12, 771 11, 029 0, 200 2, 827 1, 794	42, 576 42, 267 5, 343 10, 008 10, 939 9, 276 4, 171 2, 470 308
All farm operators Reporting age Under 25 years 25 to 34 years 35 to 44 years 45 to 54 years 55 to 64 years 55 to 64 years 50 years and over Not reporting age	203, 866 196, 052 16, 577 40, 243 46, 997 44, 429 31, 022 16, 784 6, 014	191, 988 180, 577 14, 165 44, 050 49, 333 44, 070 20, 120 11, 827 2, 411	77, 714 74, 743 1, 325 8, 214 16, 130 20, 007 17, 983 11, 075 2, 971	93, 217 91, 883 8, 203 14, 530 23, 234 25, 719 10, 909 8, 288 1, 334	53, 647 51, 377 904 5, 000 9, 760 13, 004 13, 337 9, 357 2, 270	69, 786 08, 052 2, 241 9, 859 16, 377 19, 285 13, 700 7, 181 1, 134	24, 067 23, 366 421 8, 205 6, 873 7, 003 4, 646 1, 718 701	23, 481 23, 231 002 4, 671 6, 857 6, 434 3, 200 1, 107 200	823 767 69 219 220 149 80 30 56	935 910 91 291 222 170 105 31 25	126, 329 121, 442 16, 183 31, 810 30, 638 24, 273 13, 860 5, 679 3, 887	97, 836 90, 784 10, 871 20, 235 25, 877 18, 187 9, 100 3, 508 1, 052	17, 598 17, 001 1, 270 3, 957 4, 645 3, 038 2, 348 1, 107 537	16, 570 16, 319 1, 236 4, 551 4, 592 3, 260 1, 854 826 251	107, 731 104, 381 13, 907 27, 853 25, 993 20, 035 11, 511 4, 482 3, 350	81, 266 80, 465 9, 635 21, 684 21, 285 14, 927 7, 252 2, 682 801
White farm operators, total. Reporting age	180, 929 174, 720 14, 607 85, 492 41, 963 39, 601 28, 484 15, 692 6, 200	173, 263 171, 104 12, 820 40, 303 44, 562 39, 285 23, 703 10, 431 2, 159	69, 380 66, 687 1, 032 6, 808 14, 423 17, 938 16, 358 10, 068 2, 693	83, 729 82, 545 2, 581 12, 825 20, 990 23, 305 15, 491 7, 363 1, 184	47, 097 45, 059 662 8, 971 8, 452 11, 433 12, 061 8, 480 2, 038	61, 784 60, 779 1, 707 8, 486 14, 521 17, 274 12, 458 6, 333 1, 005	22, 283 21, 028 370 2, 807 5, 971 6, 505 4, 207 1, 588 055	21, 945 21, 760 874 4, 339 6, 469 6, 031 3, 033 1, 020 179	779 726 63 207 207 140 79 30 53	850 825 84 268 202 157 93 26	110, 770 107, 310 13, 512 28, 417 27, 333 21, 013 12, 047 4, 994 8, 454	88, 684 87, 734 10, 155 27, 215 23, 370 15, 823 8, 110 8, 052 950	16, 569 16, 055 1, 220 3, 760 4, 392 8, 376 2, 185 1, 122 514	15, 455 15, 223 1, 178 4, 329 4, 280 2, 953 1, 711 772 282	94, 201 91, 261 12, 292 24, 667 22, 941 17, 637 9, 862 3, 872 2, 040	78, 229 72, 511 8, 977 22, 886 10, 090 12, 870 0, 408 2, 280 718
Colored farm operators, total. Roporching age. Under 25 years. 25 to 34 years. 35 to 44 years. 45 to 54 years. 55 to 64 years. 65 years and over. Not reporting age.	92, 937 22, 223 1, 970 4, 751 5, 034 5, 338 3, 438 1, 692 714	18, 726 18, 473 1, 345 8, 753 4, 771 4, 791 2, 417 1, 390 252	8, 384 8, 056 293 1, 346 1, 716 2, 069 1, 625 1, 007 278	9, 488 9, 338 622 1, 705 2, 244 2, 414 1, 418 935 150	6, 550 6, 318 242 1, 038 1, 314 1, 571 1, 270 877 232	8, 002 7, 873 1, 873 1, 850 2, 011 1, 251 848 129	1, 784 1, 738 51 308 402 498 349 130 46	1, 486 1, 465 88 332 888 403 167 87 21	44 41 6 12 13 9 1	85 85 7 28 20 13 12 5	14, 559 14, 126 1, 671 3, 303 8, 305 8, 200 1, 812 686 433	9, 152 9, 050 716 2, 020 2, 507 2, 567 2, 667 466 102	1, 029 1, 000 56 107 253 202 163 75 23	1, 116 1, 096 58 222 312 307 143 54 19	13, 530 13, 120 1, 615 3, 196 8, 052 2, 098 1, 640 610 410	8, 037 7, 054 658 1, 798 2, 195 2, 057 844 402 83
All farm operators Reporting age Under 25 years 25 to 34 years 35 to 44 years 45 to 54 years 55 to 64 years 65 years and over Not reporting age	495, 489 470, 723 51, 018 102, 234 115, 011 104, 701 07, 883 38, 786 15, 700	436, 033 431, 630 40, 802 104, 770 108, 927 91, 478 54, 618 30, 960 4, 403	190, 515 184, 564 3, 543 10, 980 42, 008 50, 272 40, 741 28, 020 6, 951	201, 210 199, 108 5, 990 31, 335 50, 214 50, 905 37, 348 23, 373 2, 045	152, 852 147, 974 2, 817 30, 820 30, 213 34, 680 25, 870 4, 878	171, 427 169, 655 4, 258 24, 383 41, 371 48, 690 38, 042 22, 011 1, 772	37, 663 36, 590 726 5, 421 11, 182 11, 059 6, 061 2, 141 1, 073	29, 783 29, 510 1, 732 6, 952 8, 843 7, 215 3, 406 1, 362 273	3, 314 3, 006 249 852 857 657 344 137 218	2, 514 2, 446 271 769 662 440 203 101 68	301, 660 292, 003 47, 226 81, 402 72, 146 53, 802 20, 708 10, 629 9, 597	932, 309 280, 019 84, 001 72, 675 58, 051 40, 133 17, 067 7, 492 2, 290	16, 874 16, 225 1, 313 8, 981 4, 708 3, 496 1, 820 907 649	16, 319 16, 053 1, 603 4, 758 4, 282 2, 958 1, 467 025 266	284, 786 275, 888 45, 913 77, 421 67, 438 50, 366 24, 078 9, 722 8, 048	215, 990 213, 960 82, 938 67, 917 53, 760 97, 175 15, 600 6, 567 2, 024
White farm operators, total. Reporting age Under 26 years 25 to 34 years 35 to 44 years 45 to 54 years 55 to 64 years 55 years and over Not reporting age	409, 420 806, 004 39, 587 83, 738 96, 545 87, 057 57, 105 32, 632 12, 762	357, 249 353, 549 31, 712 87, 118 90, 988 72, 906 45, 647 25, 118 3, 700	160, 879 164, 486 3, 053 18, 160 38, 234 44, 688 85, 917 24, 428 5, 393	177, 671 175, 867 5, 204 28, 478 45, 422 44, 008 32, 835 19, 860 1, 864	136, 884 132, 435 2, 424 13, 251 28, 196 35, 121 30, 791 22, 652 4, 449	152, 034 150, 415 8, 780 22, 285 37, 590 38, 070 20, 958 18, 773 1, 010	32, 995 32, 051 629 4, 915 10, 038 9, 567 5, 120 1, 776 944	25, 687 25, 392 1, 474 6, 193 7, 823 5, 038 2, 877 1, 087 245	3, 296 3, 011 243 835 838 631 334 130 215	2, 380 2, 318 255 741 630 412 189 91 62	286, 921 229, 167 36, 291 64, 737 57, 473 41, 738 20, 854 8, 074 7, 154	177, 198 175, 424 26, 253 57, 800 44, 936 28, 540 12, 623 5, 107 1, 774	15, 479, 14, 870 1, 205 8, 725 4, 327 8, 158 1, 644 811 609	13, 442 13, 212 1, 406 4, 124 3, 014 2, 287 1, 143 038 230	220, 842 214, 297 35, 080 61, 012 53, 146 38, 580 19, 210 7, 263 6, 545	163, 756 162, 212 24, 847 53, 775 41, 322 26, 259 11, 480 4, 520 1, 544
Colored farm operators, total. Reporting age. Under 25 years. 25 to 34 years. 35 to 44 years. 45 to 54 years. 55 to 64 years. 65 years and over. Not reporting age.	86, 063 83, 069 11, 431 18, 490 18, 400 17, 734 10, 778 6, 154 3, 004	78, 784 78, 081 0, 150 17, 061 17, 030 18, 512 8, 071 5, 848 703	20, 686 20, 078 490 1, 814 3, 774 5, 584 4, 824 3, 502 558	23, 539 23, 358 786 2, 857 4, 702 6, 807 4, 513 3, 513	15, 968 15, 539 303 1, 308 2, 630 4, 002 3, 889 3, 227 429	19, 893 10, 240 528 2, 008 3, 772 5, 620 3, 984 3, 238 153	4, 668 4, 539 97 500 1, 144 1, 492 935 365 120	4, 146 4, 118 258 759 1, 020 1, 277 520 275 28	17 19 26 10 7 3	10 6	•	55, 111 54, 595 8, 348 14, 776 13, 115 11, 587 4, 444 2, 325 516	1, 395 1, 355 108 250 381 338 170 90 40	2, 877 2, 841 257 634 608 671 324 287	63, 044 61, 541 10, 827 16, 409 14, 202 11, 786 5, 768 2, 450 2, 403	10.918

^{1 1030} figures are for "cash tenants" only, while 1920 figures are for "cash," "standing renters," and "unspecified." 1030 figures are for tenants other than those designated as "cash," while 1920 figures are for share, share-cash, and croppers only.

TABLE 7.—FARM OPERATORS, BY AGE, COLOR, AND TENURE, BY DIVISIONS AND STATES: 1930 AND 1920—Con. [Statistics for 1930 relate to April 1, and for 1920 to January 1. See Table 11 for croppers in the South, "White" includes Mexicans and Hindus. "Colored" includes Negroes, Indians, Chinese, Japanese, and all other nonwhite races]

		Negroes, Indians, Chinese, Japanese, and all other nonwhite races														
DIVISION OR STATE, AGE,	тот	AL							MANA	GERS	 				······································	
AND COLOR	· 1		All ow	ners	Full or	vners	I'art o	wners			All ter	nants	Cas	:h 1	Oth	op 2
:	1930.	1920	1930	1920	1930	1020	1980	1920	1930	1920	1930	1920	1930	1920	1930	1920
Mountain Montana																
All farm operators	47, 495 45, 879 1, 386 6, 813 13, 583 12, 461 7, 480 4, 106 1, 616	57, 677 56, 980 1, 054 15, 956 17, 125 11, 731 7, 730 2, 778 697	35, 353 34, 185 549 3, 854 9, 986 9, 955 6, 208 3, 633 1, 108	50, 271 49, 668 1, 104 13, 413 14, 970 10, 450 7, 139 2, 592 603	20, 101 19, 370 345 2, 041 4, 880 5, 375 3, 979 2, 750	88, 491 87, 959 859 9, 779 11, 046 7, 994 5, 971 2, 310 472	15, 252 14, 809 204 1, 813 5, 100 4, 580 2, 229 883 443	11, 840 11, 700 245 3, 634 8, 924 2, 450 1, 108 282 131	514 459 32 75 140 109 71 -32	899 874 73 284 240 156 93 28	11, 628 11, 235 805 2, 884 3, 457 2, 387 1, 201 501 303	6, 507 6, 438 477 2, 259 1, 916 1, 125 504 158	8, 078 2, 963 120 611 958 724 385 165	1, 949 1, 922 101 588 604 300 182 81	8, 550 8, 272 085 2, 273 2, 400 1, 663 816 336 278	4, 558 4, 516 376 1, 671 1, 311 759 322 77 42
White farm operators, total	46, 311 44, 748 1, 328 6, 613 13, 287 12, 187 7, 285 4, 048 1, 563	56, 614 55, 953 1, 602 15, 751 16, 841 11, 482 7, 590 2, 687	34, 332 33, 207 400 3, 688 9, 735 9, 726 6, 030 3, 529 1, 125	49, 280 48, 718 1, 055 13, 227 14, 700 10, 218 7, 000 2, 509 508	19, 259 18, 568 303 1, 905 4, 695 5, 181 3, 825 2, 659	37, 491 37, 052 811 9, 602 10, 805 7, 771 5, 836 2, 227 430	15, 078 14, 630 106 1, 783 5, 040 4, 545 2, 205 870 434	2.447	510 456 32 75 139 109 70 31 54	804 71 282 238 153 92 28	488	8, 439 0, 371 470 2, 242 1, 894 1, 111 408 150 68	949 711 377 161	100 581 595 350	8, 440 8, 168 680 2, 248 2, 464 1, 641 808 327 272	4, 528 4, 486 3,76 1,061 1,209 752 321 77 42
Colored farm operators, total	1, 184 1, 131 58 200 296 264 195 118 53	1,063 1,027 52 205 284 240 146 91	251 229 178 104	985 950 49 186 261 232 130 83	842 808 42 136 191 194 154 91	940 907 48 177 241 223 135 83	179 170 8 30 00 35 24 13	45 43 1 9 20 9 4	1 1 1 1 1		8	68 67 1 17 21 14 6 8	3 9 9	38 37 1 7 9 7 5 8	110 104 5 25 35 22 8 9	30 30 10 12 7 1
IDAHO All farm operators	41, 674		30, 512	84, 647	24, 194	30, 299	G, 318	4, 948	603	758	10, 559	6, 701	3, 125	2, 524	7,434	4, 177
Reporting age Under 25 years 25 to 34 years 35 to 44 years 45 to 54 years 55 to 64 years 65 years and over Not reporting age	39, 916 1, 436 6, 454 10, 467 10, 355 7, 065 4, 139 1, 758	41, 160 1, 689 9, 599 11, 753 9, 680 6, 075 2, 354	29, 242 522 3, 478 7, 294 8, 200 6, 025	988 7, 010 9, 673 8, 476 5, 510	23, 147 426 2, 517 5, 340 6, 414 5, 078 3, 372 1, 047	29, 525 842 5, 854 8, 307 7, 457	6, 095 961 1, 954 1, 792 947 845 223	4, 305 140 1, 150 1, 366 1, 010 481 137 43	546 30 141 143 114 86 32 57	733 68 248 217	10, 128 884 2, 835 3, 030 2, 035 954 300	6, 587 633 2, 341 1, 863 1, 093 507 150	2, 996 108 730 916 669 343 170	2, 453 171 762 745	7, 132 7, 132 2, 105 2, 114 1, 360 611 220 302	4, 134 402 1, 579 1, 118 032 269 74 43
White farm operators, total	40, 976 39, 237 1, 420 6, 341 10, 303 10, 172 6, 945 4, 056 1, 739	40,670 1,666 9,511 11,613 9,571 6,000 2,309	28, 786 512 3, 398 7, 192 8, 103 5, 940 3, 641	33, 485 068 6, 954 9, 588 8, 397 5, 448 2, 130	28, 837 22, 801 418 2, 461 5, 266 6, 339 5, 008 3, 309 1, 036	29, 948 29, 101 8, 226 5, 801 8, 226 7, 381 4, 968 1, 993 757	6, 207 5, 985 94 937 1, 926 1, 764 932 332 222	4, 836 4, 294 146 1, 153 1, 362 1, 016 480 137 42	597 540 30 140 141 112 80 31	08 248 217 111 58 31	2,970 1,957 919 384	6, 556 6, 452 630 2, 309 1, 808 1, 063 494 148 104	711 885 613 821 100	2, 396 2, 334 108 736 000 435 225 74 62	7, 348 7, 047 713 2, 002 2, 085 1, 344 598 215 301	4, 160 4, 118 402 1, 573 1, 112 628 200 74 42
Colored farm operators, total	698 670 16 113 104 183 120 83	480 23 88 140 109 75 45	450 10 80 102 103 85 70	20 56 85 79 62 43	357 346 8 56 74 75 70 63	351 334 20 53 81 76 61 43 17	111 110 24 28 28 15 13	12 11 8 4 3 1	0 0 1 2 2 2		224 217 0 32 60 78 35	145 135 32 82 55 80 13 2	138 132 8	128 119 3 26	86 85 3 13	17 16 6 6 4
WYOMING All farm operators Reporting age Under 25 years 25 to 34 years 35 to 44 years 45 to 54 years 55 to 64 years 55 years and over Not reporting age	18, 011 15, 407 509 2, 743 4, 598 3, 844 2, 398 1, 315	15, 748 15, 450 616 4, 090 4, 557 3, 300 2, 049 844 202	11, 741 241 1, 679 3, 486 3, 119 2, 045 1, 171	18, 403 13, 163 465 3, 375 3, 708 2, 868 1, 876 781	7, 896 7, 619 198 1, 102 2, 003 1, 921 1, 408 897 277	10, 681 10, 476 398 2, 690 2, 250 1, 524 605 205	4, 299 4, 122 43 577 1, 303 1, 198 637 274 177	9, 722 2, 687 67 085 858 600 852 116 85	296 208 15 62 89 54 37 11 28	65 18 0	3, 520 3, 308 253 1, 002 1, 023 671 316 133 122	1,968 1,926 119 587 644 367 165 64	1, 125 1, 087 59 274 350 237 115 52	778 40 202 271 161 73	2, 395 2, 311 104 728 673 434 201 81 84	1, 168 1, 148 70 385 373 206 82 23 20
White farm opera- tors, total. Reporting age. Under 25 years. 25 to 34 years. 35 to 44 years. 45 to 54 years. 55 to 64 years. 65 years and over. Not reporting age.	15, 748 15, 160 497 2, 692 4, 546 8, 778 2, 358 1, 294		239 1, 050 3, 454 3, 062 2, 015 1, 152 446	13, 280 13, 046 467 3, 353 3, 768 2, 834 1, 862 772 234	7, 786 7, 460 107 1, 075 2, 067 1, 867 1, 382 270	10, 563 10, 364 890 2, 668 2, 911 2, 229 1, 510 656 190		2, 717 2, 682 67 685 857 605 352 116	295 267 15 62 89 53 37 11 28	377 367 32 128 115 65 18	3, 435 3, 321 243 080 1, 003 058 306 131 114	1, 929 1, 880 118 579 631 352 147 53 42	1, 118 1, 070 58 271 340 236 114 52 87	743 40 107 200 150	2, 392 2, 246 185 700 657 423 102 70 77	1, 157 1, 137 78 382 371 202 81 23 20

^{1 1930} figures are for "eash tenants" only, while 1920 figures are for "cash," "standing renters," and "unspecified." 1930 figures are for tonants other than those designated as "eash," while 1920 figures are for share, share-eash, and croppers only.

TABLE 7.—FARM OPERATORS, BY AGE, COLOR, AND TENURE, BY DIVISIONS AND STATES: 1930 AND 1920—Con. [Statistics for 1930 relate to April 1, and for 1920 to January 1. See Table 11 for croppers in the South. "White" includes Mexicans and Hindus. "Colored" includes Nogrous, Indians, Chinese, Japanese, and all other nonwhite races]

				gross, Indi	OWNE					Ī			TENA	nts		====
DIVISION OR STATE, AGE,	TOT	AL	All ov	vners	Full or	vnors	Part o	yners	MANA	ers .	All tor	ants	Cas	h i	Othe	or a
	1980	1920	1930	1920	1930	1920	1930	1920	1930	1920	1930	1920	1980	1920	1930	1920
MOUNTAIN—Continued WYOMING—Continued Colored farm operators, total Reporting ago. Under 25 years 25 to 34 years 35 to 44 years 45 to 54 years 55 to 64 years 65 years and over Not reporting ago.	263 247 12 51 52 71 40 21	169 163 9 30 43 49 22 10 6	I 57	8 22 30 34 14	160 153 1 27 26 54 28 10	118 112 8 22 29 30 14	17/ 16/ 12/ 6/ 8/ 4	5 5	1 1		88 77 10 22 20 13 10 2 8	48 40 1 8 13 15 8	12 11 1 3 4 2 1	35 35 11 11 7 7	73 06 9 10 16 11 9 2	11 11 1 3 2 4 1
COLORADO All farm operators Reporting age. Under 25 years 25 to 34 years 35 to 44 years 45 to 54 years 55 to 64 years 65 years and over Not reporting age.	59, 956 57, 013 2, 390 9, 591 15, 102 14, 218 9, 020 5, 780 2, 043	50, 934 59, 000 2, 414 13, 965 15, 885 13, 702 9, 082 3, 952	36, 520 550 3, 888 9, 220 10, 070 7, 811 4, 960	44,509 1,175 8 9,265 11,766 11,048 2 7,830 3,515	26, 929 25, 382 304 2, 447 5, 710 6, 723 5, 924 4, 214 1, 547	\$5, 558 34, 987 848 0, 695 8, 917 8, 750 0, 631 3, 137	11, 497 11, 138 180 1, 441 3, 515 3, 353 1, 888 755 359	9, 788 0, 612 327 2, 570 2, 840 2, 280 1, 100 378 126	838 758 60 185 222 105 86 40	880 855 72 278 210 100 88 35	20, 092 10, 735 1, 786 5, 518 5, 655 3, 977 2, 028 771 957	18, 763 13, 540 1, 167 4, 422 3, 903 2, 488 1, 164 402 217	213 062 1, 188 003 488 234	3,822 232 1,089 1,108 700 427	16, 492 15, 742 1, 573 4, 550 4, 467 3, 060 1, 540 537 750	9, 879 9, 724 935 3, 333 2, 795 1, 689 737 235 155
White farm opera- tors, total Reporting age. Under 25 years 25 to 34 years 35 to 44 years 45 to 54 years 55 to 64 years 65 years and over Not reporting age.	0, 535 14, 065 13, 971 0, 832 5, 752	2, 40/ 13, 85/ 15, 05/ 13, 58/ 9, 03/ 3, 920	30, 31- 54- 3, 87- 5 9, 17- 1 10, 00 7, 77	44, 352 1, 170 0, 224 8, 11, 689 3, 10, 988 2, 7, 794 7, 3, 487	25, 203 358 2, 429 5, 071 6, 666 5, 887 4, 198	6, 664 8, 854 8, 700 6, 597 3, 110	11, 100 180 1, 441 3, 507 3, 338 1, 885	9, 704 9, 578 9, 578 2, 560 2, 835 2, 282 1, 107 377 120	184 222 108 86 40	71 276 215 105 87	20, 304 19, 370 1, 781 5, 481 5, 565 3, 803 1, 075 705	398	3, 80; 21; 95 1, 16; 85 47; 3; 23	8, 056 3 230 2 1, 049 3 1, 021 5 769 4 423 4 164	4, 529 4, 402 2, 948 1, 501 531	1,662 731 234
Colored farm operators, total. Reporting age. Under 25 years. 25 to 34 years. 35 to 44 years. 46 to 34 years. 55 to 64 years. Not reporting age.	573 13 56 13 24 9	54 7 23 7 11 4 4 5 3	5 20 0 1 0 4 8 7		17- 18- 18- 18- 18- 18- 18- 18- 18- 18- 18	1 213 3 3 5 63 3 55 7 8	3 82 5 1 3 12	10 14		9 6		29: 60 15: 5	2 10 3 1 2 2 7 5 0 1	2 160	268 5 2 5 27 65	1 26 65 27 6 1
NEW MEXICO All farm operators Reporting age Under 25 years 25 to 34 years 35 to 44 years 45 to 54 years 55 to 64 years 65 to 64 years 75 to 67 years and over Not reporting age	20,79 1,30 5,16 7,58 0,97 5,25 3,50	7 29, 43 7 1, 35 2 5, 90 7 7, 20 4 7, 04 8 5, 00 9 2, 70	7 23, 38 4 03 5 3, 43 7 5, 90 8 5, 73 8 4, 53 15 3, 13	32 25, 41 20 06 23 4, 88 05 6, 18 13 6, 23 30 4, 50 70 5 54	18, 68 53 1, 75 2, 75 0 4, 60 2 4, 38 0 3, 67 8 2, 73	8 21, 24 82 8 4, 00 2 4, 94 6 5, 21 0 3, 94	8 60 7 1,30 6 1,32 2 86	4, 17; 6, 87; 8, 1, 24; 7, 1, 01; 8, 23;	1 31 7 2 8 9 2 8 0 0 4 2 4 1	2 425 6 5 123 1 107 7 7	6, 103 1, 054 7 1, 60 5 1, 10 6 1, 10 7 31	3, 60 33 4 95 1 91 74 3 45 7 20	6 1, 47 5 8 1 42 1 33 8 17	5 1, 12: 1 93 6 273 9 81- 17 24	4, 628 3 563 8 1, 288 4 1, 181 6 857 7 516 8 226	2,475 242 673 597 495 331 137
White farm operators total Reporting ago. Under 25 years 25 to 34 years 35 to 44 years 45 to 54 years 55 to 64 years 65 years and over Not reporting ago.	28, 05 27, 00 1, 18 4, 05 6, 91 - 6, 20 4, 81 3, 20	6 27, 58 8 1, 26 14 5, 6 2 6, 76 14 6, 5 16 4, 8 18 2, 5	33 20, 74 10 2, 9 16 2, 9 18 5, 2 78 5, 0 20 4, 0 56 2, 8	04 23, 79 14 88 23 4, 58 40 5, 73 40 5, 82 93 4, 38	5 16, 06 3 42 8 2, 27 3 8, 96 1 8, 74 0 3, 24	10, 02 78 78 78 79 4, 40 4, 80 11 3, 78 14 2, 14	18 4, 61 16 8 11 6t 11, 28 16 1, 30	0 4, 16 8 14 2 87 2 1, 24 4 1, 01 2 05 2 28	7 31 7 2 7 2 8 8		0 6,05	0 8,36 0 93 0 93 2 86 8 68 8 39	18 1, 4 15 30 3 10 4 133 3 102 1	54 1, 11 00 0 53 27 16 30	0 4,590	2, 258 242 3 653 563 439 4 265 5 96
Colored farm opera tors, total. Reporting ago Under 25 years. 25 to 34 years. 35 to 44 years. 45 to 54 years. 55 to 64 years. 65 years and over. Not reporting ago	3, 34 2, 73 60 44	31 1,8 19 38 3 75 4 30 4 48 2	54 2, 0 85 1 10 5 00 0 70 0 72 4	178 1, 65 15 8 1600 28 150 48 164 4 143 29 1600 1	24 2, 55 35 1 18 4 10 0 11 0 11 0 13 2	04 1, 0 13 2 37 2 35 4 11 4 20 2 80 1	20 85 07 66 10	7 4 2 3 1 1 3 4 (1) 3	1		2 t	3 25 4	30 28 21 42 58 66 41 2	28 1 21 1 1 3 4 7 5 1 2	1	9 219 217 3
ARIZONA All farm operators. Reporting age. 25 to 34 years. 35 to 44 years. 45 to 64 years. 55 to 64 years. 65 years and over. Not reporting age.	12, 5 3 1, 9 3, 3 8, 2 2, 2 1, 3	62 9, 7 59 3 41 2, 0 46 2, 8 98 2, 3 89 1, 4	00 0, 8 73 1, 5 113 1, 5 115 2, 8 150 2, 6 1, 8 1, 8 1, 8	305 7, 6 210 2 384 1, 4 525 2, 1 355 1, 9 033 1, 2	71 8, 8 20 1 30 1, 1 81 2, 0 10 2, 2 88 1, 0	80 6,7 87 1 32 1,2 62 1,9 42 1,6 74 1,1	95 1, 5 90 2 42 2 90 4 97 4 68 2 86	09 8 23 52 1 33 2 13 2 59 1 99 58	70 4 33 97 1 75 1 13 1 20 38 23 -	37 22 60 22	75 2, 26 20 19 82 4 88 06 53 55 23 2 9 1 80 1	00 1,7 25 1 55 4 34 5 21 3	54 1, 0 24 92 40	600 8 42 2 333 2 333 2 449 2	50 1, 16 31 8 38 24 67 31 14 22 79 11	0 895 3 93

^{1 1930} figures are for "eash tenants" only, while 1920 figures are for "eash," "standing renters," and "unspecified." 1930 figures are for tenants other than those designated as "eash," while 1920 figures are for share, share-eash, and croppers only.

Table 7.—FARM OPERATORS, BY AGE, COLOR, AND TENURE, BY DIVISIONS AND STATES: 1930 AND 1920—Con. [Statistics for 1930 relate to April 1, and for 1920 to January 1. See Table 11 for croppers in the South. "White" includes Mexicans and Hindus. "Colored" includes Negroes, Indians, Ohinese, Japanese, and all other nonwhite races]

	1				OWNE	RS							TENA	NTS		
DIVISION OR STATE, AGE, AND COLOR	TOT	AL	vo IfA	ners	Full o	wners	Part o	wners	MANA	.GERS	All te	nants	Cas	sh I	Oth	er 1
	1980	1920	1930	1920	1980	1920	1930	1920	1930	1920	1930	1920	1980	1920	1930	1920
MOUNTAIN—Continued ARIZONA—Con. White farm opera-	-															
tors, total Reporting age Under 25 years 25 to 34 years 35 to 44 years 45 to 54 years 55 to 64 years 50 years and over Not reporting age	10, 220 9, 620 271 1, 432 2, 617 2, 565 1, 725 1, 010 600	9, 329 9, 090 353 1, 896 2, 636 2, 195 1, 378 632 239	7, 556 7, 159 126 907 1, 855 1, 990 1, 400 881 397	7,816 7,149 211 1,342 2,041 1,768 1,212 575 167	8,080 5,721 106 673 1,413 1,595 1,148 786 339	6, 423 6, 279 178 1, 147 1, 768 1, 556 1, 093 537 144	1, 496 1, 438 20 234 442 805 252 05	898 870 33 195 273 212 119 88 23	479 401 24 03 117 98 48 21 78	300 271 20 81 86 52 23 9	2, 185 2, 060 121 432 645 477 277 108 125	1,718 1,670 122 473 500 375 143 48	200 317 236 158	815 790 31, 222 234 198, 75 30, 25	1, 118 1, 045 81 226 328 241 119 60	898 880 91 261 275 177 68 18
Colored farm operators, total. Reporting age. Under 25 years. 25 to 34 years. 35 to 44 years. 45 to 54 years. 55 to 64 years. 05 years and over. Not reporting age.	3, 953 2, 942 88 500 720 733 504 310 1, 011	646 610 20 117 179 164 80 50	3, 798 2, 736 84 477 670 665 533 307 1, 002	558 522 18 97 140 142 70 40 31	3,667 2,665 81 459 649 647 526 303 1,002	547 510 18 95 188 141 75 49	71 71 3 18 21 18 7 4	8 6 2 2 1 1	69 66 20 24 12 1 3	5 4 2 1	146 140 4 23 39 44 19 11	88 84 2 19 37 21 4 1	48 45 2 7 10 13 5 2 3	72 69 10 33 10 4	98 05 2 16 23 31 14 9	16 15 2 8 4 5
All farm operators Reporting age Under 25 years 25 to 34 years 35 to 44 years 45 to 54 years 55 to 64 years 65 years and over Not reporting age	27, 159 25, 902 950 4, 534 6, 685 6, 369 4, 690 2, 665 1, 257	25, 662 25, 219 1, 265 5, 550 6, 667 5, 973 3, 984 1, 774 443	25, 608 22, 534 517: 3, 405 5, 812: 5, 787 4, 436 2, 577 1, 074	22, 579 22, 212 792 4, 463 5, 862 5, 561 3, 811 1, 723 367	19,046 18,138 395 2,450 4,369 4,682 3,842 2,400 908	19, 134 18, 818 005 8, 482 4, 751 4, 856 8, 480 1, 644 316	4, 862 4, 306 122 955 1, 443 1, 105 594 177 166	3, 445 3, 394 187 981 1, 111 705 331 70 51	230 206 27 63 46 29 27 14 24	296 283 58 80 72 45 17 5	3, 321 3, 162 406 1, 066 827 553 236 74 159	2,787 2,724 415 1,007 733 867 156 46 63	1,285 1,285 103 383 388 200 108 34 50	1, 362 1, 328 136 400 382 224 95 31	9, 086 1, 027 303 683 480 284 128 40	1, 425 1, 396 270 547 351 143 01 15 20
White farm operators, total Reporting age Under 25 years 25 to 34 years 35 to 44 years 45 to 54 years 55 to 64 years 65 years and over Not reporting age	26, 591 25, 387 935 4, 452 6, 554 0, 190 4, 624 2, 632 1, 204	25, 248 24, 812 1, 255 5, 450 0, 524 5, 889 3, 933 1, 752 436	23, 246 22, 218 506 3, 353 5, 720 5, 700 4, 380 2, 553 1, 028	22, 340 21, 977 786 4, 411 5, 805 5, 505 3, 769 1, 701 363	18,715 17,863 384 2,406 4,290 4,602 3,791 2,380 802	18, 908 18, 596 599 3, 433 4, 609 4, 804 3, 439 1, 622 312	4, 531 4, 865 122 947 1, 430 1, 098 589 173 166	3, 432 3, 381 187 978 1, 106 701 330 70 51	230 206 27 63 46 29 27 14 24	203 281 57 80 71 45 17 5	8, 115 2, 963 402 1, 036 782 401 217 65 152	2, 615 2, 554 412 962 648 339 147 40 61	1, 145 1, 000 102 306 305 207 91 28 40	1, 216 1, 184 133 425 308 200 87 31 32	1, 970 1, 864 300 670 477 254 126 37 106	1, 390 1, 370 279 837 340 139 60 15 29
Colored farm opera- tors, total	568 515 15 82 131 170 75 33 53	414 407 10 97 143 84 51 222	362 316 11 52 80 87 50 24 46	239 235 0 52 57 50 42 22 4	331 285 11 44 79 80 51 20 46	228 2222 6 49 52 52 52 41 22 4	31 81 87 7 5 4	13 13 3 5 4 1		3 2 1	203 100 4 30 45 02 10 0	172 170 3 45 85 28 9	140 180 1 17 33 02 17 6	146 144 3 35 74 24 8	66 03 3 13 12 30 2 3	26 26 10 11 4 1
NEVADA All farm operators Reporting age Under 25 years 25 to 34 years 35 to 44 years 45 to 54 years 55 to 64 years 65 years and over Not reporting age	8, 442 8, 238 60 420 857 888 654 353 204	8, 163 3, 073 81 507 763 448 257 90	2, 770 2, 615 34 285 649 747 576 324 155	2, 699 2, 626 54 450 784 677 405 247 73	2, 464 2, 327 80 242 659 640 537 310	2, 493 2, 431 51 414 711 629 380 240 62	\$08 288 4 43 90 98 39 14 18	208 105 3 45 73 48 10 7	227 200 9 42 60 40 29 11 27	168 159 7 34 60 36 18 4	445 423 23 93 148 92 49 18 22	296 288 200 104 83 60 25 0	258 245 5 49 00 01 33 7	171 167 100 59 57 27 12 2	180 178 18 44 58 31 16 11	126 121 10 45 20 23 13
White farm operators, total Reporting age. Under 25 years. 25 to 34 years. 35 to 44 years. 45 to 54 years. 55 to 64 years. 65 years and over Not reporting age.	3, 131 2, 933 62 381 792 800 590 590 198	2, 944 2, 859 74 566 867 706 415 231 85	2, 492 2, 341 30 251 504 668 510 282 151	2, 491 2, 423 47 430 729 622 372 223 68	2, 211 2, 077 26 211 511 577 483 269 134	2, 288 2, 231 44 385 657 570 353 210 57	281 264 40 83 91 33 13	203 192 8 45 72 40 19 7	221 194 91 39 58 49 28 11 27	167 158 7 33 60 36 18 4	418 308 23 91 140 83 40 15	286 278 20 103 78 48 26 4	944 234 5 49 80 57 31 6	167 163 10 50 53 27 12 2	174 164 18 42 54 20 15	119 115 10 44 25 21 13 2
Colored farm operators, total Reporting age Under 25 years 25 to 34 years 35 to 44 years 45 to 54 years 55 to 64 years 65 years and over Not reporting age 1930 feures are for	311 305 4 39 65 88 04 45	218 214 7 31 60 67 33 26 5		208 203 7 29 55 55 38 24 5			25 24 3 7 7 6 1	3 3 1 2	6 6 3 2	1	27 25 2 8 9 3 3 3	10 10 1 5 2	12 13 4 4 2 1	4	15 14 2 5 1 2 2	6 6 1 1 2 2

^{1 1030} figures are for "eash tenants" only, while 1920 figures are for "cash," "standing renters," and "unspecified." 1 1030 figures are for tenants other than those designated as "cash," while 1920 figures are for share, share cash, and croppers only.

TABLE 7.—FARM OPERATORS, BY AGE, COLOR, AND TENURE, BY DIVISIONS AND STATES: 1930 AND 1920—Con. [Statistics for 1930 relate to April 1, and for 1920 to January 1. See Table 11 for croppers in the South. "White" includes Mexicans and Hindus. "Colored" includes Negroes, Indians, Chinese, Japanese, and all other nonwhite races]

					OWNE	rs							TENA	NTS		
DIVISION OR STATE, AGE, AND COLOR	TOT	AL	All ov	vners	Full o	wners	Part o	wners	MANA	GERS	All to	ants	Cas	h ¹	Oth	or 2
	1930	1920	1930	1920	1980	1920	1930	1920	1930	1920	1930	1920	1930	1920	1930	1920
Pacific Washington																
All farm operators Reporting age Under 25 years 25 to 34 years 35 to 44 years 45 to 54 years 55 to 64 years 65 years and over Not reporting age 15 to 64 years 165 years and over 165 years 165 yea	70, 904 68, 104 1, 079 7, 343 15, 664 18, 453 14, 773 10, 792 2, 800	66, 288 65, 422 1, 878 10, 900 16, 736 16, 650 13, 079 6, 173	57, 588 55, 413 465 4, 250 11, 715 15, 576 13, 293 10, 116 2, 175	52, 701 52, 052 830 6, 501 12, 715 14, 254 11, 958 5, 704	49, 702 47, 792 307 8, 302 9, 542 13, 225 11, 812 9, 424 1, 010	44, 832 44, 268 573 4, 890 10, 445 12, 240 10, 780 5, 340	7, 886 7, 621 08 858 2, 173 2, 850 1, 481 601 265	7, 869 7, 784 257 1, 701 2, 270 2, 014 1, 178 364 85	1, 238 1, 141 40 239 327 204 172 60 97	1, 168 1, 135 96 301 331 242 109 50 33	12, 078 11, 550 574 2, 854 3, 622 2, 584 1, 308 608 528	12, 419 12, 235 952 4, 014 3, 690 2, 154 1, 012 413 184	5, 721 5, 470 240 1, 171 1, 671 1, 837 719 332 251	6, 299 6, 188 283 1, 674 2, 055 1, 258 627 291 111	6, 357 6, 080 334 1, 683 1, 951 1, 247 589 276 277	6, 120 6, 047 669 2, 340 1, 635 896 885 122 73
White farm operators, total	69, 555 66, 810 1, 007 7, 204 15, 380 18, 034 14, 542 10, 637 2, 745	65, 022 64, 170 1, 839 10, 607 10, 268 16, 347 12, 940 0, 085 846	13, 141	52, 184 51, 547 809 6, 535 12, 608 14, 113 11, 850 5, 626	48, 974 47, 102 365 8, 335 9, 416 13, 030 11, 670 0, 280 1, 872	44, 865 43, 803 554 4, 841 10, 353 12, 110 10, 683 5, 202 552	7, 804 7, 540 58 850 2, 145 2, 332 1, 471 084 204	7, 829 7, 744 255 1, 694 2, 255 2, 003 1, 173 304 85	1, 051 960 38 218 274 200 154 67	1, 159 1, 126 95 290 325 242 109 56	11, 726 11, 208 540 2, 801 3, 551 2, 403 1, 247 600 518	11, 679 11, 503 935 3, 863 3, 335 1, 092 975 403 176	5, 458 5, 212 220 1, 132 1, 611 1, 248 674 327 246	5,595 5,492 270 1,531 1,709 1,106 592 284 103	6, 268 5, 996 326 1, 669 1, 940 1, 215 573 273 272	6, 084 6, 011 665 2, 332 1, 626 886 383 119 73
Colored farm operators, total. Reporting age	1, 349 1, 294 72 139 278 419 231 155 55	1, 266 1, 246 39 209 468 303 139 88 20	771 42 65 154 213	517 505 21 56 107 141 102 78 12	728 690 322 57 126 195 142 138 88	477 405 19 40 92 130 97 78 12	. 10	40 40 2 7 15 11 5	187 181 2 21 53 85 18 2		959 842 28 53 71 121 01 8	740 732 17 151 355 162 37 10	60 80	704 606 13 143 346 152 35 7	89 84 8 14 11 82 16 3 5	36 36 4 8 9 10 2 3
OREGON All farm operators Reporting ago Under 25 years 25 to 34 years 35 to 44 years 45 to 54 years 55 to 64 years 65 years and over Not reporting age	55, 153 52, 988 891 6, 089 12, 685 13, 845 11, 254 8, 224 2, 165	50, 206 49, 476 1, 424 8, 911 12, 608 12, 213 9, 504 4, 816	42, 857 385 3, 692 9, 675 11, 500 10, 040	39, 863 39, 293 5, 655 9, 682 10, 400 8, 472 4, 410	86, 674 35, 250 315 2, 804 7, 454 0, 250 8, 570 0, 857 1, 415	8, 679 7, 470 4, 087] 708	6, 563 6, 486 140 1, 300 1, 988 1, 721 1, 002 823 77	842 763 34 154 203 194 116 62 70	893 53 245 250 198 109	9, 368 472 2, 243 2, 807 2, 151 1, 098	9, 290 697 3, 011 2, 676 1, 615 923 308	4, 973 201 1, 113 1, 505 1, 193 624 337	4,895 276 1,442 1,454 017 554 252	4, 584 4, 395 271 1, 130 1, 302 958 474 200 189	4, 454 4, 895 421 1, 560 1, 222 608 869 118 59
White farm opera- tors total. Reporting age	6, 026 12, 529 13, 024 11, 141 8, 145	1, 405 8, 817 12, 424 12, 088 9, 427	42, 436 375 8, 053 9, 570 11, 389 9, 950	5, 603 9, 508 10, 322 8, 408 4, 346	8,490 0,780	32, 490 517 4, 300 7, 620 8, 610 7, 410 4, 024	7, 505 70 885 2, 215 2, 237 1, 454 704	998 322	34 148 100 188 112 61	886 62 8 248 9 246 198 2 100		9, 084 690 2, 971 2, 581 1, 568 910 304	4,790 190 1,008 1,460 1,100 607 832	1, 425 1, 417 900 548 249	4, 551 4, 364 270 1, 126 1, 294 943 472 259 187	4, 330 4, 272 417 1, 546 1, 164 608 362 115 58
Colored farm opera- tors, total Reporting ago	683 656 22 64 156 221 113	507 10 04 184 124 77	421 10 10 10 10 10 11 11 11 10 11 11 11 11	363 111 52 0 84 78 0 64	80 93 98 83	308 11 40 65 60 60 60	33	12 12	20			200 7 40 00 47 13	177 7 11 10 16 7 89 8 17	83 3 17 3 37 17 0	4 8 15 2	30 7 1
CALIFORNIA All farm operators Roporting age. Under 25 years. 25 to 34 years. 35 to 44 years. 45 to 54 years. 55 to 64 years. 65 years and over. Not roporting age.	126, 816 1, 89 13, 711 30, 761 85, 236 27, 296 17, 92; 8, 861	115, 257 2, 851 10, 329 30, 879 1, 270 11, 079	7 07, 212 77(2 7, 441 2 21, 231 0 27, 521 0 23, 771 2 16, 45	2 85, 945 1, 376 5 11, 001 20, 784 3 23, 972 3 18, 686 1 10, 128	84, 605 65, 686 17, 596 23, 738 21, 21,	74, 454 5 1, 110 8, 865 17, 405 3 20, 866 7 16, 707 9, 407	12,600 12,366 1,366 3,645 0 3,790 7 2,556	11, 401 257 3 2, 133 3 3, 376 3 1, 803 1 603	6, 829 7 178 2 1, 22 1, 22, 03 2 2, 00 2 80 2 42	8 4,80° 8 1,09° 6 1,58 8 1,07° 4 57° 6 25	7 22, 776 3 940 7 5, 040 1 7, 486 3 5, 646 3 2, 621 4 1, 040	5 24, 505 1, 246 0 7, 22 1 8, 50 0 4, 826 3 2, 009	5	3, 041 7 3, 041 6, 282 1 2, 010 3 1, 237 7 420	9,707 464 2,078 3,112 2,419 1,220	10, 128 065 3, 283 3, 225 1, 915 771 269
White farm opera- tors, total. Reporting age. Under 25 years. 25 to 34 years. 45 to 64 years. 55 to 64 years. 65 years and over. Not reporting age.	180, 204 121, 646 1, 67 12, 056 20, 503 33, 266 26, 57 17, 677 8, 558	1 108, 031 2, 704 3 18, 086 3 27, 954 3 28, 466 1 20, 85 7 10, 88	9 05, 75; 5 70; 6 7, 80; 5 20, 90; 0 27, 05;	2 84, 72 1, 350 7 10, 818 1 20, 38 4 23, 66 5 18, 518 8 0, 990	83, 316 50' 6 5, 000 17, 353 2 23, 316 0 20, 941 0 15, 140	3 73, 300 7 1, 00- 9 8, 720 3 17, 06- 9 20, 53- 8 16, 64- 0 9, 33	12, 43 1 10 1 3, 60 1 3, 73 1 2, 53 7 1, 11	4 11, 83 5 25 8 2,09 8 3, 31 8 3, 12 1, 87 3	1 5,03 10 8 98 8 1,53 8 1,26 8 68 3 41	4 4,00 4 22 0 1,00 4 1,51 0 1,03 3 56 3 24	2 20, 86 6 80 9 4, 00 6 7, 00 9 4, 95 5 2, 41 6 1, 01	0 19,55 5 1,12 9 0,19 8 6,05 4 8,75 3 1,76	6 11,56 9 2,08 7 4,01 9 2,70 6 1,25 6 52	8 10,770 9 504 8 3,207 4 3,511 9 2,120 1,040	9, 292 426 7, 1, 983 2, 994 0, 2, 248 1, 154	8, 777 625 2, 902 1, 638 1, 638 720 258 210
Colored farm operators, total. Reporting age	5, 473 5, 161 222 751 1, 251 1, 901 1, 901 241	6, 31; 3 14; 5 1, 23; 3 2, 91; 3 1, 41; 0 41;	8 1, 46 6 7. 6 13 7 27 0 47 9 20 0 10	0 1, 22 4 26 8 18 8 40 4 31 8 17 8 13	1, 28 5 3 5 3 11 2 24 42 0 42 17	5 1, 06 8 2 1 14 3 34 2 26 4 15 7 12	1 17 5 1 6 2 1 3 5 5 3 5 3 2	5 16 7 3 5 5 5 2 4 4 1	0 1, 79 1 1 4 24 8 50 4 80 4 21	4 14 4 0 2 2 6 8 3	5 1,01 3 13 8 37	5 4,94 5 11 1 1,02 8 2,45 6 1,06 0 24 5 4	9 1, 41 7 9 5 28 0 36 6 51 2 14	0 3, 59 7 7 1 73 0 1, 77 2 79 4 19 6 3	50 500 7 38 4 90 1 110 0 174 1 6 5 1	1, 35 3 40 0 29 3 679 4 276 3 5

^{1 1030} figures are for "cash tenants" only, while 1020 figures are for "cash," "standing renters," and "unspecified."
2 1030 figures are for tenants other than those designated as "cash," while 1920 figures are for share, share-cash, and croppers only.

Table 8.—PER CENT DISTRIBUTION OF FARM OPERATORS IN EACH TENURE CLASS, BY AGE, BY DIVISIONS AND STATES: 1930 AND 1920

[Statistics for 1930 relate to April 1, and for 1920 to January 1. Figures for white and colored farm operators are given for the United States and for the Southern divisions and States only. All percentages based on number of farm operators reporting age, as shown in Table 7. See footnotes on that table. See Table 11 for croppers in the South

South	1, 10,000				OWN.						TENANTS								
DIVISION OR STATE, AGE, AND	TUI	AL			Full o		Part o	T nove	MANA	GERS	All te	nonte	Cas		Other				
COLOR		-	All ov						4000						ī				
	1930	1920	1930	1920	1930	1920	1930	1920	1930	1920	1030	1920	1980	1920	1930	1920			
UNITED STATES		,							100.0	100.0				100.0	100.0	100.0			
All farm operators	100. 0 6. 1 17. 3 23. 9 24. 0 17. 5 11. 1	100. 0 6. 0 20. 9 24. 9 23. 3 15. 6 9. 2	100. 0 1. 4 9. 7 22. 2 27. 3 23. 0 16. 3	100, 0 2, 3 14, 5 24, 2 20, 4 20, 2 12, 5	100. 0 1. 3 8. 9 20. 5 26. 6 24. 2 18. 4	100. 0 2. 1 13. 3 23. 2 26. 4 21. 2 13. 7	100, 0 1, 5 13, 1 29, 6 30, 5 18, 1 7, 1	100. 0 3, 5 21, 4 30, 2 26, 2 13, 8 5, 0	100, 0 5, 5 21, 9 28, 7 24, 2 13, 8 5, 9	100, 0 8, 2 27, 0 28, 1 21, 1 10, 8 4, 7	100. 0 12. 5 27. 3 20. 1 19. 0 10. 2 4. 3	100. 0 12. 0 31. 1 26. 0 18. 4 8. 5 4. 0	100. 0 6. 5 25. 0 29. 1 22. 0 11. 9 5. 6	100. 0 7. 4 28. 8 27. 5 20. 9 10. 2 5. 2	100. 0 13. 8 27. 8 25. 4 10. 1 9. 8 4. 0	100. 0 13. 6 31. 9 25. 5 17. 5 7. 0 3. 5			
White farm operators, total	100. 0 5. 2 16. 0 24. 3 24. 0 17. 9 11. 6	100, 0 5, 4 21, 1 25, 1 23, 0 16, 1 9, 3	100. 0 1. 3 9. 8 22. 4 27. 2 23. 0 16. 3	100, 0 2, 2 14, 7 24, 4 26, 2 20, 2 12, 8	100, 0 1, 3 8, 9 20, 7 26, 6 24, 1 18, 4	100, 0 2, 0 13, 5 23, 4 26, 2 21, 2 13, 6	100, 0 1, 5 13, 4 30, 1 80, 2 17, 8 6, 9	100, 0 3, 4 21, 9 30, 5 25, 8 13, 6 4, 7	100. 0 5. 7 22. 4 28. 7 23. 2 13. 0 6. 1	100. 0 8. 2 27, 2 28, 2 20. 0 10. 8 4. 7	100. 0 11. 9 20. 0 27. 4 18. 6 9. 3 8. 8	100. 0 12. 1 34. 3 20. 6 10. 2 7. 6 3. 2	100. 0 6. 3 27. 2 30. 7 20. 4 10. 6 4. 8	100. 0 8. 0 82. 8 28. 5 17. 7 8. 8 4. 2	100. 0 13. 3 29. 4 26. 5 18. 1 0. 0 3. 6	100. 0 13. 5 34. 8 25. 9 15. 7 7. 2 2. 8			
Colored farm operators, total. Under 25 years	100. 0 11. 3 19. 6 21. 8 24. 0 15. 1 8. 2	100. 0 9. 6 20. 3 23. 0 25. 1 12. 9 8. 2	100. 0 2. 0 8. 8 18. 9 29. 2 23. 0 17. 1	100, 0 2, 8 11, 5 21, 6 29, 4 19, 9 14, 9	100. 0 2. 1 8. 7 17. 8 27. 9 24. 5 10. 2	100, 0 2, 5 10, 7 20, 7 20, 1 20, 7 16, 3	100. 0 1, 8 0, 4 22, 8 34, 1 22, 0 0, 9	100, 0 4, 1 15, 4 25, 5 30, 7 15, 0 8, 4	100. 0 1. 8 14. 5 27. 7 40. 7 13. 0 2. 4	100, 0 8, 5 21, 2 27, 3 25, 9 11, 8 5, 3	100. 0 14. 0 22. 6 22. 6 22. 5 12. 6 5. 6	100. 0 11. 8 23. 2 24. 7 23. 8 10. 6 6. 0	100. 0 7, 3 16. 7 22. 7 28. 2 16. 7 8. 4	100. 0 6. 2 19. 0 24. 9 28. 5 13. 5 7. 8	100. 0 15. 2 23. 0 22. 0 21. 5 11. 0 5. 2	100. 0 13. 0 24. 7 24. 6 22. 0 9. 6 5. 3			
GEOGRAPHIC DIVISIONS														A					
NEW ENGLAND	100.0	100.0	100.0	100.0	100.0	100.0	100.0	100. 0	100.0	100.0	100.0	100.0	100.0	100.0	100.0	100.0			
All farm operators Under 25 years 25 to 34 years 85 to 44 years 45 to 54 years 55 to 64 years 66 years and over	1. 2 9. 2 20. 5 25. 6 24. 0 19. 5	1.7 11.4 20.7 25.8 22.2 18.2	100. 0 0. 9 8. 0 19. 7 25. 9 24. 9 20. 6	100. 0 1, 3 9. 9 19. 8 26, 2 23, 3 19. 5	0, 9 7, 9 10, 3 25, 7 25, 0 21, 1	1. 3 9. 7 19. 6 26. 1 23. 5 19. 9	0.8 9.8 25.3 28.4 22.7 13.0	1, 0 13, 0 24, 5 28, 2 20, 4 11, 5	3. 0 16. 2 28. 8 25. 5 10. 3 7. 3	5. 0 10. 8 27. 1 25. 1 15. 5 7. 6	23.8 20.3 21.8 13.1 7.0	5, 1 26, 0 28, 7 22, 0 11, 2 7, 0	4. 7 23. 5 29. 6 22. 1 13. 3 6. 9	4. 3 24. 7 28. 4 22. 7 12. 1 7. 8	5. 7 24. 5 28. 6 21. 0 12. 8 7. 4	7. 0 30. 1 20. 8 19. 7 8. 4 4. 4			
MIDDLE ATLANTIC									-										
All farm operators	100, 0 1, 6 11, 1 23, 1 26, 3 22, 0 15, 9	100. 0 2, 5 14, 9 23. 0 25. 0 20. 4 13. 5	100.0 0.9 8.4 21.6 27.1 24.0 18.0	100. 0 1, 3 10. 5 21, 3 27, 2 23, 4 16, 2	100, 0 0, 0 8, 2 21, 1 26, 0 24, 3 18, 6	100, 0 1, 2 10, 2 20, 9 27, 2 23, 8 16, 8	100. 0 1. 0 10. 8 28. 1 29. 0 20. 7 9. 8	100, 0 2, 4 15, 3 27, 1 27, 8 18, 5 8, 0	100. 0 5. 1 20. 3 27. 6 25. 5 16. 0 6. 6	100, 0 5, 6 24, 8 28, 3 23, 2 13, 4 5, 2	100.0 5.4 25.4 31,3 21.8 11.0 5.1	100. 0 6. 7 30. 1 28. 0 10. 0 4. 3	100. 0 4. 0 23. 6 31. 4 23. 1 12. 1 5. 8	100. 0 4. 8 26. 0 29. 0 21. 4 11. 5 5. 0	100. 0 6. 3 26. 7 31. 2 20. 0 10. 3 4. 6	100, 0 8, 0 32, 6 28, 3 18, 9 9, 1 3 1			
EAST NORTH CENTRAL												 							
All farm operators	13. 6 24. 7 25. 3	100, 0 3, 5 19, 6 24, 8 24, 2 17, 9 10, 0	100. 0 0. 8 8. 0 21. 7 27. 3 24. 5 17. 8	100, 0 1, 5 12, 7 23, 2 27, 3 22, 2 13, 0	100. 0 0. 7 7. 4 20. 0 26. 5 25. 5 10. 8	100. 0 1. 4 11. 7 22. 1 27. 2 23. 3 14. 3	100, 0 0, 0 10, 7 29, 3 81, 1 19, 8 8, 2	100. 0 2. 3 18. 9 30. 0 28. 0 15. 7 5. 1	100. 0 0. 1 23. 3 28. 9 22. 4 18. 5 5. 8	100, 0 0, 1 29, 1 28, 6 10, 4 10, 1 3, 8	100, 0 5, 4 28, 3 32, 4 20, 1 9, 9 3, 9	100. 0 8. 4 86. 6 28. 0 16. 5 7. 4 2. 0	100. 0 4. 0 27. 3 33. 8 20. 6 0. 0	100. 0 5. 9 34. 4 30. 3 17. 8 8. 2 8. 4	100. 0 5. 8 28. 0 32. 0 10. 9 9. 9 3. 8	100. 0 9. 4 37. 4 27. 9 15. 9 7. 1 2. 3			
WEST NORTH CENTRAL															-				
All farm operators. Under 25 years. 25 to 34 years. 85 to 44 years. 45 to 54 years. 55 to 64 years. 65 years and over.	3, 9 19, 2 26, 2 23, 5	100. 0 4. 9 24. 8 26. 2 22. 0 14. 9 7. 1	100. 0 1, 0 9, 6 23, 2 28, 0 23, 1 15, 0	100. 0 1. 8 15. 5 26. 0 27. 2 19. 6 9. 0	100. 0 1. 0 7. 8 19, 7 26. 7 25. 7 19, 1	100. 0 1. 0 13. 2 24. 1 27. 5 21. 7 11. 8	100. 0 1, 2 13. 7 81. 0 30. 9 17. 3 6. 0	100. 0 2. 6 22. 7 32. 2 26. 0 12. 8 3. 6	100. 0 8. 9 29. 4 27. 8 19. 8 9. 9 4. 1	100. 0 12. 7 32. 5 26. 5 17. 9 7. 6 2. 9	100. 0 8, 2 33. 3 30. 0 16. 9 8, 1 3, 1	100. 0 10. 4 40. 8 26. 6 14. 0 6. 1 2. 0	100. 0 5. 8 82. 4 82. 6 17. 4 8. 3	100. 0 7. 8 40. 1 28. 2 14. 7 6. 6 2. 5	100. 0 9. 1 33. 6 20. 8 10. 7 7. 9 2. 9	100.0 11.0 41.2 25.8 13.7 5.9 1.8			
SOUTH ATLANTIC	100.0	100.0	100.0	100.0	100.0	100.0	100.0		400.0										
All farm operators	100. 0 7. 1 16. 8 23. 0 24. 5 17. 5 11. 1	100. 0 7. 3 19. 9 24. 7 23. 3 15. 1 9. 8	100. 0 1. 7 10. 1 21. 5 27. 4 22. 7 16. 7	100, 0 2, 6 14, 0 24, 1 25, 8 19, 7 13, 8	100, 0 1, 6 9, 6 20, 5 26, 9 23, 3 18, 1	100, 0 2, 4 13, 4 23, 6 25, 7 20, 3 14, 6	100. 0 2. 0 12. 9 27. 4 31. 0 18. 8 7. 0	100, 0 4, 3 19, 2 20, 0 20, 4 14, 2 6, 8	100, 0 4, 2 10, 0 28, 6 24, 0 15, 0 7, 2	100. 0 6. 6 23. 2 28. 4 24. 0 11. 7 6. 0	100,0 13.0 24.1 24.6 21.3 11.9 5.2	100. 0 12. 5 20. 5 25. 2 20. 4 10. 0 5. 3	100. 0 8. 1 21. 1 26. 4 23. 5 14. 0 6. 0	100. 0 8. 0 23. 7 25. 8 23. 6 12. 1 6. 8	100.0 13.0 24.0 24.2 20.8 11.5 4.0	10, 2 0, 2			
White farm operators, total Under 25 years 25 to 34 years 35 to 44 years 45 to 54 years 55 to 64 years 65 years and over	16. 9 23. 2 24. 0	100. 0 6. 3 19. 9 25. 1 22. 4 15. 8 10. 5	100. 0 1. 7 10. 5 21. 9 27. 0 22. 4 16. 6	100, 0 2, 6 14, 6 24, 5 25, 1 19, 6 13, 6	100, 0 1, 6 9, 0 20, 0 26, 7 23, 0 17, 8	100. 0 2. 4 14. 0 24. 0 25. 2 20. 2 14. 3	100, 0 2, 2 14, 7 29, 0 29, 6 17, 4 7, 1	100, 0 4. 7 21, 6 30, 1 24, 8 12, 0 5, 9	100, 0 4, 2 19, 2 28, 9 24, 6 15, 8 7, 2	100. 0 6. 3 23. 6 28. 6 23. 7 11. 6 6. 2	100. 0 14. 1 26. 9 25. 1 10. 3 10. 2 4. 3	100. 0 13. 4 30. 1 26. 3 17. 1 8. 7 4. 5	100. 0 8. 0 24. 2 27. 8 22. 1 12. 3 5. 6	100, 0 9, 5 28, 7 27, 7 18, 7 9, 9 5, 5	100, 0 15, 3 27, 5 24, 6 18, 8 9, 7 4, 1	100.0 14.7 30.5 25.8 16.5 8.3 4.1			
Colored farm operators, total. Under 25 years. 25 to 34 years. 36 to 44 years. 46 to 54 years. 55 to 64 years. 56 to 64 years. 65 years and over.	100.0 8.8 16.7 22.6 25.5	13.6	100.0 1.6 7.6 19.3 29.8 24.4 17.4	100, 0 2, 5 11, 0 22, 5 29, 0 20, 2 14, 8	100.0 1.6 7.4 18.0 28.2 25.1	100, 0 2, 3 10, 3 21, 5 28, 7 21, 0 16, 2	100. 0 1. 4 8. 3 23. 2 34. 6 22. 4	100. 0 3. 4 14. 2 20. 8 29. 0 16. 8 8. 0	100. 0 4. 5 15. 4 23. 9 81. 5 17. 7	100, 0 9, 4 20, 2 26, 1	100. 0 11. 5 20. 2 23. 8 23. 0 14. 3 6. 4	100. 0 11. 7 23. 2 24. 3 23. 6 11. 2 6. 1	100. 0 8. 3 16. 0 23. 9 25. 9 16. 9	100. 0 6. 6 19. 6 24. 2 27. 7 13. 9	100.0 12.1 20.8 23.8 23.5 13.8 6.0	100.0 13.8 24.6 24.3 21.8			

Table 8.—PER CENT DISTRIBUTION OF FARM OPERATORS IN EACH TENURE CLASS, BY AGE, BY DIVISIONS AND STATES: 1930 AND 1920—Continued

South]											- 0.2 0.1.21		DCO I (ID.	0 11 101	cropper	a m (mo
	TO	TAL			own	IERS			MIN	Gers			TENA	NTS		
DIVISION OR STATE, AGE,			Allo	wners	Full	wners	Part	wners	BLAM	canato	All to	nants	C	ıslı	Oti	her
	1930	1920	1930	1920	1930	1920	1930	1920	1980	1920	1930	1920	1930	1920	1930	1920
GEOGRAPHIC DIVISIONS—																
EAST SOUTH ORNTRAL								:								Ì
All farm operators Under 25 years	100, 0 10, 2	100.0 8.9	100.0 2.2	100, 0 3, 3	100. 0 2. 1	100. 0 3. 0	100.0 2.0	100.0 0.1	100, 0 4, 5	100, 0 0, 7	100.0 16.5	100.0 14.5	100, 0 8, 4	100. 0 8. 5	100. 0 18. 1	100, 0 16, 7
25 to 34 years 85 to 44 years 45 to 54 years	19. 6 22. 0 22. 9	21. 5 24. 1 22. 5	11.5 21.8 26.7	15.8 24.0 25.2	10. 9 20. 7 20. 2	15. 0 23. 6 25. 2	15. 0 28. 0 29. 6	22. 5 27. 9 25. 1	18. 9 30. 5 24. 7	25, 8 26, 6 22, 1	26, 1 22, 2 19, 8	27. 8 24. 1 19. 8	20. 5 23. 4 25. 7	28. 1 24. 8 24. 8	27. 1 22. 0	28, 8 23, 9
65 years and over	15. 5 9. 8	13. 8 9. 2	21.7 16.1	25, 2 18, 4 13, 3	22. 4 17. 6	10. 1 14. 2	17. 4 7. 0	12. 6 5. 8	16. 1 5. 8	10. 2 5. 5	10. 6 4. 8	0. 2 5, 1	14. 7 7. 4	11. 0 7. 0	18, 6 9, 8 4, 3	18.0 8.2 4.4
White farm operators, total Under 25 years	100.0 9.1 10.2	100.0 8.5 22.1	100.0 2.8 11.9	100. 0 3. δ 16. δ	100. 0 2. 1 11. 2	100. 0 8. 1 15. 6	100. 0 3. 1 16. 4	100.0 6.5	100.0 4.7	100.0 0.8	100, 0 17. 8	100, 0 17, 2	100.0 9.0	100.0 12.0	100.0 19.1	100. 0 18. 6
25 to 34 years	22. 6	24, 4 21, 4	22. 4 26. 8	24. 6 24. 6	21. 2 26. 0	24. 1 24. 7	29. 6 28. 5	24, 2 20, 0 23, 0	10. 1 80. 2 24. 4	26. 8 27. 0 21. 6	28. 5 23. 0 17. 8	81, 7 24, 0 15, 8	24, 6 26, 5 21, 9	29. 7 26. 3 18. 0	29. 2 22. 5 17. 1	32.3 23.4 15.8
55 to 64 years 65 years and over	15. 9 10. 6	14. 2 0. 5	21.8 15.8	18, 1 12, 8	22. 1 17. 8	18. 8 13. 7	16. 2 6. 2	11.7 5.0	16. 2 5. 4	10. 0 5. 4	8. 9 3. 9	7. 5 8. 7	11. 7 5. 6	9. 0 5. 1	8. 5 3. 6	7. 1 8. 8
Colored farm operators, total Under 25 years 25 to 34 years	100. 0 12. 0 20. 7	100.0 10.0 20.3	100.0 1.0 7.8	100, 0 2, 4 10, 2	100.0 1.9 7.7	100. 0 2. 0 9. 4	100.0 1.0 8.3	100.0 4.3 14.1	100.0 0.8 14,5	100. 0 0. 4 22. 4	100.0 15.0 23.1	100.0 11.6 22.5	100. 0 7. 3 17. 2	100. 0 5. 9 18. 4	100. 0 16. 9 24. 6	100, 0 14, 8 24, 5
35 to 44 years	20. 5 23. 5 14. 5	23. 4 25. 3 12. 7	16.7 30.2 25.1	19, 2 30, 5 21, 0	15. 8 28. 7 25. 6	18. 5 30. 1 21. 9	20. 0 35. 5 23. 4	22, 4 32, 7 16, 8	86, 6 31, 3 14, 5	23.7 26.0 12.0	21. 2 22. 2 12. 6	24. 8 24. 1 10. 9	20. 9 28. 7 17. 1	28. 7 20. 7 13. 9	21. 3 20. 6 11. 4	24, 6 21, 5
05 years and over	7. 9	8.4	18.4	21. 0 16. 7	20. 4	18. 2	11. 1	0.7	2, 3	6.6	5. 9	8.5	8.8	8. 4	5. 2	9, 5 5, 7
All farm operators	100.0	100.0	100.0	100.0	100.0	100, 0	100.0	100.0	100.0	100.0	100.0	100,0	100.0	100.0	100. 0	100.0
Under 25 years 25 to 34 years 35 to 44 years	10. 5 21. 2 23. 6	9. 0 23. 5 25. 4	2.1 11.4 22.7	3. 4 10. 4 25. 3	2. 1 10. 5 20. 0	3. 0 15. 2 24. 5	2. 3 14. 9 29. 3	5.7 22.8 29.5	7. 4 25. 4 28. 3	9. 5 20. 8 26. 0	15, 6 27, 0 24, 2	13. 9 20. 6 25. 5	7. 6 22, 3 27, 3	8. 6 25. 9 26. 9	16. 4 27. 4 23. 8	14.7 30.1 25.3
45 to 54 years	22, 2 14, 5 8, 0	22, 2 12, 8 7, 1	27. 2 22. I 14. 0	25. 0 18. 0 11. 0	20, 4 23, 3 10, 8	26. 0 10. 1 12. 2	30. 0 17. 2 6. 2	25. 4 12. 0 4. 6	22, 8 11, 9 4, 7	10. 6 0. 8 4. 4	19. 3 10. 0 4. 0	10.0 8.3 8.7	23, 2 13, 8 0, 4	22. 1 10. 8 5. 7	18. 9 9. 7 3. 8	18.5 7.9 8.4
White farm operators, total Under 25 years	100.0	100, 0 8, 5	100.0	100.0	100, 0	100.0	100.0	100, 0 5, 6	100.0	100.0	100. 0 15. 6	100.0 14.4	100.0	100.0	100.0	100.0
25 to 34 years 35 to 44 years 45 to 54 years	20, 0 24, 0 22, 1	24. 1 25. 8 21. 3	11. 5 23. 1 27. 0	16. 9 25. 8 25. 3	10. 6 21, 3	15.7 25.0	15.8 20.9	23. 4 30. 0	25.7 28.3	30. 3 27. 0	27. 9 24. 7	82, 1 25, 8	24, 1 27, 7	29. 2 27. 2	28. 3 24. 4	15. 1 32. 5 25. 0
55 to 64 years. 65 years and over	14. 0 8. 3	13. 2 7. 1	21, 0 14, 4	17. 9 10. 7	26. 3 23, 2 16. 6	25. 5 19. 0 11. 8	29. 0 10. 0 6. 0	24, 6 11, 9 4, 4	21, 9 11, 9 4, 7	19. 4 9. 5 4. 2	18, 5 9, 6 3, 8	16. 7 7. 8 8. 2	21. 3 12. 5 6. 2	18. 7 10. 0 5. 0	18. 2 9. 3 3. 5	16, 5 7, 4 2, 9
Colored farm operators, total. Under 25 years	100. 0 18. 1	100.0 10.4	100.0 2.5	100. 0 3. 7	100. 0 2. 6	100. 0 3. 2	100. 0 2. 3	100.0 5.8	100.0 7.0	100.0 8.5	100. 0 15. 0	100.0 12.8	100.0 5.0	100.0 6.1	100. 0 16. 4	100,0 13.8
25 to 84 years 35 to 44 years 45 to 54 years	22. 0 22. 3 22. 6	21. 6 24. 1 25. 2	10. 2 19. 6 28. 7	13. 1 21. 7 30. 0	0, 7 18, 2 27, 5	12.0 20.0 29.8	12. 1 25. 0 33. 2	18. 9 25. 6 80. 7	18. 5 27. 5 32. 5	23. 9 26. 4 21. 0	24. 8 22. 9 21. 1	24. 4 24. 0 23. 6	16.7 25.9 28.9	19. 0 26. 4 29. 2	25. 4 22. 7 20. 5	25, 2 24, 6 22, 8
55 to 64 years	13. 3 6. 8	11. 7 7. 1	23, 1 15, 9	18. 8 13. 8	23. 9 18. 1	19.3 14.7	10.8 7.6	12. 7 6. 2	10. 5 4. 0	12. 0 6. 8	10. 0 4. 6	0. 4 4. 0	15. 9 6. 9	12. 3 7. 0	10.5 4.4	8, 9 4, 6
Mountain All farm operators	100, 0	100,0	100,0	100.0	100.0	100.0	100. 0	100.0	100,0	100.0	100, 0	100.0	100.0	100.0	100. 0	100,0
Under 25 years 25 to 34 years	3. 7 16. 4	3. 0 24. 1	1.9 12.6	2, 9 22, 2	2.0 11.9	2, 8 21, 1	1. 0 14. 3	3, 1 27, 5	6. 9 23. 8	9. 6 82. 0	8, 8 27, 5	8. 9 33. 0	5.3 23.8	0. 5 29. 5	10. 0 28. 8	10, 1 84, 8
35 to 44 years	27. 1 25. 4 17. 8	27. 0 22. 7 15. 0	26. 4 27. 2 10. 7	27. 7 23. 7 16. 3	24. 1 26. 3 21. 2	26.8 24.0 17.3	32. 4 20. 5 15. 0	31.7 22.6 11.7	28. 5 22. 0 13. 2	28. 1 17. 8 9. 0	29. 1 20. 3 10. 2	28. 8 18. 0 8. 5	30. 5 22, 9 12. 0	30. 1 20. 1 9. 9	28. 6 19. 3 9. 6	28, 1 16, 9 7, 7 2, 4
65 years and over Pacific	10. 1	6, 4	12.2	7. 1	14.4	8.0	6.4	3.4	5. 5	3.5	4.1	2, 9	5.4	3, 9	3. 7	2. 4
All farm operators Under 25 years.	100, 0 1, 0	100, 0 2, 7	100.0 0.8	100.0 1.6	100.0 0.8	100.0 1.5	100, 0 0, 0	100.0 2.6	100.0	100.0 5.5	100, 0 4, 5	100, 0 6, 3	100, 0 3, 9	100. 0 4. 5	100. 0 5. 3	100, 0 8. 5
25 to 34 years 35 to 44 years 45 to 54 years	10. 9 23. 8 27. 2	17. 0 26. 2 25. 5	7. 9 21. 8 27. 0	13. 1 24. 4 27. 4	7. 3 20. 6 27. 6	12. 0 23. 5 27. 5	11. 2 28. 0 30. 1	19. 0 29. 6 26. 8	18. 5 20. 4 20. 3	24. 0 31. 6 22. 1	23. 2 31. 8 23. 7	81. 0 32. 3 18. 7	22, 4 82, 2 24, 6	27, 7 34, 5 20, 0	24, 1 31, 4 22, 8	35.0 29.6 17.1
55 to 64 years 65 years and over	21. 5 14. 9	19. 1 9. 6	24.1 17.5	22. Î 11. 4	24, 8 18, 8	23. 1 12. 5	19. 8 9. 1	15.8 5.2	13. 5 6. 4	11. 6 5. 1	11. 5 5. 2	8. 6 3. 2	11.7 5.1	9. 5 3. 8	11. 3 5. 2	7. 4 2. 5
NEW ENGLAND																
MAINE All farm operators.	100, 0	100,0	100.0	100.0	100.0	100.0	100, 0	100, 0	100, 0	100.0	100.0	100.0	100.0	100.0	100.0	100.0
Under 25 years 25 to 34 years 35 to 44 years	1. 3 10. 1 19. 4	1.8 11.6 20.3	1. 1 9. 1 18. 9	1, 6 10, 8 19, 9	1. 1 9. 0 18. 6	1. 5 10. 7 19. 7	1. 1 13. 0 27. 9	2, 2 14, 9 20, 5	2. 9 19. 5 27. 9	6. 1 16. 6 24. 8	5.8 27. 0 27. 1	6. 1 28. 0 26. 1	5. 6 27. 4 27. 4	5. 4 29. 3 25. 4	6, 7 29, 6 26, 8	10. 2 27. 2 29. 9
45 to 54 years 55 to 64 years 65 years and over	24. 4 24. 1 20. 7	25. 0 22. 5 18. 8	24.7 24.7 21.5	25, 2 23, 1 10, 4	24.7 24.8 21.8	25. 2 23. 3 10. 6	24. 9 20. 9 12. 3	26. 0 18. 4 12. 1	24. 5 18. 6 6. 6	25. 1 18. 6 9. 2	19.3 12.4 7.4	10.6 10.6 8.6	19, 7 12, 7 7, 3	20. 3 11. 1 8. 6	18. 0 11. 6 7. 7	16. 0 8. 2 8. 5
NEW HAMPSHIRE						-2,0			***	-	., *					
All farm operators	100.0 1.2 8.0	100.0 1.5 0.8	100.0 1.0 7.1	100.0 1.1 8.4	100, 0 0, 9 7, 0	100.0 1.0 8.3	100. 0 1. 2 8. 7	100.0 1.8 12.1	100.0 3.4 16.6	100.0 6.8 20.8	100.0 5.3 20.0	100, 0 4. 8 23. 0	100, 0 4, 5 10, 4	100. 0 4, 4 24, 0	100, 0 7, 9 22, 0	100.0 9.2 22,5
25 to 34 years 35 to 44 years 45 to 54 years	18, 1 24, 9	19.0 24.8	17. 3 25. 0	18. 2 24. 0	17. 0 24. 9	18.0 24.8	22. 8 26. 5	24. 0 26. 5	27. 7 24. 6	24. 1 25, 0	27. 9 22. 7	28. 0 24. 0	20.8 23.3	28. 2 23. 9	20. 7 20. 7	26. 7 24. 2
55 to 64 years 65 years and over	25. 2 22. 6	23. 7 21. 3	20. 0 23. 7	24.8 22.7	20, 0 24, 2	24.8 23.1	25. 1 15. 7	$\begin{bmatrix} 24.1 \\ 11.9 \end{bmatrix}$	20.6 7.1	15.0 8.3	14. 2 10. 0	11. 7 7. 6	14. 9 8. 0	11. 8 7. 7	11. 6 17. 1	10.8 6.7

TABLE 8.—PER CENT DISTRIBUTION OF FARM OPERATORS IN EACH TENURE CLASS, BY AGE, BY DIVISIONS AND STATES: 1930 AND 1920—Continued

					4W0	TERS						· · · · · · · · · · · · · · · · · · ·	TEN/	NTS		
DIVISION OR STATE, AGE, AND COLOR	To	TAL	All o	wners	Full	wners	Part	owners	MAN.	AGERS	All to	enants	c	nsh	0	ther
	1930	1920	1930	1920	1930	1920	1930	1920	1930	1920	1930	1920	1930	1920	1930	1920
NEW ENGLAND—Continued VERMONT				. !												SPAN TORM
All farm operators Under 25 years 25 to 34 years 35 to 44 years 45 to 54 years 55 to 64 years 65 to 64 years 65 years and over MASSACHUSETTS		100. 0 2. 4 14. 0 22. 3 25. 6 20. 0 15. 7	100. 0 1. 0 9. 8 20. 6 25. 7 23. 0 18. 0	100.0 1.7 11.7 21.2 26.4 21.6 17.5	100, 0 1, 0 9, 7 20, 3 25, 6 24, 0 10, 5	100. 0 1. 7 11. 4 21. 0 26. 2 21. 8 17. 8	100. 0 0. 2 12. 5 25. 4 28. 4 22. 6 10. 9	100, 0 1.8 16.4 25.0 28.5 17.5 10.8	100.0 3.8 20.1 31.5 22.1 15.6 6.0	100. 0 7. 9 25. 5 27. 0 21. 2 12. 6 5. 8	100, 0 5, 8 26, 0 20, 3 21, 2 11, 9 5, 8	100, 0 6, 8 28, 9 29, 9 20, 4 9, 5 4, 6	100. 0 6. 1 26. 6 28. 2 20. 1 12. 2 6. 8	100.0 5.8 28.0 28.0 21.1 10.0	100. 0 5. 4 25. 6 30. 4 22. 2 11. 5	100. 0 7. 8 20. 9 31. 9 10. 5 8, 8 2, 6
All farm operators. Under 25 years. 25 to 34 years. 35 to 44 years. 45 to 54 years. 55 to 64 years. 65 years and over. RHODE ISLAND	100. 0 1, 0 7, 5 21, 2 20. 8 24. 7 18. 8	100. 0 1. 3 9. 8 20. 5 27. 5 22. 9 18. 0	100. 0 0. 7 0. 5 20. 4 27. 1 25. 4 19. 0	100. 0 0. 9 8. 5 19. 4 27. 7 24. 1 19. 4	100, 0 0, 7 6, 4 20, 1 20, 0 25, 6 20, 3	100. 0 0. 8 8. 3 10. 2 27. 6 24. 3 19. 8	100.0 0.9 8.2 24.0 28.8 23.2 14.2	100. 0 2. 8 10. 9 21. 8 30. 8 21. 8 12. p	100. 0 2. 5 12. 4 29. 0 27. 4 20. 8 8. 8	100, 0 3, 6 18, 4 28, 0 26, 7 15, 0 7, 8	100.0 4.3 21.2 29.8 22.3 14.9 7.5	100, 0 3, 0 21, 0 28, 5 25, 4 13, 0 8, 2	100. 0 4. 0 20. 6 30. 3 23. 5 14. 3 7. 3	100. 0 3. 6 18. 8 20. 2 26. 0 13. 9 8. 8	100. 0 5. 3 22. 0 28. 2 18. 5 10. 0 8. 2	100, 0 5, 5 32, 9 24, 6 22, 5 8, 4 6, 1
All farm operators	100, 0 1, 0 7, 8 18, 6 26, 9 25, 6 20, 0	100. 0 1. 2 9. 1 10. 4 26. 7 23. 0 20. 7	100. 0 0. 0 6. 0 16. 0 27. 2 27. 0 22. 4	100.0 0.7 6.3 17.1 26.8 25.3 23.8	100.0 0.7 5.0 16.3 27.0 27.0 23.2	100, 0 0, 7 5, 8 16, 4 26, 6 25, 7 24, 9	0.7 22.2 29.3 27.0 14.8	100.0 0.7 11.0 25.5 28.6 21.0 12.7	100.0 3.4 17.0 17.0 28.4 26.1 8.0	100.0 6.0 15.0 26.4 23.4 15.9 12.4	100.0 3.3 18.2 30.6 24.5 10.4 7.1	100. 0 2. 6 21. 3 28. 7 27. 1 13. 1 7. 2	100. 0 3. 1 18. 1 31. 3 25. 0 16. 9 5. 6	100. 0 2. 3 21. 1 20. 2 27. 4 13. 0 7. 0	100, 0 3, 0 18, 4 27, 0 22, 4 14, 5 13, 2	100, 0 9, 1 27, 8 13, 0 18, 2 18, 2 13, 6
All farm operators Under 25 years 25 to 34 years 35 to 44 years 45 to 54 years 55 to 64 years 65 years and over	100.0 0.8 7.2 22.6 27.6 23.8 18.0	100. 0 1, 3 11. 4 21. 8 26. 3 21. 8 17. 4	100. 0 0. 6 6. 0 21. 7 27. 8 24. 7 19. 2	100.0 1.0 9.4 20.5 27.0 23.2 18.0	100.0 0.5 5.9 21.3 27.4 25.0 19.8	100, 0 1, 0 9, 0 20, 2 26, 9 23, 4 19, 6	100. 0 0. 8 7. 2 25. 8 82. 1 21. 7 12. 5	100.0 1.8 14.1 25.6 28.8 21.0 0.4	100.0 2.0 15.7 20.8 26.0 19.8 6.6	100.0 3.5 21.2 20.3 25.0 14.4 6.5	100.0 3.1 20.7 32.0 24.4 12.7 6.2	100. 0 3. 4 20. 8 30. 1 20. 0 11. 8 7. 8	100.0 2.6 21.7 33.9 24.9 11.7 5.1	100. 0 2. 8 25. 3 30. 9 20. 1 12. 8 8. 2	100. 0 4. 6 17. 8 29. 7 23. 2 15. 4 9. 3	100.0 0.3 33.8 26.6 19.8 7.5 6.0
MIDDLE ATLANTIC NEW YORK																
All farm operators. Under 25 years. 25 to 34 years. 36 to 44 years. 45 to 54 years. 55 to 64 years. 65 to 64 years. 66 years and over.	100. 0 1. 5 10. 8 22. 8 26. 0 22. 4 16. 5	100. 0 2. 5 14. 8 22. 7 25. 4 20. 7 13. 8	100. 0 0. 0 8. 5 21. 4 20. 6 24. 2 18. 4	100, 0 1, 4 10, 9 21, 1 26, 9 23, 8 16, 4	100. 0 0, 9 8, 2 20. 8 26. 4 24. 5 19. 3	100. 0 1. 3 10. 4 20. 5 26. 9 23. 8 17. 0	100. 0 1, 0 11. 2 28. 5 29. 0 21. 2 9, 1	100. 0 2. 0 15. 8 27. 4 27. 5 18. 3 9. 0	100. 0 3. 8 19. 4 27. 0 25. 4 16. 8 7. 8	100. 0 4. 6 23. 5 28. 0 23. 6 14. 7 5. 5	100. 0 4. 8 24. 0 31. 1 21. 9 11. 8 5. 5	100. 0 6. 8 30. 1 28. 8 19. 4 10. 5 4. 4	100, 0 3, 9 24, 4 31, 5 21, 8 12, 4 0, 1	100, 0 5, 0 27, 1 29, 3 20, 6 12, 0 5, 9	100. 0 5. 5 25. 3 30. 8 22. 0 11. 3 5. 2	100.0 8.1 32.8 28.5 18.4 9.4 3.2
All farm operators. Under 25 years. 25 to 34 years. 35 to 44 years. 45 to 54 years. 55 to 54 years. 55 to 54 years. 55 years and over. PENNSYLVANIA	100. 0 1. 2 10. 1 24. 4 28. 3 22. 1 14. 0	100. 0 2. 2 14. 4 23. 5 27. 0 20. 8 12, 3	100. 0 0. 7 7. 4 22. 9 20. 1 24. 1 15. B	100.0 1.3 9.9 21.7 28.4 23.8 14.0	100, 0 0, 6 7, 3 22, 5 28, 9 24, 5 16, 2	100. 0 1, 2 9, 8 21, 5 28, 5 24, 1 15, 1	100.0 1.7 9.7 29.4 33.2 16.7 9.3	100. 0 3. 0 15, 4 25, 2 20, 8 10, 3 10, 4	100, 0 3, 8 10, 7 24, 0 28, 7 16, 4 7, 8	100. 0 5. 8 22. 6 25. 1 27. 7 13. 0 5. 1	100. 0 3. 3 22. 6 32. 4 23. 6 12. 6 5. 4	100. 0 4. 8 27. 7 20. 0 22. 3 11. 2 5. 0	100. 0 3. 0 21. 1 32. 7 23. 7 13. 4 5. 9	100. 0 3. 8 21. 8 28. 8 23. 0 12. 6 6. 5	100, 0 3, 7 24, 1 32, 1 23, 5 11, 7 4, 8	100, 0 5, 7 30, 8 20, 2 21, 1 9, 0 3, 8
All farm operators. Under 25 years 25 to 34 years 35 to 44 years 45 to 54 years 55 to 64 years 55 to 64 years 55 years and over. East North Central	100. 0 1. 8 11. 5 23. 2 26. 4 21. 5 15. 6	100, 0 2, 6 15, 0 23, 3 25, 6 20, 1 13, 4	100, 0 0, 9 8, 5 21, 0 27, 4 23, 8 17, 9	100, 0 1, 2 10, 2 21, 4 27, 3 23, 5 16, 3	100. 0 0. 9 8. 4 21. 2 27. 2 24. 0 18. 3	100. 0 1. 1 10. 0 21. 1 27. 3 23. 8 16. 8	100.0 1.0 10.4 27.2 20.9 20.6 10.8	100. 0 2. 7 14. 6 20. 8 28. 5 18. 7 8. 7	100, 0 6, 0 21, 2 28, 2 24, 8 13, 4 5, 7	100, 0 6, 4 25, 4 29, 4 21, 0 12, 1 4, 9	100. 0 6. 1 26. 2 31. 3 21. 4 10. 3 4. 7	100, 0 6, 9 30, 6 20, 0 19, 0 9, 5 4, 1	100. 0 4. 2 23. 4 31. 2 24. 1 11. 0 5. 6	100.0 4.7 26.4 30.7 21.6 10.8 5.8	100. 0 7, 2 27. 9 31. 3 10. 0 0. 5	100, 0 8, 3 33, 1 28, 0 18, 9 8, 7 3, 0
оню	105 5				*.					1						
All farm operators Under 25 years 25 to 34 years 35 to 44 years 45 to 54 years 55 to 44 years 55 to 64 years 55 to 64 years 55 to 64 years 100 years and over	100, 0 1, 0 12, 0 22, 9 25, 0 21, 9 15, 8	100. 0 3. 2 17. 3 23. 9 24. 6 10. 1 12. 0	100. 0 0. 7 0. 5 19. 6 27. 2 26. 0 20. 0	100. 0 1, 1 9. 7 21. 6 27. 7 23. 9 16. 0	100, 0 0, 6 6, 1 18, 1 26, 4 26, 0 22, 0	100. 0 0. 9 8, 9 20. 5 27. 5 24. 8 17. 4	100.0 0.8 0.4 28.4 31.8 20.8 8.8	100. 0 2. 2 16. 3 29. 8 28. 8 16. 9 5. 9	100, 0 4, 7 21, 0 27, 0 23, 8 15, 8 7, 8	100, 0 8, 1 25, 0 28, 8 21, 6 12, 5 4, 0	100. 0 5. 2 26. 8 31. 8 21. 4 10. 7 4. 2	100, 0 8, 1 34, 7 28, 9 17, 5 7, 9 2, 9	100, 0 3, 7 24, 5 33, 0 22, 5 11, 4 4, 0	100, 0 5, 3 31, 5 30, 8 19, 4 9, 0 4, 0	100. 0 5. 7 27. 5 31. 4 21. 0 10. 5 3. 9	100, 0 9, 3 30, 2 28, 0 10, 7 7, 4 2, 4
All farm operators. Under 25 years 25 to 34 years 35 to 44 years 45 to 54 years 55 to 64 years 65 years and over	100. 0 2. 2 13. 1 23. 3 24. 3 21. 3 15. 6	100. 0 4. 1 10. 3 23. 6 23. 7 18. 8 11. 0	100. 0 0. 7 7. 2 10. 7 26. 1 25. 8 20. 5	100. 0 1. 4 11. 2 21. 6 27. 3 23. 5 15. 0	100. 0 0. 6 6. 4 17. 0 24. 7 27. 3 23. 9	100. 0 1, 2 9, 4 19. 8 27. 2 25. 3 17. 2	100.0 0.9 10.1 29.0 30.9 20.7 8.5	100. 0 2. 7 19. 4 30. 0 27. 5 15. 4 6. 1	100.0 5.0 22.4 26.5 23.7 15.5 6.1	100.0 8.2 20.6 28.4 21.5 11.3 4.0	100.0 5.7 20.5 31.7 20.4 11.0 4.7	100. 0 9. 0 36. 1 27. 6 16. 3 7. 6 2. 8	100. 0 4. 3 25. 9 33. 3 20. 1 10. 7 5. 5	100.0 6.5 83.8 28.7 17.8 0.1 4.1	100. 0 6. 0 20. 6 31. 4 20. 4 11. 0 4. 5	100. 0 10. 4 30. 7 27. 3 15. 9 7. 2 2. 4

TABLE 8.—PER CENT DISTRIBUTION OF FARM OPERATORS IN EACH TENURE CLASS, BY AGE, BY DIVISIONS AND STATES: 1930 AND 1920—Continued

	#O#				OWN	ers				awe a			TENAI	NT8		
DIVISION OR STATE, AGE, AND COLOR	TOT	A1.	All ov	vners	Full o	wners	Part o	wners	MANA	GERS -	All te	nants	Ca	sh	Oth	ier
	1930	1920	1930	1920	1930	1920	1930	1920	1930	1920	1930	1920	1930	1920	1930	1920
East North Central—Con. ILLINOIS												:				-
All farm operators	100, 0 2, 4 15, 0 26, 1 24, 6 19, 1 11, 9	100, 0 3, 9 22, 0 25, 7 24, 0 16, 2 8, 1	100. 0 0. 0 7. 1 20. 1 27. 7 26. 1 18. 4	100. 0 1. 5 10. 0 22. 5 29. 4 23. 1 12. 6	100, 0 0, 0 5, 7 16, 5 26, 0 28, 5 22, 7	100, 0 1, 3 8, 0 20, 1 20, 3 25, 3 15, 1	100. 0 0. 8 10. 4 28. 7 31. 7 20. 5 8. 0	100.0 2.0 17.3 30.1 29.7 16.1 4.8	100. 0 6. 0 23. 2 20. 8 22. 0 13. 4 4. 6	100. 0 8. 2 32. 0 30. 7 18. 0 7. 7 2. 7	100, 0 4, 5 27, 2 33, 8 20, 7 10, 1 3, 7	100, 0 7, 0 36, 1 20, 8 17, 3 7, 5 2, 4	100. 0 3. 3 24. 9 35. 8 21. 8 10. 1 4. 2	100, 0 4.9 34.4 31.7 18.5 7.9 2.7	100. 0 4, 8 27, 8 83. 2 20. 5 10. 1 3. 6	100, 0 7, 8 36, 7 29, 1 16, 8 7, 4 2, 3
All farm operators	100. 0 1. 8 11. 2 23. 0 20. 4 21. 5 15. 3	100. 0 3. 0 17. 7 24. 5 24. 4 19. 3 11. 2	100.0 0.0 8.1 22.5 27.5 23.0 17.3	100. 0 1. 5 13. 5 23. 7 20. 3 22. 0 13. 0	100. 0 0. 9 7. 5 21. 0 27. 0 24. 6 10. 1	100. 0 1. 3 12. 4 22. 8 26. 3 23. 0 14. 1	100. 0 1. 0 11. 7 30. 3 30. 5 18. 5 8. 0	100.0 2.3 20.8 30.8 20.5 15.0 5.0	100. 0 4. 4 20. 6 30. 3 23. 8 13. 6 7. 2	100. 0 9. 0 27. 5 27. 7 19. 5 11. 1 5. 2	100, 0 6, 3 27, 2 30, 9 20, 6 10, 3 4, 7	100. 0 9. 5 36. 5 27. 9 15. 5 7. 4 3. 1	100. 0 3. 8 24. 0 31. 4 23. 0 11. 4 5. 8	100. 0 6. 6 33. 4 29. 5 17. 5 8. 7 4. 3	100, 0 7, 4 28, 3 30, 0 19, 5 0, 9 4, 2	100, 0 10, 0 37, 9 27, 2 14, 6 6, 8 2, 5
WISCONSIN All farm operators	100,0	100.0	100.0	100, 0	100.0	100.0	100.0	100.0	100, 0	100.0	100.0	100.0	100.0	100.0	100. 0	100.0
All farm operators	2. 0 15. 7 27. 1 25. 8 18. 5 10. 0	3, 4 22, 1 26, 3 24, 1 16, 6 7, 4	0.9 10.7 25.9 28.2 21.4 12.9	2.1 18.2 26.3 26.3 18.7 8.5	0. 0 10, 4 25, 4 28, 0 21, 9 13, 5	2.0 17.7 20.1 20.4 10.1 8.7	0. 0 13. 1 31. 3 30. 1 17. 3 7. 3	2.7 24.4 29.2 25.1 14.0 4.7	9. 5 29. 2 29. 8 18. 4 9. 1 4. 0	12.4 33.3 26.3 16.4 8.1 8.5	6. 6 37. 6 32. 4 15. 3 5. 9 2. 2	10.3 44.4 26.4 12.3 5.0	5. 0 36. 0 33. 3 16. 1 0. 0 2. 6	8.0 41.5 28.9 13.7 5.7 2.2	7. 7 88. 8 31. 7 14. 7 5. 2 1. 9	12.1 46.9 24.4 11.1 4.4 1.1
WEST NORTH CENTRAL MINNESOTA					1											
All farm operators	100, 0 2, 4 18, 2 27, 0 23, 9 18, 0 10, 4	100. 0 3. 8 22. 0 25. 7 24. 8 10. 7 6. 0	100. 0 0. 8 9. 9 24. 3 27. 8 23, 1 14, 1	100, 0 1, 6 15, 9 25, 6 28, 1 20, 5 8, 4	100, 0 0, 9 9, 0 22, 4 27, 2 24, 4 16, 1	100, 0 1, 6 14, 7 24, 9 28, 2 21, 5 9, 1	100, 0 0, 8 13, 1 31, 0 29, 6 18, 4 7, 3	100. 0 2. 1 22. 5 29. 4 27. 2 14. 7 4. 0	100. 0 6. 8 30. 2 30. 1 21. 3 8. 3 3. 3	100. 0 12. 0 86. 0 20. 3 16. 4 6. 8 2. 5	100. 0 5. 9 36. 2 32. 7 15. 6 7. 1 2. 4	100. 0 9. 9 43. 4 28. 3 13. 2 5. 6 1. 6	100. 0 5, 1 86. 6 33. 5 15. 3 6. 9 2. 7	100. 0 8. 4 42. 3 27. 8 14. 0 5. 8 1. 7	100. 0 6. 5 36. 0 82, 2 15. 8 7. 2 2. 3	100. 0 10. 8 44. 2 25. 4 12. 7 5. 4 1. 4
IOWA All farm operators Under 25 years 25 to 34 years 35 to 44 years 45 to 54 years 55 to 64 years 65 years and over	100. 0 3. 5 20. 6 27. 2 23. 6 16. 8 8. 7	100. 0 4. 7 26. 2 26. 7 23. 1 13. 6 5. 8	100. 0 0. 6 7. 7 22, 2 20. 8 24. 9 14. 7	100. 0 1. 3 13. 5 26. 4 30. 0 19. 8 0. 0	100, 0 0, 6 6, 4 19, 5 28, 8 27, 1 17, 6	100,0 1,0 11,6 24,8 30,4 21,7 10,4	100. 0 0. 8 12. 1 31. 2 33. 0 17. 5 5. 5	100. 0 2. 2 21. 5 33. 5 28. 4 11. 3 3. 1	100, 0 11, 1 32, 4 26, 0 17, 3 0, 6 3, 7	100.0 14.3 34.7 25.5 17.4 0.3 1.7	100. 0 6. 5 34. 5 32. 7 16. 9 7. 1 2. 2	100. 0 9. 1 43. 3 27. 1 13. 7 5. 3 1, 5	100. 0 5. 4 33. 9 34. 8 17. 1 7. 1 2. 2	100, 0 7, 2 44, 1 28, 3 13, 6 5, 2 1, 6	100. 0 7. 3 35. 1 81. 5 16. 7 7. 1 2. 2	100. 0 11. 3 42. 4 25. 7 13. 8 5. 4 1. 5
MISSOURI All farm operators Under 25 years 25 to 34 years 35 to 44 years 45 to 54 years 55 to 64 years 65 years and over	22. 9 23. 1 10. 5	100, 0 5, 0 20, 2 24, 0 22, 0 17, 1 10, 8	100, 0 1, 3 9, 3 20, 5 25, 3 24, 0 19, 6	23, 0 25, 6 20, 7	100, 0 1, 2 8, 0 17, 0 24, 1 25, 0 23, 1	100, 0 2, 1 12, 8 21, 0 25, 6 22, 2 15, 7	100. 0 1. 5 13. 6 20. 5 20. 1 18. 6 7. 6	100, 0 3, 7 22, 5 20, 8 25, 7 13, 5 4, 8	100, 0 5, 5 21, 5 28, 7 24, 4 13, 9 6, 0	100. 0 8. 8 26. 7 27. 3 21. 6 10. 8 5. 8	100, 0 9, 7 27, 6 27, 0 10, 2 11, 1 5, 8	100. 0 11. 2 34. 2 26. 3 16. 4 8. 4 3. 0	100, 0 7, 1 26, 4 28, 4 19, 5 11, 6	100. 0 9. 0 32. 3 26. 9 17. 0 9. 7 4. 5	100. 0 10. 5 28. 0 20. 7 19. 1 10. 9 4. 9	100.0 12.1 35.0 26.0 15.8 7.9 3.2
NORTH DAKOTA All farm operators Under years 25 to 34 years 35 to 44 years 45 to 54 years 55 to 64 years 65 years and over	100. 0 4. 2 21. 0 27. 0 26. 3 15. 5	4, 8 20, 2 30, 1 22, 5 12, 8	13. 3 25. 2 30. 2 20. 0	2.2 19.8 31.8 26.0 15.0	100, 0 2, 0 10, 7 21, 0 28, 2 23, 5 14, 6	100, 0 2, 1 17, 1 29, 3 26, 8 17, 6 7, 0	100, 0 1, 0 15, 7 28, 0 32, 0 16, 9 4, 0	100, 0 2, 4 23, 9 35, 5 24, 8 11, 0 2, 5	16.4 7.4	100. 0 15. 4 38. 2 23. 3 16. 3 5. 6 1, 2	100. 0 8. 0 34. 0 30. 2 10. 5 7. 4 2. 4	100.0 11.6 44.0 25.8 12.7 5.0 1.8	100. 0 4. 9 28. 0 81. 2 20. 6 10. 8 4. 7	100, 0 10, 2 87, 6 26, 8 14, 8 7, 8 2, 8	100, 0 8, 9 35, 5 80, 1 16, 2 7, 2 2, 2	100.0 11.8 44.8 25.1 12.5 4.7 1.1
SOUTH DAKOTA All farm operators Under 25 years	22. 2 29. 4	5. 4 20. 0 28. 7 20. 5 11. 9	11.9 27.0 29.2 19.8	2.3 20.5 20.9 25.1 10.0	100, 0 1, 4 9, 0 22, 2 27, 3 23, 8 16, 3	27,4 25,9 18,7	100, 0 1, 2 14, 7 31, 6 31, 0 16, 0 5, 5	100. 0 2. 6 24. 3 33. 2 24. 0 12. 4 3. 0	10.8 7.1	100. 0 15. 0 36. 8 25. 5 16. 1 5. 8 1. 8	34. 7 32. 4 16. 5 6. 5	4.6	100.0 5.4 31.4 33.5 18.5 7.0 3.5	18.4 5.3	100. 0 8. 1 85. 5 32. 2 16. 1 6. 3 1. 9	11.9
NEBRASKA All farm operators Under 25 years 25 to 34 years 35 to 44 years 45 to 54 years 55 to 64 years 65 years and over	22, t 22, t 28, 4	5. 0 28. 4 1 27. 8 5 20. 7 1 12. 8	10.3 26.4 29.4 21.5	1.7 17.0 28.0 27.0 18.8	21. 9 28. 7 24. 8	14. 2 20. 4 27. 6 21. 0	30, 0 14, 7	100. 0 2. 5 24. 4 32. 1 25. 3 12. 8 2. 9	33, 3 27, 4 18, 3 7, 8	15. 4 31. 3 20. 7 17. 0 7. 0	9. 8 36. 7 30. 0 15. 0	11. 1 48. 2 26. 8 12. 6 5. 3	32. 1 16. 1 7. 5	8, 3 41, 3 29, 0 13, 3 6, 0	100.0 10.1 37.2 30.2 14.7 6.0 1.8	12.0 43.8 25.5 12.4 5.0
KANSAS All farm operators Under 25 years 25 to 34 years 35 to 44 years 45 to 54 years 55 to 64 years 65 years and over	18. 25.	5, 2 5 23, 9 3 25, 9 4 22, 0	0,1 8,6 22,5 28,5 23,5	1.5 13.3 2 25.2 3 27.4 3 21.0	5, 7 16, 5 26, 1 28, 1	1.1 9.5 21.7 27.7 24.5	30, 9 31, 5 17, 5	21. 1 32. 3 26. 7 13. 7	9.3 27.1 29.0 18.9 10.9	11. 2 29. 3 29. 3 17. 3 0. 3	0. 5 31. 8 29. 4 17. 0 8. 8	10, 6 30, 2 26, 9 14, 4	5.8 26.7 31.1 10.1	6.3 34.9 29.9 17.0	10. 8 32. 8 29. 0 16. 0 8. 8	11, 5 40, 2 26, 2 13, 8

TABLE 8.—PER CENT DISTRIBUTION OF FARM OPERATORS IN EACH TENURE CLASS, BY AGE, BY DIVISIONS AND STATES: 1930 AND 1920—Continued

South					own:	ERS					**************************************	Manager Control of Con	TENA:		BLOCKER (BOOK) - PLACETOR (C.) BLOCKER (C.) - CLEVER (P.) - ANDERSON	north dennament and an experience of the second and an experie
DIVISION OR STATE, AGE, AND COLOR	тот	AL	All ov	vners	Full o	wners	Part o	wners	ANAJA	GERS	All ter	nants	('a	h	Otl	icr
	1930	1920	1930	1920	1930	1920	1930	1920	1930	1920	1930	1920	1930	1920	1930	1920
SOUTH ATLANTIC DELAWARE					A	,		The state of the s				***************************************		T described in the second		лич ин Эт т Хороворогог (29
All farm operators	100.0 2.7 14.0 23.9 25.1 19.8 14.5	100. 0 4. 5 10. 2 23. 7 24. 0 18. 3 10. 3	100. 0 1. 2 8. 9 21. 5 26. 3 23. 9 18. 3	100.0 2.0 13.1 22.0 26.6 22.4 13.8	100. 0 1. 2 8. 6 20, 4 26, 4 24, 4 19, 0	100, 0 1, 9 12, 6 21, 8 26, 6 22, 9 14, 2	100.0 1.1 13.3 34.7 24.8 17.5 8.5	100. 0 4, 1 21. 9 25. 7 27. 3 13. 7 7. 3	100, 0 5, 0 22, 6 35, 2 21, 4 10, 1 5, 7	100. 0 5. 7 17. 1 20. 4 30. 0 16. 4 4. 3	100. 0 5. 5 23. 3 27. 0 23. 1 12. 5 7. 7	100.0 8.1 28.3 20.2 10.9 12.2 5.2	100.0 3,4 20.3 30.2 22,4 14.7 9.0	100.0 6.8 22.3 26.8 20.8 15.8 7.4	100. 0 5. 0 23. 9 27. 5 23. 2 12. 1	100.0 8.4 29.5 20.1 19.7 11.5 4.8
White farm operators, total Under 25 years	100.0 2.8 14.4 24.0 24.8 19.7 14.4	100. 0 4. 5 19. 5 23. 7 23. 6 18. 4 10. 3	100, 0 1, 2 9, 1 21, 7 20, 2 23, 7 18, 0	100. 0 2, 0 13. 4 22. 2 26. 5 22. 3 13. 6	100. 0 1, 2 8, 8 20. 7 26. 3 24, 2 18. 8	100. 0 1. 0 13. 0 22. 0 20. 5 22. 7 13. 9	100.0 1.1 14.0 35.0 25.3 16.4 7.5	100. 0 4. 5 22. 6 26. 0 25. 3 13. 6 7. 9	100.0 5.0 22.5 34.5 21.8 9.9 5.0	100, 0 6, 3 18, 9 26, 0 26, 0 18, 1 4, 7	100, 0 5, 8 24, 7 28, 1 21, 9 12, 0 7, 5	100.0 8.4 29.5 26.0 19.0 12.0 5.2	100. 0 3. 5 21. 4 20. 2 22. 1 14. 1 0. 6	100.0 0.0 22.8 27.1 19.3 10.1 7.8	100.0 6.3 25.3 27.0 21.9 11.6 7.1	100.0 8.7 30.8 25.7 18.9 11.2 4.7
Colored farm operators, total. Under 25 years. 25 to 34 years. 35 to 44 years. 46 to 54 years. 55 to 64 years. 65 to 64 years.	100, 0 2, 0 9, 0 22, 8 29, 2 20, 8 15, 2	100. 0 4. 2 15. 4 24. 4 28. 3 17. 7 10. 0	100. 0 0. 8 5. 2 18. 3 27. 5 26. 4 21. 8	100.0 1.4 8.8 10.5 29.7 23.8 16.7	100.0 0,7 4.3 15.8 28.7 27.1 23.4	100.0 1.3 7.3 18.8 28.4 25.4 18.8	100. 0 1. 0 9. 4 20. 7 21. 0 23. 4 14. 1	100.0 2.0 18.0 24.0 38.0 14.0 4.0	23.5 41.2 17.6 11.8 5.9	30.8 69.2	100. 0 3. 3 13. 8 20. 3 31. 3 10. 0 9. 5	100.0 6.3 20.6 27.6 26.2 13.0 5.4	100.0 1.0 11.6 38.5 25.0 10.2 3.8	100.0 6.1 18.2 24.2 83.3 13.6 4.5	100.0 3.4 14.1 24.4 32.2 15.5 10.3	100.0 0.3 20.9 29.1 25.1 14.0 5.6
MARYLAND Ali farm operators	100.0	100.0	100.0	100, 0	100,0	100,0	100.0	100.0	100.0	100.0	100, 0	100.0	100.0	100.0	100.0	100.0
Under 25 years	2.0 12.8 23.0 25.8 21.4 14.3	3, 2 16, 6 23, 6 26, 4 18, 9 11, 4	0.8 8.4 21.1 20.9 24.9 17.9	1, 5 11, 1 22, 0 28, 5 22, 5 14, 4	0, 7 8, 2 20, 6 26, 6 25, 4 18, 6	1, 4 10, 7 21, 7 28, 4 22, 8 14, 9	1. 2 11. 0 27. 3 30. 3 20. 0 10. 2	3. 0 17. 0 25. 5 20. 8 17. 7 7. 0	5.7 20.4 28.7 24.0 13.0 0.4	5.0 25.8 28.0 23.8 11.4 4.1	5. 0 24. 2 29. 0 23. 1 12. 5 5. 8	0, 9 28, 7 27, 0 21, 5 11, 1 4, 7	3. 9 24. 5 29. 1 23. 5 12. 7 6. 3	5. 0 24. 9 27. 2 22. 8 18. 3 6. 7	5, 2 24, 2 30, 1 28, 0 12, 5 5, 1	7,2 29,7 26,9 21,4 10,5 4,2
White farm operators, total_ Under 25 years	100. 0 1. 0 12. 0 23. 0 25. 4 21. 4 14. 5	100. 0 3. 2 17. 1 23. 6 26. 0 18. 8 11. 3	100. 0 0. 8 8. 0 21. 4 20. 7 24. 7 17. 9	100. 0 1, 5 11, 4 22, 2 28, 3 22, 3 14, 2	100. 0 0. 8 8. 3 20. 8 20. 0 25, 1 18, 5	100, 0 1, 4 11, 0 22, 0 28, 3 22, 0 14, 7	100. 0 1, 2 12. 6 28. 0 28. 7 10. 1 0. 5	100. 0 3, 4 18, 1 25, 0 29, 6 16, 8 6, 4	100, 0 6, 1 20, 8 20, 4 23, 4 13, 5 6, 6	100. 0 6. 3 27. 1 27. 6 23. 3 11. 2 4. 4	100. 0 5. 1 25. 4 30. 0 21. 8 12. 0 4. 8	100.0 7.8 30.7 20.0 20.3 10.5 4.3	100.0 3.8 25.2 20.7 23.0 12.2 6.1	100.0 8.8 26.1 26.0 21.4 12.8 6.0	100.0 5.4 25.5 31.1 21.5 11.9	100, 0 7, 6 31, 9 27, 0 20, 6 31, 9 31, 6
Oolored farm operators, total Under 25 years. 25 to 34 years. 35 to 44 years. 45 to 54 years. 55 to 64 years. 65 years and over.	100. 0 2. 1 11. 9 21. 8 28. 6 22. 1 13. 5	100.0 3.0 13.3 23.5 28.7 19.0 - 11.9	100. 0 0. 0 0. 4 18. 8 28. 4 27. 4 18. 4	100. 0 1. 4 8, 5 20. 3 20. 7 24. 1 16. 0	100.0 0,4 0.5 18.1 26.0 28.5 10.9	100, 0 1, 3 7, 8 10, 7 20, 6 24, 5 17, 1	100. 0 1, 1 5, 8 21, 8 35, 7 23, 2 12, 5	100.0 1.8 13.3 24.2 30.6 21.3 8.9	100.0 2.8 17.4 23.0 34.0 16.5 4.0	100. 0 3. 4 10. 4 38. 4 27. 4 12. 3 2. 1	100. 0 4. 3 10. 2 25. 8 28. 5 14. 9 7. 3	100.0 6.3 10.0 27.2 27.2 13.7 6.7	100.0 4.5 10.0 24.0 27.5 16.5 8.5	100.0 4.1 17.5 20.3 27.2 16.2 5.7	100.0 4,2 10.2 26.0 28.0 14.7	100.0 5.5 20.4 26.8 27.1 13.3 6.9
DISTRICT OF COLUMBIA All farm operators	100.0	100.0	100.0	100, 0	100.0	100, 0	100.0	100.0	100,0	100.0	100. 0	100.0	100.0	100.0	100.0	100.0
Under 25 years. 25 to 34 years. 35 to 44 years. 45 to 54 years. 55 to 64 years. 05 years and over.	8.7 17.3 28.8	2. 0 10. 2 21. 0 28. 6 24. 0 13. 3	1. 7 8. 5 10. 2 35. 6 16. 0 27. 1	1. 0 7. 1 18. 4 20. 5 24. 5 22. 4	1, 0 9, 4 9, 4 34, 0 18, 9 26, 4	1, 1 5, 6 18, 0 28, 1 23, 6 23, 6	16. 7 50. 0 33. 3	22, 2 22, 2 11, 1 33, 3 11, 1	9, 5 42, 9 19, 0 19, 0 9, 6	14.3 28.6 28.6 14.3 14.3	4.2 8.3 12.5 20.8 41.7 12.5	3.0 13.1 25.0 31.0 25.0 2.4	4.3 8.7 13.0 17.4 43.5 13.0	3,0 10,5 26,3 31,6 25,0 2,6	100.0	37. 5 12. 5 25. 0 25. 0
White farm operators, total Under 25 years 25 to 34 years 35 to 44 years 45 to 54 years 55 to 64 years 65 years and over	9.7 18.8 26.9	100, 0 2, 3 10, 8 22, 2 27, 8 23, 3 13, 6	100, 0 2, 0 9, 8 11, 8 33, 3 13, 7 20, 4	100. 0 1. 1 7. 0 10. 1 24. 7 24. 7 22. 5	100, 0 2, 2 10, 9 10, 9 32, 6 15, 2 28, 3	100. 0 1, 2 6. 2 18. 5 25. 9 23. 5 24, 7	20, 0 40, 0	25, 0 25, 0 25, 0 12, 5 37, 5	100, 0 10, 0 40, 0 20, 0 20, 0 10, 0	7.7 30.8 30.8 15.4 15.4	100. 0 4. 5 9. 1 13. 6 18. 2 40. 9 13. 0	100, 0 4, 1 14, 0 24, 3 31, 1 23, 0 2, 7	100.0 4.8 0.5 14.3 14.3 42.0 14.3	100.0 4.4 11.8 20.5 32.4 22.1 2.0	100.0	100.0 50.0 18.7 33.3
Colored farm operators, total_ Under 25 years	9, 1 45, 5	5. 0 20. 0 35. 0 30. 0 10. 0	50, 0 37, 5 12, 5	100, 0 11, 1 44, 4 22, 2 22, 2	100, 0 42, 0 42, 9 14, 3	100, 0 	100.0	100.0	100, 0	100.0	100. 0 50. 0 50. 0	30.0 30.0 30.0 40.0	50. 0 50. 0	25,0 25,0 25,0 50,0	100.0 **********************************	
VIRGINIA All farm operators	100.0	100, 0	100, 0	100.0	100.0	100, 0	100.0	100,0	100,0	100,0	100, 0	100.0	100.0	100,0	100.0	100.0
Under 25 years	4, 8 13, 2 22, 4 25, 6	4. 2 10. 4 24. 5 25. 1 17. 3 12. 0	1, 4 8, 7 20, 8 27, 4 23, 5 18, 2	2, 1 12, 5 23, 5 26, 8 20, 0 15, 1	1.4 8.4 19.9 26.7 23.9 10.7	2. 0 11. 8 22. 8 26. 6 20. 7 10. 0	1, 4 10, 4 20, 3 32, 2 20, 9 8, 0	3. 5 17. 0 29. 3 27. 8 14. 5 7. 1	5.2 19.3 28.8 23.2 17.2 6.3	7. 8 22. 7 20. 4 23. 0 10. 4 6. 2	11, 5 24, 5 26, 2 21, 0 11, 3 5, 5	10.0 27.3 27.0 20.4 0.7 5.7	5. 6 21. 8 28. 3 24. 1 13. 3 7. 0	24. 1 28. 7 22. 2 11. 0 7. 5	12. 5 25. 0 25. 9 20. 4 10. 9 5. 3	10. 9 28. 1 20. 5 10. 9 0. 3 5. 2
White farm operators, total Under 25 years	13. 6 22. 3 24. 9 20. 1	100. 0 4. 2 10. 0 24. 5 24. 3 17. 4 12. 6	100. 0 1, 4 9, 2 20, 9 26, 8 23, 4 18, 3	100. 0 2. 2 13. 1 23. 7 26. 0 20. 1 14. 9	100. 0 1. 4 8. 7 20. 1 26. 3 23. 9 10. 7	100, 0 2, 0 12, 4 23, 1 26, 0 20, 7 15, 8	100.0 1,7 12.5 27,7 30.7 19.4 8.0	30. 1 20. 0 13. 4	100. 0 5. 0 19. 6 29. 3 22. 7 16. 9 6. 5	100. 0 7. 7 23. 0 29. 6 23. 2 10. 2 6. 3	100. 0 12. 1 20. 4 26. 2 10. 5 10. 7 5. 1	100. 0 10. 0 20. 5 27. 0 18. 6 0. 0 5. 1	100. 0 6. 0 23. 5 28. 9 22. 4 13. 2 6. 0	100. 0 7. 3 25. 7 20. 1 20. 6 10. 2	100. 0 13. 3 27. 0 25. 6 18. 9	100. 0 11. 9 30. 6 26. 4 18. 0

Table 8.—PER CENT DISTRIBUTION OF FARM OPERATORS IN EACH TENURE CLASS, BY AGE, BY DIVISIONS AND STATES: 1930 AND 1920—Continued

	TOT	1A T.			NWO	ers			MANA	GERS			TENA	TS		
DIVISION OR STATE, AGE, AND COLOR	101		Allov	vners	Full o	wners	Part o	wners	MANA	CALA P	All to	nants	Cas	3h	Oth	er
	1930	1920	1930	1920	1930	1920	1930	1920	1930	1920	1980	1920	1930	1920	1930	1920
SOUTH ATLANTIC—Continued VIRGINIA—Continued								-								
Colored farm operators, total. Under 25 years	100, 0 4, 6 11, 9 22, 4 27, 9 10, 6 13, 5	100. 0 4, 2 14. 9 24. 3 27. 4 10. 8 12. 4	100. 0 1, 3 6, 8 20. 1 30. 1 23. 9 17. 8	100.0 2.0 10.4 22.0 20.3 19.9 15.5	100, 0 1, 4 7, 1 10, 1 28, 7 23, 9 10, 8	100.0 1.9 9.8 21.9 20.0 20.6 10.9	100. 0 1. 0 5. 0 23. 4 85. 1 23. 9	100. 0 2. 6 13. 3 27. 9 30. 9 16. 5 8. 8	100.0 8.0 12.0 20.0 33.3 22.7 4.0	100. 0 8, 2 20. 0 27. 2 27, 2 12. 3 5. 1	100, 0 10, 1 20, 2 26, 4 24, 3 12, 6 6, 4	100, 0 8, 4 23, 1 26, 0 23, 8 11, 0 6, 8	100, 0 4, 3 10, 3 26, 5 29, 4 13, 6 9, 9	100, 0 4, 7 20, 1 27, 6 26, 2 13, 1 8, 3	100. 0 10. 9 20. 7 26. 4 23. 6 12, 4 6. 0	100.0 9.1 23.7 26.8 23.3 10.6 0.5
WEST VIRGINIA	100, 0	100.0	100.0	100, 0	100.0	100,0	100.0	100.0	100, 0	100.0	100, 0	100, 0	100.0	100.0	100, 0	100,0
All farm operators	2.4	2, 6 14, 4 24, 6 25, 6 18, 8 14, 1	1, 2 0, 3 10, 8 20, 7 23, 0 10, 1	1.8 12.0 23.6 26.4 20.4 15.7	1, 2 0, 1 10, 4 26, 4 24, 0 10, 8	1.7 11.5 23.2 26.4 20.8 16.4	1. 1 11. 1 23. 0 20. 5 22. 0 11. 5	3. 1 17. 2 28. 0 27. 0 16. 2 7. 7	4. 7 10. 8 27. 9 24. 5 16. 1 6. 9	4. 0 23. 6 30. 4 24. 2 11. 2 5. 6	7, 5 24, 0 26, 5 21, 8 13, 5 6, 8	26. 1 28. 9 21. 4 10. 9 6, 2	5.8 23.1 27.8 23.4 13.3 6.7	5, 3 24, 2 29, 5 22, 3 11, 4 7, 8	24. 8 25. 4 20. 4 13. 6 6. 9	28. 0 28. 2 20. 5 10. 4 5. 2
White farm operators, total Under 25 years	100. 0 2, 4 12, 1 21, 1 25, 8 21, 0 16, 7	100, 0 2, 0 14, 5 24, 6 25, 6 18, 8 14, 0	100. 0 1, 2 9, 3 10. 8 20. 7 23, 9 10. 1	100. 0 1. 8 12. 0 23. 7 26. 4 20. 4 15. 7	100.0 1.2 9,1 19,4 20.4 24,0 10,8	100.0 1.7 11.6 23.2 26.4 20.8 16.4	100. 0 1. 1 11. 1 23. 8 29. 5 22. 0 11. 5	100. 0 8. 1 17. 3 28. 9 27. 0 16. 2 7. 5	100, 0 4, 8 20, 0 28, 0 24, 1 10, 1 7, 0	100. 0 5. 0 23, 7 30, 6 24. 0 11. 2 5. 5	100, 0 7, 5 24, 1 26, 5 21, 7 13, 4 6, 7	100. 0 0, 5 20, 2 28, 9 21, 3 10, 8 0, 2	100. 0 5. 8 23. 1 27. 8 23. 4 13. 3 6. 0	100. 0 5. 3 24. 8 20. 0 22. 2 11. 4 7. 3	100. 0 9. 0 24. 0 25. 4 20. 8 13. 6 6. 9	100.0 28.1 28.2 20.4 10.3 5.2
Colored farm operators, total. Under 25 years. 26 to 34 years. 35 to 44 years. 45 to 54 years. 55 to 64 years. 65 years and over.	100. 0 2, 1 9, 7 20. 1 26, 0 22, 0 20, 1	100. 0 2, 0 9, 3 22, 0 24, 8 23, 2 18, 0	100. 0 1. 9 8. 6 19. 4 24. 7 23. 3 21. 9	100. 0 1, 5 8, 1 22, 2 23, 2 24, 2 20, 0	100. 0 2, 2 8. 5 17. 7 24, 6 23. 7 23. 3	100, 0 1, 1 8, 6 20, 8 24, 2 25, 3 20, 0	0, 3 32, 6 25, 6 20, 9 11, 6	100. 0 5, 4 2, 7 85. 1 13. 5 13. 5 20. 7	100, 0 16, 7 66, 7 16, 7	100. 0 12. 5 12. 5 50. 0 12. 5 12. 5	100, 0 2, 8 14, 0 22, 4 28, 0 17, 8 15, 0	100, 0 4, 4 14, 4 22, 2 30, 0 20, 0 8, 9	100, 0 13, 9 25, 0 22, 2 19, 4 10, 4	100. 0 7. 0 18. 6 20. 9 27. 9 18. 6 7. 0	100. 0 4, 2 14, 1 21, 1 31, 0 16, 9 12, 7	100.0 2.1 10.6 23.4 81.9 21.3 10.6
NORTH CAROLINA	100.0	****	100.0	100,0	100,0	100.0	100.0	100.0	100.0	100.0	100,0	100, 0	100.0	100.0	100.0	100.0
All farm operators Under 25 years 25 to 34 years 35 to 44 years 45 to 54 years 55 to 64 years 65 years and over	100. 0 7. 0 10. 2 23. 7 23. 8 15. 7 9. 7	100, 0 0, 7 20, 9 25, 1 22, 1 15, 1 10, 0	100. 0 2. 0 12. 0 23. 1 27. 3 20. 7 14. 8	2, 8 15, 4 24, 4 24, 3 19, 3 13, 8	1.0 11.3 21.8 20.6 21.7 16.6	2, 5 14, 6 23, 7 24, 2 20, 1 14, 9	2, 4 15, 8 29, 0 30, 5 16, 4 6, 5	4, 7 21, 2 20, 4 25, 0 13, 3 6, 4	4, 4 22, 0 29, 7 24, 0 15, 4 3, 9	8.0 27.7 27.4 22.0 10.0 4.8	14. 0 20, 7 24, 3 20, 1 10. 5 4. 4	11. 8 28. 0 20. 0 10. 2 0. 7 5. 3	8. 6 25, 5 27, 9 21, 6 11, 0 5, 4	8, 2 26, 3 26, 3 20, 3 11, 9 6, 9	14. 4 26. 8 24. 0 20. 0 10, 5 4. 8	12. 5 28. 3 25. 9 19. 0 9. 3 4. 9
White farm operators, total Under 25 years	100. 0 7. 4 10. 0 23. 0 23. 6 16. 0 10. 2	100, 0 6, 1 21, 1 25, 2 21, 5 15, 6 10, 5	100. 0 2, 1 12. 6 23. 7 27. 0 20. 2 14. 4	100, 0 2, 9 16, 1 24, 8 23, 8 19, 0 13, 4	100, 0 2, 0 11, 7 22, 3 26, 6 21, 3 16, 1	100.0 2.6 15.2 24.1 23.8 19.8 14.4	100. 0 2. 7 17. 3 80. 9 28. 9 14. 7 5. 5	100, 0 5, 2 24, 1 30, 0 23, 4 11, 0 5, 2	100, 0 4, 6 22, 6 29, 0 23, 9 15, 8 3, 5	100. 0 7, 8 27, 2 28, 0 22, 7 9, 3 5, 0	100, 0 15, 4 28, 9 24, 3 18, 4 9, 2 3, 8	100, 0 12, 7 81, 1 26, 0 16, 8 8, 9 4, 5	100, 0 0, 7 27, 8 28, 3 20, 4 0, 7 4, 1	100, 0 10, 2 31, 1 26, 6 16, 9 10, 0 5, 2	100, 0 16, 0 29, 0 23, 9 18, 2 0, 2 3, 7	100.0 13.2 31.0 25.0 16.8 8.0 4.3
Colored farm operators, total. Under 25 years	9, 2 10, 7 23, 1	13.7	23. 8	100, 0 2, 8 11, 2 22, 4 27, 3 20, 0 15, 9	100, 0 1, 7 8, 0 17, 7 26, 6 25, 0 20, 0	100.0 1.8 10.1 20.9 20.7 22.2 18.3	100. 0 1. 5 9. 2 23. 3 35. 1 21. 3 9. 7	100, 0 8, 5 14, 5 26, 6 28, 8 17, 2 0, 4	22, 7 31, 8 27, 3 4, 5 13, 6	100, 0 9, 8 91, 5 22, 8 16, 3 16, 3	100. 0 11. 0 23. 7 24. 3 22. 6 12. 3 6. 3	100, 0 10, 8 24, 4 25, 0 22, 0 10, 8 6, 2	100. 0 5. 7 10. 6 26. 6 24. 7 14. 5 8. 9	100. 0 5, 4 19. 6 25. 9 25. 1 14. 0 9. 3	100, 0 12, 2 28, 9 24, 2 22, 5 12, 2 5, 1	100, 0 11, 6 25, 2 25, 9 21, 6 10, 1 5, 7
SOUTH CAROLINA All farm operators Under 25 years 25 to 34 years 35 to 44 years 45 to 54 years 55 to 64 years 65 to 69 years 65 to 90 years and over	1 0 9	22, 3 26, 0 22, 1 12, 3	10.0 22.5 28.8 22.2	100. 0 3, 3 15. 3 26. 2 25. 4 17. 8 12, 1	100.0 1.9 9.5 21.4 28.2 22.9 16.0	100.0 3.1 14.8 25.0 25.3 18.4 12.8	100.0 2.1 12.7 28.2 31.7 18.4 7.0	100. 0 4. 8 19. 0 30. 2 26. 0 13. 5 6. 0	100. 0 4. 1 20, 4 28. 1 27. 5 14, 7 5. 2	100. 0 8. 4 20. 0 30. 4 20. 0 10. 4	100, 0 13, 3 22, 4 25, 9 21, 1 12, 1 5, 3	100, 0 13, 1 20, 1 25, 0 20, 8 9, 2 5, 3	100. 0 11. 3 20. 7 26. 9 22. 2 12. 0 6. 8	100.0 0,0 23.8 26.3 28.1 11.3 6.6	100, 0 13, 7 22, 8 25, 6 20, 8 12, 0 5, 1	100, 0 15, 1 27, 3 25, 8 18, 9 8, 2 4, 6
White farm operators, total	100.0	100. 0 8. 4 22, 7 26. 8 20. 4	100, 0 1, 9 10, 5 22, 9 28, 2 22, 0	16, 8 26, 7 24, 2 17, 8	100, 0 1, 8 0, 0 21, 0 27, 0 22, 8 15, 8	100, 0 8, 0 15, 8 26, 3 24, 3 18, 3	100. 0 2. 5 14. 0 20. 8 30. 7 16. 7 5. 7	100, 0 5, 7 23, 0 33, 0 22, 5 11, 2 4, 6	20, 7 28, 8 27, 5 14, 2	100. 0 7. 7 28. 0 30. 0 10. 0 10. 1 3. 8	100. 0 15, 4 26. 5 25. 4 19. 0 0. 8 4. 0	100. 0 14. 7 30. 2 20. 8 10. 0 8. 0 4. 3	100, 0 10, 2 25, 0 27, 9 20, 8 11, 1 4, 0	100, 0 11, 7 30, 6 27, 0 17, 1 8, 7 5, 0	100, 0 16. 3 20. 7 24. 9 18. 7 9. 5 3. 8	100, 0 16, 1 30, 1 20, 6 15, 5 7, 8 4, 0
Colored farm operators, total Under 25 years 25 to 34 years 36 to 44 years 45 to 54 years 55 to 64 years 55 to 64 years 65 years and over	100.0 0.8 17.4 25.2 24.1	10, 8 22, 6 25, 8 23, 4	2, 2 9, 0 21, 7 30, 1 22, 5	3. 5 18. 2 25. 0 27. 7 17. 8	100, 0 2, 3 8, 5 20, 1 20, 2 23, 3 16, 6	24. 2 27. 0 18. 5	32, 9 20, 3	28. 4 15. 1	5. 9 17. 0 22. 1 27. 9 10. 1	11,4	100. 0 11. 8 19. 6 26. 2 22. 5 13. 6 6. 3	22, 2 9, 8	22. 9 13. 4	100. 0 7. 8 20. 9 26. 0 25. 6 12. 3 7. 3	26, 1 22, 4 13, 7	25. 4 20. 4 8. 4

TABLE 8.—PER CENT DISTRIBUTION OF FARM OPERATORS IN EACH TENURE CLASS, BY AGE, BY DIVISIONS AND STATES: 1930 AND 1920—Continued

				· · · · · · · · · · · · · · · · · · ·	own	ers							TENA	NTS		- corrections with the correction of
DIVISION OR STATE, AGE,	TOT	AL	All or	vners	Full o	wners	Part o	wners	МИМ	GERS	All te	nants	Oa	sh	Ott	her
to the street of	1930	1920	1930	1920	1930	1920	1980	1920	1930	1920	1930	1920	1930	1920	1930	1920
South Atlantic—Continued GEORGIA				-												
All farm operators	100. 0 10. 2 10. 0 22. 3 23. 9 15. 9 8. 7	100. 0 10. 6 22. 4 24. 0 22. 3 13. 3 7. 4	100. 0 2. 0 10. 1 21. 0 28. 1 22. 8 10. 1	100, 0 3, 4 15, 6 24, 7 25, 8 19, 1 11, 0	100. 0 1, 0 9. 8 20. 2 27. 6 23. 3 17. 2	100. 0 3. 2 15. 3 24. 5 25. 2 10. 5 12. 3	100.0 2.5 12.2 27.4 31.6 18.7 7.5	100. 0 5. 8 20. 0 27. 8 25. 7 14. 1 6. 6	100. 0 4. 1 20. 3 30. 5 27. 8 13. 1 4. 2	100, 0 8, 3 26, 7 28, 7 21, 3 10, 1 4, 9	100, 0 14, 1 23, 1 22, 9 21, 0 12, 7 5, 4	100, 0 14, 2 25, 8 23, 6 20, 8 10, 4 5, 2	100. 0 7. 8 10. 5 24. 4 24. 5 16. 1 7. 7	100.0 8.0 23.2 24.5 25.1 12.7 6.6	100.0 15.2 23.7 22.6 21.4 12.1 5.0	100. 0 17. 0 27. 0 23. 2 18. 9 9. 4 4. 6
White farm operators, total Under 25 years 26 to 34 years 36 to 44 years 45 to 54 years 55 to 64 years 65 years and ovor	100. 0 10. 0 20. 1 23. 5 22. 8 14. 9 8. 8	100. 0 10. 1 23. 7 25. 6 10. 9 13. 1 7. 6	100, 0 2, 0 10, 7 22, 1 27, 7 22, 0 15, 5	100. 0 3. 5 16. 7 25. 7 24. 1 18. 5 11. 5	100. 0 2. 0 10. 4 21. 1 27. 4 22. 7 16. 6	100. 0 3. 3 16. 3 25. 4 24. 2 19. 0 11. 9	100. 0 2. 8 13. 4 30. 3 30. 4 16. 9 6. 2	100. 0 6. 4 23. 1 20. 8 23. 6 11. 8 5. 4	100. 0 3. 9 20. 6 31. 0 27. 6 12. 8 4. 0	100. 0 7. 1. 27. 3 30. 0 20. 9 10. 0 4. 7	100. 0 15. 7 26. 7 24. 3 10. 2 10. 0 4. 1	100.0 16.3 30.2 25.5 16.0 8.1 4.0	100. 0 8. 7 23. 7 27. 0 22. 2 12. 8 5. 7	100.0 10.5 20.5 27.7 18.1 9.4 4.7	100.0 17.1 27.3 23.8 18.6 9.4 3.8	100, 0 18, 5 30, 5 24, 6 15, 1 7, 5 3, 8
Colored farm operators, total. Under 25 years. 26 to 34 years. 36 to 44 years. 46 to 54 years. 55 to 64 years. 65 years and ovor.	100. 0 10. 6 16. 8 20. 1 26. 0 17. 8 8. 7	100. 0 11. 3 20. 6 21. 8 25. 6 13. 5 7. 2	100. 0 1. 6 6. 4 14. 5 30. 5 27. 2 10. 8	100. 0 2. 8 10. 2 19. 7 31. 2 21. 9 14. 2	100.0 1,5 6.0 13.8 20.3 27.7 21.6	100.0 2.5 9.6 19.1 31.3 22.3 15.1	100. 0 1. 7 8. 1 17. 5 35. 6 25. 1 12. 0	100. 0 4. 4 13. 2 23. 5 30. 5 10. 1 9. 2	100. 0 7. 4 13. 2 20. 6 30. 9 19. 1 8. 8	100.0 10.5 22.3 10.4 24.3 11.2 0.3	100, 0 12, 0 18, 3 20, 9 25, 3 16, 4 7, 1	100. 0 12. 5 22. 1 22. 1 24. 8 12. 3 6. 2	100.0 6.4 12.7 20.3 28.3 21.0 10.8	100. 0 6. 3 18. 9 22. 4 29. 7 14. 9 7. 8	100. 0 12. 9 19. 2 21. 0 24. 9 15. 5 6. 5	100, 0 15, 7 23, 8 21, 9 22, 3 11, 0 5, 3
FLORIDA																
All farm operators Under 25 years 25 to 34 years 35 to 44 years 46 to 54 years 55 to 64 years 65 years and over	100. 0 3, 8 13. 7 22, 2 25, 7 20. 6 14, 1	100.0 4.3 15.7 23.8 26.1 18.2 11.9	100. 0 1. 7 10. 0 20. 2 26. 6 24. 0 17. 7	20. 0 2. 0 13. 3 23. 0 26. 5 20. 8 13. 9	100. 0 1. 6 9. 4 10. 7 26. 2 24. 4 18. 7	100.0 2.5 12.9 22.6 26.3 21.3 14.4	100. 0 2, 2 14. 4 24. 8 20. 6 20. 5 8. 6	100. 0 3. 5 18. 0 27. 8 28. 7 14. 2 7. 7	100.0 3.1 16.0 26.0 24.4 18.3 11.4	100.0 3.9 15.9 25.1 20,1 16,0 10.1	100, 0 8, 6 21, 9 26, 0 23, 9 13, 3 0, 3	100.0 9.1 22.5 25.9 24.5 11.3 6.7	100. 0 6. 4 19. 6 26. 4 25. 3 15. 0 7. 2	100.0 6.9 20.6 24.0 26.0 12.9 8.6	100.0 10.2 23.5 25.7 22.8 12.0 5.7	100, 0 11, 2 24, 3 26, 9 23, 1 9, 8 4, 8
White farm operators, total Under 25 years 25 to 34 years 35 to 44 years 45 to 54 years 55 to 64 years 65 years and over	100. 0 3. 7 14. 1 22. 6 25. 0 20. 4 14. 2	100. 0 4. 1 16. 4 24. 3 24. 5 18. 6 12. 0	100. 0 1. 7 10. 4 20. 7 26. 1 23. 5 17. 6	100. 0 2. 7 14. 0 23. 6 25. 4 20. 6 13. 7	100. 0 1. 6 9. 8 20. 2 26. 0 23. 9 18. 5	100, 0 2, 6 13, 6 23, 2 25, 4 21, 1 14, 1	100. 0 2. 6 17. 1 26. 8 27. 6 18. 5 7. 8	100. 0 4. 4 21. 7 20. 2 25. 0 12. 6 7. 2	100. 0 3. 1 16. 1 26. 9 24. 2 18. 3 11. 4	100, 0 3, 8 16, 0 25, 5 28, 3 10, 1 10, 3	100. 0 9. 7 24. 1 20. 8 22. 0 12. 0 5. 4	100. 0 10. 0 27. 3 27. 2 19. 4 10. 2 5. 0	100. 0 7. 0 22. 2 28. 4 23. 3 13. 1 6. 0	100.0 8.8 25.3 26.8 21.0 11.0 6.2	100.0 11.5 25.4 25.7 21.1 11.3 4.0	100. 0 12. 4 28. 8 27. 5 18. 2 9. 0 4. 0
Colored farm operators, total. Under 25 years. 25 to 34 years. 35 to 44 years. 45 to 54 years. 55 to 64 years. 65 years and over.	100. 0 3, 8 12. 1 20. 7 28. 4 21. 5 13. 4	100.0 4.8 13.4 22.2 31.0 16.9 11.6	100. 0 1, 5 7, 2 17. 3 28. 9 26. 8 18. 2	100. 0 2. 4 9. 6 20. 0 31. 7 21. 4 14. 9	100. 0 1. 0 6. 0 16. 2 27. 5 27. 4 20, 5	100. 0 2. 5 9. 3 19. 1 31. 0 22. 0 16. 0	100, 0 1, 1 8, 8 21, 5 34, 0 24, 9 10, 2	100. 0 1. 8 10. 9 25. 0 36. 2 17. 5 8. 6	100. 0 2. 5 13. 6 25. 0 30. 9 17. 3 0. 9	100, 0 5, 0 14, 0 19, 0 42, 0 14, 0 6, 0	100. 0 6. 4 17. 2 24. 2 27. 8 16. 0 8. 4	100, 0 7, 1 17, 2 24, 5 30, 2 12, 5 8, 5	100. 0 5. 3 14. 8 22. 0 20. 1 18. 7 9. 5	100.0 5.4 16.8 23.3 30.2 13.8 10.0	100. 0 7. 2 19. 3 25. 6 20. 7 13. 7	100, 0 9, 4 17, 6 26, 0 30, 2 11, 0 5, 0
EAST SOUTH CENTRAL KENTUCKY																
All farm operators	100. 0 7. 0 17. 3 22. 9 22. 3 17. 6 12. 9	100. 0 8. 2 21. 3 23. 9 22. 0 14. 6 10. 1	100. 0 2. 0 11. 4 22. 0 25. 2 21. 9 17. 5	100, 0 3, 5 16, 4 23, 9 24, 8 18, 0 13, 3	100. 0 1. 9 10. 7 20. 8 24. 8 22. 7 19. 2	100. 0 3. 0 15. 4 23. 4 24. 9 18. 8 14. 4	100. 0 2. 7 15. 8 20. 5 27. 6 17. 5 7. 0	100. 0 6. 9 24. 2 27. 8 23. 8 12. 0 5. 2	100. 0 3. 7 17. 0 29. 7 26. 5 16. 3 6. 8	100. 0 11. 5 28. 4 23. 7 10. 3 9. 7 7. 4	100. 0 15. 9 27. 9 24. 3 17. 2 9. 9 4. 7	100.0 17.5 31.0 23.8 16.3 7.7 3.6	100.0 8.3 25.2 27.8 20.8 11.8 6.1	100, 0 13, 1 30, 0 25, 0 17, 4 8, 4 5, 3	100. 0 16. 8 28. 2 23. 9 16. 8 9. 7 4. 5	100, 0 18, 8 31, 2 23, 4 16, 1 7, 6 3, 3
White farm operators, total Under 25 years 25 to 34 years 35 to 44 years 45 to 54 years 55 to 64 years 65 years and over	100, 0 7, 0 17, 4 22, 9 22, 8 17, 6 12, 8	100. 0 8. 2 21. 5 24. 0 21. 8 14. 5 10. 0	100. 0 2, 0 11. 5 22. 2 25. 2 21. 9 17. 3	100. 0 3, 5 16. 6 24. 0 24. 7 17. 9 13, 2	100, 0 1, 9 10, 8 20, 9 24, 8 22, 6 19, 0	100. 0 3, 1 15, 6 23. 6 24. 9 18, 7 14, 2	100. 0 2, 8 16. 2 29. 8 27. 4 17. 2 6. 6	100. 0 7. 2 24. 8 28. 1 23. 3 11. 6 5. 0	100. 0 3. 8 16. 0 29. 0 26. 1 16. 4 6. 9	100.0 11.7 28.5 23.5 19.2 9.4 7.0	100. 0 16. 2 28. 3 24. 3 17. 0 9. 7 4. 5	100. 0 18. 0 31. 6 23. 8 15. 7 7. 4 3. 5	100. 0 8. 4 25. 3 27. 0 20. 7 11. 8 6. 0	100.0 13.2 30.3 26.1 17.1 8.2 5.2	100.0 17.1 28.7 23.0 16.5 9.4 4.3	100. 0 10. 0 31. 0 23. 4 15. 4 7. 2 3. 2
Colored farm operators, total. Under 25 years. 26 to 34 years. 36 to 44 years. 45 to 54 years. 55 to 64 years. 65 years and over.	100. 0 6. 5 14. 3 21. 4 23. 8 18. 6 15. 4	100. 0 7, 3 18. 0 21. 9 25, 7 16. 7 11, 3	100. 0 1, 4 6. 7 17. 0 26, 2 24. 1 24. 6	100. 0 2, 1 9, 5 19. 4 28, 3 21, 3 19. 4	100.0 1,5 6,7 14,8 24,5 24.6 28.0	100. 0 1. 9 8. 2 18. 3 27. 4 22. 0 22. 2	100.0 1, 2 6, 5 23, 2 30, 8 22, 9 15, 3	100. 0 2. 9 14. 2 23. 5 31. 8 18. 8 9. 4	100.0 21.4 21.4 42.9 14.3	100.0 6.1 24.2 30.3 21.2 18.2	100.0 10.0 21.0 25.2 21.6 13.0 7.4	100. 0 11. 1 24. 3 23. 7 23. 0 11. 0 5. 4	100, 0 2, 3 18, 8 24, 1 30, 1 12, 8 12, 0	100. 0 8. 8 20. 0 20. 8 26. 4 13. 7 10. 3	100.0 11.2 21.0 25.2 21.4 13.0 7.3	100. 0 11. 2 24. 6 23. 9 23. 7 11. 4 5. 1
TENNESSEE	100.0	100.0		4										·		
All farm operators	100. 0 8. 3 18. 0 22, 1 23. 4 17. 0 11, 1	100, 0 8, 0 20, 9 23, 6 22, 6 14, 9 9, 9	100, 0 1, 8 10, 6 21, 0 26, 9 22, 7 16, 9	100, 0 2, 0 14, 4 23, 6 25, 9 19, 2 14, 0	100.0 1.7 9.8 19.7 26.3 23.7 18.8	100.0 2.6 13.4 22.8 25.9 20.1 15.2	100. 0 2. 6 14. 8 27. 8 30. 3 17. 5 7. 1	100. 0 4. 9 21. 7 28. 9 25. 8 13. 0 5. 6	100, 0 6, 2 19, 0 27, 0 24, 5 16, 6 6, 7	100. 0 12, 4 23, 5 26, 5 23, 1 9, 6 4, 8	100. 0 15. 9 26. 7 23. 3 10. 3 10. 5 4. 3	100. 0 15. 2 30. 2 23. 7 18. 1 8. 7 4. 1	100. 0 6. 8 21. 6 26. 5 24. 3 14. 3 6. 5	100.0 9.0 26.0 25.6 22.2 11.2 5.0	100. 0 17. 1 27. 3 22. 9 18. 7 10. 0 4. 0	100. 9 10. 9 31. 2 23. 2 17. 0 8. 0 3. 7

TABLE 8.—PER CENT DISTRIBUTION OF FARM OPERATORS IN EACH TENURE CLASS, BY AGE, BY DIVISIONS AND STATES: 1930 AND 1920—Continued

South		<u> </u>			nwo	ers							TENAI	NTS	*	
DIVISION OR STATE, AGE, AND COLOR	TOI	AL	All ov	vners	Full o	vners	Part o	wners	MANA	GERS	All ter	ants	Ca	sh	Oth	or
	1930	1920	1930	1920	1930	1920	1930	1920	1930	1920	1930	1920	1930	1920	1930	1920
EAST SOUTH CENTRAL—Contd. TENNESSEE—Continued																
White farm operators, total Under 25 years 25 to 34 years 35 to 44 years 45 to 54 years 55 to 64 years 65 years and over	100. 0 7, 7 17. 9 22. 5 23. 4 17. 2 11. 3	100, 0 7, 6 21, 1 24, 2 22, 2 14, 8 10, 0	100, 0 1, 8 10, 9 21, 4 26, 9 22, 4 16, 6	100, 0 2, 9 14, 8 24, 1 25, 6 18, 9 13, 7	100, 0 1, 7 10, 0 20, 0 26, 3 23, 5 18, 5	100. 0 2. 6 13. 7 23. 3 25. 7 19. 8 14. 8	100, 0 2, 7 15, 0 28, 8 29, 8 10, 6 6, 5	100, 0 5, 2 22, 0 20, 0 24, 9 12, 1 5, 0	100, 0 6, 5 10, 3 26, 5 23, 9 16, 7 7, 1	100. 0 12. 7 24. 0 26. 0 22. 0 9. 3 4. 7	100. 0 16. 1 28. 1 24. 0 18. 4 9. 5 3. 8	100. 0 16. 2 32. 7 24. 4 16. 0 7. 4 3. 2	100, 0 7, 2 23, 5 27, 4 23, 1 12, 0 5, 8	100. 0 10. 7 20. 7 26. 0 18. 5 9. 4 4. 8	100, 0 17, 2 28, 7 23, 6 17, 8 9, 1 3, 6	100. 0 17. 4 98. 3 23. 9 15. 5 7. 0 2. 9
Colored farm operators, total Under 25 years 25 to 34 years 35 to 44 years 45 to 54 years 55 to 64 years 65 years and over	100. 0 12. 3 18. 6 19. 6 23. 5 16. 4 9. 6	100. 0 10. 0 19. 6 20. 4 25. 0 15. 2 9. 8	100, 0 1, 5 6, 3 15, 0 28, 3 26, 5 22, 4	100, 0 2, 0 8, 7 16, 6 29, 3 24, 2 10, 2	100, 0 1, 5 6, 0 13, 8 25, 0 26, 8 26, 1	100, 0 1, 8 7, 8 15, 6 28, 4 25, 0 21, 3	100, 0 1, 8 7, 2 18, 4 34, 5 25, 7 12, 5	100, 0 2, 8 12, 0 26, 6 33, 1 20, 6 10, 9	100, 0 14, 3 35, 7 35, 7 14, 3	100. 0 8. 0 16. 0 26. 0 30. 0 14. 0 0. 0	100. 0 15. 5 22. 2 20. 9 22. 1 13. 4 5. 9	100. 0 12. 7 23. 4 21. 8 23. 5 12. 1 6. 5	100. 0 5. 4 15. 5 23. 3 28. 3 18. 8 8, 8	100. 0 0. 1 19. 5 23. 3 28. 8 14. 3 8. 0	100. 0 16. 7 23. 0 20. 7 21. 4 12. 8 5. 5	100. 0 15. 3 24. 9 21. 2 21. 4 11. 2 6. 0
ALABAMA All farm operators	100. 0 10. 0 10. 9 20. 0 25. 6 14. 5 8. 4	100.0 8.0 21.5 23.1 24.3 13.6 8.6	100. 0 2. 6 11. 6 21. 0 29. 3 20. 8 14. 1	100. 0 3, 4 16, 2 24. 0 25. 7 18. 3 12. 4	100, 0 2, 5 11, 1 20, 7 28, 6 21, 5 15, 6	100, 0 3, 2 15, 7 23, 6 25, 5 18, 9 13, 1	100. 0 3. 2 14. 0 26. 0 82. 5 17. 5 0. 7	100, 0 5, 3 20, 0 20, 6 27, 8 13, 4 6, 3	100. 0 5. 3 17. 0 31. 0 22. 3 18. 3 5. 1	100, 0 7, 4 24, 8 26, 7 25, 2 9, 9 6, 0	100. 0 15. 0 24. 4 20. 5 23. 0 11. 1 5. 4	100. 0 12. 9 25. 4 22. 4 23. 3 10. 2 5. 9	100. 0 8. 9 10. 5 21. 1 27. 7 11. 9 8. 1	100. 0 8. 0 21. 1 23. 0 27. 5 12. 7 7. 8	100, 0 17, 6 28, 5 20, 3 21, 9 9, 5 4, 3	100, 0 16, 3 28, 3 22, 0 20, 4 8, 4 4, 6
White farm operators, total. Under 25 years. 25 to 34 years. 35 to 44 years. 45 to 54 years. 55 to 64 years. 65 years and over.	100. 0 11. 2 21. 2 22. 5 23. 3 13. 7 8. 1	100. 0 0. 5 23. 5 24. 6 20. 7 13. 4 8. 3	100, 0 2, 8 12, 6 23, 0 28, 1 20, 0 13, 5	100, 0 3, 7 17, 5 25, 3 24, 0 17, 9 11, 7	20. 0 2. 0 11, 9 21, 9 27, 9 20, 9 14, 8	100. 0 3. 4 16. 8 24. 0 24. 0 18. 4 12. 4	100, 0 3, 9 16, 6 29, 6 20, 6 15, 1 5, 3	100. 0 6. 0 24. 0 29. 3 23. 8 12. 0 5. 0	100. 0 5. 3 17. 1 81. 7 22. 3 18. 4 5. 2	100, 0 7, 4 25, 0 27, 7 23, 9 0, 9 5, 4	100. 0 18, 3 28. 6 22, 0 10, 3 8, 3 3. 6	100, 0 10, 9 31, 2 23, 0 16, 5 7, 8 3, 9	100, 0 10, 8 24, 4 25, 5 22, 8 11, 2 5, 3	100. 0 11. 8 20. 2 26. 1 18. 0 0. 3 5. 0	100. 0 20. 1 20. 5 21. 2 18. 4 7. 6 3. 1	100. 0 18. 8 32. 0 22. 7 15. 8 7. 3 8. 5
Colored farm operators, total Under 26 years	9.6 17.6 18.1 29.6 16.0	100. 0 8. 0 18. 2 20. 5 80. 4 13. 8 9, 1	100. 0 1. 7 6. 9 14. 9 84. 7 24. 7 17. 1	100, 0 2, 1 9, 7 17, 1 84, 7 20, 6 15, 8	100. 0 1. 7 6. 6 13. 0 82. 8 25. 2 10. 8	100. 0 1, 7 8, 9 16. 1 84, 2 21, 6 17, 5	100. 0 1. 7 7. 9 17. 5 80. 5 23. 8 10. 0	100. 0 8. 7 13. 0 20. 7 86. 7 16. 7 9. 3	100. 0 4. 8 14. 8 38. 1 23. 8 14. 3 4. 8	100. 0 7. 8 21. 0 21. 8 81. 5 0. 7 8. 0	100. 0 11, 2 10. 8 18. 7 28. 5 14. 8 7. 5	100, 0 9, 8 20, 1 21, 8 20, 4 12, 3 7, 7	100. 0 7. 9 10. 0 18. 8 80. 2 16. 8 9. 5	100. 0 6. 2 17. 3 21. 5 31. 6 14. 3 9. 1	100. 0 13. 6 21. 8 18. 7 27. 4 12. 5 6. 0	100, 0 12, 7 23, 1 20, 9 27, 0 10, 0 6, 1
All farm operators	13. 9 22. 5 22. 8 20. 6 13. 4	100, 0 10, 0 22, 3 25, 7 21, 2 12, 2 8, 0	100. 0 2. 8 12. 8 22. 6 26. 6 20. 8 14. 4	100. 0 3. 8 10. 3 25. 1 24. 2 17. 8 12. 9	100. 0 2. 7 12. 5 21. 9 26. 4 21. 2 15. 2	100, 0 3, 4 15, 8 24, 9 24, 8 18, 8 13, 4	100, 0 3, 3 15, 6 28, 8 28, 2 17, 0 7, 5	100, 0 7, 9 22, 6 27, 6 23, 2 11, 8 0, 9	100, 0 3, 6 21, 1 32, 4 25, 2 14, 3 3, 4	100. 0 7. 6 26. 0 20. 6 21. 6 11. 4 3. 8	100. 0 18. 2 26. 2 22. 1 18. 2 10. 0 4. 7	100. 0 14. 0 25. 3 26. 0 19. 7 9. 8 5. 6	100, 0 8, 2 20, 3 24, 9 24, 3 15, 5 6, 8	100. 0 7, 2 22. 0 26. 0 25. 0 12. 3 7, 0	19. 6 27. 0 21. 7 17. 4 9. 9 4. 4	16. 1 20. 3 25. 8 18. 2 8, 4 5. 2
White farm operators, total. Under 25 years. 25 to 34 years. 35 to 44 years. 45 to 54 years. 55 to 64 years. 65 years and over.	12.8 21.8 22.8 20.0 13.6	19.7	100, 0 3, 0 14, 1 24, 1 26, 0 19, 2 18, 6	100. 0 4. 1 18. 0 26. 2 22. 7 17. 0 11, 9	100. 0 2. 9 13. 6 23. 4 26. 0 19. 7 14. 3	100, 0 3, 8 17, 4 26, 0 23, 0 17, 5 12, 4	100. 0 4. 0 10. 3 81. 7 25. 6 13. 6 5. 8	100, 0 8, 9 26, 7 29, 3 19, 7 10, 8 5, 1	100, 0 8, 8 21, 7 81, 8 24, 9 14, 3 3, 5	100. 0 6. 6 26. 3 31. 1 21. 5 11. 3 8. 2	100. 0 21. 5 29. 3 21. 5 15. 9 8. 2 3. 6	100. 0 18. 2 81. 1 24. 0 14. 8 7. 5 4. 5	100. 0 11. 2 25. 3 20. 3 20. 1 11. 5 5. 6	100. 0 12. 4 29. 8 26. 1 17. 8 8. 9 5. 4	100. 0 23. 1 29. 0 20. 7 15. 2 7. 7 3. 3	100, 0 20, 0 31, 4 23, 4 13, 9 7, 0 4, 2
Colored farm operators, total Under 25 years	15. 0 23. 0 21. 0 20. 3 13. 2	21. 9 25. 9 22. 3 11. 3	100. 0 2. 1 0. 2 18. 5 28. 3 25. 1 16. 8	28. 5 19. 9	100. 0 2. 1 9. 1 17. 6 27. 7 25. 6 17. 9	100, 0 2, 2 10, 5 21, 3 28, 5 20, 8 16, 7	100. 0 2. 8 9. 0 23. 2 32. 2 22. 2 10. 1	100. 0 6. 5 16. 6 25. 2 28. 3 13. 9 0. 5	13. 2 89. 7 29. 4 14. 7 2. 9	100, 0 11, 8 24, 7 23, 1 22, 0 11, 8 6, 5	100. 0 10, 9 25. 0 22. 8 10. 2 11. 5 5, 1	100, 0 12, 7 23, 6 26, 5 21, 3 9, 9 6, 0	100, 0 6, 7 17, 0 24, 3 26, 3 17, 4 7, 4	100, 0 5, 5 19, 5 26, 7 27, 4 13, 4 7, 5	100. 0 18. 2 25. 9 22. 1 18. 3 10. 8 4. 8	100. 0 14, 9 24. 8 26. 5 19. 4 8. 8 5. 5
All farm operators. Under '25 years. 25 to 34 years. 35 to 44 years. 45 to 64 years. 55 to 64 years. 65 years and over.	21. 1 22. 6 22. 9	24, 6 23, 3		17. 7 24. 8 25. 4 16. 9	100. 0 2. 5 11. 3 21. 1 26. 5 22. 4 16. 2	100. 0 3. 4 16. 6 24. 3 25. 5 17. 9 12. 3	100. 0 3. 3 16. 8 28. 9 29. 8 16. 5	100. 0 7. 3 25. 3 28. 0 24. 6 10. 6 4. 2	100. 0 6, 2 22. 5 27. 7 25. 4 12. 4 5. 8	100. 0 7. 7 20. 8 20. 7 20. 8 8. 5 6. 6	100. 0 16. 8 26. 2 22. 6 20. 4 10. 1 3. 9	100. 0 14. 8 28. 0 24. 3 21. 3 8. 4 3. 7	100. 0 7. 4 20. 3 26. 1 26. 0 13. 8 6. 4	100, 0 8, 5 24, 1 26, 0 25, 7 10, 9 4, 9	100, 0 17, 8 26, 8 22, 8 19, 8 0, 7 3, 6	7.8
White farm operators, total. Under 25 years	100. 0 10. 3 20. 7 23. 2 22. 3 14. 8	100. 0 8. 8 23. 9 25. 1 21. 2 13. 1	12. 9 23. 1 20. 8 20. 8	18, 6 25, 4 24, 1 16, 7	100, 0 2, 5 11, 8 21, 6 25, 9 22, 1 16, 0	100, 0 3, 5 17, 5 24, 9 24, 2 17, 7 12, 2	15.0	100. 0 7. 7 26. 0 28. 7 22. 8 10. 2 4. 1	12, 5	100. 0 8. 2 27. 4 30. 0 20. 1 8. 2 6. 1	100. 0 17. 3 27. 8 23. 3 18. 6 0. 3 8. 6	16.7	100. 0 8. 0 23. 4 26. 8 22. 0 12. 4 0. 5	18. 9 10. 0	28. 3 22. 0 18. 2 8. 0 3. 3	17. 3 32. 6 24. 3 16. 2 6. 9 2. 7
Under 25 years 25 to 34 years 35 to 44 years 45 to 54 years 55 to 64 years 65 to 64 years 65 years and over	1. 100. 0 14. 2 21. 8 21. 8 24. 0 12. 8	10. 2 21. 2 3 23. 4 0 27. 9 3 11. 8	2, 1 8, 1 18, 6 82, 8 23, 4	2, 9 12, 1 21, 0 33, 9 18, 8	17.0 30.8 24.9	20. 2 34. 0 19. 4	2, 4 10, 3 24, 6 38, 0 17, 9	25, 0 33, 8 12, 4	8.7 13.0 30.4 39.1 8.7	4, 3 22, 8 27, 7 25, 5	100, 0 16, 2 24, 2 21, 8 22, 6 11, 0 4, 2	23.6 24.1 26.4 0.4	[[25. 1	5. 0 18. 3 26. 2 33. 8	17. 8 25. 0 21. 0 3 21. 3	13. 6 24. 7 5 23. 7 7 24. 9 5 8. 9

TABLE 8.—PER CENT DISTRIBUTION OF FARM OPERATORS IN EACH TENURE CLASS, BY AGE, BY DIVISIONS AND STATES: 1930 AND 1920—Continued

South										 1					<u></u>	
	тот	AL			OWN	ers i	 		MANA	Gers .			TENA			·········
DIVISION OR STATE, AGE, AND COLOR			All ov	rners	Full o	wners	Part o	wners			All ter	nants	Ca	sh	Otl	ior
	1930	1920	1930	1920	1980	1920	1980	1920	1980	1920	1930	1920	1930	1920	1930	1920
WEST SOUTH CENTRAL-Contd.																
LOUISIANA All farm operators	100. 0 11. 4 21. 7 23. 8 22. 0 13. 8 7. 3	100. 0 9. 1 22. 0 26. 4 22. 3 12. 4 7. 8	100. 0 2. 4 12. 4 24. 1 27. 7 20. 0 12. 8	100. 0 8. 7 17. 4 20. 6 24. 9 10. 4 11. 0	100. 0 2. 3 11. 0 23. 3 27. 4 21. 2 18. 8	100. 0 3. 4 16. 8 20. 2 25. 1 17. 0 11. 6	100. 0 3. 0 15. 5 30. 3 29. 9 15. 8 5. 5	100. 0 6. 9 23. 6 80. 2 23. 0 11. 2 5. 1	100, 0 3, 8 14, 6 31, 1 28, 0 16, 7 5, 8	100. 0 5. 7 24. 8 26. 8 24. 5 13. 4 4. 7	100. 0 15. 0 26. 4 23. 5 19. 2 10. 5 4. 5	100. 0 • 13. 1 25. 3 26. 3 20. 4 9. 4 5. 4	100. 0 7. 4 20. 5 26. 4 24. 4 14. 8 6. 6	100. 0 7. 0 22. 0 27. 2 23. 8 11. 7 7. 4	100. 0 17. 0 27. 2 23. 1 18. 5 0. 9 4. 3	100. 0 14. 3 26. 1 26. 2 10. 6 8. 9 5. 0
White farm operators, total. Under 25 years	100. 0 10. 5 21. 5 24. 2 22. 0 14. 1 7. 7	100. 0 8. 3 22. 8 27. 2 21. 0 12. 9 7. 9	100. 0 2. 5 13. 0 24. 0 27. 4 19. 9 12. 3	100. 0 3. 9 18. 6 27. 4 23. 9 15. 9 10. 2	100. 0 2. 4 12. 5 24. 1 27. 2 20. 6 13. 2	100. 0 3. 6 17. 0 27. 1 24. 2 16. 5 10. 8	100. 0 3. 4 17. 2 31. 5 29. 1 14. 1 4. 7	100. 0 7. 4 26. 5 81. 2 20. 7 10. 0 4. 3	100, 0 4, 2 15, 0 81, 0 26, 9 16, 8 6, 1	100. 0 5. 5 25. 5 26. 5 24. 5 13. 2 4. 0	100. 0 18. 3 29. 7 23. 4 16. 8 8. 5 3. 3	100. 0 16. 0 30. 0 20. 7 15. 8 7. 5 3. 9	100. 0 9, 4 24. 0 26. 6 21, 0 12, 9 5. 5	100. 0 10. 1 27. 0 20. 8 19. 0 9. 8 6. 3	100. 0 19. 8 30. 6 22. 8 16. 1 7. 7 8. 0	100. 0 17. 7 80. 9 28. 7 14. 7 0. 9 8, 2
Colored farm operators, total Under 25 years	100. 0 12. 4 21. 9 23. 3 22. 1 13. 5 6. 8	100. 0 10. 1 21. 0 25. 6 23. 8 11. 8 7. 7	100. 0 2. 2 0. 7 21. 0 28. 7 23. 2 15. 1	100. 0 2, 8 12. 1 23. 0 29. 0 18. 6 14. 5	100, 0 2, 2 9, 5 19, 9 28, 1 23, 8 16, 6	100. 0 2. 8 11. 5 22. 2 29. 0 19. 8 15. 6	100, 0 2, 2 11, 2 27, 0 32, 0 20, 2 7, 5	100. 0 5. 8 16. 1 27. 0 28. 8 14. 2 7. 3	100. 0 0. 8 81. 4 41. 2 15. 7 2. 0	100. 0 7. 7 19. 8 29. 7 24. 2 15. 4 8. 8	100. 0 14. 2 24. 0 23. 6 20. 9 11. 0 5. 4	100. 0 11. 6 22. 0 26. 1 22. 7 10. 4 6. 2	100. 0 5. 6 16. 7 20. 2 27. 5 16. 5 7. 5	100. 0 6. 4 18. 5 27. 5 20. 5 13. 0 8. 2	100. 0 15. 2 24. 8 23. 3 20. 2 11. 3 5. 2	100. 0 12. 6 23. 8 25. 9 21. 9 9. 9 5. 8
All farm operators	100. 0 8. 4 20. 4 23. 9 22. 0 16. 2 8. 5	100. 0 7. 5 23. 2 20. 0 23. 2 13. 8 6. 2	100. 0 1. 8 11. 0 21. 6 26. 8 24. 1 14. 8	100. 0 3. 5 15. 8 25. 3 28. 0 18. 4 9. 0	100. 0 1. 8 9. 7 10. 0 25. 3 26. 0 18. 2	100. 0 3. 8 14. 4 23. 0 28. 1 20. 0 10. 5	100, 0 1, 8 13, 7 27, 3 30, 0 19, 9 7, 4	100. 0 4, 1 20. 1 29. 5 27. 7 13. 8 4. 8	100. 0 9. 0 28. 6 28. 7 19. 4 10. 4 3. 9	100. 0 10. 0 32. 0 24. 4 18. 7 11. 5 3. 4	100. 0 12. 5 26. 2 25. 2 20. 0 11, 4 4. 7	100. 0 11. 2 30. 2 26. 7 18. 8 9. 4 3. 6	100. 0 7. 5 23. 2 27. 2 21. 3 13. 8 7. 0	100. 0 7. 0 27. 0 28. 1 20. 0 11. 4 5. 1	100.0 13.3 26.7 24.0 10.8 11.0 4.3	100. 0 12. 0 30. 7 26. 5 18. 6 9. 0 8. 3
White farm operators, total. Under 25 years. 25 to 34 years. 35 to 44 years. 46 to 54 years. 56 to 64 years. 65 years and over.	100. 0 8. 4 20. 3 24. 0 22. 4 16. 3 8. 0	100. 0 7. 5 23. 6 26. 0 23. 0 13. 0 6. 1	100. 0 1. 5 10. 3 21. 6 26. 0 24. 5 15. 1	100. 0 8. 1 15. 5 25. 4 28. 2 18. 8 8. 9	100, 0 1, 5 8, 8 18, 8 25, 4 26, 8 18, 8	100. 0 2. 8 14. 0 23. 9 28. 4 20. 5 10. 4	100. 0 1, 7 13, 4 27, 6 30, 1 19, 9 7, 3	100. 0 4. 0 10. 9 29. 7 27. 7 13. 0 4. 7	100. 0 8. 7 28. 5 28. 5 10. 3 10. 9 4. 1	100. 0 10. 2 31. 0 24. 5 19. 0 11. 3 8. 2	100. 0 12. 6 26. 5 25. 5 19. 6 11. 2 4. 7	100. 0 11. 6 81. 0 20. 6 18. 0 9. 3 3. 5	100. 0 7. 6 23. 4 27. 4 21. 0 13. 6 7. 0	100. 0 7. 7 28. 4 28. 1 10. 4 11. 2 5. 1	100. 0 13. 5 27. 0 25. 1 19. 3 10. 8 4. 2	100. 0 12. 4 81. 6 26. 3 17. 7 8. 8 3. 1
Colored farm operators, total. Under 25 years	100. 0 8. 9 21. 4 22. 7 24. 0 15. 5 7. 6	100. 0 7. 3 20. 3 25. 8 25. 0 13. 1 7. 6	100. 0 3. 6 16. 7 21. 3 25. 7 20. 2 12. 5	100. 0 6. 7 18. 3 24. 0 25. 9 15. 2 10. 0	100. 0 3. 8 10. 4 20. 8 24. 0 20. 2 13. 9	100. 0 6. 8 17. 4 23. 6 25. 5 15. 0 10. 8	100. 0 2. 0 17. 7 23. 1 28. 7 20. 1 7. 5	100. 0 6. 0 22. 7 26. 5 27. 5 11. 4 5. 9	100. 0 14. 6 29. 3 31. 7 22. 0 2. 4	100. 0 8. 2 32. 9 23. 5 15. 3 14. 1 5. 9	100. 0 11. 8 24. 0 23. 4 23. 1 12. 8 4. 8	100. 0 7. 0 22. 3 27. 7 26. 1 10. 9 5. 0	100. 0 5. 6 10. 6 25. 1 20. 0 16. 2 7. 5	100. 0 5. 3 20. 3 28. 5 28. 0 13. 0 4. 9	100. 0 12. 3 24. 4 23. 3 22. 9 12. 6 4. 0	100, 0 8, 3 22, 6 27, 6 25, 0 10, 6 5, 1
All farm operators Under 25 years 25 to 34 years 85 to 44 years 45 to 54 years 65 years and over	. 14.2	100, 0 0, 5 24, 3 25, 2 21, 2 12, 7 7, 2	100. 0 1. 0 10. 8 22. 8 27. 2 22. 1 16. 2	100. 0 8. 0 15. 7 25. 2 25. 6 18. 8 11. 7	100. 0 1. 9 9. 8 20. 8 26. 5 23. 4 17. 5	100, 0 2, 5 14, 4 24, 4 25, 8 20, 0 13, 0	100. 0 2. 0 14. 8 30. 6 30. 2 16. 6 5. 9	100, 0 5, 9 23, 6 30, 0 24, 4 11, 5 4, 6	100. 0 8. 0 27. 5 27. 7 21. 2 11. 1 4. 4	100. 0 11. 1 31. 4 27. 1 18. 0 8. 3 4. 1	100. 0 16. 2 27. 0 24. 7 18. 4 0, 2 8. 6	100. 0 15. 0 31. 6 25. 2 17. 4 7. 4 3. 3	100. 0 8. 1 24. 5 20. 0 21. 5 11. 2 5. 0	100. 0 10, 4 20. 6 20. 7 18. 4 9. 1 5. 8	100. 0 10. 0 28. 1 24. 4 18. 8 9. 1 3. 5	100. 0 15, 4 31. 7 25. 1 17. 4 7. 3 8, 1
White farm operators, total	21. 1 24. 3 21. 9	100, 0 9, 0 24, 6 25, 7 20, 6 12, 9 7, 1	100. 0 1. 9 11. 0 23. 2 27. 2 21. 8 14. 9	100. 0 3. 0 10. 2 25. 8 25. 0 18. 7 11. 3	100. 0 1. 8 10. 0 21. 3 20. 5 23. 2 17. 1	100. 0 2. 5 14. 8 25. 0 25. 3 19. 0 12. 5	100. 0 2. 0 15. 3 31. 3 20. 8 10. 0 5. 5	100, 0 5, 8 24, 4 30, 8 23, 4 11, 3 4, 3	100, 0 8, 1 27, 7 27, 8 21, 0 11, 1 4, 3	100. 0 11. 0 32. 0 27. 2 17. 8 8. 2 8. 9	100. 0 15. 8 28. 2 25. 1 18. 2 0. 1 8. 5	100. 0 15. 0 33. 0 25. 6 16. 3 7. 2 2. 9	100. 0 8. 1 25. 1 20. 1 21. 2 11. 1 5. 5	100. 0 10. 6 31. 2 27. 4 17. 3 8. 7 4. 8	100. 0 16. 4 28. 5 24. 8 18. 0 9. 0 3. 4	100, 0 15, 3 33, 2 25, 5 16, 2 7, 1 2, 8
Colored farm operators, total Under 25 years	13. 8 22. 3 22. 2 21. 4	100. 0 11. 7 22. 6 23. 0 23. 7 11. 5 7. 5	100. 0 2. 4 9. 0 18. 8 27. 8 24. 0 17. 9	100. 0 3. 4 12. 2 20. 5 20. 5 19. 3 15. 0	100. 0 2. 5 8. 4 16. 9 26. 3 25. 0 20. 8	100. 0 2. 7 10. 9 19. 6 29. 2 20. 7 16. 8	100, 0 2, 1 11, 1 25, 2 32, 9 20, 6 8, 0	100. 0 6. 3 18. 4 24. 8 31. 0 12. 8 6. 7	100. 0 7, 1 20. 0 22, 4 30, 6 11, 8 8, 2	100. 0 12. 5 21. 9 25. 0 21. 9 10. 9 7. 8	100. 0 17. 4 26. 5 23. 3 19. 3 9. 5 4. 1	100. 0 15. 3 27. 1 24. 0 21. 2 8. 1 4. 3	100. 0 8. 0 18. 0 28. 1 24. 0 13. 0 7. 1	100. 0 9. 0 22. 3 23. 5 23. 6 11. 4 10. 1	100. 0 17. 6 26. 7 23. 2 19. 2 9. 4 4. 0	100, 0 15, 6 27, 3 24, 1 21, 1 8, 0 3, 9
Mountain Montana		1.														
All farm operators	3. 0 14. 8 29. 0 27. 1	28.0	100. 0 1. 6 11. 3 29. 2 29. 1 18. 2 10. 6	100. 0 2. 2 27. 0 30. 1 21. 0 14. 4 5. 2	100. 0 1. 8 10. 5 25. 2 27. 7 20. 5 14. 2	29.1	100. 0 1, 4 12. 2 34, 4 80, 9 15. 1 0. 0	100. 0 2, 1 31. 0 33. 5 21. 0 10. 0 2, 4	100. 0 7. 0 16. 3 30. 5 23. 7 15. 5 7. 0	100. 0 8. 4 32. 5 27. 5 17. 8 10. 6 8. 2	100. 0 7, 2 25. 7 80. 8 21, 2 10. 7 4. 5	100. 0 7. 4 85. 1 20. 7 17. 5 7. 8 2. 5	100, 0 4, 0 20, 6 32, 3 24, 4 13, 0 5, 6	100. 0 5, 3 30. 0 31, 4 19, 0 9, 5 4, 2	9,9	8.3 87.0 29.0 16.8 7.1
All farm operators Under 25 years	8. 6 16. 2 26. 2	14, 8	100. 0 1. 8 11. 9 24. 9 28. 1 20. 6 12. 7	100, 0 2, 9 20, 7 28, 6 25, 1 16, 3 6, 4	100. 0 1. 8 10. 9 23. 1 27. 7 21. 0 14. 6	28, 1 25, 3 17, 0	100, 0 1, 6 15, 8 32, 1 20, 4 15, 5 5, 7	26, 9 31, 7 23, 7 11, 2	15, 8	100. 0 9. 3 33. 8 20. 6 15. 1 7. 9 4. 2	100. 0 8. 7 28. 0 29. 9 20, 1 9. 4 3. 9	7.7	100. 0 5. 6 24. 4 80. 6 22. 3 11. 4 5. 7	31. 1 30. 4 18. 8 0. 7	100. 0 10. 0 29. 5 29. 6 19. 2 8. 6 3. 1	11, 2 38, 2 27, 0 15, 8 6, 5

Table 8.—PER CENT DISTRIBUTION OF FARM OPERATORS IN EACH TENURE CLASS, BY AGE, BY DIVISIONS AND STATES: 1930 AND 1920—Continued

	mc=				OWN	ers			371371	appe			TENAL	4T9		
DIVISION OR STATE, AGE, AND COLOR	TOT	YP	vo IIA	vners	Full o	vners	Part o	wners	MANA	GERS	All te	ants	Ca	sh	Oth	or
	1930	1920	1930	1920	1980	1920	1980	1920	1930	1920	1930	1920	1930	1920	1930	1920
Mountain—Continued WYOMING												-				
All farm operators	100. 0 3, 3 17, 8 20, 8 24, 0 15, 0 8, 5	100. 0 4. 0 26. 5 20. 5 21. 4 13. 3 5. 5	100. 0 2. 1 14. 3 20. 7 20. 6 17. 4 10. 0	100. 0 3. 5 25. 6 28. 9 21. 8 14. 3 5. 9	100. 0 2, 6 14. 5 27. 5 25. 2 18. 5 11. 8	100, 0 3, 8 25, 7 28, 1 21, 6 14, 5 6, 3	100. 0 14. 0 33. 8 29. 1 16. 5 0. 6	100. 0 2. 5 25. 5 31. 9 22. 7 13. 1 4. 3	100. 0 5. 6 23. 1 33. 2 20. 1 13. 8 4, 1	100. 0 8. 7 34. 0 31. 3 17. 7 4. 9 2. 5	100. 0 7. 4 29. 5 30. 1 10. 7 9. 3 8. 9	100. 0 6. 2 30. 5 83. 4 19. 1 8. 0 2. 8	100, 0 5, 4 25, 2 32, 2 21, 8 10, 6 4, 8	100. 0 5. 1 26. 0 34. 8 20. 7 9. 4 4. 0	100. 0 8. 4 81. 5 20. 1 18. 8 8. 7 3. 5	100.0 6.3 33.4 32.1 17.1 7.
All farm operators	100. 0 4. 2 16. 8 26. 5 24. 9 17. 4 10. 1	100, 0 4, 1 23, 7 26, 0 23, 2 15, 4 0, 7	100. 0 1, 5 10. 6 25. 8 27. 6 21. 4 13. 6	100. 0 2. 6 20. 8 26, 4 24. 8 17. 6 7. 9	100. 0 1, 4 0, 6 22, 5 26, 5 23, 3 16, 6	100. 0 2. 4 10. 1 25. 5 25. 0 10. 0 0. 0	100. 0 1. 7 12. 9 31. 6 30. 1 17. 0 6. 8	100. 0 3. 4 20. 7 20. 0 23. 8 12. 5 3. 9	100. 0 7. 9 24. 4 20. 3 21. 8 11. 3 5. 3	100. 0 8. 4 32. 5 25. 3 19. 4 10. 3 4. 1	100. 0 9. 0 28. 0 28. 7 20. 2 10. 3 3. 0	100. 0 8. 6 32. 0 28. 8 18. 4 8. 0 3, 0	100. 0 5. 3 24. 1 20. 8 22. 7 12. 2 5. 9	100, 0 0, 1 28, 5 29, 0 20, 9 11, 2 4, 4	100. 0 10. 0 28. 0 28. 4 19. 5 9. 8 3, 4	100. 0, 34. 28. 17. 7. 2,
NEW MEXICO All farm operators	4.4 17.3	100. 0 4. 6 20. 3 24. 5 23. 9 17. 3 9, 4	100. 0 2. 7 14. 6 25. 3 24. 4 10, 4 13, 6	100, 0 3, 8 19, 2 24, 3 24, 5 18, 1 10, 0	100, 0 2, 9 14, 8 24, 0 23, 5 19, 6 14, 0	100. 0 3, 9 18, 9 23, 3 24, 5 18, 6 10, 9	100. 0 1, 9 14, 2 27, 8 28. 3 18. 4 9. 4	100. 0 3. 5 21, 1 20, 8 24, 4 15, 7 5. 6	100. 0 7. 7 30, 4 26. 0 21, 5 0. 3 5, 1	100. 0 12. 1 30. 3 25. 4 17. 8 10. 4 4. 0	100. 0 10. 7 26. 9 20. 2 19. 6 11. 4 5. 2	100. 0 9, 3 20, 4 25, 3 20, 6 12, 7 5, 6	100, 0 0, 2 24, 1 28, 5 22, 8 12, 1 0, 2	100. 0 8, 3 24, 8 28, 0 21, 9 11, 3 5, 0	100. 0 12. 2 27. 8 25. 5 18. 5 11. 1 4. 9	100, 9, 27, 24, 20, 13, 5,
ARIZONA All farm operators	2, 0 15, 5 26, 6 26, 3	100. 0 3. 8 20. 8 29. 0 24. 3 15. 0 7. 0	100, 0 2, 1 14, 0 25, 5 20, 8 10, 5 12, 0	100. 0 3. 0 18. 8 28. 4 24. 9 16. 8 8. 1	100. 0 2, 2 13. 5 24. 0 26. 7 20. 0 13. 0	100. 0 2. 9 18. 3 28. 1 25. 0 17. 2 8. 0	100. 0 1. 5 10. 7 30. 7 27. 4 17. 2 6. 6	100. 0 3. 8 22. 5 31. 4 24. 3 13. 7 4. 3	100. 0 5. 1 21. 8 29. 3 20. 1 12. 8 4. 7	100, 0 7, 3 20, 8 32, 0 19, 3 8, 4 3, 3	100. 0 5. 7 20. 7 31. 1 23. 7 13. 5 5. 4	100, 0 7, 1 28, 1 31, 1 22, 6 8, 4 2, 8	100. 0 4, 0 20. 1 31. 4 23. 5 15. 4 5, 7	100. 0 3. 0 27. 7 31. 1 24. 0 0. 2 3. 5	100. 0 7. 3 21. 2 30. 8 23. 9 11. 7 5. 2	100. 10. 28, 31, 20. 7. 2.
UTAH All farm operators	3.7 17.5 25.8 24.6	100. 0 5. 0 22. 0 26. 4 23. 7 15. 8 7. 0	100. 0 2, 3 15, 1 25, 8 25, 7 10, 7 11, 4	100. 0 3. 6 20. 1 26. 4 25. 0 17. 2 7. 8	100. 0 2. 2 13. 5 24. 1 25. 8 21. 2	100. 0 3, 2 18. 5 25. 2 25. 8 18. 5 8. 7	100. 0 2. 8 21. 7 32. 8 25. 1 13. 5 4. 0	100. 0 5. 5 28. 9 32. 7 20. 8 0. 8 2. 3	100. 0 13. 1 30. 6 22. 3 14. 1 13. 1 6. 8	100. 0 20. 5 30. 4 25. 4 15. 0 6. 0 1, 8	100. 0 12. 8 33. 7 26. 2 17. 5 7. 5 2. 3	100, 0 15, 2 37, 0 20, 0 13, 5 5, 7 1, 7	100. 0 8. 3 31. 0 27. 4 21. 8 8. 7 2. 8	100. 0 10. 2 84. 6 28. 8 16. 9 7. 2 2, 3	100. 0 15. 7 85. 4 25. 4 14. 7 0. 6 2. 1	100. 20. 39, 25. 10. 4.
NEVADA All farm operators	100. 0 2, 0 13. 0 26. 5 27. 4 20. 2 10. 9	100. 0 2. 0 19. 4 30. 2 24. 8 14. 0 8. 4	100, 0 1, 3 10, 9 24, 8 28, 6 22, 0 12, 4	100. 0 2. 1 17. 5 29. 9 25. 8 15. 4 9. 4	100, 0 1, 3 10, 4 24, 0 27, 9 23, 1 13, 3	100. 0 2. 1 17. 0 29. 2 25. 9 15. 9 9. 0	100. 0 1. 4 14. 0 31. 3 84. 0 13. 5 4. 9	100. 0 1. 5 23. 1 37. 4 24. 6 0. 7 3. 6	100. 0 4. 5 21. 0 80. 0 24. 5 14. 5 5. 5	100. 0 4. 4 21. 4 37. 7 22. 0 11. 3 2. 5	100. 0 5. 4 22. 0 35. 0 21. 7 11. 0 4. 8	100, 0 0, 9 36, 1 28, 8 17, 4 8, 7 2, 1	100. 0 2, 0 20. 0 36. 7 24. 9 13. 5 2. 9	100. 0 6. 0 35. 3 34. 1 16. 2 7. 2 1. 2	100. 0 10. 1 24. 7 32. 0 17. 4 9. 0 6. 2	100. 8, 87. 21. 10, 10, 3,
PACIFIC WASHINGTON All farm operators	1. 0 10. 8 23. 0 27, 1	100. 0 2. 9 10. 7 25. 6 25. 5 20. 0 9, 4	100. 0 0. 8 7. 7 21. 1 28. 1 24. 0 18. 8	100. 0 1. 6 12. 7 24. 4 27. 4 23. 0 11. 0	100. 0 0. 8 7. 1 20. 0 27. 7 24. 7 19. 7	100. 0 1. 3 11. 0 23. 6 27. 6 24. 4 12. 1	100. 0 0. 9 11. 3 28. 5 30. 8 19. 4 9. 1	100. 0 8. 3 21. 0 29. 2 25. 9 15. 1 4. 7	100. 0 3. 5 20. 9 28. 7 25. 8 15. 1 0. 0	100. 0 8. 5 26. 5 20. 2 21. 3 9. 6 4. 0	100. 0 5. 0 24. 7 31. 4 22. 4 11. 3 5. 3	100. 0 7. 8 82. 8 30. 2 17. 6 8. 3 3. 4	100. 0 4. 4 21. 4 30. 5 24. 4 13. 1 6. 1	100. 0 4. 6 27. 1 33. 2 20. 3 10. 1 4. 7	100. 0 5. 5 27. 7 32. 1 20. 5 0. 7 4. 5	100. 11. 38. 27. 14. 6. 2.
OREGON All farm operators	23. 9 20. 1	100. 0 2. 0 18. 0 25. 5 24. 7 10. 2 0. 7	100. 0 0. 9 8. 6 22. 0 26. 8 23. 4 17. 7	100. 0 1. 7 14. 4 24. 0 20. 5 21. 0 11. 2	100. 0 0. 9 8. 0 21. 1 26. 2 24. 3 19. 4	100. 0 1. 6 13. 3 23. 5 20. 5 22. 8 12. 5	100. 0 0. 9 11, 7 20, 2 20. 0 19. 2 9. 3	100, 0 2, 3 20, 1 30, 7 26, 5 15, 4 5, 0	100. 0 4. 5 20. 2 20. 0 25. 4 15. 2 8. 1	100. 0 5. 9 27. 4 28. 0 22. 2 12. 2 4. 3	100, 0 5, 0 23, 0 90, 0 23, 0 11, 7 0, 4	100. 0 7. 5 32. 4 28. 8 17. 4 0. 9 4. 0	100. 0 4. 0 22. 4 30. 3 24. 0 12. 5 6. 8	100. 0 5. 6 29. 5 29. 7 18. 7 11. 3 5. 1	100. 0 6. 2 25. 7 29. 6 21. 8 10. 8 5. 9	100. 9, 85, 27, 15, 8
CALIFORNIA All farm operators	100, 0 1, 5 10, 8	100. 0 2. 5 16. 8 26. 8 25. 9 18. 5 9. 6	100. 0 0. 8 7. 7 21. 8 28. 3 24. 5	21.7	100. 0 0, 8 7, 2 20. 8 28. 1 25. 1 18, 1	100. 0 1. 5 11. 9 23. 4 27. 9 22. 6 12. 7	100. 0 1, 0 10. 8 28. 9 30. 1 20. 3 9. 0	100, 0 2, 2 18, 6 29, 4 27, 6 16, 5 5, 8	29. 8 30. 3 13. 1	11, 9	24. 8 11. 5		100. 0 3. 7 22. 9 33. 7 24. 8 10. 8 4. 1	100. 0 4, 0 27. 4 36. 7 20. 2 8. 0 3. 0	100, 0 4, 7 21, 2 31, 8 24, 7 12, 5	18

TABLE 9.—PER CENT DISTRIBUTION OF FARM OPERATORS IN EACH AGE GROUP, BY TENURE, BY DIVISIONS AND STATES: 1930 AND 1920

·			own	ers			***	OP. 2			TENA	NTS	Paragonian (* 140. jugado	***************************************
DIVISION OR STATE, AGE, AND COLOR	All ov	vners	Full o	wners	Part o	wners	MANA	GERS	All te	nants	Ca	ah	Otl	ier
	1930	1920	1930	1920	1930	1920	1930	1920	1980	1920	1930	1920	1930	1930
UNITED STATES									45.4		~ 0	10.0	94 0	00.1
All farm operators	56. 8 12. 7 31. 9 52. 7 64. 6 74. 6 83. 2	60. 9 22. 8 42. 1 59. 1 68. 9 78. 5 82. 9	48. 2 10. 1 23. 9 39. 7 51. 2 68. 7 76. 5	52. 2 17. 7 33. 3 48. 6 59. 1 70. 9 78. 2	10.5 2.7 8.0 13.0 10.9 6.7	8. 7 5. 0 8. 9 10. 5 9. 8 7. 7 4. 7	0.8 0.7 1.1 0.8 0.7 0.4	1. 0 1. 4 1. 3 1. 2 0. 0 0. 7 0. 5	42, 4 86, 5 67, 0 46, 3 84, 6 24, 7 16, 4	38. 1 75. 8 56. 5 30. 7 30. 2 20. 7 16. 5	7.8 8.2 11.3 0.5 7.1 5.3 3.	10. 0 12. 4 13. 8 11. 1 9. 0 6. 5 5. 7	84.6 78.3 55.7 36.8 27.5 19.5 12.5	98. 1 63. 4 42. 7 28. 7 21. 1 14. 2 10. 8
White farm operators, total	62. 7 16. 0 36. 2 57. 9 71. 0 80. 3 87. 6	67. 1 27. 6 46. 8 65. 2 76. 5 84. 2 88. 7	51. 2 12. 6 27. 1 43. 0 56. 5 68. 9 80. 8	57. 7 21. 5 37. 0 53. 7 65. 9 76. 2 83. 9	11. 5 3. 4 9. 1 14. 2 14. 5 11. 4 6. 8	9. 4 6. 0 9. 8 11. 5 10. 6 8. 0 4. 8	0. 9 1. 0 1. 2 1. 1 0. 9 0. 7 0. 5	1. 9 1. 8 1. 5 1. 3 1. 1 0. 8 0. 0	36.4 83.0 02.5 41.0 28.1 10.0	\$1. 7 70. 6 51. 6 33. 5 22. 4 15. 0 10. 8	7. 2 8. 6 11. 0 9. 1 6. 1 4. 3 3. 0	8. 8 12. 2 12. 9 9. 4 6. 4 4. 5 3. 7	29. 2 74. 4 50. 0 31. 0 22. 0 14. 7 8. 9	23, 4 58, 4 38, 7 24, 1 16, 0 10, 5 7, 1
Colored farm operators, total	22. 2 3. 9 10. 0	24. 6 7. 2 13. 9 22. 1 28. 7 37. 9 44. 9	17. 3 3. 2 7. 7 14. 1 20. 1 28. 1 40. 6	20. 3 5. 3 10. 7 17. 6 23. 4 32. 6 40. 5	4, 8 0, 8 2, 3 5, 1 6, 8 7, 0 5, 9	4, 3 1, 0 3, 3 4, 6 5, 3 4, 4	0.8 0.1 0.2 0.4 0.0 0.3	0. 2 0. 2 0. 2 0. 2 0. 2 0. 2 0. 2	77. 5 96. 0 80. 8 80. 4 72. 5 64. 0 53. 5	75. 9 02. 6 85. 8 77. 6 71. 1 61. 0 54. 9	11. 9 7. 2 0. 6 11. 6 13. 1 12. 4 11. 5	20. 1 12. 9 18. 9 21. 0 22. 9 21. 1 19. 4	66. 3 88. 8 80. 2 68. 7 69. 4 62. 2 42. 0	55, 1 70, 7 07, 0 50, 6 48, 2 40, 8 35, 6
GEOGRAPHIC DIVISIONS												Care in the control of the care in the car	and property.	SHEET STREET
NEW ENGLAND All farm operators	91.4 68.2 79.7 87.8 92.4 94.8 96.9	89. 5 68. 8 77. 7 85. 8 90. 7 94. 1 95. 9	85. 9 64. 6 73. 8 81. 0 86. 3 89. 6 93. 2	85. 5 64. 3 72. 9 81. 0 86. 3 90. 4 93. 3	5. 5 3. 6 5. 9 6. 8 6. 1 5. 2 3. 7	4.0 4.5 4.8 4.4 3.7 2.5	2. 2 5. 6 4. 0 3. 2 2, 2 1. 8 0, 8	3. 0 8. 9 5. 8 4. 0 3. 0 2. 1 1. 3	6. 3 26. 2 16. 4 0. 0 5. 4 3. 4 2. 3	7. 4 22. 3 17. 0 10. 3 6. 3 3. 7 2. 9	4. 3 16. 7 11. 0 6. 2 3. 7 2. 4 1. 5	5, 6 14, 2 12, 2 7, 7 4, 0 3, 1 2, 4	8.0 0.5 5.4 2.6 1.1 0.8	1.8 8.1 4.7 2.6 1.4 0.7 0.4
MIDDLE ATLANTIC	83.8	77.0	77.9	71, 7	5.9	5.3	1, 6	2.3	14. 6	20.7	5, 8	8.4	8.8	12.3
All farm operators. Under 25 years 25 to 34 years 35 to 44 years 45 to 54 years 55 to 64 years 55 to 64 years 65 years and over.	45. 7 63. 6 78. 3 86. 3 91. 6 04. 7	39. 6 54. 3 71. 1 81. 8 88. 3 92. 6	42.0 57.8 71.2 79.7 86.0 91.0	34.7 48.8 64.9 76.0 83.5 89.1	3.7 5.7 7.1 6.6 5.5 3.6	5.0 5.4 6.2 5.8 4.8 3.5	5. 1 3. 0 1. 9 1. 6 1. 1 0. 7	5. 0 3. 7 2. 8 2. 1 1. 5 0. 9	40. 2 33. 4 10. 8 12. 1 7. 8 4. 7	55. 3 42. 0 26. 1 16. 1 10. 2 6. 0	14. 4 12. 4 7. 9 5. 1 8. 2 2. 1	15. 0 15. 0 10. 9 7. 0 4. 7 3. 7	84.7 21.1 11.8 7.0 4.1 2.5	80. 4 27. 0 15. 2 0. 1 5. 5 2. 0
EAST NORTH CENTRAL	.	#0 W			10.0				} ~~•				00.0	100
All farm operators	1 00.1	70. 7 30. 0 45. 9 66. 2 79. 9 87. 7 92. 2	59. 1 21. 1 32. 0 47. 9 61. 9 73. 8 84. 4	60. 8 23. 5 36. 3 54. 2 68. 5 79. 1 87. 2	12.8 5.4 10.0 15.3 15.8 12.5 7.6	9.9 6.5 9.5 12.0 11.4 8.7 5.1	0, 9 2, 5 1, 5 1, 0 0, 8 0, 6 0, 4	1. 2 8. 2 1. 8 1. 4 1. 0 0. 7 0. 5	27. 3 71. 0 56. 5 35. 0 21. 6 13. 2 7. 7	28. 1 66. 8 52. 3 32. 4 19. 1 11. 6 7. 3	6. 6 12. 6 13. 0 8. 9 5. 3 3. 2 2. 1	8. 1 13. 0 14. 3 10. 0 6. 0 8. 7 2. 8	90.8 58.4 43.5 27.0 16.3 10.1 5.6	19.9 53.2 38.0 22.4 13.1 7.9 4.0
WEST NORTH CENTRAL All farm operators 25 to 34 years 35 to 44 years 45 to 54 years 55 to 64 years 56 years and over 65 years and over	15. 8 29. 9 52. 7	64. 8 24. 4 41. 3 64. 4 78. 0 85. 4 89. 8	41, 1 10, 2 16, 7 31, 0 46, 7 62, 1 76, 9	49, 5 16, 4 26, 9 45, 5 60, 3 72, 2 82, 0	18. 4 5. 6 13. 1 21. 7 24. 1 18. 6 10. 8	15. 8 8. 1 14. 3 18. 8 17. 7 13. 2 7. 8	0.6 1.5 1.0 0.7 0.5 0.4 0.3	1. 0 2, 5 1, 3 1. 0 0. 8 0. 5 0. 4	39, 9 82, 8 69, 2 46, 6 28, 7 18, 9 12, 0	34. 2 73. 0 57. 4 34. 7 21. 2 14. 1 0. 8	10. 9 16. 0 18. 4 13. 6 8. 1 5. 4 3. 8	10.9 17.5 18.0 11.8 7.1 4.9 3.8	99. 0 66. 8 50. 7 33. 0 20. 0 18. 6 8. 1	93. 3 55. 5 39. 4 22. 0 14. 1 0. 3 6. 0
SOUTH ATLANTIC All farm operators	51. 2	52, 4	44.2	47. 2	6.9	5.2	0.8	0.8	48,0	48.7	7. 5	13.0	40. 8	33. 7
Under 25 years	12.0 30.5 47.7 57.4 66.5 76.9	18. 7 36. 8 51. 3 58. 1 68. 4 74. 1	10. 0 25. 2 39. 5 48. 6 59. 0 72. 0	15. 7 31. 8 45. 1 52. 2 63. 5 70. 4	1.9 5.3 8.3 8.8 7.5 4.9	8. 1 5. 1 6. 1 5. 9 4. 9 8. 7	0.5 0.9 1.0 0.8 0.7 0.5	0.8 1.0 1.0 0.9 0.6 0.6	87. 6 68. 6 51. 3 41. 8 32. 7 22. 5	80. 6 62. 2 47. 8 41. 0 80. 9 25. 4	8. 5 9. 4 8. 6 7, 2 0. 0 4. 6	14.8 15.5 18.6 13.2 10.4 9.0	79. 0 59. 2 42. 7 84. 6 20. 7 17. 0	06. 2 46. 7 34. 2 27. 8 20. 5 16. 4
White farm operators, total Under 25 years 25 to 34 years 35 to 44 years 45 to 54 years 55 to 84 years 55 to 84 years 65 years and over	68. 0 76. 9 85. 2	65. 1 27. 0 47. 7 63. 4 73. 0 80. 5 84. 9	59, 5 13, 3 31, 5 48, 2 59, 3 69, 9 80, 9	59. 8 23. 1 41. 9 57. 1 67. 2 76. 2 82. 0	7.0 2.4 6.1 8.8 8.7 7.0 4.2	5, 8 4, 0 5, 7 6, 8 5, 8 4, 3 3, 0	1. 0 0. 7 1. 2 1. 8 1. 1 0. 9 0. 6	1, 1 1, 1 1, 8 1, 8 1, 2 0, 8 0, 7	38. 4 83. 6 61. 2 41. 7 80. 9 22. 2 14. 2	33. 8 71. 9 51. 0 85. 3 25. 8 18. 6 14. 4	6, 5 8, 1 9, 4 7, 8 0, 0 4, 6 8, 1	8.8 13.4 12.7 0.7 7.4 5.5 4.6	81. 9 75. 5 81. 9 38. 8 24. 0 17. 6 11. 1	25.0 58.5 88.3 25.6 18.4 13.1 9.8
Colored farm operators, total Under 25 years 25 to 34 years 35 to 34 years 45 to 54 years 55 to 64 years 55 to 64 years 65 years and over	27. 8 4. 9 12. 4 23. 3 31. 9 39. 1 50, 6	26. 8 7. 3 14. 9 25. 4 81. 1 89. 9 46. 9	20. 6 3. 8 9. 1 16. 4 22. 8 30. 3 43. 4	21. 7 5. 4 11. 2 10. 6 24. 9 83. 6 41. 5	6.7 1.0 3.3 6.9 9.1 8.8 7.2	5. 1 1. 9 3. 7 5. 8 6. 1 6. 3 5. 4	0. 2 0. 1 0. 1 0. 2 0. 2 0. 2 0. 2	0, 2 0. 8 0. 8 0. 8 0. 8 0. 2 0. 1	72, 5 95, 1 87, 4 76, 5 67, 9 60, 7 40, 3	72. 9 92. 4 84. 9 74. 4 68. 7 69. 9 53. 0	9, 9 9, 4 9, 5 10, 5 10, 1 9, 9	21, 5 15, 5 21, 2 21, 8 23, 8 21, 8 20, 1	82, 6 85, 7 78, 0 66, 0 57, 7 50, 8	44. 9 88. 0

TABLE 9.—PER CENT DISTRIBUTION OF FARM OPERATORS IN EACH AGE GROUP, BY TENURE, BY DIVISIONS AND STATES: 1930 AND 1920—Continued

			0WN	ERS				0.00			TENA	NTS		
DIVISION OR STATE, AGE, AND COLOR	All or	wners	Full o	wners	Part o	wners	МИМ	orrs	All te	nants	Ca	sh	Oth	10 r
	1930	1920	1980	1920	1930	1920	1980	1920	1930	1920	1930	1920	1930	1920
GEOGRAPHIC DIVISIONS—Continued														
EAST SOUTH CENTRAL														!
All farm operators. der 25 yours. 0 34 years. 0 44 years. 0 54 years. 0 64 years.	43, 9 9, 5 25, 7 43, 4 51, 4 01, 6	50. 0 18. 7 30. 7 40. 9 55. 9 60. 7	87, 5 7, 7 20, 7 35, 2 43, 0 54, 3	44. 5 15. 0 31. 0 43. 5 49. 8 61. 7	6.4 1.8 4.0 8.8 7.	5. 5 3. 7 5. 7 6. 4 6. 1 5. 0	0. 3 0. 1 0. 2 0. 4 0. 3	0.8 0.4 0.4 0.4 0.3 0.2	55.8 90.4 74.1 56.2 48.3 38.2	49. 7 80. 9 62. 9 40. 8 43. 7 33. 0	9, 2 7, 5 9, 6 9, 8 10, 3 8, 7	18. 1 12. 4 14. 0 13. 5 14. 5 11. 3	46, 7 82, 9 64, 5 46, 5 88, 0 29, 5	36, 68, 48, 36, 29, 21,
vears and over	72.4 58.1	72. 4	67. 7 48. 4	68, 9 56, 7	7.7	8.4	0, 1	0.2	27. 5 48. 6	27. 4 38. 4	6, 9	7.7	20. 6	28,
dor 25 years 0 34 years 0 44 years 0 54 years 0 54 years 0 54 years	14. 0 84. 9 55. 3 05. 4 75. 1 83. 8	25. 7 47. 2 63. 8 72. 6 80. 4 85. 6	11, 4 28, 8, 45, 3 55, 7 67, 8 79, 8	20. 8 40. 1 56. 1 65. 5 75. 1 82. 2	2. 0 6. 6 10. 0 9. 7 7. 9 4. 5	4.0 7.1 7.7 7.1 5.3 3.4	0. 2 0. 4 0. 5 0. 4 0. 4	0. 5 0. 5 0. 4 0. 3 0. 2	85. 8 04. 8 44. 2 84. 2 24. 5 16. 0	73. 9 62. 3 85. 8 27. 0 10. 3	6.3 7.5 6.9 5.7 4.3 8.1	10.8 10.3 8.2 6.4 4.8 4.1	79. 6 57. 2 87. 3 28. 5 20. 2 12. 0	63. 42, 27, 20. 14. 10,
Colored farm operators, total	15. 9 2. 3 6. 0 12. 0 20. 4 27. 4 30. 9	18. 0 4. 8 9. 1 14. 8 21. 8 20. 8 80. 0	12, 4 1, 8 4, 0 9, 5 15, 1 21, 7 32, 0	14. 9 3. 0 6. 0 11. 8 17. 7 25. 6 82, 4	3. 5 0. 5 1. 4 3. 4 5. 3 5. 0 4. 9	3. 9 1. 4 2. 2 3. 0 4. 1 4. 2 3. 7	() () () () () ()	0. 1 0. 1 0. 1 0. 1 0. 1 0. 1	84. 1 97. 7 94. 0 87. 0 79. 6 72. 6 63. 1	81. 8 95. 0 90. 8 85. 1 78. 1 70. 1 63. 9	16.7 9.5 18.9 17.1 20.5 19.7 18.6	26, 3 15, 7 28, 0 26, 7 80, 9 28, 8 26, 2	67. 4 88. 2 80. 1 60. 9 59. 1 52. 9 44. 5	55. 79. 66. 58. 47. 41.
WEST SOUTH CENTRAL														
All farm operators de la farm operators de 25 yours de 34 years de 44 years de 64 years de 64 years de 64 years de 64 years de 9 yea	37. 2 7. 4 20. 0 35. 7 45. 5 56. 6 68. 2	48. 6 17. 6 32. 6 40. 4 54. 3 65. 3 71. 9	29, 5 5, 8 14, 0 26, 2 35, 1 47, 5 62, 2	39. 8 13. 0 25. 5 37. 9 45. 9 58. 4 67. 2	7.7 1.7 6.4 9.5 10.4 0.1 6.0	7.4 4.0 7.1 8.4 0.0 4.8	0, 5 0, 8 0, 6 0, 5 0, 5 0, 3	0, 5 0, 5 0, 6 0, 5 0, 4 0, 4	62, 8 02, 2 70, 4 03, 7 54, 0 48, 0	59. 9 81. 8 00. 7 58. 1 45. 2 84. 3 27. 8	5. 6 4. 1 6. 0 5. 9 5. 2 4. 5	6. 8 6. 5 7. 5 7. 2 6. 8 5. 7 5. 4	58. 7 88. 1 73. 5 57. 2 48. 2 87. 8 27. 0	46. 75. 59. 45. 38. 28. 22.
White farm operators, total.	42.7	53. 0 20. 0	33, 9	44. 8	8. 8	8.3	0.8	0. 6	58, 7	46.4	5. 6	6,0	51. 1 85. 8	40.
der 25 years	9. 0 23. 6 41. 1 52. 1 63. 0 78. 0	87. 8 53. 0 63. 0 72. 1 79. 1	6.9 17.1 30.1 40.3 53.0 67.6	15. 4 20. 2 43. 3 53. 3 64. 6 74. 0	2. 0 0. 5 10. 0 11. 8 10. 0 6. 4	5. 5 8. 1 9. 7 9. 0 7. 0 5. 1	0.5 0.7 0.6 0.5 0.8	0.7 0.7 0.6 0.5 0.4 0.4	90. 5 75. 7 58. 2 47. 8 36. 5 25. 7	78. 5 62. 0 46. 4 86. 5 27. 4 20. 0	4.7 6.4 6.4 5.4 4 7 4 2	6.8 7.3 6.3 5.2 4.5 4.2	69. 2 51. 8 41. 9 31. 8 21. 6	71, 54, 40, 31, 22, 16,
Colored farm operators, total	19. 5 3. 7 9. 1 17. 2 24. 7 33. 0 45. 8	25. 6 9. 0 15. 0 23. 0 30. 4 40. 1 48. 2	15, 5 3, 0 6, 9 12, 6 18, 8 27, 8 41, 2	21. 4 6. 6 11. 0 18. 6 25. 3 85. 5 44. 0	4, 0 0, 7 2, 2 4, 5 5, 9 6, 0 4, 5	4.2 2.3 8.6 4.4 5.1 4.6 3.7	0, 1 (1) 0, 1 0, 1 0, 1 0, 1 (1)	0. 2 0. 1 0. 2 0. 2 0. 2 0. 2 0. 2	80, 4 96, 2 90, 9 82, 7 75, 2 66, 1 54, 2	74. 2 90. 9 84. 2 76. 8 69. 5 50. 7 51, 6	5. 8 2. 5 4. 4 6. 8 7. 5 7. 0	9. 5 5. 5 8. 4 10. 4 11. 0 10. 0 9. 4	74. 6 93. 7 86. 4 76. 0 67. 7 59. 1 48. 2	64. 85. 75. 60. 58. 49.
Mountain	i													
All farm operators, ndor 25 yours. to 34 years. to 44 years. to 54 years. to 64 years. years and over.	74. 1 38. 7 56. 8 72. 1 70. 2 84. 4 80. 2	83. 0 61. 1 76. 7 82. 5 86. 6 90. 3 92. 2	53, 6 29, 5 39, 0 47, 8 55, 5 65, 7 76, 4	67. 6 48. 9 59. 2 65. 0 71. 2 78. 8 83. 9	20. 5 9. 1 17. 8 24. 5 23. 7 18. 8 12. 9	15, 4 12, 2 17, 6 17, 5 15, 8 12, 0 8, 3	1, 4 2, 6 2, 0 1, 5 1, 2 1, 1 0, 8	1.7 4.0 2.2 1.7 1.3 1.0 0.9	24. 5 58. 7 41, 2 26. 4 19. 6 14. 5 10. 0	15. 4 84. 8 21. 1 15. 8 12. 1 8. 7 6. 0	6. 6 0. 5 0. 5 7. 4 5. 0 4. 0 8. 5	5. 9 8. 6 6. 4 5. 6 4. 6 8. 4	18. 0 40. 2 31. 7 19. 0 13. 7 10. 0 6. 5	10. 26. 14. 10. 7. 5.
PACIFIC All form operators	78. 9	77.0	67. 6	65.8	11, 2	11, 2	8, 5	3, 0	17. 6	20.0	9.4	11.1	8, 2	8,
All farm operators dor 25 years to 34 years to 44 years to 54 years to 54 years to 64 years years and over	42. 1 56. 7 72. 1 80. 9 88. 4	46. 8 59. 4 71. 7 82. 8 89. 2 91. 7	35. 4 45. 2 58. 5 68. 4 78. 0 85. 5	36. 1 46. 3 59. 0 71. 0 79. 9 85. 6	6.7 11.5 13.6 12.4 10.3 6.0	10, 7 13, 1 12, 7 11, 8 9, 3 6, 1	6. 5 6. 0 4. 8 3. 8 2. 2 1. 5	6.1 4.2 3.6 2.6 1.8	51. 4 87. 8 23. 5 15. 4 9. 4 6. 1	47. 1 86. 4 24. 7 14. 6 9. 0 0. 7	23. 7 19. 3 12. 8 8. 5 5. 2 3. 3	18, 5 18, 0 14, 6 8, 7 5, 5 4, 4	27. 7 18. 0 10. 8 6. 8 4. 3 2. 8	28. 18. 10. 6. 3. 2.
NEW ENGLAND														
MAINE		:												
All farm operators dor 25 years to 34 years to 44 years to 54 years to 54 years to 64 years years and over	94. 3 77. 5 85. 2 92. 0 95. 2 96. 8 98. 0	94. 2 80. 6 37. 3 92. 7 95. 1 96. 7 97. 3	91. 0 74. 8 80. 9 87. 2 91. 0 93. 9 96. 0	91. 7 77. 6 84. 1 89. 4 92. 5 94. 6 95. 7	3, 3 2, 7 4, 3 4, 3 3, 0 2, 0	3, 5 3, 0 3, 2 3, 3 2, 6 2, 1 1, 6	1, 2 2, 7 2, 3 1, 7 1, 2 0, 9 0, 4	1. 6 5. 4 2. 3 1. 0 1. 6 1. 3 0. 8	4, 5 10, 8 12, 5 6, 3 3, 6 2, 3 1, 6	4. 2 14. 0 10. 8 5. 4 8. 3 2. 0 1. 9	8. 5 14. 5 0. 4 4. 9 2. 8 1. 8 1. 2	3.5 10.5 8.9 4.4 2.9 1.7 1.6	1.1 5.3 3.1 1.4 0.8 0.5 0.4	0. 3. 1. 0. 0. 0.
NEW HAMPSHIRE														
All farm operators	92. 2 70. 9 81. 6 88. 1 92. 7 95. 0 96. 0	90, 7 65, 6 78, 1 86, 9 90, 0 95, 0 96, 6	86. 8 05. 7 75. 7 81. 3 87. 0 80. 7 93. 1	87. 0 62. 2 73. 5 82. 2 86. 0 91, 2 94. 5	5.4 5.9 6.8 5.8 5.4 8.8	3, 7 8, 4 4, 6 4, 7 4, 0 3, 8 2, 1	9.3 6.3 4.8 3.5 2.3 1.0 0.7	2, 6 12, 4 5, 6 3, 3 2, 7 1, 7 1, 0	5, 4 22, 9 13, 6 8, 3 5, 0 3, 1 2, 4	6.7 22.0 16.3 0.8 6.4 8.3 2,4	4.8 15.4 10.4 7.0 4.0 2.5 1.5	6, 1 18, 2 14, 9 8, 9 5, 8 3, 0 2, 2	1.9 7.4 8,2 1.3 1.0 0.5 0.9	0. 3. 1. 0. 0. 0.

¹ Less than one-tenth of 1 per cent.

TABLE 9.—PER CENT DISTRIBUTION OF FARM OPERATORS IN EACH AGE GROUP, BY TENURE, BY DIVISIONS AND STATES: 1930 AND 1920—Continued

14.			OWN	TERS							TENA	NTS		7000
DIVISION OR STATE, AGE, AND COLOR	VJJ 0.	wners	Full o	wners	Part	wners	MAN?	GERS	All to	nants	Ct	ısh	Otl	her
	1930	1920	1930	1920	1980	1920	1930	1920	1930	1920	1930	1920	1930	1920
NEW ENGLAND—Continued													Production, minimum	
VERMONT														
All farm operators Under 25 years 25 to 34 years 35 to 44 years 45 to 54 years 55 to 64 years 65 years and over	88. 6 58. 0 75. 3 84. 3 90. 3 93. 7 96. 1	86. 4 61. 4 72. 3 82. 0 89. 1 93. 2 95. 9	88, 1 57, 7 60, 4 77, 9 84, 2 88, 2 92, 7	82. 8 58. 3 67. 4 77. 4 84. 5 80. 0 93. 1	5. 4 0. 8 5. 9 6. 1 5. 4 3. 4	4. 1 3. 0 4. 6 4. 6 3. 6 2. 8	1. 9 4. 7 3. 2 2. 7 1. 6 1. 3 0. 7	1. 9 6. 3 3. 6 2. 4 1. 6 1. 2 0. 7	9, 6 30, 7 21, 5 13, 0 8, 0 5, 0 3, 2	11.7 32.3 24.2 15.6 9.3 5.5 3.4	4. 7 19. 1 10. 7 6. 1 3. 7 2. 5 1. 8	6. 0 14. 2 12. 0 7. 5 5. 0 3. 2 2. 4	4. 9 17. 7 10. 8 6. 9 4. 3 2. 5 1. 4	5.7 18.1 12.1 8.1 4.3 2.3 0.9
MASSACHUSETTS All farm operators	90, 8	87, 8	83, 8	82. 9	7.0	4, 9	م م	5.0	ნ. 8	7. 1		0.0		
All farm operators Under 25 years 25 to 34 years 35 to 44 years 45 to 54 years 55 to 64 years 55 to 64 years 65 years and over	05. 7 78. 4 87. 3 91. 7 93. 7 96. 2	63. 6 75. 4 83. 2 88. 5 92. 4 94. 7	58. 8 70. 7 79. 2 84, 1 87. 1 90. 9	54. 5 69. 9 77. 9 83. 1 87. 7 91. 2	6.7 8.1 7.6 8.6 8.6	9.25 5.33 5.44 7.5	8, 6 9, 4 5, 9 4, 9 3, 7 8, 0 1, 6	5. 0 14. 2 0. 4 6. 9 4. 9 3. 5 2. 0	24. 0 15. 6 7. 8 4. 0 3. 4 2. 2	22. 1 15. 2 10. 0 6. 0 4. 1 3. 2	4, 8 17, 0 11, 0 6, 1 3, 7 2, 5 1, 7	6.0 17.3 11.5 8.6 5.7 3.7 2.9	1. 3 7. 3 4. 0 1. 8 0. 9 0. 9 0. 6	1.1 4.8 3.7 1.0 0.4 0.4
RHODE ISLAND														
All farm operators Under 25 years 25 to 34 years 35 to 44 years 45 to 54 years 55 to 64 years 55 to 64 years 65 years and over	84. 6 50. 0 64. 5 76. 7 85. 6 89. 1 04. 4	79, 3 42, 9 54, 5 70, 0 70, 7 87, 6 91, 5	76. 0 50. 0 57. 1 60. 4 76. 2 80. 0 88. 1	72. 6 38. 8 46. 0 61. 2 72. 6 81. 4 87. 4	7.3 10.3 9.3 9.1 6.4	6. 7 4. 1 8. 5 8. 8 7. 1 6. 1 4. 1	2. 8 0. 4 0. 1 2. 6 3. 0 2. 9 1, 1	5. 0 24. 5 8. 8 6. 8 4. 4 3. 5 8. 0	12. 6 40. 6 20. 4 20. 7 11. 5 8. 1 4. 5	15. 6 32, 7 36. 6 23. 1 15. 0 9. 0 5. 5	10. 9 31. 3 23. 7 17. 1 0. 5 6. 7 2. 0	15, 1 28, 6 35, 0 22, 7 15, 5 8, 5 6, 1	2, 4 0, 4 5, 7 3, 6 2, 0 1, 4 1, 0	0. 8 4. 1 1. 7 0. 4 0. 4 0. 4
CONNECTICUT			_				Ì							
All farm operators	90. 8 95. 4 75. 7 87. 0 91. 6 94. 2 96. 8	86. 8 65. 7 71. 3 81. 9 89. 1 92. 3 94. 4	83, 1 57, 7 08, 1 78, 3 82, 7 87, 2 91, 4	81. 1 58. 6 64. 2 75. 2 82. 9 80. 8 91. 3	7. 7 7. 7 7. 6 8. 7 8. 9 7. 0 5. 3	5. 7 7. 1 7. 1 6. 7 6. 2 5. 5	8, 1 10, 0 6, 6 4, 0 2, 9 2, 5 1, 1	4.7 12.5 8.8 6.3 4.5 3.1	6. 2 24. 6 17. 7 9. 0 5. 5 3. 3 2. 1	8, 5 21, 9 19, 9 11, 7 0, 5 4, 6 3, 8	4. 6 15. 4 13. 8 0. 0 4. 2 2. 3 1. 3	7. 0 14. 8 15. 5 0. 0 5. 3 4. 1 3. 3	1. 6 9. 2 3. 0 2. 1 1. 3 1. 0	1. 5 7. 1 4. 5 1. 8 1. 1 0. 5 0. 5
MIDDLE ATLANTIC							,,,,				2.0	0.0	0.6	U, ii
NEW YORK									l					
All farm operators Under 25 years 25 to 34 years 36 to 44 years 46 to 54 years 56 to 64 years 65 years and over	85. 3 52. 4 07. 0 80. 2 87. 4 92. 0 94. 9	78. 0 43. 5 57. 5 72, 9 83. 3 88. 0 93. 0	77, 8 47, 5 59, 2 70, 9 79, 1 85, 0 90, 8	72. 1 38. 1 50. 0 65. 1 76. 3 82. 9 88. 8	7. 5 4. 9 7. 8 0. 3 8. 8 7. 0 4. 1	6. 5 5. 3 6. 9 7. 8 7. 0 5. 7 4. 2	1. 6 4. 1 2. 8 1. 0 1. 5 1. 1 0. 7	2. 2 4. 2 3. 5 2. 8 2. 1 1. 0 0. 0	13. 1 43. 5 30. 2 17. 9 11. 1 6. 9 4. 4	19. 2 52. 4 39. 0 24. 4 14. 6 9. 8 6. 1	5, 4 14, 6 12, 2 7, 5 4, 5 3, 0 2, 0	8. 2 16. 5 15. 0 10. 6 6. 7 4. 8 3. 5	7. 7 28. 9 18. 0 10. 4 6. 5 3. 0 2. 4	11. 0 35. 8 23. 9 13. 8 8. 0 5. 0 2. 6
NEW JERSEY All farm operators	82. 1	73. 7	77. 3	69, 9	4. 8		0.8	,	14.					
Under 25 years	47. 1 60. 5 77. 0 84. 5 80. 3 92. 7	41. 9 50. 0 68. 1 77. 7 85. 3 80. 2	40. 0 55. 9 71. 3 70. 0 85. 7 89. 6	30. 7 40. 5 04. 0 73. 8 81. 7 80. 0	7. 1 4. 0 5. 7 5. 0 3. 0	3, 8 5, 1 4, 1 4, 1 3, 8 3, 0 3, 2	2, 5 8, 2 4, 0 2, 5 1, 0 1, 3	8. 3 8. 4 8. 5 3. 4 2. 4	15. 5 44. 6 34. 6 20. 5 12. 9 8. 8 6. 0	23, 0 40, 8 44, 2 28, 3 10, 0 12, 4 0, 4	8, 0 21, 1 10, 8 10, 7 0, 7 4, 9 3, 4	10,7 18.3 18.5 13,1 9,4 0,5 5,7	7, 4 23, 6 17, 8 6, 2 3, 9 2, 6	12.3 31.5 25.8 15.2 9.6 5.9 3.7
PENNSYLVANIA												5117		V. *
All farm operators. Under 25 years. 26 to 34 years. 36 to 44 years. 45 to 54 years. 56 to 64 years. 66 years and over.	82. 6 40. 6 61. 1 76. 8 85. 7 91. 5 94. 7	75, 9 35, 8 51, 7 69, 9 81, 1 88, 4 92, 5	78. 0 38. 0 56. 9 71. 4 80. 5 87. 1 91. 5	71, 5 81, 2 47, 5 64, 0 76, 2 84, 3 89, 7	4. 0 2. 8 4. 2 5. 4 5. 2 4. 4 3. 2	4. 4 4. 6 4. 3 5. 0 4. 0 4. 1 2. 8	1. 5 5. 6 2. 8 1. 9 1. 4 1. 0 0. 6	2. 2 5. 4 3. 7 2. 8 1. 9 1. 3 0. 8	15. 9 53. 8 30. 1 21. 4 12. 9 7. 0 4. 8	21. 9 58. 7 44. 5 27. 3 17. 1 10. 3 6. 7	5, 9 13, 7 11, 9 7, 0 5, 4 3, 1 2, 1	8. 2 15. 0 14. 5 10. 9 7. 0 4. 4	10. 0 40. 1 24. 2 13. 5 7. 5 4. 4 2, 7	13. 6 43. 7 30. 0 16. 4 10. 1 5. 9 3. 1
EAST NORTH CENTRAL			· : [***	0.7		8.0	41	ij. I
OHIO														
All farm operators	73, 0 25, 6 39, 9 62, 6 77, 4 86, 6 92, 7	69. 3 22. 9 39. 1 62. 9 78. 0 87. 0 92. 4	62. 2 20. 8 31. 5 40. 2 64. 0 76. 3 86. 7	61. 2 17. 2 31. 4 52. 7 68. 4 79. 8 88. 4	10, 8 4, 8 8, 4 13, 4 10, 3 6, 1	8. 2 5. 7 7. 7 10. 2 9. 6 7. 2 4. 0	0.8 2.0 1.4 1.0 0.7 0.6 0.4	1, 2 3, 0 1, 7 1, 4 1, 0 0, 8 0, 4	26. 2 72. 4 58. 7 30. 4 21. 0 12. 8 6. 0	29, 5 74, 2 59, 2 35, 7 21, 0 12, 2 7, 2	0, 5 12, 0 13, 2 9, 3 5, 7 3, 4 2, 0	9. 1 15. 0 16. 5 11. 7 7. 2 4. 3 3. 0	19.8 59.8 45.5 27.1 10.2 9.5 4.9	90. 4 59. 2 42. 7 23. 0 13. 8 7. 0 4. 2
	69, 2	66, 9	53, 7	54. B	15, 5	10.0	ام	, ,						
All farm operators. Under 25 years. 25 to 34 years. 25 to 44 years. 25 to 44 years. 25 to 54 years. 25 to 64 years. 25 to 64 years. 25 years and over.	21. 0 33. 1 58. 4 74. 1 83. 9 90. 7	23, 3 38, 6 01, 2 76, 9 86, 0 91, 5	15, 2 26, 2 30, 2 54, 4 68, 9 82, 3	15. 5 26. 5 46. 0 63. 0 75. 9 85. 9	5. 9 11. 9 19. 3 19. 7 15. 1 8. 4	12.0 15.2 13.9 10.1 5,6	0.8 2.0 1.3 0.9 0.8 0.6 0.3	1, 1 2, 2 1, 5 1, 3 1, 0 0, 7 0, 4	30. 0 76. 9 60. 6 40. 7 25. 1 15. 5 9. 0	82. 0 74. 5 59. 9 37. 4 22. 1 13, 3 8. 1	4. 3 8. 4 8. 0 6. 2 3. 0 2. 2 1. 5	6. 5 10. 2 11. 3 7. 9 4. 9 3. 2 2. 4	95. 7 08. 5 52. 0 34. 5 21. 5 18. 3	25, 5 64, 3 48, 5 29, 6 17, 2 10, 0 5, 7

TABLE 9.—PER CENT DISTRIBUTION OF FARM OPERATORS IN EACH AGE GROUP, BY TENURE, BY DIVISIONS AND STATES: 1930 AND 1920—Continued

			0 W N	ERS							TENA	NTS		
DIVISION OR STATE, AGE, AND COLOR	All o	wners	Full o	wners	Part o	wners	MANA	Gers	All te	nants	Ça	sh	Otl	ier
	1930	1920	1930	1920	1930	1920	1930	1920	1980	1920	1930	1920	1930	1920
EAST NORTH CENTRAL—Continued ILLINOIS						**								
All farm operators. Under 25 years. 25 to 34 years. 35 to 44 years. 45 to 54 years. 55 to 64 years. 55 to 64 years and over.	55. 9 15, 2 24, 0 43, 1 02. 8 70. 5 80. 3	55. 9 21. 3 27. 8 48. 9 68. 3 70. 5 87. 0	39. 6 9. 8 14. 2 25, 1 41. 8 59. 0 75. 4	42. 5 14. 5 17. 2 33. 2 51. 7 66. 3 79. 1	16. 3 5. 4 10. 6 18. 0 21. 0 17. 5 10. 9	13, 4 6, 8 10, 6 15, 7 16, 5 13, 3 7, 9	0. 9 2. 4 1. 4 1. 1 0. 7 0. 4	1. 4 3. 0 2. 1 1. 7 1. 1 0. 7 0. 5	48. 1 82. 4 73. 8 55. 8 36. 3 22. 8 13. 3	42, 7 75, 7 70, 1 49, 4 80, 7 19, 8 12, 5	8, 9 12, 5 13, 0 12, 2 7, 0 4, 7 3, 1	12. 0 14. 8 18. 8 14. 8 9. 2 5. 8 4. 0	34, 2 60, 9 59, 8 43, 6 28, 4 18, 1 10, 2	\$0. 7 60. 8 51. 3 21. 4 13. 9 8. 8
MICHIGAN All farm operators	83. 7	81, 2	70. 2	71. 2	18. 6	10, 0	0, 9	1, 2	15, 4	17. 7	4.7	5. 6	10. 7	12. 1
Under 25 years	42, 7 60, 9 70, 0 87, 2 92, 0 94, 9	30. 0 61. 7 78. 6 87. 8 92. 5 04. 6	35. 1 40. 8 61. 8 71. 0 80. 4 87. 8	32, 1 50, 0 60, 3 77, 0 84, 8 90, 1	7. 7 14. 1 17. 2 15. 7 11. 7 7. 1	7. 8 11. 7 12. 3 10. 9 7. 7 4. 5	2.1 1.0 1.1 0.8 0.5 0.4	3. 5 1. 8 1. 3 0. 9 0. 7 0. 5	55. 1 87. 5 19. 0 12. 0 7. 4 4. 7	56, 5 86, 4 20, 1 11, 3 6, 8 4, 9	10, 1 10, 3 6, 1 4, 1 2, 5 1, 8	12, 5 10, 5 0, 7 4, 0 2, 5 2, 2	45. 1 27. 2 13. 8 7. 9 5. 0 2. 9	44. (25. (13. 4 7. (4. (2. (
WISCONSIN All farm operators	81. 0	84. 8	73, 2	78. 9	7.8	5.4	0.9	1, 8	18, 1	14, 4	7.6	8. 5	10. 5	7, 9
All farm operators	36, 0 55, 0 77, 5 88, 7 93, 8 90, 0	51. 8 69. 2 81. 3 91. 8 95. 1 96. 2	32, 4 48, 5 68, 4 79, 5 80, 5	47. 0 03. 2 78. 2 86. 2 90. 5 92. 8	3. 5 6. 5 0. 0 0. 2 7. 3 5. 3	4, 3 6, 0 6, 0 5, 6 4, 6 8, 5	4. 1 1. 6 1. 0 0. 0 0. 4 0. 3	4, 6 1, 9 1, 3 0, 9 0, 6 0, 6	59. 9 43. 4 21. 6 10. 7 5. 8 3. 7	43. 5 28. 9 14. 5 7. 3 4. 3 3. 2	19. 1 17. 3 9. 3 4. 7 2. 8 1. 8	15, 4 12, 2 7, 1 3, 7 2, 2 1, 9	40, 8 26, 0 12, 8 6, 0 3, 0 1, 8	28. 5 16. 7 7. 8 3. 0 2. 1 1. 2
WEST NORTH CENTRAL MINNESOTA													·	
All farm operators	68, 4 23, 8 37, 3 61, 7 79, 8 87, 5	74. 4 82. 4 51. 7 73. 9 86. 0 91. 4 93. 9	52, 8 18, 5 26, 1 43, 0 60, 1 71, 6 81, 7	63, 3 26, 2 40, 7 61, 1 73, 5 81, 5 87, 1	15. 0 4. 8 11. 2 17. 8 19. 2 15. 0 10. 8	11, 2 6, 2 11, 0 12, 8 12, 5 9, 9 6, 8	0. 5 1. 5 0. 0 0. 6 0. 5 0. 3 0. 2	0, 0 2, 8 1, 4 0, 0 0, 0 0, 4 0 3	31, 1 75, 2 61, 8 37, 7 20, 2 12, 3 7, 2	24. 7 04. 8 46. 9 25. 2 18. 4 8. 8	12. 5 20. 2 25. 2 15. 6 8. 0 4. 8 8. 2	9, 4 20, 0 17, 8 10, 1 5, 4 8, 8 2, 4	18, 5 49, 0 86, 6 22, 1 12, 2 7, 4 4, 0	15. 8 43. 9 29. 0 15. 1 8. 0 5. 0
AWOI														
All farm operators	51. 8 0. 6 10. 4 42. 3 05. 4 78. 8 87. 6	57. 1 15. 8 20. 4 56. 5 74. 4 83. 2 88. 6	80. 6 0. 9 12. 3 28. 8 48. 4 05. 8 70. 0	46. 4 10. 3 20. 6 43. 1 61. 1 74. 2 82. 9	12. 2 2. 7 7. 1 13. 0 17. 0 13. 1 7. 6	10, 7 5, 0 8, 8 18, 5 13, 2 0, 0 5, 7	0.9 2.8 1.4 0.8 0.0 0.5	1. 9 8. 5 1. 5 1. 1 0. 0 0. 5 0. 8	47. 8 87. 6 79. 2 56. 9 33. 9 20. 7 12. 1	41. 7 81. 2 69. 1 42. 4 24. 8 16. 8 11. 0	21, 4 83, 2 85, 2 27, 0 15, 5 9, 3 5, 5	22. 0 83. 7 87. 2 23. 4 13. 0 8. 5 6. 1	25. 9 54. 4 44. 0 29. 9 18. 4 11. 3 6. 0	19. 7 47. 8 81. 9 19. 0 11. 8 7. 8 4. 9
MISSOURI		wa a	40.0			11.0			04.0	00.0				00.0
All farm operators	04. 6 10. 1 38. 1 58. 0 70. 5 70. 8 87. 0	70. 8 33. 7 50. 2 67. 5 78. 6 85. 3 90. 0	49. 9 13. 8 25. 4 30. 1 52. 1 05. 7 79. 3	58, 5 24, 9 37, 0 52, 7 05, 3 76, 9 84, 8	14. 6 5. 8 12. 6 18. 0 18. 4 14. 0 7. 7	11, 9 8, 8 13, 2 14, 8 13, 8 9, 4 5, 2	0. 6 0. 7 0. 8 0. 7 0. 6 0. 4 0. 2	0.8 1.5 1.1 1.0 0.8 0.5 0.4	34. 9 80. 1 61. 2 41. 8 28. 9 19. 8 12, 8	28. 8 64. 8 48. 7 31. 5 20. 6 14. 2 0. 5	7.4 12.4 12.4 0.2 0.3 4.4 3.5	8, 5 15, 5 13, 6 9, 0 6, 0 4, 9 8, 6	27, 5 67, 7 48, 7 32, 1 22, 6 15, 4 9, 3	20. 3 49. 4 35. 1 22. 0 14. 0 0. 3
NORTH DAKOTA	0.4.0	78. 3	30. 4	43, 8	83. 9	29. 5	0, 6	1, 1	35. 1	25. G	2, 8	2, 6	32, 2	23, 0
All farm operators. Under 25 years. 15 to 34 years. 15 to 44 years. 15 to 64 years. 15 to 64 years. 15 to 64 years. 15 to 64 years. 15 to 84 years.	64. 3 27. 5 40. 8 60. 1 76. 7 82. 9 87. 6	33. 0 55. 3 77. 6 84. 7 89. 0	14. 6 15. 5 23. 7 33. 9 40. 1 63. 9	10. 8 28. 5 42. 8 52. 2 62. 7 74. 0	12. 0 25. 4 30. 4 42. 8 30. 0 23. 7	14. 6 20. 8 34. 8 32. 5 26. 3 17. 8	0, 6 0, 9 0, 6 0, 4 0, 8 0, 3	3. 5 1. 6 0. 9 0. 8 0. 5 0. 8	70. 9 58. 8 39. 8 22. 9 16. 8 12. 1	62. 5 43. 1 21. 6 14. 5 10. 5 7. 9	3. 8 3. 8 8. 3 2. 3 1. 9	5. 7 3. 8 2. 4 1. 7 1. 7	67. 6 54. 5 86. 0 20. 6 14. 9 10. 1	56. 9 39. 8 19. 2 12. 8 8. 8
SOUTH DAKOTA All farm operators	55. O	64, 1	26, 9	36, 4	28. 1	27. 6	0. 5	1.0	44. 5	. 34, 9	7, 9	7. 9	36.6	27, 0
Under 25 years	17. 5 29. 5 50. 5 68. 3 78. 7 85. 4	27. 6 45. 2 06. 6 78. 3 86. 0 89. 6	9. 2 10. 9 20. 3 81. 2 46. 2 63. 2	14. 3 22. 1 34. 7 46. 0 57. 3 67. 6	8. 3 18. 6 30. 2 37. 1 32. 5 22. 2	18. 4 28. 1 81. 9 32. 3 28. 7 22. 0	1. 2 0. 8 0. 5 0. 4 0. 3 0. 8	2. 0 1. 3 0. 9 0. 8 0. 5 0. 4	81. 3 69. 7 49. 0 81. 2 21. 0 14. 2	69. 4 53. 4 82. 4 20. 8 13. 6 10. 0	10. 8 11. 2 9. 0 6. 2 4. 4 4. 0	11. 7 11. 4 8. 1 5. 1 3. 5 3. 4	71. 0 58. 5 40. 0 25. 0 10. 6 10. 2	57. 7 42. 1 24. 4 15. 1 10. 1
NEBRASKA All farm operators	52, 1	56, 0	33, 4	40, 6	18.7	15, 4	0,8	1.0	47. 2	43. 0	9.8	10. 5	87. 3	32.
Under 25 years	10. 5 23. 5 48. 5 67. 9 78. 4 86. 1	16. 0 33. 6 57. 5 72. 9 81. 7	6. 3 11. 8 25. 7 42. 5 58. 8	9. 5 20. 3 39. 3 54. 1 66. 5 77. 8	10. 7 4. 2 11. 7 22. 8 25. 4 19. 6 12. 2	15, 4 13, 2 18, 2 18, 8 15, 3 9, 2	1. 6 1. 1 0. 7 0. 6 0. 4 0. 3	2. 7 1. 2 1. 0 0. 9 0. 6 0. 6	87. 9 75. 4 50. 7 31. 5 21. 2 13. 7	81. 2 65. 3 41. 5 26. 2 17. 7 12. 5	12.9 14.9 11.1 7.0 5.2 4.2	15. 0 15. 3 11. 2 6. 8 4. 9 4. 3	75. 0 60. 5 39. 0 24. 4 15. 9 9. 5	66. 8 50. 6 30. 3 19. 4 12. 8

TABLE 9.—PER CENT DISTRIBUTION OF FARM OPERATORS IN EACH AGE GROUP, BY TENURE, BY DIVISIONS AND STATES: 1930 AND 1920—Continued

		·	иwo	ERS							TENA	NTS		
DIVISION OR STATE, AGE, AND COLOR	All ov	vners	Full o	wners	Part o	wners	MANA	GERS	All te	nants	Ca	sh	ou	her
	1980	1920	1930	1920	1980	1920	1930	1920	1980	1920	1980	1920	1930	1020
West North Central—Continued										**************************************		- Angelon Congress	TO THE BURNISH THAT LEE . I SE	
KANSAS				-0.0										
All farm operators der 25 years 44 years	57. 1 11. 2	58. 7 16. 3	84. 3 5. 1	89, 6 8, 4	22, 8 6. 0	19, 1 8, 0	0, 5 1, 1	0.9 1.9	42. 4 87. 7	40. 4 81. 7	7. 1 9. 0	7. 6 9. 1	35, 2 78, 7	32 72
to 44 years	26. 5 50. 2	32. 7 57. 0	10. 5 22, 3	15. 8 33. 2	16. 0 27. 9	16. 8 23. 8	0. 8 0. 6	1. 1 1. 0	72. 7 49. 2	66. 2 41. 9	10.3 8.8	11. 1 8. 8	62.4 40.4	55 33
to 64 yearsto 64 years	68. 8 78. 1	72. 9 81. 7	38, 1 55, 2	49. 8 64. 4	30. 7 22. 9	23. 1 17. 3	0. 4 0. 3	0.7 0.6	30. 8 21. 5	20. 4 17. 8	5, 8 4, 7	5. 9	24. 0 16. 8	20 13
years and over	86. 1	87. 7	73. 7	78. 0	12. 4	9. 7	0. 2	0.4	13. 7	11. 0	3.8	4. 2 3. 5	9. 9	8
SOUTH ATLANTIC DELAWARE						1								
All farm operators	64. 6 28. 4	59, 1 26, 4	60. 0 26. 5	56. 0 23. 4	4, 6 1, 9	3. 2 2. 9	1. 7 3. 1	1.4 1.8	33. 7 68. 5	39. 4 71. 8	5. 0 6. 2	6. 5 0. 0	28, 7 62, 3	33 61
to 34 years	41. 1 58. 1	40. 5 54. 9	36. 7 51. 4	36. 9 51. 5	4.4 6.7	3. 6	2.7	1.3	56. 2	58.3	7.3	7. 5	48.9	50
to 54 years	67.6	65. 6	63. 1	62.0	4, 5 4, 1	3, 4 3, 6	2. 5 1. 4	1.6 1.8	39. 4 31. 0	43. 6 32. 7	6.4 4.5	7. 3 5. 6	33. 1 20. 5	30
to 64 years	77. 9 81. 4	72. 4 79. 4	73. 8 78. 7	70. 0 77. 1	4. 1 2. 7	2. 4 2. 2	0. 9 0. 7	1.3 0 6	21, 3 17, 9	26. 4 20. 0	3. 7 3. 1	5. 6 4. 7	17. 5 14. 8	20 15
White farm operators, totalder 25 years	66. 2 29. 0	60. 9 27. 5	61. 0	58, 0	4, 8	2, 9	1. 6	1.4	32, 2	37. 7	4, 9	8.4	27. 3	31
:0 34 years	42.1	41, 8	27. 4 37. 9	24. 5 38. 4	1.7 4.2	2. Q 3. 4	3. 3 2. 6	2.0 1.3	67. 6 55. 3	70. 0 56. 0	6. 2 7. 3	9. 8 7. 4	61, 4 48, 0	49
o 44 years	59. 9 70. 1	57. 0 68. 1	53. 5 65. 7	53. 8 65. 0	6.4 4.4	3. 2 3. 1	2. 4 1. 4	1, 5 1, 5	37. 8 28. 4	41. 4 30. 3	6.0	7.3 5.2	31.8 24.1	34 25
o 64 years	79. 6 82. 7	74. 0 80. 4	76. 1 80. 5	71. 8 78. 1	3, 6 2, 2	2, 2 2, 2	0. 8 0. 6	1.4	19. 5 16. 6	24. 0 19. 0	3, 5	3. 0 4. 8	16.0 13.3	19 14
Colored farm operators, total	46.8	41.0	38, 6	35, 2	8. 2	5.8	2. 2	1. 5	81. Q	67. 5	6.6	7.7	44.4	46
der 25 years	18.8 24.4	13. 9 23. 8	12. 5 16. 7	11. 1 16. 5	6. 3 7. 7	2, 8 6, 8	5, 1		81. 3 70. 5	86. 1 76. 7	6.3 7.7	11.1	75.0 62.8	76
o 54 years	37. 4 44. 1	32. 9 43. 0	26. 8 38. 0	27. 1 35. 2	10. 6 6, 1	5. 7 7. 8	3. 9 1. 3	1. 9 3. 7	58. 7 54. G	65.2	11.2	7. 6	47. 5	5.7
o 64 yearsyears and over	59. 5 67. 2	54.9	50.3	50.3	9,2	4.6	1.2	3. /	39, 3	53. 3 45. 1	5. 7 6. 1	9. 0 5. 0	48.0 33.1	44 30
MARYLAND	01.2	68, 6	59. 7	66. 3	7.6	2. 3	0.8		31. 9	31, 4	1.7	3. 5	30, 3	27
All farm operatorsder 25 years	71. 6 27. 7	68. 5	65. 8 24. 3	64. 4	5, 8	4.1	2, 1	2.6	26, 3	28. 0	4, 2	5. 8	22.0	23
o 34 vears	40.9	32. 4 45. 8	41.9	28. 5 41. 6	3. 4 5, 0	3. 9 4. 2 4. 4	6, 1 3, 4	4.9	66. 2 49. 8	62.7 50.1	8.3 8.1	10.3 8.7	57 U 41, 6	52 41
0 44 years	64. 1 74. 5	63. 8 74. 1	57. 4 67. 7	59. 4 69. 4	6. 7 6. 8	4. 4 4. 6	2. 6 2. 0	3. 2 2. 3	83. 3 23. 5	33. 0 23. 6	5. 2 3. 0	6. 7 4. 9	28 Î 19 6	20 18
o 64 years	83. 3 89. 4	81. 5 87. 0	77. 8 85. 3	77. 7 84. 5	5. 4 4. 1	3. 8 2. 5	1. 4 0. 9	1.6	15. 4 9. 7	16. 9 12. 0	2. 5 1. 0	4.1	12.0 7.8	13
White farm operators, total	78, 7	70, 2	68. 6	66. 6	5, 0	3. 6	8. 1	2.6	24, 2	27, 2	4, 8	3. 4 5. 7	19. 9	21
der 25 years	29. 7 49. 0	33. 3 46. 9	20. 0 44. 1	29. 4 43. 1	3, 1 4, 9	3. 0 3. 8	6. 6 3. 4	5. 2 4. 2	63. 7 47. 6	01, 6 48, 9	8. 3 8. 3	10. 5 8. 8	55, 4 39, 3	51 40
0 44 years	66. 0 77. 3	65. 9 76. 4	59. 9 71. 6	61. 9 72. 3	6. 1 5. 7	4. 0 4. 1	2. 6 1. 9	3. 1 2. 4	31, 4 20, 7	31. 0 21. 2	5, 3	6. 5	26.0	24
ears and over	86. 1 91. 0	83, 2 88, 6	80. 6 87. 7	80. 1 86. 6	4. 5 3. 3	3. 2 2. 0	1. 8 1. 0	1. 6 1. 0	13. 6 8. 0	15, 2 10. 3	3.9 2.4 1.8	4. 7 3. 0 3. 5	16.9 11.2 6.2	11
Colored farm operators, totalder 25 years	56.7 14.8	57. 3 26. 2	45. 4	60. O	11, 2	7.4	2, 2	2.4	41. 2	40. 8	3. 9	6. 3	57. 2	34
o 34 years	30.4	36. 6	0. 3 24. 0	21. 0 20. 2	5. 6 5. 5	4.4 7.4	2. 8 3. 2	2.7 2.9	82, 4 66, 4	71. 0 60. 4	8.3 6.3	8. 7 8. 4	74. 1 60. 1	62 52
0 44 years	49. 0 56. 3	40, 5 50, 5	37. 7 42. 3	41. 9 51. 7	11, 2 14, 0	7. 6 7. 9	2. 4 2. 6	3. 9 2. 8	48. 7 41. 1	46. 6 38. 2	4. 3 3. 8	7. 0	44.3	38
o 64 years cears and over	70. 5 77. 1	70. 3 76. 9	58. 7 66. 7	62. 3 71. 4	11.8 10.4	8. 0 5. 5	1. 6 0. 7	1. 5	27. 8 22, 2	28. 2 22. 7	3.0	6. 0 5. 2	37. 3 24. 0	32 22
DISTRICT OF COLUMBIA				,		0.0	0. 1	0.4		22.1	2. 5	3.0	10.7	18
All farm operatorsder 25 years	56.7 50.0	50. 0 25. 0	51, 0 50, 0	45, 4 25, 0	5, 8	4. 6	20. 2	7. 1	23, 1 50, 0	49. 9 75. 0	22, 1 50, 0	38.8	1.0	4
o 34 years	55. 6 33. 3	35. 0 41. 9	55. 6 27. 8	25. 0 37. 2	5, 6	10. 0 4. 7	22, 2 50, 0	10.0	22, 2	55.0	22. 2	75. 0 40. 0	*******	15
o 54 years	70.0 41.7	46. 4 51. 1	60. 0 41. 7	44. 6 44. 7	10.0	1.8	13. 3	9. 3 7. 1	16, 7 16, 7	48. 8 46. 4	16.7 13.3	46. 5 42. 0	3.3	3
ears and over	76. 2	84. 6	66. 7	80.8	9, 5	6. 4 3. 8	16. 7 9. 5	4.3 7.7	41, 7 14, 3	44. 7 7. 7	41.7 14.3	40. 4 7. 7	*******	4
White farm operators, totaller 25 years	54, 8 50, 0	50, 6 25, 0	49. 5 50. 0	46. 0 25. 0	5, 4	4. 5	21. 5	7. 4	23.7	42, 0	22.6	38.6	1. 1	3
0 34 years 44 years	55. 6 35. 3	36. 8 43. 6	55. 6 20. 4	26. 3 38. 5		10.5	22, 2	5.3	50. 0 22. 2	75. 0 57. 9	50.0 22.2	75.0 42.1		ïõ
o 64 years	68.0	44.9	60.0	42. 0	5, 9 8, 0	5. 1 2. 0	47. 1 16. 0	10, 3 8, 2	17. 6 16. 0	46. 2 46. 9	17.6 12.0	46. 2 44. 0	4.0	
cears and over	35.0 75.0	53. 7 83. 3	35. 0 65. 0	40. 3 83. 3	10.0	7, 8	20. 0 10. 0	4. 0 8. 3	45. 0 15. 0	41. 5 8. 3	45. 0 15. 0	30.0 8.3	******	1
Colored farm operators, totalder 25 years	72.7	45. 0	63. 6	40. 0	9. 1	5.0	9, 1	5.0	18, 2	50, 0	18, 2	40.0		10
0 34 years						********		100.0					*******	
o 54 years	80.0	25. 0 57. 1	60.0	25. 0 57. 1	20.0		100. 0	*******	20, 0	75. 0 42. 9		50.0	*******	25
o 64 years	75.0 100.0	33. 3 100. 0	75.0 100.0	33. 3 50. 0		50.0			25. 0	66. 7	20. 0 25. 0	28. 6 66. 7	*******	14
VIRGINIA						00.0						******		
	71.2	73. 3 37. 3	81, 7 20, 4	65. 3 30. 6	9, 5 3, 2	8, 0 6, 7	0. 9 1. 1	1. 1 2. 1	27. 9	25, 6	4.3	5. %	23. 6	20
All farm operators	23.7					0.7	1. 1.1	ו דיני						1 20
16r 25 years 34 years	23. 7 46. 9	55.8	39.4	47. 2	7.5	8.6	1.3	1.6	75. 2 51. 8	60. 6 42. 6	5.6 7.0	8.0 7.6	69.7	52 35
All farm operators dor 25 years 0 34 years 0 44 years 0 54 years 0 54 years 10 64 years		55. 8 70. 5 78. 2 85. 0		47. 2 60. 0 69. 3 78. 2	7. 5 11. 2 12. 0 9. 9			1. 6 1. 4 1. 1	51. 8 82. 7 22. 8		5. 4 4. 0	8.0 7.6 6.1 4.6	69. 7 44. 7 27. 3 18. 8	35 22 16

TABLE 9.—PER CENT DISTRIBUTION OF FARM OPERATORS IN EACH AGE GROUP, BY TENURE, BY DIVISIONS AND STATES: 1930 AND 1920—Continued

			own	ers				OFF C			TENA	NTS		
DIVISION OR STATE, AGE, AND COLOR	All ov	vners	Full o	wners	Part o	wners	MANA	GERS	All to	nants	Ca	sh	Oth	ier
	1930	1920	1930	1920	1980	1920	1930	1920	1980	1920	1980	1920	1980	1920
South Atlantic—Continued VIRGINIA—Continued														
White farm operators, total	74. 0 25. 8 49. 0 60. 4 70. 5 85. 8 91. 0	76. 2 39. 6 58. 0 73. 6 81. 5 87. 6 90. 2	65. 6 22. 4 42. 2 59. 0 69. 2 77. 8 86. 5	69. 8 33. 0 50. 7 65. 2 74. 2 82. 4 80. 8	8. 4 3. 4 7. 7 10. 4 10. 3 8. 1 4. 5	6. 9 6. 7 8. 4 7. 3 5. 4	1.1 1.3 1.6 1.4 1.0 0.9 0.5	1. 4 2. 5 1. 9 1. 7 1. 3 0. 8 0. 7	24. 9 72. 8 48. 5 29. 2 10. 5 13. 2 8. 5	22, 4 57, 8 30, 2 24, 7 17, 1 11, 5 9, 1	4. 2 6. 1 7. 3 5. 4 3. 8 2. 7 1. 7	5. 0 8. 7 7. 7 6. 0 4. 3 2. 9 2. 9	20. 7 66. 8 41, 2 28. 7 15. 7 10. 5 6. 8	1% 49. 31. 18. 12. 8. 6.
Colored farm operators, total nder 25 years	62, 1 17, 3 35, 8 55, 5 67, 0 75, 7 82, 0	64. 9 30. 6 45. 5 61. 2 69. 5 77. 0 80. 9	48. 7 14. 5 29. 1 41. 6 50. 1 59. 4 71. 4	53. 5 23. 6 35. 3 48. 2 56. 6 65. 8 72. 8	13. 4 2. 8 6. 7 14. 0 16. 3 10. 6	11. 4 7. 0 10. 2 13. 1 12. 0 11. 2 8. 1	0, 2 0, 3 0, 2 0, 2 0, 2 0, 2 0, 2	0. 4 0. 8 0. 6 0. 5 0. 4 0. 3 0. 2	87. 7 82. 3 64. 0 44. 3 32. 8 24. 1 18. 0	34. 6 08. 7 53. 9 38. 3 30. 1 22. 7 18. 9	4, 5 4, 1 0, 1 5, 3 4, 7 3, 1 3, 3	5, 5 6, 1 7, 5 6, 3 5, 3 4, 3 3, 7	38, 2 78, 2 57, 0 89, 0 28, 1 21, 0 14, 7	29 62 46 32 24 18 15
WEST VIRGINIA All farm operators nder 25 years to 34 years to 44 years to 54 years to 64 years years and over	80. 7 41. 0 61. 9 75. 7 83. 0 88. 0 92. 1	82. 6 50. 9 68. 7 79. 5 85. 4 89. 9 92. 4	78. 4 37. 7 55. 2 67. 4 75. 2 80. 4 87. 1	75. 9 48. 9 60. 7 71. 0 78. 2 84. 1 88. 7	7. 8 3. 3 6. 7 8. 3 8. 4 7. 6 5. 0	6. 7 8. 1 8. 0 7. 9 7. 1 5. 8 3. 7	0.8 1.7 1.4 1.1 0.8 0.6 0.4	1. 2 2. 3 2. 0 1. 5 1. 2 0. 7 0. 5	18. 5 57. 3 30. 7 23. 2 15. 0 11. 3 7. 5	16. 1 40. 8 29. 2 19. 0 13. 5 9. 4 7. 1	8, 6 20, 6 16, 3 11, 3 7, 8 5, 2 3, 4	7. 9 16. 2 13. 3 9. 6 6. 9 4. 8 4. 1	9. 9 80. 7 20. 4 11. 9 7. 9 6. 1 4. 1	8 24 16 9 6 4
White farm operators, total	80. 7 40. 9 61. 9 75. 7 83. 6 88. 1 92. 2	82. 6 56. 9 08. 7 70. 5 85. 4 90. 0 92. 4	78. 4 37. 6 55. 2 67. 4 75. 3 80. 5 87. 2	75, 9 48, 9 60, 7 71, 6 78, 3 84, 1 88, 8	7. 3 3. 3 6. 7 8. 2 8. 3 7. 0 5. 0	6, 7 8, 0 8, 1 7, 9 7, 1 5, 8 3, 6	0.8 1.7 1.4 1.1 0.8 0.0 0.4	1. 2 2. 3 2. 0 1. 5 1. 1 0. 7 0. 5	18. 5 57. 4 30. 7 23. 2 15. 6 11. 3 7. 5	16. 1 40. 8 20. 2 19. 0 13. 4 9. 3 7. 1	8. 6 20. 7 16. 4 11. 3 7. 8 5. 2 3. 4	7. 9 16. 1 13. 3 9. 5 6. 9 4. 8 4. 1	9, 9 30, 7 20, 4 11, 9 7, 8 6, 1 4, 1	8 24 10 9 8 4 3
Colored farm operators, total	76. 1 70. 0 07. 4 73. 7 72. 4 80. 8 83. 2	80. 2 60. 0 69. 6 80. 7 74. 8 83. 5 90. 2	67. 0 70. 0 58. 7 58. 9 63. 4 72. 1 77. 9	72. 7 40. 0 67. 4 68. 8 70. 7 79. 1 78. 3	9. 1 8. 7 14. 7 8. 0 8. 7 5. 3	7. 5 20. 0 2. 2 11. 9 4. 1 4. 3 12. 0	1, 3 1, 1 3, 3 1, 0	2. 2 0. 9 3. 3 0. 9 1. 1	22. 6 30. 0 32. 6 25. 3 24. 4 18. 3 16. 8	18. 2 40. 0 28. 3 18. 3 22. 0 15. 7 8. 7	7. 6 10. 9 9. 5 8. 5 6. 7 7. 4	8. 7 30. 0 17. 4 8. 3 9. 8 7. 0 3. 3	15. 0 80. 0 21. 7 15. 8 17. 9 11. 5 9. 5	10 10 10 10 10 10 10 10 10 10 10 10 10 1
NORTH CAROLINA All farm operators Inder 25 years 5 to 34 years to 44 years 5 to 54 years 5 to 54 years 5 to 64 years 5 years and over	51. 0 13. 2 31. 0 49. 8 58. 5 67. 2 77. 8	56. 2 23. 4 41, 4 54. 7 61. 9 71. 8 77. 1	41. 7 10. 4 24. 0 38. 4 46. 7 57. 6 71. 6	49. 0 18. 4 34. 1 46. 2 53. 7 65. 4 72. 5	9, 3 2, 8 7, 4 11, 3 11, 0 9, 6	7. 3 5. 0 7. 3 8. 5 8. 2 6. 4 4. 6	0.2 0.1 0.3 0.8 0.2 0.2	0. 8 0. 4 0. 4 0. 4 0. 3 0. 2 0. 2	48. 8 80. 7 67. 8 50. 0 41, 2 32. 5 22, 1	43. 4 76. 2 58. 1 44. 0 37. 8 28. 0 22. 7	3. 3 3. 0 4. 4 3. 9 3. 0 2. 3 1. 0	6. 7 8. 2 8. 5 7. 1 6. 2 5. 3 4. 6	45. 4 83, 1 63, 4 46. 1 38. 2 30. 2 20. 2	36 68 40 37 31 22
White farm operators, total nder 25 years to 34 years to 34 years fo 54 years to 54 years to 64 years to 65 years to 65 years to 65 years to 65 years and over to 95 years and 0 yea	60. 8 17. 1 39. 9 50. 7 60. 0 70. 8	66, 8 31, 5 51, 2 65, 7 73, 9 81, 2 85, 8	50. 8 13. 7 31. 3 47. 4 57. 3 08. 0 80. 2	59. 8 25. 6 43. 1 57. 1 60. 2 75. 9 82. 3	9. 5 3. 5 8. 7 12. 3 11. 7 8. 8 5. 1	7. 0 5. 9 8. 0 8. 5 7. 7 5. 2 3. 5	0. 8 0. 2 0. 3 0. 4 0. 3 0. 3 0. 1	0, 4 0, 5 0, 5 0, 5 0, 4 0, 2 0, 2	39. 4 82. 7 59. 7 40. 0 30. 8 22. 9 14. 6	82. 8 68. 0 48. 3 33. 9 25. 7 18. 6 14. 0	3. 3 4. 3 4. 8 3. 0 2. 8 2. 0 1. 3	5. 5 9. 1 8. 1 5. 8 4. 3 3. 5 2. 7	36, 1 78, 4 54, 0 36, 1 27, 9 20, 9 13, 3	1 1
Colored farm operators, total nder 25 years	4, 6 11, 2 22, 2 31, 6 40, 6	29.3 8.1 10.0 20.4 34.0 44.6 51.6	17. 5 3. 2 7. 2 13. 5 10. 1 28. 6 43. 7	21, 5 4, 7 10, 5 18, 1 24, 5 34, 8 43, 5	8.6 1.4 4.1 8.7 12.4 12.0 10.0	7, 8 3, 3 5, 5 8, 3 9, 5 9, 7 8, 1	(t) (t) (t)	0, 1 0, 1 0, 2 0, 1 0, 1 0, 1	73, 8 95, 4 88, 7 77, 7 68, 4 50, 4 40, 3	70. 6 91. 8 83. 8 73. 5 05. 9 55. 3 48. 4	8. 4 2. 1 3. 3 3. 9 3. 4 3. 2 3. 6	9, 9 6, 5 9, 4 10, 3 10, 6 10, 5 10, 2	70, 4 93, 3 85, 4 73, 9 05, 0 56, 2 42, 7	5: 4:
SOUTH CAROLINA All farm operators Juder 25 years 5 to 34 years 5 to 44 years 5 to 54 years 5 to 54 years 5 to 64 years 5 to 64 years	7. 4 19. 3 31. 7 42. 1 40. 4	35, 2 12, 0 24, 1 35, 4 40, 4 51, 2 55, 3		81, 9 10, 0 20, 7 30, 8 35, 8 40, 8 51, 9	5, 7 1, 3 4, 0 6, 5 7, 6 6, 7 4, 7	4. 0 2. 0 3. 4 4. 6 4. 7 4. 3 3. 4	0. 4 0. 2 0. 5 0. 5 0. 5 0. 4 0. 3	0. 4 0. 3 0. 4 0. 4 0. 4 0. 3 0. 2	64, 8 92, 4 80, 2 67, 8 57, 4 50 2 40, 6	64. 4 87. 7 75. 5 04. 2 59. 2 48. 5 44. 5	12. 7 10. 8 9. 4 8. 6	21. 6 20. 1 23. 0 21. 7 22. 6 10. 8 18. 6	53, 2 78, 3 66, 9 55, 2 46, 6 40, 8 32, 0	3 2 2
White farm operators, total	48. 0 10. 3 26, 8 45. 3 57. 0 67. 3	53. 8 20. 1 38. 6 53. 7 63. 6 72. 0 76. 1	41, 8 8, 6 22, 1 37, 8 49, 6 60, 8 73, 1	50. 0 17. 5 34. 8 40. 0 59. 5 68. 8 74. 1	6. 1 1. 7 4. 8 7. 5 8. 0 6. 5 3. 9		0. 8 0. 3 0. 8 0. 0 0. 0 0. 7 0. 4	0. 7 0. 8 0. 8 0. 6 0. 5 0. 3	81. 8 80. 3 72. 3 53. 8 41. 5 32. 0 22. 7	45. 6 79. 3 60. 6 45. 6 35. 7 27. 5 23. 6	8.1 9.4 10.8 9.3 7.2 5.8 4.4	14. 5 20. 1 19. 5 14. 0 12. 1 9. 4 8. 7	01. 6 44. 5 34. 3 26. 2	5 4 3 2 1
Colored farm operators, total	20. 9 4. 6 10. 8 18. 0 26. 2 30. 4	20. 9 7. 0 12. 6 20. 6 24. 8 32. 6 30. 8	15. 6 3. 7 7. 6 12. 5 18. 9 23. 5 32. 4	16. 8 5. 3 9. 5 10. 0 10. 9 27. 2 32. 3	8, 2 5, 5 7, 2 6, 9	5. 0 5. 4	0. 1 0. 1 0. 1 0. 1	0. 2 0. 2 0. 2	79. 0 95. 4 89. 1 81. 9 73. 7 69. 5 61. 8	75.0 67.3	16, 0 14, 6 13, 3	27. 5	73. 0 65. 9 59. 1 56. 2	

¹ Less than one-tenth of 1 per cent

TABLE 9.—PER CENT DISTRIBUTION OF FARM OPERATORS IN EACH AGE GROUP, BY TENURE, BY DIVISIONS AND STATES: 1930 AND 1920—Continued

			own	ERS			201201	anne	Transport or the latest	and the second s	TENA	its	e Asset CP 1995 Quick 187 e Sension	, photographisms
DIVISION OR STATE, AGE, AND COLOR	All or	vners	Full o	wners	Part o	wners	MANA	GERE	All ter	nants	Ca	sh	Ott	ier
	1930	1920	1930	1920	1930	1920	1930	1920	1930	1920	1930	1920	1930	192
South Atlantic—Continued GEORGIA	700													
All farm operators der 25 years to 34 years to 44 years to 54 years to 54 years to 64 years years years and over	31. 4 6. 1 16. 7 29. 0 36. 9 45. 0 57. 8	32. 9 10. 5 23. 0 33. 9 37. 3 47. 4 53. 0	27. 8 5. 2 14. 8 25. 1 32. 2 40. 7 54. 7	30, 5 9, 2 20, 8 31, 1 34, 5 44, 8 50, 8	3.6 0.9 2.8 4.4 4.8 4.3 8.1	2.4 1.3 2.2 2.8 2.8 2.0 2.2	0. 5 0. 2 0. 6 0. 7 0. 6 0. 4 0. 3	0. 5 0. 4 0. 6 0. 6 0. 5 0. 4 0. 3	68. 1 93. 7 82. 8 69. 7 02. 4 54. 0 41. 9	66. 5 89. 1 76. 4 65. 4 62. 2 52. 2 40. 7	10. 8 8, 3 11. 1 11. 8 11. 1 11. 0 9. 5	20. 7 15. 5 21. 3 21. 1 23. 2 19. 8 18. 3	57. 3 85. 4 71. 7 57. 9 51. 3 43. 6 32. 5	4 6 6 6 6 6
White farm operators, total	40. 8 8. 3 21. 7 38. 4 49. 7 60. 3 72. 3	47. 7 10. 5 33. 5 47. 8 57. 9 67. 6 72. 2	36, 6 7, 1 18, 9 32, 0 44, 0 55, 5 60, 2	44. 8 14. 7 80. 7 44. 5 54. 6 65. 0 70. 2	4, 2 1, 2 2, 8 5, 5 5, 7 4, 8 3, 0	2. 9 1. 8 2. 8 3. 3 3. 4 2. 0 2. 0	0.8 0.8 0.8 1.0 0.0 0.7 0.3	0.8 0.0 0.9 0.8 0.6 0.5	88. 4 91. 4 77. 5 60. 6 49. 4 39. 0 27. 4	51. 5 83. 0 65. 6 51. 2 41. 3 31. 8 27. 3	10, 1 8, 8 11, 9 11, 6 9, 8 8, 6 6, 8	14. 2 14. 8 17. 7 15. 4 12. 0 10. 2 8. 7	48. \$ 82. 0 65. 0 49. 0 39. 6 30. 4 20. 8	
Colored farm operators, total	12. 9 1. 9 4. 9 9. 3 15. 1 19. 8 29. 4	12. 4 3. 1 6. 1 11. 2 15. 1 20. 0 24. 6	10. 5 1. 5 8. 7 7. 3 11. 9 16. 4 26. 1	10, 6 2, 4 4, 9 9, 3 12, 9 17, 5 22, 2	2.4 0.4 1,2 2.1 3.3 3.4 3.8	1.8 0.7 1.2 2.0 2.2 2.3	0.1 0.1 0.1 0.1 0.1 0.1	0.2 0.2 0.1 0.2 0.1 0.1	87. 0 98. 1 95. 0 90. 6 84. 8 80. 1 70. 5	87. 5 90. 7 93. 7 88. 0 84. 8 79. 8 75. 8	18. 2 7. 3 0. 3 12. 3 13. 3 14. 8 15. 2	29, 6 10, 4 27, 1 30, 5 34, 4 32, 7 32, 4	74, 8 00, 7 85, 8 78, 2 71, 5 65, 4	
FLORIDA All farm operators	29, 2 48, 1 60, 3 68, 5	71, 2 43, 2 60, 2 68, 7 72, 3 81, 2 82, 9	59. 3 25. 2 40. 8 52. 5 60. 5 70. 2 70. 0	66. 1 39. 0 54. 3 62. 8 66. 0 77. 2 79. 0	7. 0 4. 0 7. 3 7. 8 8. 0 0. 0	5. 1 4. 1 5. 9 5. 6 4. 0 3. 3	4.8 8.5 5.0 5.2 4.1 3.8 3.5	8, 3 3, 0 3, 4 8, 5 3, 7 2, 9 2, 8	99, 4 67, 3 46, 9 84, 5 27, 4 19, 0 13, 3	25. 5 53. 8 36. 5 27. 8 24. 0 15. 9 14. 3	18. 5 21. 4 18. 0 14. 0 12. 4 0. 2 6. 4	19. 4 20. 0 16. 3 13. 0 12. 4 8. 8 0. 0	18. 9 45. 0 24. 0 19. 6 15. 0 0. 8	
White farm operators, total	64.4	78. 3 50, 1 66. 8 76. 0 81. 3 86. 8 89. 2	84. 1 27. 4 44. 6 57. 4 66. 6 75. 3 83. 2	73, 8 45, 4 60, 9 70, 6 76, 8 83, 8 86, 5	6. 0 4. 2 7. 2 7. 0 6. 6 5. 4 3. 3	4. 5 4. 7 5. 4 5. 4 4. 5 3. 0 2. 7	5. 9 4. 8 5. 0 6. 2 5. 0 4. 7 4. 2	4, 1 3, 8 4, 0 4, 3 4, 8 3, 6 3, 6	24.8 64.1 42.2 29.5 21.8 14.0	17. 6 46. 1 29. 2 10. 7 13. 0 0. 6 7. 3	10. 9 10. 1 10. 1 12. 8 0. 6 4. 3	7, 4 18, 8 11, 4 8, 2 6, 4 4, 7 8, 0	14.6 45.0 20.2 16.6 12.3 8.1 5.1	
Colored farm operators, total der 25 years to 34 years to 34 years to 44 years to 54 years to 50 years years years years years and over	19. 4 30. 3 42. 4 51. 7	48. 8 24. 0 34. 8 43. 8 49. 9 61. 9 62. 7	39.7 16.2 22.7 30.9 38.4 50.5 60.6	41, 7 22, 0 29, 0 35, 9 41, 7 54, 5 57, 4	11, 1 8, 2 7, 6 11, 5 13, 2 12, 8 8, 5	7, 1 2, 6 5, 7 8, 2 7, 3 5, 3	0.8 0.5 0.0 1.0 0.8 0.6	0.8 0.8 0.7 1.1 0.7 0.4	48, 5 80, 1 68, 9 50, 7 47, 5 30, 0 30, 4	50. 4 74. 6 04. 4 55. 5 49. 0 87. 5	29, 1 30, 6 26, 9 24, 1 22, 7 19, 2 15, 8	28, 1 31, 4 35, 2 20, 5 27, 4 23, 0 25, 0	28. 3 49. 5 41. 0 32. 5 21. 8 16. 8 14. 6	1
EAST SOUTH CENTRAL KENTUCKY All farm operators to 34 years to 44 years to 54 years to 54 years years and over	18, 8 42, 1 61, 7 72, 2	66, 3 28, 2 51, 0 60, 4 74, 9 82, 1 87, 7	54. 9 14. 7 83. 8 40. 9 60. 0 70. 7 82. 0	58, 8 21, 9 42, 0 57, 7 66, 8 75, 9 83, 8	9. 1 3. 5 8. 8 11. 7 11. 2 9. 0 5. 0	7.6.3.4 6.8.8.0.1 6.0.1 6.0.1 7.0.1 8.0.1 8.0.1	0, 8 0, 1 0, 3 0, 3 0, 8 0, 2 0, 1	0.4 0.5 0.3 0.3 0.2 0.3	55, 7 81, 6 57, 6 38, 0 27, 5 20, 1 12, 9	88. 4 71. 3 48. 5 33. 3 24. 8 17. 7 12. 1	5.524.34.34.7 5.4.34.7 5.4.34.7	5.8558218 5.875482	82, 1 77, 3 52, 4 33, 0 24, 2 17, 7 11, 2	
White farm operators, total	84. 7 18. 6 42. 7 62. 5 73. 0 80. 5 87. 5	67. 5 28. 9 52. 2 67. 7 76. 5 83. 4 88. 5	55, 7 15, 0 34, 4 50, 9 62, 0 71, 7 82, 9	60. 1 22. 5 43. 7 59. 0 68. 7 77. 5 84. 9	9. 0 3. 6 8. 4 11. 0 11. 0 8. 7 4. 6	7. 4 6. 4 8. 5 8. 6 7. 9 5, 9 8. 7	0. 8 0. 1 0. 3 0. 3 0. 3 0. 3 0. 2 0. 1	0. 4 0. 5 0. 5 0. 3 0. 3 0. 2 0. 3	35. 0 81. 3 57. 0 37. 1 20. 7 19. 3 12. 4	32. 2 70. 0 47. 3 32. 0 23. 2 16. 4 11, 2	3. 7 4. 4 5. 3 4. 5 3. 4 2. 5 1. 7	5.4 8.7 7.6 5.9 4.2 3.0 2.8	31. 4 76. 9 51. 7 32. 7 23. 3 16. 8 10. 6	1
Colored farm opera(ors, total der 25 years. to 34 years. to 44 years. to 54 years. to 64 years. years and over.	9. 9 21, 5 30. 8 51. 0 60. 0	42. 1 12. 3 22. 1 37. 3 46. 3 57. 2 72. 3	33.9 7.6 15.9 23.4 34.9 44.8 61.8	33, 1 8, 6 15, 0 27, 6 35, 3 46, 4 64, 8	12. 4 2. 8 5. 7 13. 5 16. 1 15. 3 12. 4	9, 1 3, 7 7, 1 9, 7 11, 0 10, 8 7, 5	0.2 0.2 0.2 0.3 0.1	0, 8 0, 2 0, 4 0, 4 0, 2 0, 3	59. 5 90. 1 78. 2 03. 0 48. 7 39. 9 25. 9	57, 8 87, 5 77, 5 62, 4 53, 5 42, 5 27, 7	1. 8 0. 5 2. 0 1. 7 1. 9 1. 0 1. 2	3, 8 4, 5 4, 2 3, 0 3, 3 8, 4	52. 0 80. 0 70. 2 01. 3 46. 7 38. 8 24. 7	
All farm operators der 25 years to 34 years to 44 years to 54 years to 54 years years and over	71.5	58. 6 21. 0 40. 4 58. 5 66. 9 75. 8 82. 7	44. 9 9, 0 24, 4 40. 0 50. 3 62, 4 76. 3	51, 3 16, 5 32, 8 49, 5 58, 6 69, 4 78, 6	8. 9 2. 8 7. 3 11. 2 11. 5 9. 1 5. 7	7.8 4.5 7.6 9.0 8.4 6.4 4.1	0.8 0.3 0.2	0. 8 0. 5 0. 4 0. 4 0. 3 0. 2 0. 2	46. 0 88. 0 68. 1 48. 5 97. 9 28. 3 17. 9	41, 1 78, 5 59, 2 41, 2 82, 7 24, 0 17, 1	5.0 4.1 0.0 5.2 4.2 2.0	8. 6 9. 8 10. 7 9. 8 8. 4 6. 5	41. 0 84. 0 62. 1 42. 5 82. 7 24. 1 14. 9	
White farm operators, total uder 25 years to 34 years. to 44 years. to 44 years. to 64 years. to 64 years. years and over years and over to 64 years.	14, 2 35, 8 56, 2 67, 7	64. 4 24. 7 45. 2 64. 1 74. 3 82. 1 88. 4	49, 6 10, 9 27, 7 44, 2 55, 7 68, 0 80, 7	56. 7 19. 4 86. 9 54. 6 65. 6 75. 8 84. 5	9. 4 3. 3 8. 2 12. 0 11. 9 9. 1	7.7 5.2 8.4 9.5 8.7 6.3	0. 8 0. 2 0. 8 0. 3 0. 3 0. 3	0. 3 0. 6 0. 4 0. 4 0. 4 0. 2	40. 8 85. 6 63. 9 43. 5 32. 1 22. 7 13. 7	35, 2 74, 7 54, 4 85, 5 25, 4 17, 7 11, 5	4.4 4.2 5.8 5.4 4.4 3.4	6, 5 9, 1 9, 1 7, 2 5, 4 4, 1 3, 1	36. 5 81. 4 58. 1 38. 1	

AGE, YEARS ON FARM, AND DAYS OF OTHER OCCUPATION

TABLE 9.—PER CENT DISTRIBUTION OF FARM OPERATORS IN EACH AGE GROUP, BY TENURE, BY DIVISIONS AND STATES: 1930 AND 1920—Continued

			OWN	ers			45	anne			TENA	NTS		
DIVISION OR STATE, AGE, AND COLOR	All ov	ners	Full or	wners	Part o	wners	MANA	GERS	All ter	ants	Cas	slı	Oth	ıor
·	1930	1920	1930	1920	1930	1920	1930	1020	1930	1920	1930	1920	1930	1920
East South Central-Continued														
TENNESSEE—Continued								•						
Colored farm operators, total	22. 5 2. 8	25. 8 5. 1	16. 3 1. 9	20. 6 3. 7	6, 2 0, 9	5. 2 1. 4	0. 1	0. 1 0. 1	77. 4 07. 2	74, 1 94, 8	8, 2 3, 6	20. 5 12. 5	69, 2 93, 6	63 82
to 34 yearsto 44 years	7. 6 17. 3	11. 4 21. 0	5. 2 11. 5	8, 3 15, 8	2. 4 5. 8	3, 2 5, 2	0. 1 0. 2	0. 1 0. 2	92, 3 82, 6	88. 5 78. 8	8.8 9.7	20, 5 23, 4	85. 5 72. 0	68 55
i to 64 yearsi to 64 years	27. 1 36. 5	30. 3 41. 0	18. 0 26. 8	23, 4 34, 0	9, 1 9, 7	0, 8 7, 0	0, 1 0, 1	0. 2 0. 1	72, 8 63, 5	69. 6 58. 9	9. 9 9. 4 7. 5	23. 6 19. 3	62. D 54. 1	45 39
years and over	52, 7	50. 5	44. 6	44.8	8. 1	5. 7		0, 1	47. 3	40, 4	7.5	16.8	39, 8	32
ALABAMA								ا ، ا		E 7 0	19.0	23. 5	45. 6	34
All farm operatorsnder 25 years	35, 2 8, 6	41. 8 16. 0	29. 2 6. 8	97, 8 18. 3	5, 9 1, 8	4. 5 2. 7	0. 2 0. 1	0.8	04. 6 91. 3	57. 9 83. 7	15. 9 18. 6	21, 1	75. 4	62 45
to 34 yearsto 44 years	20, 5 36, 3	81. 5 43. 5	10. 3 28. 9	27, 2 38, 3	4. 2 7. 4	4. 3 5. 2	0. 2 0. 3	0.8	79. 3 03. 3	68. 1 56. 2	19, 2	23, 0 23, 4	00. 7 44. 2	82
i to 64 yearsi to 64 years	40, 2 50, 5	44, 3 56. 5	32, 7 43, 3	30. 1 52. 0	7. 5 7. 2	5, 1 4, 5	0, 2 0, 8	0. 8 0. 2	59, 6 49, 2	55. 4 43. 3	20.6 19.5	26. 5 22. 0 21. 3	30. 0 20. 8 23. 0	28 21 18
years and over	58.7	60. 2	54. 0	56, 0	4, 7 6, 6	3, 3 5, 0	0, 1	0.2	41. 2 54. 0	89. 6 43. 7	18, 2	11.8	43, 8	32
White farm operators, total	45, 6 11, 4	55, 9 21, 6	39. 0 9. 1 21. 0	50, 9 18, 4	2, 3	3. 2	0, 3 0, 2 0, 3	0. 3 0. 4	88. 5 72. 7	78, 1 58, 1	0.8 11.7	14. 7 14. 0	78. 7 60. 0	63
5 to 34 years	27, 1 46, 6	41. 5 57. 5	88.0	30, 5 51, 6	5. 1 8. 7	5, 1 5, 9 5, 7	0. 8 0. 8	0. 4 0. 4	52. 9 44. 7	42. 1 34. 8	11.5	12. 5 10. 5	41. 3 34. 7	20
5 to 64 years	55. O 66. D 76. O	84, 7 74, 3 79, 1	46. 7 59. 6 71. 7	59. 0 69. 0 70. 1	8, 4 7, 3 4, 3	4, 4 3, 0	0. 5 0. 2	0. 3 0. 2	82. 7 23. 8	25. 4 20. 7	8, 3 6, 7	8. 1 7. 1	24. 3 17. 1	17
5 years and over Colored farm operators, total	17. 0	18, 1	12, 2	14. 8	4.8	3.7	(1)	0.1	82, 9	81, 8	84, 4	43, 4	48, 6	38
Inder 25 years	3, 1 6, 7	4. 8 9. 6	2, 2 4, 6	3. 1 7. 0	0.9	$\frac{1.7}{2.7}$	(i)	0. 1 0. 2	93, 3	95, 0 90, 2	28, 1 33, 0	33, 8 41, 3	68. 8 60. 2	61 48
5 to 44 years	14. 0 20. 0	15. 0 20. 0	9. 4 13. 6	11.3 16.1	2, 2 4, 7 6, 4	3.8 4.5	838838	0.1 0.1	85. 0 80. 0	84.8 70.3	35.7 35.0	45. 5 45. 1	50. 2 45. 0	3
to 64 years 5 years and over	26. 2 31. 9	27. 0 31. 2	10. 2 20. 6	22, 5 27, 4	7. 0 5. 3	4. 5 3. 8	(1)	0, 1 0, 1	73. 8 68. 0	72.0 68.7	35.0 30.0	44, 9 43, 0	37. 9 32. 1	20
MISSISSIPPI	0.,,	3.1.2					\ ``		'		1			1
All farm operators	27. 8	33. 5	24. 9	80. B	2, 8	2.8	0,8	0.4	72.0	66. 1	8.7	15. 9 10. 3	63. 4 89. 8	50
Inder 25 years 5 to 34 years	5, 6 15, 8	12. 0 24. 5	4, 9 13, 8	0. 0 21. 7	0. 7 1. 0	2. 1 2. 8 3. 0	0.1	0. 3 0. 4	94, 4 84, 0	87.8 75.1	5. 1 7. 8 9. 7	15, 0 15, 7	70, 1 01, 8	00
5 to 44 years 5 to 54 years	28. 1 35. 8	32. 8 38. 2	24. 5 31. 9	20. 8 35. 2	3. 6 3. 8	1 3.0	0.4	0.4	71. 5 63. 8	61.4	10. 2 10. 0	17. 9 15, 4	53. 6 46. 8	43
5 to 64 years 5 years and over	42.9 54.0	49. 0 53. 6	39. 3 51. 2	40, 3 51, 3	3, 5 2, 8	2. 7 2. 4	0, 3	0.3 0.2	56. 8 45. 8	50.7 40.2	8,0	13, 2	37.8	31
White farm operators, total	49. 0 12. 0	61. 5	44. 9 10. 7	57, 5 22, 0	4, 1 1, 3	4.0 3.8	0.7 0.2	0. 7 0. 5	50. S 87. S	37, 8 72, 0	6.8 6.2	9. 1 12. 0	43. 5 81. 6	28
Juder 25 years	31.7 51.7	20. 0 48. 2 63. 4	28. 1 46. 0	48. 5 58. 8	3. 6 5. 7	4.7	0.7	0.8	67. 6 47. 4	51.0 35.7	7.8 7.8	11. d 9. 3	59.7 39.6	3'
5 to 44 years 5 to 54 years	61.0	70. 9 78. 2	50. 0 65. 0	66. 9 75. 2	5. 0 4. 1	4. 0 3. 1	0.8	0.8	38. 2 30. 2	28.3 21.2	0, 5 5, 7	8.0	31.7 24.5	20
5 years and over		81.0	75.5	78.7	2.8	2.3	0.3	0.3	21.4	18.7	4,4	5.4	17.0	13
Colored farm operators, totalUndor 25 years	12.5 1.8	14. 4 3. 5	10. 6 1. 5	12. 4 2. 4	1, 0 0, 3	1.9 1.1	(1)	0.1	87. 5 98. 2	86.5 96.3	10.0	19.4	77, 5 93, 8	8
5 to 34 years	5.0	7.4	4. 2 8. 6	10.2	0.8 2.0	1.5	(1) 0.1	0.1	95. 0 89. 4	92.4 87.8	7.8	17. 3 20. 1	87. 2 78. 3	1 8
5 to 64 years5 to 04 years	17.4	18.3 25.2	14. 4 20. 5	15. 0 22. 0	3. 0 3. 1	2. 4 2. 3	(1)	0.1	82. 5 76, 3	81. 5 74. 7	12. 9 13. 2 11. 8	23. 9 23. 0	60. 6 63. 1	5
35 years and over	31.8	30.7	28. 9	28. 2	2.9	2, 5	(1)	0.1	08. 2	69, 2	11.8	19, 7	57.0	4
West South Central					Ì]								
ARKANSAS	00.0	40.4	30.0	42, 2	6.8	6.3	0, 2	0.8	63, 0	51, 8	6.2	8, 8	56, 8	4
All farm operators	. 8.3	48.4 20.3 37.8	6, 4	15. 4 30. 4	1.9	4.9	0.1	0.8	91. 5 78. 2	79, 5	11 4.0	8, 1 9, 2	72.8	i 8
25 to 34 years		48, 8	28.0	41.7	8.7	7. 2	0.3	0.4	63. 1	50.8 46.0	1 7.0	9.3 9.7	55. 9 49. 1	. } {
45 to 54 years			47.6	60. 2 70. 6	7.4	5,3	0.2	0.2	44.8	84.3	6,1	7.7	88. 8 26. 6	
White farm operators, total			39, 1	53, 1	-	_			51. 9	38, 9		6, 8	46. 5	3 3
		27. 7	9.0	21. 1 30. 0	2. 0 7. 8	8.6	0.2	i 0.5	69.8	52.2	6.2	: 8.3	63.0	3 I 4
O dotr 26 years	47.4	61.4	36, 4	52.8	11,0	8.6	3 0.4 1 0.4	0,5	43.8	8 30.7	/ II K A	. 1 8.1	37.9	0 1
65 to 64 years	07. 1 77. 0	77,8	58, 3	71.7	8.8	1 5.9) 0.8	0.2 0.3	32.0	22.1 14.7	4.5	5, 2 3, 9	28. 17.	7
Colored form operators, total	14. 6	21. 2	11. 4	17.8	3,0	3.	<u>σ</u> (Ω	0. 1	85. 8		7. 7 2. 8	13. 8		
Under 25 years	2. 2 5. 4	6.0	1, 7	9.0	0.4	1.	7 (5)	0.1	. 94.6	3 87.7	7 5.6	3 11.4	80.	1
Ab to 54 veere	10, 7	10.0 25.7	9.1	1 21. (3 4.8	3 4.	[] []	0.2	L 80, 8	5 74. 1	1 10.5	2 1 15, 9	70.	4
55 to 64 years 65 years and over	28.4	34.4	1 22.2	30. t	4.5 3.	3.3	ğ (ί)	0.1	73.6	6 05.4 6 57.4		2 11.		

¹ Less than one-tenth of 1 per cent.

AGRICULTURE

TABLE 9.—PER CENT DISTRIBUTION OF FARM OPERATORS IN EACH AGE GROUP, BY TENURE, BY DIVISIONS AND STATES: 1930 AND 1920—Continued

			OWN	ers							TENA	NTS		
DIVISION OR STATE, AGE, AND COLOR	All ov	wners	Fullo	wners	Part o	wners	MANA	LGERS	All te	mants	Ca	sh	Ott	or
	1930	1920	1930	1920	1930	1920	1980	1920	1930	1920	1930	1920	1930	1920
West South Central—Continued LOUISIANA				***************************************										
All farm operators Under 25 years 25 to 34 years 36 to 44 years 46 to 54 years 55 to 64 years 65 years and over	33. 0 7. 0 18. 8 33. 5 41. 4 40. 0 58. 1	42. 2 17. 2 33. 4 42. 4 47. 1 56. 0 59. 8	29. 1 5, 9 16. 0 28. 5 36. 1 44. 6 55. 2	38. 8 14. 2 20. 2 37. 9 43. 0 52. 4 57. 2	3.9 1.0 2.8 4.9 5.3 4.4 2.9	3.9 3.0 4.2 4.5 4.1 3.6 2.6	0. 4 0. 1 0. 3 0. 6 0. 5 0. 5 0. 5	0, 6 0, 4 0, 7 0, 6 0, 7 0, 6 0, 4	86, 6 92, 9 80, 9 65, 9 58, 1 50, 4 41, 6	57, 2 82, 5 05, 0 57, 0 52, 2 43, 4 30, 8	8.0 5.2 7.0 8.8 8.8 7.2	10. 6 9. 3 10. 6 10. 9 11. 3 10. 0 10. 0	58, 6 87, 7 73, 4 57, 1 40, 2 41, 0 34, 4	48. 6 73. 2 55. 3 46. 1 41. 0 33. 4 29. 8
White farm operators, total. Under 25 years. 25 to 34 years. 35 to 44 years. 45 to 54 years. 55 to 64 years. 65 years and over.	48. 7 11. 4 29. 4 50. 1 60. 6 68. 7 77. 6	63, 1 29, 8 51, 6 63, 7 71, 7 78, 0 81, 8	48, 5 0, 8 25, 3 43, 4 53, 7 63, 5 74, 4	57. 8 25. 1 45. 5 57. 6 68. 6 73. 9 70. 0	5, 2 1, 7 4, 1 6, 8 6, 8 5, 2 3, 2	5. 2 4. 7 6. 1 6. 0 5. 2 4. 1 2. 9	0.7 0.3 0.5 0.9 0.9 0.9	1.0 0.7 1.1 1.0 1.1 1.0 0.6	50, 6 88, 3 70, 0 48, 9 38, 5 30, 4 21, 8	35, 9 60, 5 47, 3 35, 4 27, 1 21, 0 17, 6	7.1 6.3 8.1 7.8 6.7 6.5 5.0	8. 1 0. 9 9. 6 8. 0 7. 7 6. 2 6. 4	43, 6 82, 0 02, 0 41, 2 31, 8 23, 9 16, 7	97. 8 59. 6 37. 7 27. 4 19. 4 14. 8 11. 2
Colored farm operators, total	14, 4 2, 5 6, 4 13, 0 18, 7 24, 7 31, 9	17. 6 4. 0 10. 2 15. 0 21. 5 27. 7 33. 3	12. 0 2. 1 5. 2 10. 3 15. 3 21. 2 29. 3	15. 2 3. 5 8. 3 13. 2 18. 6 24. 8 31. 0	2.3 0.4 1.2 2.7 3.4 3.5 2.6	2.4 1.4 1.0 2.0 2.0 2.3	(1) (0.1 (0.1 (0.1 (1)	0, 1 0, 1 0, 1 0, 2 0, 2 0, 2 0, 1	85. 6 97. 5 93. 6 86. 9 81. 2 75. 3 68. 1	82. 2 95. 0 80. 7 84. 0 78. 4 72. 1 06. 7	9. 1 4. 1 6. 0 10. 2 11. 3 11. 1 10. 1	18, 8 8, 6 11, 9 14, 5 15, 0 14, 9 14, 4	76. 5 93. 4 80. 6 76. 7 69. 8 64. 2 58. 0	68, 7 80, 4 77, 8 69, 4 63, 3 57, 8 52, 3
All farm operators	87. 9 8. 0 20. 4 34. 3 45. 0 56. 3 66. 0	48. 5 22. 6 33. 0 47. 1 58. 4 64. 7 70. 1	26. 1 5. 5 12. 4 20. 8 29. 3 41. 8 55. 7	86. 2 15. 8 22. 4 33. 2 43. 8 52. 5 60. 7	11, 9 2, 5 8, 0 13, 6 15, 8 14, 6 10, 2	12, 8 6, 8 10, 6 13, 9 14, 6 12, 3 0, 4	0. 4 0. 4 0. 5 0. 5 0. 3 0. 3	0. 5 0. 6 0. 7 0. 5 0. 4 0. 4 0. 3	61, 7 91, 6 79, 0 05, 2 54, 0 43, 4 33, 8	51, 1 70, 7 60, 4 52, 5 41, 8 34, 0 29, 7	8.77 9.024 9.24 7.1	8. 6 8. 7 10. 3 9. 3 7. 4 7. 1 7. 0	68, 0 83, 9 69, 2 65, 3 46, 4 36, 1 26, 7	49. 4 68. 0 56. 0 43. 1 33. 9 27. 8 22, 7
White farm operators, total. Under 25 years. 25 to 34 years. 35 to 44 years. 45 to 54 years. 55 to 64 years. 55 to 64 years. 65 years and over.	88. 2 7. 1 19. 4 84. 4 45. 9 57. 4 66. 7	48. 2 20. 1 31. 8 47. 1 50. 3 65. 4 70. 5	25, 8 4, 5 11, 2 20, 1 29, 2 42, 3 56, 2	35. 5 13. 3 21. 1 32. 6 44. 0 52. 6 60. 7	12. 4 2. 5 8. 2 14. 2 16. 6 15. 1 10. 5	12.7 6.8 10.8 14.5 15.4 12.8 9.8	0. 4 0. 4 0. 6 0. 5 0. 4 0. 8 0. 2	0. 5 0. 7 0. 7 0. 5 0. 4 0. 4 0. 2	61. 4 92. 5 80. 1 65. 1 53. 8 42. 3 33. 1	51. 8 79. 2 07. 5 52. 4 40. 3 34. 3 29. 3	0. 2 8. 4 10. 0 10. 5 8. 0 7. 7 7. 4	8. 0 9. 2 10. 7 0. 6 7. 5 7. 2 7. 4	89. 9 84. 2 60. 5 54. 7 45. 1 34. 6 25. 7	42. 4 70. 0 56. 8 42. 8 32. 8 27. 0 21. 9
Colored farm operators, total	36. 3 14. 9 28. 3 34. 1 38. 8 47. 3 59. 5	50. 5 46. 2 45. 4 47. 0 50. 4 58. 7 67. 0	28, 4 12, 3 21, 8 26, 1 29, 4 37, 1 51, 8	42. 6 30. 7 36. 6 38. 9 42. 0 51. 8 60. 7	7, 8 2, 6 6, 5 8, 0 9, 3 10, 2 7, 7	7.9 6.5 8.8 8.1 8.4 6.9 6.2	0. 2 0. 3 0. 3 0. 2 (1)	0. 5 0. 7 0. 4 0. 3 0. 5 0. 4	63. 0 84. 8 71. 4 65. 7 61. 1 52. 7 40. 5	40. 0 53. 2 53. 8 52. 5 49. 3 40. 8 32. 7	4. 5 2. 8 4. 1 5. 0 4. 0 4. 7 4. 4	5. 9 4. 3 5. 0 6. 5 6. 4 5. 9 3. 9	59. 0 82. 0 07. 3 60. 6 56. 2 48. 0 36. 1	43, 1 48, 9 47, 9 46, 0 42, 9 34, 9 28, 8
All farm operators	38, 5 6, 9 19, 5 36, 5 48, 0 60, 0 72, 2	46. 1 14. 7 29. 9 46. 1 55. 6 68. 4 75. 5	30, 8 5, 5 14, 2 26, 8 37, 4 51, 1 66, 7	\$9. 8 10. 4 23. 3 38. 0 47. 8 62. 1 71. 1	7. 6 1. 4 5. 3 0. 7 10. 6 8. 9 5. 5	6.8 4.2 6.6 8.1 7.9 6.2 4.4	0. 6 0. 5 0. 8 0. 7 0. 6 0. 5 0. 4	0. 6 0. 7 0. 7 0. 6 0. 5 0. 4 0. 3	80. 0 92. 6 79. 6 62. 7 51. 4 30. 5	53. 3 84. 7 69. 4 53. 3 43. 0 31. 2 24. 2	8. 4 2. 6 3. 9 4. 1 3. 3 2. 7 2. 8	8.71 4.50 3.17 3.17 3.17 3.17 3.17	67, 5 90, 0 75, 7 58, 6 48, 1 30, 8 25, 1	49, 6 80, 6 64, 8 49, 4 40, 6 28, 6 21, 2
White farm operators, total	41. 5 7. 7 21. 7 39. 6 51. 3 62. 9 74. 9	49. 7 16. 4 32. 7 49. 9 60. 3 71. 9 79. 1	38, 4 6, 1 15, 8 29, 2 40, 3 53, 9 69, 4	42, 5 11, 8 25, 6 41, 3 52, 2 65, 6 74, 7	8. 1 1. 6 5. 9 10. 4 11. 0 9. 0 5. 4	7. 2 4. 6 7. 1 8. 6 8. 1 6. 3 4. 3	0.8 0.6 1.0 0.9 0.7 0.6 0.4	0. 7 0. 8 0. 0 0. 7 0. 6 0. 4 0. 4	57. 8 91. 7 77. 3 59. 5 47. 9 36. 5 24. 7	49. 6 82. 8 00. 5 49. 4 39. 1 27. 7 20. 6	8.7 3.0 4.4 4.5 3.0 2.0 2.5	9. 7 4. 4 4. 7 4. 0 3. 1 2. 5 2. 5	54. 0 88. 6 72. 0 55. 0 44. 3 33. 6 22. 3	45. 9 78. 4 61. 7 45. 4 36. 0 25. 1 18. 0
Colored farm operators, total	24. 2 4. 3 9. 8 20. 4 31. 5 44. 8 58. 4	29. 9 8. 6 10. 2 26. 7 37. 3 50. 3 60. 1	18. 7 3. 4 7. 1 14. 2 23. 1 36. 1 52. 4	24.6 5.8 11.9 21.0 30.4 44.4 55.4	5. 5 0. 8 2. 7 6. 2 8. 4 8. 7 5. 9	5.3 2.8 4.3 5.7 6.9 5.9 4.7	0, 1 0, 1 0, 1 0, 1 0, 1 0, 1 0, 1	0. 2 0. 2 0. 2 0. 2 0. 2 0. 2 0. 2	75. 7 95. 7 90. 1 79. 5 68. 4 55. 1 41. 5	69. 9 91. 2 83. 7 73. 1 62. 6 49. 5 39. 8	1, 6 0, 9 1, 4 2, 1 1, 9 1, 6 1, 6	3. 6 2. 8 3. 6 3. 7 3. 6 4. 0	74. 1 94. 7 88. 7 77. 4 60. 5 53. 5 40. 0	66. 3 88. 4 80. 1 69. 4 59. 0 45. 9 84. 8
MONTANA														
All farm operators. Under 25 years. 25 to 34 years. 35 to 44 years. 45 to 54 years. 55 to 64 years. 66 years and over.	74. 5 39. 6 56. 6 73. 5 80. 0 83. 0 87. 2	87. 2 66. 7 84. 1 87. 4 89. 1 92. 3 93. 3	42. 2 24. 9 30. 0 36. 0 43. 2 53. 2 66. 0	66. 6 51. 9 61. 3 64. 5 68. 1 77. 2 83. 2	32. 3 14. 7 26. 6 37. 5 36. 8 29. 8 21. 2	20, 5 14.8 22.8 22.9 20.9 15, 1 10, 2	1, 0 2, 3 1, 1 1, 0 0, 9 0, 9 0, 8	1. 5 4. 4 1. 8 1. 4 1. 3 1. 2 1. 0	24, 5 58, 1 42, 3 25, 5 19, 2 16, 1 12, 0	11. 3 28. 8 14. 2 11. 2 0. 6 6. 5	6. 5 8. 7 9. 0 7. 1 5. 8 5. 1 4. 0	8. 4 6. 1 3. 7 3. 5 3. 1 2. 4 2. 9	18. 0 49. 4 33. 4 18. 4 13. 4 10. 9 8. 1	7. 9 22. 7 10. 5 7. 7 0. 5 4. 2 2. 8
All farm operators	73. 8 36. 4 53. 9 60. 7 79. 2 85. 3 89. 8	82. 2 58. 5 73. 0 82. 3 87. 6 90. 7 92. 3	58.0 29.7 39.0 51.0 61.9 71.9 81.5	71. 7 49. 9 61. 0 70. 7 77. 0 82. 8 86. 5	15. 3 6. 7 14. 9 18. 7 17. 3 13. 4 8. 3	10. 5 8. 6 12. 0 11. 6 10. 5 7. 9 5. 8	1.4 2.1 2.2 1.4 1.1 1.2 0.8	1.8 4.0 2.6 1.8 1.1 1.0	25. 4 61. 6 43. 9 28. 0 10. 7 13. 5 9. 4	16. 0 37. 5 24. 4 15. 9 11. 3 8. 3 6. 4	7. 5 11. 7 11. 3 8. 8 6. 5 4. 9 4. 1	6. 0 10. 1 7. 9 6. 3 4. 8 3. 9 3. 2	17. 9 49. 0 32. 6 20. 2 13. 2 8. 6 5. 3	10. 0 27. 4 16. 4 0. 5 6. 5 4. 4 3. 1

TABLE 9.—PER CENT DISTRIBUTION OF FARM OPERATORS IN EACH AGE GROUP, BY TENURE, BY DIVISIONS AND STATES: 1930 AND 1920—Continued

			own	ers							TENA	NTS		
DIVISION OR STATE, AGE, AND COLOR	All or	vners	Full o	wners	Part o	wnors	MANA	GERS	All te	nants	Ca	sh	Oth	ier
	1930	1920	1930	1920	. 1930	1920	1930	1920	1930	1920	1930	1920	1930	1920
Mountain—Continued WYOMING												·		
All farm operators Under 25 years 25 to 34 years 35 to 44 years 45 to 64 years 45 to 64 years 65 to 64 years 65 to 64 years 65 to 64 years 65 years and over COLORADO	76, 2 47, 3 61, 2 75, 8 81, 1 85, 3 89, 0	85. 2 75. 5 82. 5 83. 8 80. 9 01. 0 02. 5	49. 5 38. 9 40. 2 45. 5 50. 0 58. 7 68, 2	67. 8 04. 6 05. 8 64. 5 68. 5 74. 4 78. 8	26. 8 8. 4 21. 0 80. 3 31. 2 26. 6 20. 8	17. 4 10. 9 16. 7 18. 8 18. 5 17. 2 13. 7	1.7 2.0 2.3 1.0 1.4 1.5 0.8	2.4 5.2 3.1 2.5 2.0 0.0 1.1	22. 1 49. 7 80. 5 22. 2 17. 5 13. 2 10. 1	12, 5 10, 3 14, 4 14, 1 11, 1 7, 0 6, 4	7. 1 11. 6 10. 0 7. 6 6. 2 4. 8 4. 0	5, 0 6, 5 4, 9 5, 9 4, 9 3, 6 3, 7	15. 0 38. 1 20. 5 14. 6 11. 3 8. 4 6. 2	7. 4 12. 8 9. 4 8. 2 6. 2 4. 0 2. 7
All farm operators. Under 25 years. 25 to 34 years. 35 to 44 years. 45 to 64 years. 55 to 64 years. 55 to 64 years. 65 years and over.	64. 1 .23. 0 40. 5 61. 1 70. 0 78. 7 86. 0	75. 6 48. 7 66. 3 74. 1 80. 6 86. 2 88. 9	44. 5 15. 2 25. 5 37. 8 47. 3 59. 7 72. 9	59. 8 35. 1 47. 9 56. 1 63. 9 73. 0 70. 4	19. 5 7. 8 15. 0 23. 3 23. 6 19. 0 13. 1	16. 8 13. 5 18. 4 17. 9 16. 7 13. 2 0. 6	1.3 2.5 1.0 1.5 1.2 0.9 0.7	1.4 3.0 2.0 1.4 1.2 1.0	34. 6 74. 5 57. 5 87. 4 28. 0 20. 4 13. 3	23.0 48.3 31.7 24.6 18.2 12.8 10.2	7.0 8.9 10.0 7.9 6.4 4.9 4.0	6. 5 9. 6 7. 8 7. 0 5. 8 4. 7 4. 2	27. 6 65. 7 47. 5 20. 6 21. 6 15. 5 9. 3	16. 5 38. 7 23. 9 17. 6 12. 3 8. 1 5. 9
NEW MEXICO All farm operators	78, 5 48, 1 60, 3 77, 8 81, 0 86, 8 90, 5	86. 4 71. 5 81. 9 85. 9 88. 4 90. 2 92. 2	62. 7 41. 2 53. 4 60. 7 62. 0 60. 8 77. 9	72, 2 60, 6 67, 2 68, 6 74, 0 77, 3 83, 7	15. 8 6. 0 12. 9 17. 2 19. 0 16. 5 12. 6	14. 2 10. 0 14. 7 17. 2 14. 4 12. 8 8. 5	1, 0 1, 8 1, 8 1, 1 1, 0 0, 6 0, 5	1, 4 3, 8 2, 1 1, 5 1, 1 0, 9 0, 6	20, 5 50, 0 31, 8 21, 1 17, 1 13, 2 0, 0	12. 2 24. 7 15. 9 12. 6 10. 5 9. 0 7. 2	5.0 7.0 6.9 5.5 4.8 8.4 2.6	5, 8 6, 9 4, 7 4, 4 3, 5 2, 5 2, 3	16. 5 43. 1 25. 0 15. 6 12. 3 9. 8 6. 4	8, 4 17, 9 11, 3 8, 3 7, 0 6, 5 5, 0
ARIZONA All farm operators	78. 8 58. 5 71. 3 75. 5 80. 5 84. 4 80. 4	79, 1 61, 4 71, 5 77, 5 81, 0 88, 3 91, 5	66. 8 52. 1 58. 3 61. 6 68. 0 73. 1 81. 0	70, 1 52, 5 61, 7 67, 7 71, 9 80, 1 85, 0	12. 0 6. 4 13. 0 13. 8 12. 5 11. 3 7. 4	9. 0 8. 8 9. 8 9. 0 8. 2 5. 6	3.7 6.7 5.3 4.1 3.7 2.6 1.7	2.8 5.4 4.1 3.1 2.2 1.0	17, 5 84, 8 23, 4 20, 4 15, 8 12, 9 9, 0	18, 1 83, 2 24, 4 19, 4 16, 8 10, 1 7, 2	8.4 11.7 11.0 10.0 7.6 7.1 4.5	8. 9 8. 3 11. 8 9. 5 9. 1 5. 4 4. 4	9. 1 23. 1 12. 5 10. 5 8. 2 5. 8 4. 4	9, 2 24, 9 12, 6 9, 9 7, 7 4, 7 2, 8
UTAH All farm operators Under 25 years 25 to 34 years 35 to 44 years 45 to 54 years 55 to 64 years 65 years and over	87, 0 54, 4 75, 1 86, 9 90, 9 94, 4 96, 7	88. 1 62. 6 80. 3 87. 9 93. 1 95. 7 97. 1	70, 0 41, 0 54, 0 65, 4 73, 5 81, 8 90, 1	74. 0 47. 8 62. 7 71. 3 81. 3 87. 3 92. 7	17. 0 12. 8 21. 1 21. 6 17. 8 12. 6 6. 0	13. 5 14. 8 17. 7 16. 7 11. 8 8. 8 4. 5	0, 8 2, 8 1, 4 0, 7 0, 5 0, 6	1, 1 4, 0 1, 5 1, 1 0, 8 0, 4 0, 3	12. 2 42. 7 23. 5 12. 4 8. 7 5. 0 2. 8	10, 8 82, 8 18, 1 11, 0 0, 1 3, 0 2, 6	4.8 10.8 8.4 5.1 4.2 2.3 1.3	5, 3 10, 8 8, 3 5, 7 3, 8 2, 4 1, 7	7.4 81.9 15.1 7.8 4.5 2.7 1.5	5. 5 22. 1 9. 8 5. 3 2. 4 1. 5 0. 8
NEVADA All farm operators Under 25 years 25 to 34 years 35 to 44 years 45 to 54 years 55 to 64 years	80. 8 51. 5 07. 9 75. 7 84. 1 88. 1	86. 5 60. 7 70. 0 84. 6 88. 7	71. 9 45. 5 57. 6 65. 2 73. 1 82. 1	79. 1 63. 0 60. 3 76. 7 82. 4 86. 2	8.9 0.1 10.2 10.5 11.0	6. 8 8. 7 7. 5 7. 9 6. 3 4. 2 2. 7	6.2 13.6 10.0 7.0 5.5 4.4	5.67 5.57 6.4.0 4.0	13, 1 34, 8 22, 1 17, 3 10, 4 7, 5	9, 4 24, 7 17, 4 0, 0 6, 6 5, 6	7. 6 7. 6 11. 7 10. 5 6. 9 5. 0	5.4 12.3 9.0 6.1 3.5 2.7	5. 5 27. 3 10. 5 6. 8 3. 5 2. 4 3. 1	3. 9 12. 3 7. 5 2. 8 3. 0 2. 9 1. 6
65 years and overPACIFIC	01.8	96.1	87.8	93.4	4.0	2.7	3.1	1.6	5, 1	2, 3	2.0	0.8	8.1	1. 6
WASHINGTON All farm operators	81. 4 43. 1 57. 9 74. 8 84. 4 90. 0 98. 7	79. 6 44. 2 60. 4 76. 0 85. 6 01. 4 92. 4	70. 2 36. 8 46. 2 60. 9 71. 7 80. 0 87. 3	67. 7 30. 5 44. 8 62. 4 73. 5 82. 4 80. 5	11. 2 6. 3 11. 7 13. 9 12. 7 10. 0 6. 4	11. 9 13. 7 15. 6 13. 6 12. 1 0. 0 5. 9	1.7 3.7 3.3 2.1 1.6 1.2 0.6	1.7 5.1 2.8 2.0 1.5 0.8 0.9	17. 0 53. 2 38. 9 23. 1 14. 0 8. 9 5. 6	18. 7 50. 7 36. 8 22. 0 12. 9 7. 7 6. 7	8. 0 22. 2 15. 9 10. 7 7. 2 4. 9 3. 1	9, 5 15, 1 15, 3 12, 3 7, 6 4, 8 4, 7	8. 9 81. 0 22. 9 12. 5 6. 8 4. 0 2. 6	9, 2 35, 6 21, 5 9, 8 5, 4 2, 9 2, 0
OREGON All farm operators	80, 0 43, 2 60, 0 76, 3 83, 1 80, 2 02, 0	79. 4 47. 3 63. 5 70. 8 85. 2 89. 1 01. 6	66. 5 35. 4 40. 1 58. 8 66. 8 76. 2 83. 4	66, 3 37, 1 48, 8 01, 0 71, 1 78, 0 84, 9	14. 3 7. 9 14. 6 17. 5 16. 3 13. 0 8. 6	13. 1 10. 3 14. 7 15. 8 14. 1 10. 5 6. 7	1, 4 3, 8 2, 5 1, 6 1, 4 1, 0 0, 8	1.8 3.7 2.7 2.0 1.6 1.1	17. 7 53. 0 36. 8 22. 1 15. 5 0. 8 7. 3	18. 8 48. 9 33. 8 21. 2 13. 2 0. 7 7. 6	9. 4 22. 6 18. 3 11. 9 8. 6 5. 5 4. 1	9, 9 10, 4 16, 2 11, 5 7, 5 5, 8 5, 2	8. 3 30. 4 18. 6 10. 3 6. 9 4. 2 3. 2	8, 9 20, 6 17, 6 9, 7 5, 7 3, 9 2, 4
CALIFORNIA All farm operators	76. 7 41. 0 54. 3 69. 0 78. 1 87. 1 91. 8	74, 0 48, 3 56, 9 67, 3 80, 3 87, 9 91, 4	66, 7 34, 6 44, 3 57, 2 67, 4 77, 7 85, 5	64. 6 30. 2 45. 9 50. 4 69. 6 79. 0 85. 4	9. 9 6. 4 10. 0 11. 8 10. 8 9. 4 6. 3	10. 0 9. 0 11. 0 10. 9 10. 6 8. 9 6. 0	5, 4 9, 4 8, 9 6, 6 5, 9 3, 3 2, 4	4. 2 8. 0 5. 7 5. 1 3. 6 2. 7 2. 3	18. 0 49. 6 36. 8 24. 3 16. 0 9. 6 5. 8	21. 3 43. 7 37. 4 27. 6 16. 2 0. 4 6. 3	10. 2 25. 1 21. 6 14. 2 0. 1 5. 1 3. 0	12. 5 20. 4 20. 4 17. 1 9. 7 5. 8 3. 8	7. 7 24. 5 15. 1 10. 1 6. 9 4. 5 2. 8	8, 8 23, 3 17, 0 10, 4 6, 4 3, 6 2, 4

AGRICULTURE

TABLE 10.-FARM OWNERS AND TENANTS, WITH RATIO OF OWNERS TO ALL OPERATORS, BY AGE, BY DIVISIONS AND STATES: 1890 TO 1930

	.000103 101					2,102 2020				s to Jane 1					of the last transport
		ทบเ	MBER OF C	WNERS			וטא	MBER OF T	PENANTS		73 1 00%) OF	A10111111	147 m()	
DIVISION OR STATE AND AGE	F	rm operat	ors	Occupan ho	ts of farm nes	F	ırm operat	ors	Occupan hor	ts of farm mes		ERATO			
	1930	1920	1910	1900	1890	1930	1920	1910	1900	1890	1930	1920	1910	1900	1890
UNITED STATES				**************************************							***************************************		- a complete	gyar eksekenelany a	THE ST STATES
Total Reporting age Under 25 years 25 to 34 years 35 to 44 years 45 to 54 years 55 years and over 56 years and over 65 years and over Not reporting age	3, 568, 394 3, 447, 119 47, 256 334, 780 766, 025 042, 629 1, 356, 420 793, 861 562, 559 121, 275	3, 925, 090 3, 873, 034 87, 400 561, 442 938, 174 1, 021, 445 1, 264, 573 780, 579 483, 994 52, 056	8, 948, 722 3, 934, 968 97, 690 620, 961 969, 859 1, 036, 493 1, 209, 965 741, 614 468, 351 13, 754	8, 638, 403 3, 631, 036 70, 419 541, 064 908, 250 916, 375 1, 188, 928 683, 475 505, 453 7, 367	3, 142, 746 (3) 71, 140 539, 470 750, 555 748, 609 1, 026, 972	2, 664, 365 2, 675, 447 321, 641 703, 080 671, 799 504, 900 373, 937 203, 129 110, 808 88, 918	2, 454, 804 2, 424, 493 200, 706 753, 595 630, 588 446, 980 302, 528 205, 066 90, 562 30, 311	2, 354, 676 2, 347, 662 316, 820 777, 215 585, 398 384, 490 283, 739 200, 070 83, 669 7, 014	2, 010, 605 2, 004, 711 108, 679 653, 418 501, 570 370, 772 271, 203 181, 204 80, 960 5, 894	1, 624, 433 (2) 147, 301 543, 150 425, 501 286, 183 222, 208	56. 7 56. 8 12. 7 31. 9 52. 7 64. 0 77. 9 74. 6 83. 2 56. 4	60. 9 60. 9 22. 8 42. 1 50. 1 68. 9 80. 2 78. 5 82. 9 61. 8	69, 1 62, 1 23, 3 43, 0 61, 7 72, 3 80, 6 78, 3 84, 5 62, 4	64. 4 04. 4 27. 8 45. 3 64. 4 70. 7 81. 4 70. 0 84. 9 55. 6	65. 9 32. 6 49. 8 61. 0 72. 3 82. 2
GEOGRAPHIO DIVISIONS NEW ENGLAND		:													Company of the Compan
Total Reporting age. Under 25 years. 25 to 34 years. 35 to 44 years. 45 to 54 years. 55 years and over. 55 to 64 years. 65 years and over. Not reporting age.	114, 104 108, 685 960 8, 683 21, 405 28, 147 49, 481 27, 068 22, 413 5, 410	140, 160 137, 409 1, 783 13, 554 27, 270 35, 935 58, 867 32, 055 26, 812 2, 751	168, 408 167, 490 1, 981 16, 546 33, 843 42, 564 72, 556 36, 970 35, 586 918	184, 603 104, 355 1, 558 15, 301 30, 997 38, 315 78, 184 38, 100 40, 015 248	165, 455 (2) 1, 843 15, 504 28, 204 37, 605 82, 140	7, 885 7, 498 373 1, 786 2, 197 1, 631 1, 611 984 527 387	11, 602 11, 377 578 2, 900 3, 267 2, 498 2, 074 1, 277 707 225	15, 015 14, 889 701 3, 715 4, 350 3, 094 3, 029 1, 900 1, 129	20, 462 20, 428 895 5, 003 5, 740 4, 422 4, 278 2, 509 1, 070 34	24, 906 (4) 1, 104 6, 270 6, 742 4, 784 6, 006	91. 3 01. 4 68. 2 70. 7 87. 8 02. 4 95. 7 94. 8 96. 0 80. 3	89. 5 89. 5 68. 8 77. 7 85. 8 00. 7 04. 1 95. 0 88. 5	89. 2 89. 3 67. 5 77. 7 85. 3 90. 7 94. 5 93. 2 95. 8 70. 6	88, 9 88, 9 63, 5 75, 0 84, 4 89, 7 94, 8 93, 6 96, 0 87, 9	86, 9 62, 5 71, 2 80, 8 89, 7 93, 2
MIDDLE ATLANTIC		now 104													
Total. Reporting age Under 25 years 25 to 34 years 35 to 44 years 45 to 54 years 55 years and over 55 to 64 years 65 years and over Not reporting age	299, 095 286, 351 2, 501 24, 127 61, 858 77, 687 120, 178 68, 745 51, 433 12, 744	327, 104 321, 102 4, 166 33, 731 68, 401 87, 411 127, 303 75, 224 52, 169 6, 002	\$55, 086 \$53, 349 3, 918 36, 060 70, 952 97, 230 139, 183 78, 588 60, 595 1, 687	358, 747 858, 222 3, 024 33, 377 73, 061 90, 234 157, 626 82, 626 75, 000 525	353, 267 (2) 3, 766 32, 113 69, 734 90, 850 156, 804	53, 455 40, 902 2, 600 12, 601 15, 605 10, 872 8, 044 5, 506 2, 538 2, 553	88, 190 86, 568 5, 813 26, 000 25, 056 17, 214 12, 395 8, 690 3, 696 1, 622	104, 271 103, 787 6, 603 29, 734 30, 557 21, 272 15, 621 10, 869 4, 752 484	125, 649 125, 407 6, 027 35, 529 37, 912 25, 838 20, 161 13, 487 6, 674 182	116, 779 (2) 5, 874 30, 578 33, 582 28, 669 18, 076	83, 6 83, 8 45, 7 63, 6 78, 3 92, 0 91, 6 94, 7 80, 0	76. 9 77. 0 30. 0 54. 3 71. 1 81. 8 00. 0 88. 3 92. 6 75. 9	75. 8 75. 8 35. 4 59. 9 80. 6 80. 1 86. 0 92. 1 69. 4	74. 1 74. 1 33. 4 48. 4 66. 1 77. 7 86. 0 91. 8 74. 3	75, 8 30, 1 51, 2 67, 5 76, 0 89, 7
EAST NORTH CENTRAL		F40 F00													
Total Reporting age Under 25 years 25 to 34 years 35 to 44 years 45 to 54 years 55 years and over 55 to 64 years 65 years and over Not reporting age West North Central	698, 892 670, 025 5, 006 53, 425 145, 227 183, 398 283, 480 104, 428 119, 052 23, 267	768, 786 756, 008 11, 344 96, 244 175, 264 206, 610 266, 630 168, 037 98, 593 10, 688	809, 044 805, 801 11, 552 101, 113 106, 094 227, 581 268, 621 163, 589 105, 032 3, 183	881, 220 830, 198 10, 609 108, 290 205, 821 207, 075 297, 503 160, 075 127, 828 1, 022	767, 978 (2) 11, 757 116, 662 175, 516 180, 233 277, 205	268, 977 254, 201 13, 630 71, 920 82, 476 51, 100 35, 138 25, 205 9, 933 0, 686	804, 407 300, 185 25, 211 100, 725 85, 800 49, 442 30, 007 22, 172 7, 835 4, 222	303, 597 302, 682 30, 282 110, 719 110, 719 48, 474 20, 818 22, 276 7, 542 015	296, 457 206, 116 20, 462 105, 047 87, 472 -50, 860 32, 275 22, 466 9, 809 341	272, 288 (4) 10, 910 107, 898 73, 419 40, 597 30, 464	71, 8 71, 0 26, 5 42, 0 63, 1 77, 0 88, 5 86, 2 92, 0 60, 2	70. 7 70. 7 30. 0 45. 0 60. 2 70. 0 87. 7 92. 2 70. 1	72. 0 72. 0 47. 1 69. 5 81. 8 80. 0 93. 0 74. 0	78. 7 73. 7 34. 8 70. 2 80. 2 88. 3 92. 0 75. 0	78, 8 37, 1 52, 0 70, 5 82, 1 90, 1
Total	061, 116 042, 886 0, 711 02, 014 140, 155 179, 973 246, 033 148, 355 00, 678 18, 220	711; 156 702, 540 12, 808 108, 777 182, 862 190, 966 207, 043 137, 539 69, 504 8, 610	758, 946 757, 156 19, 641 132, 559 198, 592 202, 400 203, 896 130, 130 73, 765 1, 790	729, 117 728, 075 14, 484 113, 850 207, 124 180, 225 212, 383 132, 575 70, 808 1, 042	687, 160 (2) 14, 039 142, 025 176, 903 108, 566 183, 836	444, 189 431, 910 35, 247 143, 006 132, 003 72, 943 47, 991 34, 791 13, 200 12, 259	375, 019 370, 550 38, 550 151, 358 08, 402 51, 873 30, 307 22, 744 7, 563 4, 463	349, 618 341, 844 47, 360 134, 428 83, 180 48, 240 28, 621 21, 604 7, 017 774	300, 687 300, 285 28, 840 113, 464 81, 330 48, 244 30, 348 21, 639 8, 700 402	251, 899 (2), 702 100, 506 63, 540 38, 371 26, 620	59, 4 50, 4 15, 8 20, 0 52, 7 70, 8 80, 7 87, 8 58, 8	24.4	08. 4 08. 4 28. 8 49. 2 69. 9 80. 3 87. 4 85. 4 91. 1 67. 4	70. 8 70. 8 35. 0 50. 1 71. 80 87. 5 86. 0 90. 2 72. 2	73. 2 39. 7 58. 7 73. 6 81. 5 87. 4
Total Reporting age Undor 25 years 25 to 34 years 35 to 44 years 45 to 54 years 55 years and over 55 to 64 years 65 years and over Not reporting age	539, 930 522, 800 8, 718 52, 576 112, 233 143, 462 205, 820 118, 640 87, 171 17, 121	607, 089 599, 815 15, 559 83, 848 144, 775 154, 579 201, 054 118, 052 83, 002 7, 274	593, 154 592, 063 16, 530 97, 525 143, 049 149, 835 185, 124 114, 613 70, 511 1, 091	526, 314 525, 065 13, 570 82, 371 129, 557 136, 063 162, 805 92, 235 70, 060 1, 249	418, 461 (2) 12, 345 76, 861 107, 877 93, 018 128, 360	500, 574 490, 517 63, 767 117, 987 120, 523 104, 204 83, 946 58, 404 25, 542 10, 657	542, 088 534, 420 66, 808 141, 581 134, 925 109, 205 81, 001 53, 410 28, 401 7, 668	510, 429 509, 030 68, 661 153, 853 122, 982 86, 050 76, 584 52, 690 23, 804 1, 390	427, 820 420, 175 43, 475 130, 423 93, 788 87, 095 71, 394 40, 159 25, 145	354, 185 (2) 31, 236 104, 307 95, 062 64, 229 59, 301	51. 0 51. 2 12. 0 30. 5 47. 7 57. 4 70. 6 66. 5 76. 9	52. 4 52. 4 18. 7 36. 8 51. 3 58. 1 70. 6 68. 4 74. 1	53. 4 19. 3 38. 5 53. 3 62. 8 70. 4 68. 1 74. 8	55. 2 55. 2 23. 8 38. 7 58. 0 61. 1 69. 5 66. 6	54, 9 28, 3 42, 4 53, 2 59, 2 68, 4
EAST SOUTH CENTRAL		,	,			10,007	7,000	1,000	1, 145	(1)	46.2	47.8	41.0	52. 2	****
Total	465, 348 462, 788 10, 010 51, 904 98, 575 121, 004 171, 145 98, 305 72, 840 12, 560 on all farm	525, 808 520, 373 17, 386 82, 247 125, 058 131, 008 164, 614 95, 633 68, 981 5, 435	510, 452 509, 621 17, 376 93, 057 125, 087 124, 424 149, 677 91, 673 58, 004 831	458, 842 457, 545 15, 014 81, 238 111, 321 116, 473 133, 409 77, 415 56, 084 1, 297	362, 554 (2) 12, 544 71, 530 92, 474 81, 710 104, 287	593, 978 575, 585 95, 103 140, 960 127, 776 113, 956 88, 660 60, 054 27, 696 18, 443	522, 286 516, 920 75, 180 141, 003 124, 720 102, 470 73, 487 47, 326 26, 161 5, 366	528, 788 527, 016 83, 841 105, 120 125, 348 85, 147 07, 560 45, 535 22, 025 1, 722	493, 110 431, 107 55, 182 133, 781 96, 388 83, 420 62, 426 40, 185 22, 241 1, 913	397, 509 (2) 37, 703 104, 407 83, 337 61, 108 50, 707	45. 8 43. 0 0. 5 25. 7 43. 4 51. 4 65. 7 61. 6 72. 4 40. 2	50. 0 50. 0 18. 7 36. 7 40. 9 55. 9 69. 0 66. 7 72. 4 40. 9	49. 0 49. 0 17. 1 35. 0 49. 8 59. 2 68. 7 60. 6 72. 3 31. 8	51. 4 51. 5 21. 4 37. 8 53. 6 58. 3 65. 8 71. 6 40. 4	51.8 24.9 40.6 52.6 57.2 67.2

¹ These percentages are based on all farm operators reporting in each age group (including managers), for 1930, 1920, and 1910; while in 1900 and in 1890 they are based on the number of occupants of farm homes reporting in each age group. For further information, see text discussion.

Not shown in the census of 1890, as the number not reporting age was distributed among the several age groups.

Table 10.—FARM OWNERS AND TENANTS, WITH RATIO OF OWNERS TO ALL OPERATORS, BY AGE, BY DIVISIONS AND STATES: 1890 TO 1930—Continued

				., 101 1020		1; for 1910 (, and told	milet your	, to suite 1	il				
		NUM	BER OF O	1			NUM	ABER OF T	ENANTS			or (
DIVISION OR STATE AND AGE	Fa	rm operate	ors	Occupani hor	is of farm nes	Fa	rm operate	ors	Occupan hor	ts of farm mes	OPI	(RATOI		er cun	(T)
	1930	1920	1010	1900	1890	1930	1920	1910	1900	1890	1930	1920	1910	1900	1890
GEOGRAPHIC DIVI- SIONS—Continued West South Central Total	410, 397	464, 828	440, 905	374, 347	250, 950	687, 231	526, 747	497, 585	361, 770	234, 926	37. 2	46. 6	46, 7	50. 9	51, 6
Total Reporting ago Under 25 years 25 to 34 years 35 to 44 years 45 to 54 years 55 years and over 55 to 64 years and over Not reporting ago MOUNTAIN		450, 213 15, 609 75, 484 116, 140 119, 022 132, 958 82, 465 50, 493 5, 115	440, 018 15, 612 85, 523 114, 683 110, 763 113, 437 76, 046 37, 391 887	372, 064 13, 948 74, 844 96, 160 90, 750 88, 250 56, 158 32, 098 1, 383	(2) 10, 021 55, 382 70, 027 58, 218 56, 402	005, 717 103, 810 179, 427 160, 819 128, 380 03, 281 66, 483 26, 708 21, 514	521, 578 72, 465 72, 465 154, 406 132, 887 99, 063 62, 757 43, 270 19, 478 5, 169	496, 240 74, 845 162, 534 120, 932 81, 639 56, 290 40, 650 15, 640 1, 345	860, 026 43, 444 117, 412 85, 083 71, 009 43, 078 29, 857 13, 221 1, 744	26, 684 78, 260 61, 119 42, 659 26, 105	37. 2 7. 4 20. 0 35. 7 45. 5 60. 8 56. 6 68. 2 37. 3	46, 6 17, 6 32, 6 46, 4 54, 3 07, 7 65, 3 71, 0 40, 1	40.8 17.2 34.3 48.4 57.3 06.0 04.0 70.3 36.6	50. 9 24. 3 38. 9 53. 1 58. 4 67. 2 65. 3 70. 8 44. 2	27. 3 41. 4 53. 7 57. 7 68. 3
Total		202, 515 190, 188 5, 775 44, 310 55, 223 47, 222 46, 658 32, 455 14, 203 3, 327	160, 844 158, 118 8, 130 30, 540 42, 263 88, 286 32, 881 22, 004 10, 787 2, 726	87, 466 87, 172 2, 530 17, 223 25, 548 20, 611 21, 200 13, 684 7, 576 294	53, 142 (2) 1, 807 12, 818 14, 490 12, 450 11, 478	58, 826 56, 384 4, 036 15, 407 10, 425 11, 430 8, 006 5, 773 2, 323 2, 442	87, 478 36, 859 3, 200 12, 163 10, 598 0, 627 4, 181 3, 110 1, 065	19, 690 19, 586 1, 993 6, 475 5, 329 3, 650 2, 139 1, 602 637 104	14, 538 14, 280 008 4, 312 4, 284 2, 727 1, 068 1, 403 605 40	9, 228 (2) 728 3, 286 2, 436 1, 024 1, 140	74, 1 74, 1 38, 7 56, 8 72, 1 70, 2 86, 2 84, 4 80, 2 75, 7	83. 0 61. 1 76. 7 82. 5 80. 0 90. 9 90. 3 92. 2 81. 3	87. 7 87. 0 78. 4 83. 2 87. 3 90. 1 93. 0 92. 3 94. 5 93. 1	85. 9 85. 0 71. 7 80. 0 85. 0 88. 3 91. 5 90. 7 93. 1 85. 7	86. 9 72. 3 70. 0 85. 6 88. 5 00. 9
Total Reporting age. Under 26 years 25 to 34 years 35 to 44 years 45 to 54 years 55 years and over 55 to 64 years 65 years and over Wot reporting age New England	205, 615 195, 482 1, 626 15, 387 42, 629 54, 603 81, 237 47, 106 34, 131 10, 133	180, 144 177, 290 2, 880 23, 247 43, 181 48, 626 50, 356 89, 119 20, 237 2, 854	151, 938 151, 292 2, 941 22, 020 38, 396 43, 335 44, 591 10, 680 641	107, 747 107, 440 1, 673 14, 561 27, 755 26, 120 37, 322 20, 938 10, 384 307	84, 875 (2) 2, 028 15, 066 20, 331 10, 800 26, 451	48, 270 43, 693 1, 986 10, 137 13, 915 10, 375 7, 280 5, 929 2, 251 2, 577	46, 987 46, 030 2, 895 14, 249 14, 873 8, 694 5, 419 3, 943 1, 476 967	\$2, 785 \$2, 588 2, 534 10, 637 0, 325 6, 016 4, 077 2, 044 1, 133 146	30, 862 30, 778 1, 356 8, 357 9, 573 6, 157 5, 335 8, 490 1, 836	22, 845 (2) 1, 360 7, 470 6, 204 4, 142 3, 600	78. 6 78. 0 42. 1 50. 7 72. 1 80. 9 90. 0 88. 4 92. 4 73. 3	76. 9 77. 0 46. 8 59. 4 71. 7 82. 8 90. 1 89. 2 91. 7 71. 2	80. 0 80. 1 50. 4 64. 7 78. 0 85. 0 90. 2 88. 9 92. 5 69. 0	77. 7 77. 7 55. 2 63. 5 74. 4 80. 9 87. 5 85. 7 89. 9 78. 5	78, 7 50, 9 67, 7 76, 4 82, 8 88, 0
Maine, total	\$6, 748 31, 827 379 3, 170 6, 501 8, 503 16, 085 8, 604 7, 481 1, 921	45, 487 44, 739 609 4, 829 8, 915 11, 277 19, 019 10, 353 8, 606 698	56, 454 56, 252 830 6, 423 11, 506 14, 006 23, 427 12, 095 11, 332 202	53, 496 53, 422 661 5, 727 10, 678 12, 620 23, 730 12, 042 11, 604 74	57, 891 (2) 812 0, 616 11, 038 13, 473 25, 452	1,755 1,607 07 465 452 822 331 207 124 88	2, 004 1, 976 121 572 515 388 380 210 170 28	2, 568 2, 541 150 665 686 486 554 320 228 22	8, 197 8, 181 152 746 808 713 712 408 304	4, 731 (1) 238 1, 161 1, 196 882 1, 254	94. 2 94. 3 77. 5 85. 2 92. 0 95. 2 97. 3 96. 8 98. 0 92. 8	94. 2 94. 2 80. 0 87. 3 92. 7 95. 1 97. 0 96. 7 97. 3 93. 9	94. 1 94. 1 80. 0 88. 1 92. 7 95. 2 96. 0 97. 2 84. 9	94. 5 94. 5 81. 3 88. 5 93. 0 94. 7 97. 1 96. 7 97. 5	92, 4 -77.3 85.1 90.2 93.0 95.8
Reporting ago Under 25 years 25 to 34 years 35 to 44 years 45 to 54 years 45 to 54 years 55 years and over 55 to 64 years 65 years and over Not reporting ago	12, 700 12, 920 124 912 2, 238 3, 228 6, 418 3, 353 3, 065 835	18, 604 18, 147 101 1, 520 3, 311 4, 510 8, 600 4, 498 4, 111 457	24, 498 24, 389 274 2, 029 4, 464 6, 082 11, 540 5, 699 5, 841	26, 370 25, 329 222 2, 100 4, 458 5, 849 12, 700 5, 894 6, 806 41	25, 969 (2) 267 2, 165 4, 103 5, 798 13, 646	766 701 40 152 212 173 184 108 70 35	1, 378 1, 331 04 318 373 310 257 156 101 42	1, 879 1, 808 70 442 542 371 437 203 174	2, 595 2, 500 122 621 691 538 618 359 259	3, 182 (2) 131 750 828 050 814	92. 3 92. 2 70. 0 81. 6 88. 1 92. 7 95. 9 96. 9 92. 8	90. 6 90. 7 65. 6 78. 1 80. 9 95. 8 95. 0 90. 0 88. 4		90. 7 90. 7 64. 5 77. 2 86. 6 91. 6 95. 4 94. 3 90. 3 89. 1	89. 1 -60. 2 74. 3 83. 2 89. 8 94. 4
Vermont, total	22, 009 21, 358 212 2, 102 4, 398 5, 494 0, 152 5, 100 4, 043 651	25, 121 24, 674 427 2, 880 5, 220 0, 503 9, 035 5, 321 4, 314 447	28, 085 28, 005 365 3, 129 5, 977 7, 027 11, 507 6, 150 5, 357 60	30	20, 885 (4) 330 2, 669 5, 064 6, 560 12, 104	2, 409 2, 308 133 601 670 489 400 274 135 101	8, 886 3, 331 225 964 996 678 408 310 152 55	4,008 4,001 243 1,167 1,210 741 634 428 206 7	5, 386 5, 330 285 1, 538 1, 476 1, 104 927 596 331 6	1 ''	88, 4 88, 6 58, 6 75, 3 84, 3 90, 3 91, 7 93, 7 96, 1 83, 0	86, 4 86, 4 61, 4 72, 3 82, 0 80, 1 94, 4 93, 2 95, 9 87, 0	85, 8 85, 8 57, 0 70, 8 81, 1 88, 7 93, 7 92, 3 95, 3 80, 0	88. 6 83. 6 50. 6 65. 0 78. 5 85. 7 92. 9 91. 4 94. 5 86. 7	82, 4 52, 5 63, 5 75, 5 85, 7 01, 3
Massachusetts, total Reporting ago. Under 25 years 25 to 34 years 35 to 44 years 45 to 54 years 55 years and over 55 to 64 years 65 years and over Not reporting ago.	4, 484 5, 944 0, 951 5, 587 4, 304 1, 287	28, 087 27, 393 250 2, 315 5, 312 7, 594 11, 922 6, 606 5, 316 694	32, 076 31, 790 261 2, 610 0, 480 8, 325 14, 124 7, 116 7, 008 285	31, 587 31, 526 206 2, 517 5, 027 7, 072 16, 104 7, 041 8, 463 61	29, 370 (4) 216 2, 100 4, 283 0, 310 10, 402	1, 442 1, 347 58 285 401 301 302 201 101	2, 287 2, 230 87 408 036 567 472 290 182 57	2, 979 2, 940 115 028 890 081 020 372 248 30	4, 598 4, 386 1422 900 1, 311 972 962 581 381	1, 334 1, 402 003 1, 282	91. 7 94. 8 93. 7 96. 2 87. 0	87. 8 87. 8 63. 6 75. 4 83. 2 88. 5 03. 4 02. 4 04. 7 85. 8	91. 9 94. 7 73. 3	92. 9 95. 7 80. 7	52. 4 61. 2 75. 3 86. 4 92. 8
Rhode Island, total Reporting age. Under 25 years 25 to 34 years 35 to 44 years 45 to 54 years 55 years and over 55 to 64 years 65 years and over Not reporting age.	168 448 723 1,310 716	3, 245 3, 166 21 198 542 848 1, 557 802 755	4, 087 4, 007 30 287 755 1, 038 1, 888 964 924 80	1, 145	4, 126 (1) 45 332 008 806 2, 834	415 396 13 72 121 97 93 65 28	633 024 16 133 179 109 127 82 45	954 030 28 200 278 208 225 140 70	103	50 339 373 281 326	84. 6 50. 0 64. 5 76. 7 85. 6	80. 4 87. 6 91. 5	08. 0 79. 8 80. 8 83. 9 00. 0	67. 1 74. 8 88. 4 85. 0 91. 7	87.7

¹ These percentages are based on all farm operators reporting in each age group (including managers), for 1930, 1920, and 1910; while in 1900 and in 1890 they are based on the number of occupants of farm homes reporting in each age group. For further information, see text discussion.
² Not shown in the census of 1890, as the number not reporting age was distributed among the several age groups.

TABLE 10.—FARM OWNERS AND TENANTS, WITH RATIO OF OWNERS TO ALL OPERATORS, BY AGE, BY DIVISIONS AND STATES: 1890 TO 1930—Continued

			IBER OF C		o sanuary	<u> </u>		IBER OF T		, jun-		····		Had market bearing	Andrews Prod
DIVISION OR STATE AND AGE	Fa	rm operato	ors		ts of farm	Fa	rm operate	ors		ts of farm mes	RATIO	OF ERATOI	OWNEI 18 1 (PI	er cen	AY.L PT)
	1930	1920	1910	1900	1890	1930	1920	1910	1900	1890	1930	1920	1910	1900	1890
New England—Continued Connectiout, total Reporting age Under 25 years 25 to 34 years 35 to 44 years 45 to 54 years 55 years and over 55 to 64 years 65 years and over Not reporting age	15, 586 14, 954 85 903 3, 246 4, 165 6, 565 3, 699 2, 866 622	19, 686 19, 290 1, 806 3, 961 5, 203 8, 125 4, 475 3, 650 376	23, 234 23, 047 222 2, 068 4, 061 6, 026 10, 070 4, 940 5, 124	22, 609 22, 687 149 1, 790 4, 679 5, 185 11, 434 5, 252 6, 182 32	21, 765 (2) 175 1, 622 3, 108 4, 709 12, 001	1,068 1,019 32 211 385 249 192 129 63 49	1, 919 1, 885 65 505 508 377 370 223 147 34	2, 632 2, 600 89 013 732 607 550 362 197	3, 656 3, 650 142 878 1, 086 776 475 301 6	4, 674 (2) 177 1, 151 1, 303 869 1, 174	00. 6 00. 8 05. 4 75. 7 87. 0 91. 6 95. 3 94. 2 96. 8 87. 7	86, 8 86, 8 65, 7 71, 3 81, 0 89, 1 93, 2 92, 3 94, 4 86, 6	86. 6 80. 7 62. 4 71. 0 82. 1 87. 8 93. 1 91. 1 95. 2 81. 3	86, 1 86, 1 51, 2 67, 1 70, 0 87, 1 93, 6 91, 7 95, 4 84, 2	82. 3 49. 7 58. 5 71. 1 84. 4 01. 1
Middle Atlantic New York, total Reporting age. Under 25 years 25 to 34 years 35 to 44 years 45 to 54 years 55 years and over 55 to 64 years 65 years and over Not reporting age.	136, 041 129, 777 1, 162 11, 006 27, 817 34, 508 55, 284 31, 406 23, 878 6, 264	151, 717 149, 074 2, 057 16, 185 31, 400 40, 155 59, 211 34, 788 24, 423 2, 643	166, 674 165, 924 2, 004 16, 999 35, 755 45, 247 65, 919 36, 501 29, 418	170, 603 170, 303 1, 549 15, 669 34, 098 41, 423 77, 658 39, 185 38, 471 210	174, 652 (2) 1, 913 17, 528 32, 980 41, 272 80, 050	21, 113 10, 932 964 4, 965 6, 191 4, 365 3, 447 2, 343 1, 104 1, 181	37, 102 36, 451 2, 479 10, 963 10, 515 7, 063 5, 431 8, 838 1, 503 061	44, 872 44, 593 2, 943 12, 734 13, 049 0, 047 6, 820 4, 061 2, 159 270	55, 056 55, 001 2, 028 15, 000 16, 371 11, 541 9, 452 6, 200 3, 252	51, 980 (4) 2, 560 16, 268 14, 969 9, 453 8, 724	85, 1 85, 3 52, 4 67, 0 80, 2 87, 4 93, 2 92, 0 94, 9 81, 4	78, 8 78, 6 43, 5 57, 5 72, 9 83, 3 90, 4 88, 6 93, 0 77, 1	77. 8 77. 4 38. 0 55. 4 71. 0 81. 9 89. 8 87. 7 92. 5 66. 0	75. 6 75. 0 37. 1 51. 1 67. 0 78. 2 89. 1 86. 3 92. 2 79. 2	77. 1 42. 7 51. 0 68. 8 81. 4 90. 3
New Jersey, total Reporting age Under 25 years 25 to 34 years 35 to 44 years 45 to 54 years 55 years and over 55 to 64 years 65 years and over Not reporting age		21,889 21,432 270 2,118 4,655 6,092 8,297 5,108 3,189 457	24, 133 23, 907 205 2, 269 5, 258 6, 774 9, 401 5, 071 4, 330 226	24, 052 24, 008 134 1, 984 4, 811 5, 929 11, 150 5, 907 5, 248 44	21, 687 (2) 184 1, 880 3, 763 5, 583 10, 277	8, 948 3, 733 125 843 1, 210 882 673 471 202 215	6, 826 6, 678 321 1, 851 1, 937 1, 487 1, 082 745 337 148	8, 294 8, 244 429 2, 036 2, 308 1, 860 1, 611 1, 074 537	10, 855 10, 841 396 2, 672 3, 316 2, 381 2, 076 1, 307 670 14	10, 255 (2) 371 2, 905 2, 821 2, 217 1, 851	81, 8 82, 1 47, 1 60, 5 77, 0 84, 5 90, 6 89, 3 92, 7 77, 8	73, 7 73, 7 41, 9 50, 6 08, 1 77, 7 80, 8 85, 3 80, 2 72, 4	72. 1 72. 0 29. 1 50. 0 66. 9 76. 3 83. 9 80. 7 88. 0 75. 6	68. 9 68. 9 25. 3 42. 0 59. 2 71. 3 81. 9 88. 5 75. 9	87. 9 33. 2 38. 0 57. 2 71. 0 84. 7
Pennsylvania, total Reporting age Under 25 years 25 to 34 years 35 to 44 years 45 to 54 years 55 years and over 56 to 64 years 65 years and over Not reporting age	142, 283 136, 751 1, 207 11, 650 29, 505 37, 406 56, 983 32, 566 24, 417 5, 532	158, 498 150, 590 1, 839 15, 428 32, 280 41, 164 59, 885 35, 328 24, 557 2, 902	164, 229 163, 518 1, 709 16, 792 35, 939 45, 215 63, 863 37, 016 26, 847 711	164, 092 163, 821 1, 341 15, 724 35, 054 42, 882 68, 820 87, 534 31, 286 271	156, 928 (1) 1, 669 12, 705 32, 991 43, 905 65, 568	27, 394 26, 237 1, 601 6, 883 8, 204 5, 625 3, 924 2, 692 1, 232 1, 157	44, 262 43, 439 3, 013 13, 270 12, 604 5, 882 4, 116 1, 766 823	51, 105 50, 950 3, 231 14, 964 15, 200 10, 365 7, 190 5, 134 2, 056	59, 738 50, 625 3, 003 17, 848 18, 225 11, 916 8, 633 5, 800 2, 743 113	54, 544 (1) 2, 937 11, 315 15, 792 16, 900 7, 501	82. 6 40. 6 61. 1 76. 8 85. 7 92. 8 91. 5 94. 7 80. 2	76. 9 75. 9 35. 8 51. 7 60. 0 81. 1 90. 0 88. 4 92. 5 75. 4	74. 9 74. 9 32. 8 51. 3 68. 7 80. 0 80. 2 87. 0 92. 4 71. 5	78. 8 73. 3 30. 0 46. 8 65. 8 78. 3 88. 9 80. 4 91. 9 70. 6	74. 9 30. 2 52. 0 67. 6 72. 1 89. 7
CAST NORTH CENTRAL Ohio, total Reporting age. Under 25 years 25 to 34 years 35 to 44 years 45 to 54 years 55 years and over 55 to 64 years 65 years and over Not reporting age.	159, 849 153, 975 1, 027 10, 085 30, 234 41, 847 70, 782 30, 004 30, 818 5, 874	177, 986 175, 352 1, 856 17, 080 37, 937 48, 506 09, 973 41, 915 28, 058 2, 634	192, 104 191, 494 1, 836 18, 910 44, 113 54, 100 72, 535 42, 763 29, 772	201, 941 201, 702 1, 727 20, 775 45, 372 50, 954 82, 874 44, 967 37, 907	186, 423 (2) 2, 342 23, 419 40, 451 44, 624 75, 587	57, 604 55, 386 2, 906 14, 821 17, 600 11, 834 8, 225 5, 925 2, 300 2, 218	75, 644 74, 536 6, 016 25, 897 21, 516 13, 037 8, 070 5, 888 2, 182 1, 108	77, 188 76, 963 6, 688 27, 001 22, 112 12, 750 8, 322 2, 124 225	76, 811 70, 211 4, 653 25, 625 22, 923 13, 726 9, 284 6, 410 2, 874	60, 841 (2) 4, 200 27, 442 19, 440 10, 440 8, 211	79. 9 73. 0 25. 6 30. 0 62. 6 77. 4 80. 2 80. 6 92. 7 71. 2	69. 8 69. 3 22. 9 30. 1 62. 9 78. 0 89. 1 87. 0 92. 4 68. 7	70. 6 70. 6 21. 1 40. 5 65. 8 80. 2 80. 3 86. 8 93. 0 65. 8	72. 6 72. 0 27. 1 44. 8 60. 4 75. 8 80. 0 87. 5 93. 0 70. 5	****
Indiana, total Reporting age. Under 25 years. 25 to 34 years. 35 to 44 years. 45 to 54 years. 55 years and over. 55 to 64 years. 65 years and over. Not reporting age.	125, 517 121, 076 825 8, 763 23, 860 31, 552 56, 076 31, 295 24, 781 4, 441	187, 210 185, 137 1, 042 16, 081 29, 196 36, 867 52, 051 31, 769 20, 282 2, 073	148, 501 147, 612 2, 147 17, 409 35, 471 41, 407 51, 178 30, 887 20, 291	156, 827 156, 628 2, 147 20, 537 38, 365 30, 531 56, 048 32, 343 23, 705 199	145, 275 (2) 2, 854 23, 286 33, 732 35, 489 49, 914	54, 575 52, 488 3, 015 13, 923 16, 614 10, 698 8, 238 5, 776 2, 462 2, 087	65, 587 64, 781 6, 206 23, 397 17, 864 10, 509 6, 695 4, 900 1, 795 856	64, 687 64, 434 7, 660 23, 308 16, 904 10, 180 6, 292 4, 722 1, 570 253	62, 972 62, 902 5, 043 22, 218 18, 112 10, 943 6, 586 4, 629 1, 957	60, 056 (*) 5, 247 23, 905 16, 175 8, 605 6, 124	69. 1 60. 2 21. 0 38. 1 58. 4 74. 1 86. 8 83. 0 90. 7 60. 8	68. 9 66. 9 23. 3 38. 6 61. 2 76. 9 88. 1 86. 0 91. 5 69. 4	68. 9 68. 0 21. 4 42. 0 66. 0 79. 6 88. 6 86. 2 02. 5 75. 4	71. 4 71. 3 29. 9 48. 0 67. 9 78. 3 89. 5 87. 5 92. 4 74. 0	49.3 67.6 80.5 89.1
Hlinois, total Reporting ago. Under 25 years 25 to 34 years 35 to 44 years 45 to 54 years 55 years and over 55 to 64 years 65 years and over Not reporting age.	119, 892 115, 711 741 8, 197 23, 249 32, 015 51, 509 30, 230 21, 279 4, 181	132, 574 130, 620 1, 950 14, 284 20, 399 38, 355 40, 632 30, 162 16, 470 1, 945	145, 107 144, 500 2, 150 17, 471 37, 027 42, 151 45, 701 27, 665 18, 036 607	158, 394 158, 113 2, 101 21, 181 40, 599 39, 097 55, 045 31, 871 23, 174 281	160, 065 (2) 2, 509 24, 515 36, 130 39, 818 57, 093	92, 482 80, 298 4, 016 24, 320 30, 148 18, 517 12, 297 9, 010 3, 287 3, 184	101, 196 99, 802 6, 969 35, 988 29, 755 17, 220 9, 870 7, 503 2, 367 1, 394	104, 379 104, 109 9, 985 38, 908 20, 505 16, 973 9, 638 7, 333 2, 305 270	101, 728 101, 598 6, 909 37, 601 30, 363 10, 763 9, 902 7, 182 2, 780 130	92, 888 (2) 6, 737 37, 411 24, 878 14, 101 0, 071	85. 9 55. 9 15. 2 24. 9 43. 1 62. 8 80. 3 76. 5 86. 3 55. 6	55. 9 55. 9 21. 3 27. 8 48. 9 68. 3 82. 0 79. 5 87. 0 50. 8	57. 6 57. 6 17. 4 31. 1 55. 1 70. 8 82. 2 78. 7 88. 4 66. 9	60. 9 60. 0 24. 1 36. 0 57. 2 70. 0 84. 7 81. 6 89. 3 68. 4	39.6 59.2 73.7 85.5
Michigan, total	23, 771 4, 501	159, 406 157, 539 2, 307 21, 193 37, 388 41, 498 55, 153 34, 674 20, 479 1, 867	172, 310 171, 746 2, 974 23, 509 40, 886 46, 745 57, 632 35, 179 22, 453 564	168, 062 167, 910 2, 378 22, 198 40, 938 42, 584 59, 812 34, 834 24, 978	146, 697 (2) 2, 229 23, 055 34, 964 36, 647 49, 802	26, 195 25, 239 1, 599 6, 867 7, 792 5, 195 3, 786 2, 608 1, 178 956	34, 722 34, 270 3, 264 12, 510 9, 574 5, 320 3, 602 2, 548 1, 054 452	32, 689 32, 624 3, 431 11, 717 8, 519 5, 201 3, 756 2, 689 1, 067	\$3, 032 83, 011 2, 322 10, 807 9, 487 0, 041 4, 204 2, 842 1, 422 21	30, 067 (2) 2, 310 11, 302 7, 932 4, 630 3, 887	88, 6 83, 7 42, 7 60, 0 70, 0 87, 2 93, 2 92, 0 94, 9 80, 8	81. 1 81. 2 39. 0 61. 7 78. 6 87. 8 93. 3 92. 5 94. 6 78. 8	83. 3 83. 2 45. 1 65. 7 81. 0 89. 3 93. 4 92. 4 95. 1 86. 5	85. 6 83. 0 50. 0 67. 1 81. 2 87. 0 93. 3 92. 5 94. 6 87. 9	40.0 67.1 81.5 88.8 02.8

¹ These percentages are based on all farm operators reporting in each age group (including managers), for 1930, 1920, and 1910; while in 1900 and in 1890 they are based on the number of occupants of farm homes reporting in each age group. For further information, see text discussion, ² Not shown in the census of 1890, as the number not reporting age was distributed among the several age groups.

363

TABLE 10.—FARM OWNERS AND TENANTS, WITH RATIO OF OWNERS TO ALL OPERATORS, BY AGE, BY DIVISIONS AND STATES: 1890 TO 1930—Continued

			BER OF O		o sanuary		**************************************	BER OF T	-		, 	<u></u>			
DIVISION OR STATE AND AGE	Fa	rm operato	r8	Occupant hor	s of farm	Fa	m operato	rs	Occupant					RS TO ER CEN	
	1980	1920	1910	1900	1890	1930	1920	1910	1900	1890	1930	1920	1910	1900	1890
EAST NORTH CENTRAL-Contd.															
Wisconsin, total. Reporting ago	148, 987 142, 717 1, 262 15, 226 37, 017 40, 215 48, 997 30, 594 18, 403 4, 270	159, 610 157, 441 3, 280 28, 606 41, 344 41, 390 42, 821 29, 517 13, 304 2, 169	151, 022 150, 500 2, 445 23, 814 30, 497 43, 178 41, 575 27, 005 14, 480 513	145, 996 145, 845 2, 166 23, 590 40, 547 35, 800 43, 724 25, 660 18, 064	128, 019 (2) 1, 823 22, 387 30, 239 29, 655 44, 809	\$8, 121 31, 880 2, 103 11, 998 10, 322 4, 865 2, 592 1, 886 706 1, 241	27, 258 20, 840 2, 750 11, 933 7, 091 3, 290 1, 770 1, 333 437 412	24, 654 24, 552 2, 518 10, 505 6, 349 3, 370 1, 810 1, 334 476 102	22,414 22,394 1,535 8,706 6,587 2,387 2,179 1,403 776 20	19, 436 (2) 1, 311 7, 838 4, 904 2, 722 2, 571	80. 9 81. 0 36. 0 55. 0 77. 5 88. 7 94. 6 93. 8 96. 0 75. 7	84. 8 84. 3 51. 8 60. 2 84. 3 91. 8 95. 4 95. 1 96. 2 82. 3	85. 3 85. 3 47. 9 68. 5 85. 3 92. 3 95. 5 96. 5 80. 5	86. 7 86. 7 58. 5 73. 1 86. 0 91. 4 95. 3 94. 8 95. 9 88. 3	58, 2 74, 1 85, 8 91, 6 94, 6
WEST NORTH CENTRAL															
Minnesota, total. Reporting age. Under 25 years. 25 to 34 years. 35 to 44 years. 45 to 64 years. 55 years and over. 55 to 64 years. 65 years and over. Not reporting age.	126, 570 122, 940 1, 021 12, 195 20, 930 34, 137 45, 657 28, 341 17, 316 3, 030	182, 744 131, 001 2, 154 20, 828 33, 406 36, 787 37, 826 26, 842 10, 984 1, 053	122, 104 121, 711 1, 785 17, 785 33, 201 36, 280 33, 222 21, 780 11, 442 393	125, 405 125, 263 2, 123 22, 872 36, 461 20, 583 34, 224 21, 350 12, 874	99, 911 (4) 1, 935 20, 865 25, 341 24, 077 27, 693	57, 688 55, 849 3, 302 20, 242 18, 276 8, 701 5, 328 3, 972 1, 350 1, 789	44, 138 43, 485 4, 303 18, 891 11, 442 5, 747 3, 102 2, 427 675 675	52, 811 82, 000 3, 300 13, 246 8, 085 4, 806 2, 557 1, 035 022 121	25, 586 25, 505 1, 884 10, 232 7, 141 3, 001 2, 407 1, 683 724	17, 982 (2) 1, 183 7, 062 4, 577 2, 822 2, 338	68. 8 68. 4 23. 3 37. 3 61. 7 70. 3 80. 4 87. 5 92. 6 66. 1	74. 4 74. 4 32. 4 51. 7 73. 9 86. 0 92. 1 91. 4 93. 9 70. 7	78, 2 78, 2 34, 0 55, 8 78, 6 87, 7 92, 0 91, 5 94, 6 75, 1	83.1 83.1 53.0 69.1 83.6 88.3 93.4 92.7 94.7 87.1	84, 7 62, 1 74, 7 84, 7 89, 5 92, 2
Towa, total	111, 933 107, 941 700 8, 351 24, 005 32, 160 42, 725 26, 843 15, 882 3, 302	191, 688 120, 322 1, 505 16, 216 31, 824 36, 135 34, 642 23, 708 10, 844 1, 566	183, 003 132, 434 1, 686 18, 204 86, 192 38, 683 37, 669 23, 614 14, 055	146, 754 140, 505 2, 022 12, 850 49, 539 36, 000 45, 404 27, 102 18, 362	144, 698 (1) 2, 106 24, 935 33, 969 30, 267 47, 431	101, 615 98, 681 6, 380 34, 087 32, 318 16, 004 0, 232 7, 042 2, 190 2, 934	89, 064 87, 954 8, 012 38, 063 23, 838 12, 034 6, 007 4, 657 1, 350 1, 110	82, 115 81, 805 10, 179 33, 544 20, 782 11, 347 5, 963 4, 592 1, 361	75,099 75,025 6,397 30,001 20,231 11,238 6,258 4,512 1,746	60, 737 (2) 5, 231 26, 194 14, 682 8, 781 5, 849	51, 8 51, 8 9, 0 10, 4 42, 3 65, 4 81, 8 78, 8 52, 5	57. 1 57. 1 15. 3 20. 4 56. 5 74. 4 84. 8 83. 2 88. 6 57. 3	61, 8 61, 8 13, 9 34, 8 62, 9 76, 8 86, 1 83, 4 90, 9 62, 7	66. 1 24. 0 20. 4 71. 0 76. 6 87. 0 85. 7 91. 3 71. 9	28, 7 48, 8 69, 8 80, 5 89, 0
Missouri, total. Reporting age. Under 25 years. 25 to 34 years. 35 to 44 years. 45 to 64 years. 55 years and over. 65 to 64 years. 65 years and over. Not reporting age.	165, 318 161, 322 2, 030 14, 992 33, 135 40, 754 70, 411 38, 705 31, 016 3, 996	185, 030 182, 856 4, 355 26, 412 42, 118 40, 793 03, 183 37, 874 25, 309 2, 174	192, 285 192, 030 4, 722 30, 195 47, 901 49, 042 60, 170 36, 107 24, 063 255	194, 498 194, 099 4, 048 31, 774 49, 178 47, 668 61, 431 37, 384 24, 047	178, 967 (2) 3, 800 31, 878 44, 119 43, 008 50, 002	89, 070 87, 108 8, 405 24, 080 28, 574 16, 713 14, 297 9, 649 4, 648 1, 908	75, 727 74, 931 8, 384 25, 921 19, 684 12, 255 8, 987 6, 305 2, 082 700	82, 058 82, 840 11, 027 28, 692 20, 291 12, 840 0, 390 6, 838 2, 552 118	86, 488 80, 201 8, 212 30, 148 23, 051 15, 010 9, 840 7, 050 2, 790 172	77, 876 (2) 7, 472 29, 579 20, 902 11, 725 8, 197	64. 6 64. 5 10. 1 38. 1 58. 0 70. 5 82. 8 70. 8 87. 0 60. 5	70. 4 70. 3 33. 7 50. 2 67. 5 78. 6 87. 1 85. 8 90. 0 72. 2	69, 4 69, 4 28, 5 50, 8 69, 7 78, 8 86, 1 83, 7 90, 1 65, 4	69, 2 69, 2 33, 0 51, 3 68, 1 76, 1 80, 2 84, 1 89, 6 69, 6	69, 0 34, 2 51, 9 67, 9 78, 0 85, 9
North Dakota, total	50, 105 48, 580	86, 917 56, 354 1, 244 11, 166 17, 941 14, 039 11, 304 8, 429 2, 935	63, 212 63, 125 2, 050 10, 388 17, 914 13, 741 0, 132 6, 847 2, 285	\$9,456 \$9,382 1,851 10,636 12,670 8,383 6,842 4,024 1,818 74	25, 431 (1) 1, 067 9, 253 7, 520 4, 159 3, 432	27, 400 20, 502 2, 273 9, 240 8, 008 4, 377 2, 604 1, 971 633 808	19, 018 10, 724 2, 204 8, 087 4, 084 2, 514 1, 245 092 253 104	10, 664 10, 638 1, 438 4, 356 2, 700 1, 400 735 613 122 26	4, 151 4, 143 343 1, 542 1, 246 606 846 247 09 8	2,794 (³) 225 1,155 740 404 270	64. 8 64. 3 27. 5 40. 8 60. 1 76. 7 84. 4 82. 0 87. 6 62. 0	73. 3 73. 3 88. 0 55. 3 77. 6 84. 7 89. 7 89. 0 91. 8 73. 4	85. 0 85. 0 66. 2 81. 0 86. 3 90. 3 92. 2 91. 4 94. 7 72. 5	90. 5 90. 5 84. 4 87. 3 91. 0 92. 6 94. 4 94. 2 94. 8 90. 2	80, 1 82, 6 88, 9 91, 0 91, 1 92, 7
South Dakota, total	45, 009 44, 107 585 5, 258 11, 946 12, 889 13, 480	47, 815 47, 226 1, 091 9, 671 14, 111 11, 833 10, 520 7, 556 2, 064	57, 984 57, 832 4, 063 14, 682 14, 765 13, 576 10, 747 7, 649 3, 008	40, 116 40, 008 1, 124 7, 972 12, 114 9, 909 8, 889 5, 988 2, 901 47	41, 521 1, 216 12, 531 11, 843 8, 427 7, 504	87, 094 85, 750 2, 712 12, 425 11, 601 5, 895 3, 123 2, 332 791 1, 338	26, 041 25, 705 2, 730 11, 423 6, 869 3, 149 1, 525 1, 194 831	10, 281 19, 107 2, 772 8, 340 4, 348 2, 487 1, 250 982 208 34	11, 352 11, 318 975 4, 136 8, 121 1, 832 1, 254 890 864 14	8,080 2,061 1,250 888	54, 8 55, 0 17, 5 29, 5 50, 5 68, 3 81, 0 78, 7 85, 4 51, 3	27. 6 45. 2 66. 6 78. 3 86. 9 86. 0 89. 0 63. 1	58. 9 63. 3 76. 9 84. 1 89. 3 88. 4 91. 8 80. 0	65. 8 79. 5 84. 5 87. 6 87. 1 88. 9 77. 0	62, 2 80, 3 85, 2 87, 1 80, 4
Nebraska, total	67, 418 05, 385 060 0, 702 17, 324 10, 223 21, 410 13, 854 7, 502 2, 033	69, 672 68, 816 1, 158 11, 730 19, 250 18, 555 18, 123 12, 905 5, 218 856	70, 250 79, 142 2, 154 14, 490 20, 822 21, 794 10, 882 13, 467 0, 415	12, 005 20, 879 19, 524 20, 473 13, 773 6, 700	84, 620 (*) 2, 527 21, 290 23, 583 20, 100 17, 111	61, 020 59, 211 5, 520 21, 731 18, 105 8, 903 4, 943 3, 743 1, 200 1, 809	53, 430 52, 800 5, 862 22, 823 13, 909 6, 666 3, 540 2, 701 749 630	49, 441 49, 366 8, 060 20, 936 11, 075 6, 170 8, 119 2, 403 716	3,818 10,074 11,508 0,178 8,841 2,709 1,072	2, 942 13, 094 7, 676 4, 497 3, 099	23, 5 48, 5 67, 9 80, 9 78, 4 86, 1 51, 9	33, 6 57, 5 72, 9 83, 2 81, 7 87, 0 56, 5	64, 8 77, 5 86, 1 84, 5 89, 7 54, 8	27. 0 42. 8 64. 5 76. 0 84. 2 83. 3 86. 2 60. 0	46, 2 01, 9 75, 4 81, 7 84, 7
Kansas, total. Reporting age. Under 25 years. 25 to 34 years. 35 to 44 years. 45 to 54 years. 55 years and over. 55 to 64 years. 65 years and over. Not reporting age.	94, 762 02, 551 834 7, 081 20, 572 26, 148 87, 016 22, 057 14, 059	97, 090 05, 881 1, 391 12, 754 24, 127 26, 224 31, 385 20, 135 11, 250 1, 209	111, 108 110, 882 2, 281 18, 377 27, 707 29, 354 33, 073 20, 666 12, 407	26, 283 28, 408 26, 060 22, 054 13, 108	22, 173 80, 538 82, 459 80, 663	70, 826 68, 743 6, 550 21, 852 20, 181 11, 690 8, 404 6, 082 2, 382 1, 588	66, 701 65, 057 6, 962 26, 850 17, 730 9, 508 5, 901 4, 378 1, 523 744	65, 398 65, 308 9, 072 25, 314 15, 305 9, 100 5, 617 4, 241 1, 376	56, 504 5, 211 20, 431 15, 041 9, 419 6, 402 4, 488 1, 914	(2) 4, 909 20, 432 12, 902 8, 892 5, 979	57. 1 11. 2 28. 5 50. 2 68. 8 81. 1 78. 1 57. 3	16. 3 32. 7 57. 0 72. 9 83. 7 81. 7 87. 7 61. 2	18.4 41.7 63.9 75.9 85.2 82.0 89.8	65. 7 26. 8 43. 5 63. 6 75. 3 84. 9 83. 6 87. 3 65. 6	30.9 52.0 70.3 78.6 83.7

¹ These percentages are based on all farm operators reporting in each age group (including managers), for 1930, 1920, and 1910; while in 1900 and in 1890 they are based on the number of occupants of farm homes reporting in each age group. For further information, see text discussion.

Not shown in the census of 1890, as the number not reporting age was distributed among the several age groups.

AGRICULTURE

TABLE 10.—FARM OWNERS AND TENANTS, WITH RATIO OF OWNERS TO ALL OPERATORS, BY AGE, BY DIVISIONS AND STATES: 1890 TO 1930—Continued

Įst	atistics for	1930 relate	to April	l; for 1920	to January	1; for 1910	to April 18	; and for e	arner year	s to June 1	1				
		NUM	iber of c	WNERS			NUM	ABER OF T	ENANTS		Dimin	1 OF	OWNEI)e #O	471
DIVISION OR STATE AND AGE	Fa	rm operate	ors		ts of farm mes	Fa	rm operate	ors		ts of farm mes			(8 1 (P)		
	1930	1920	1910	1900	1890	1930	1920	1910	1900	1890	1930	1920	1910	1900	1800
SOUTH ATLANTIC	6, 260	6,010	6, 178	4,716	4,745	8, 282	3,986	4, 535	4, 878	4, 636	84, 5	59. 3	57.0	49. 2	50, 6
Delaware, total Reporting age Under 25 years 25 to 34 years 35 to 44 years 45 to 54 years 55 years and over 55 to 64 years 65 years and over Not reporting age	6, 109	5,809 117 775 1,208 1,572 2,137 1,321 816	6, 146 74 750 1, 369 1, 828 2, 125 1, 270 855 32	4,702 54 461 1,100 1,235 1,852 1,034 818	49 570 1,022 1,144 1,060	3, 191 176 745 890 736 644 398 246	3,934 319 1,115 1,030 783 687 481 206 52	4, 517 290 1, 237 1, 189 976 816 566 250	4, 805 280 1, 256 1, 436 993 900 618 282	(2) 109 1,390 1,270 930 847	04. 0 28. 4 41. 1 58. 1 67. 6 70. 4 77. 0 81. 4	59. 1 26. 4 40. 5 54. 9 05. 0 74. 9 72. 4 70. 4 66. 5	57. 0 10. 5 37. 2 52. 8 64. 5 71. 8 68. 7 76. 8 60. 4	40. 1 16. 2 26. 8 43. 4 55. 4 67. 3 62. 0 74. 4 51. 0	10. 8 20. 1 44. 6 55. 2 69. 8
Maryland, total Reporting age	00.000	32, 805 32, 430 487 3, 594 7, 126 9, 239 11, 984 7, 801 4, 683 375	33, 519 33, 374 430 3, 867 7, 051 9, 300 11, 817 6, 875 4, 942 145	30, 385 30, 317 300 3, 340 6, 874 7, 809 11, 985 6, 823 5, 162 68	25, 969 (2) 357 3, 183 5, 605 6, 645 10, 179	11, 441 10, 945 542 2, 654 3, 274 2, 525 1, 950 1, 878 577 490	13, 841 13, 667 942 3, 929 3, 689 2, 944 2, 163 1, 517 646 174	14, 416 14, 374 935 3, 920 4, 993 3, 063 2, 363 1, 620 743 42	16, 054 16, 006 776 4, 294 4, 584 3, 444 2, 908 1, 903 915 48	15, 408 (2) 646 4, 304 4, 220 3, 404 2, 820	71. 3 71. 0 27. 7 46. 0 64. 1 74. 5 85. 7 83. 3 80. 4 64. 4	68. 5 68. 5 32. 4 45. 8 63. 8 74. 1 83. 6 81. 5 87. 0 64. 7	68. 5 68. 5 30. 1 48. 1 64. 5 74. 0 82. 4 70. 0 86. 2 74. 7	65. 4 05. 4 27. 9 43. 8 60. 0 69. 4 80. 5 77. 4 84. 9 58. 6	62, 8 35, 6 42, 5 57, 0 06, 1 78, 3
District of Columbia, total. Reporting age	50 50 1 5 6 21 26 10	100 08 1 7 18 26 46 24 22 2	118 117 2 9 25 35 40 23 23	144 144 10 31 30 73 44 29	242 (2) 23 54 67 108	24 24 1 2 3 5 13 10	86 84 3 11 21 26 23 21 2	84 82 17 27 23 15 0 0	112 112 3 20 20 26 34 23 11	(2) 16 31 37 36 25	56, 7 56, 7 50, 0 55, 0 33, 3 70, 0 57, 8 41, 7 76, 2	49. 0 50. 0 25. 0 35. 0 41. 9 46. 4 63. 0 51. 1 84. 6 25. 0	84. 4 54. 9 100. 0 34. 0 44. 0 55. 0 65. 7 74. 2 25. 0	56. 8 56. 3 33. 3 51. 7 53. 6 68. 2 65. 7 72. 5	62, 5 42, 6 59, 3 61, 3 81, 2
Virginia, total	121, 104 117, 089 1, 667 10, 247 24, 403 82, 378 40, 204 27, 702 21, 502 3, 115	136, 363 134, 870 2, 809 16, 800 31, 752 36, 007 47, 316 27, 014 20, 302 1, 403	133, 664 133, 481 2, 833 19, 629 32, 428 34, 002 44, 589 26, 714 17, 875 183	115, 815 115, 479 2, 301 15, 912 27, 804 30, 509 38, 893 21, 587 17, 306 336	82, 266 (4) 1, 727 12, 442 20, 667 19, 263 28, 167	47, 970 46, 144 5, 208 11, 296 12, 105 9, 687 7, 758 5, 758 2, 545 1, 826	47,748 47,063 4,710 12,840 12,689 9,504 7,230 4,553 2,677 682	48, 729 48, 610 5, 048 14, 596 12, 384 8, 807 7, 685 5, 096 2, 589	58, 494 53, 351 4, 027 14, 496 14, 036 11, 307 9, 485 5, 760 3, 725 143	50, 534 (2) 3, 306 13, 855 14, 302 9, 470 9, 601	71. 0 71. 2 23. 7 46. 9 66. 2 76. 4 85. 9 83. 5 80. 1 62. 2	73. 2 73. 3 37. 3 55. 8 70. 5 78. 2 86. 2 87. 0 67. 3	79. 6 72. 7 35. 4 56. 6 71. 6 78. 7 84. 9 83. 5 86. 9 57. 9	68. 4 68. 4 36. 4 52. 3 66. 5 73. 0 80. 4 78. 0 82. 3 70. 1	01, 9 34, 3 47, 3 59, 1 07, 0 74, 6
West Virginia, total. Reporting age. Under 25 years. 25 to 34 years. 35 to 44 years. 45 to 54 years. 55 years and over. 55 to 64 years. 65 years and over. Not reporting age.	06, 573 04, 595 792 5, 992 12, 782 17, 243 27, 786 15, 461 12, 325 1, 978	72, 101 71, 335 1, 271 8, 564 16, 868 18, 843 25, 789 14, 576 11, 213	75, 978 75, 888 1, 021 12, 083 10, 291 18, 722 24, 171 14, 131 10, 040	70, 949 70, 709 1, 703 12, 411 17, 793 17, 029 21, 863 12, 698 9, 165	58, 085 (2) 1, 834 11, 138 14, 438 12, 953 15, 072	15, 347 14, 801 1, 100 3, 551 3, 923 3, 224 2, 997 1, 901 1, 006	14,098 13,936 910 3,643 4,021 2,977 2,385 1,517 808 162	19, 835 19, 797 1, 908 6, 259 5, 321 3, 415 2, 894 1, 953 941 38	22, 988 22, 874 2, 273 7, 530 5, 832 4, 241 2, 998 1, 937 1, 061 64	20, 122 (2) 2, 180 7, 091 5, 194 3, 035 2, 622	80. 6 80. 7 41. 0 01. 9 75. 7 83. 0 89. 8 88. 0 92. 1 77. 0	82. 6 82. 0 56. 9 08. 7 70. 5 85. 4 91. 0 80. 9 92. 4 70. 8	78. 0 78. 6 45. 2 65. 1 77. 6 83. 8 88. 8 91. 0 07. 7	75. 6 75. 6 42. 8 62. 2 75. 3 80. 1 87. 9 86. 8 89. 6 70. 1	73. 6 45. 7 61. 1 73. 5 81. 0 85. 7
North Carolina, total	141, 445 137, 333	151, 876 149, 656 4, 198 23, 079 36, 581 86, 358 49, 440 28, 813 20, 627 1, 720	145, 320 145, 113 4, 403 25, 245 33, 808 36, 768 44, 889 28, 359 10, 530	128, 887 128, 592 3, 524 20, 815 31, 165 34, 347 38, 741 21, 335 17, 406 205	106, 528 (2) 3, 109 20, 201 27, 391 22, 255 33, 567	197, 615 131, 203 18, 322 35, 059 31, 878 26, 412 19, 532 19, 779 5, 753 6, 412	117, 459 115, 036 13, 075 32, 404 30, 042 22, 194 17, 321 11, 245 6, 070 1, 823	107, 287 106, 988 13, 422 33, 233 24, 972 18, 850 16, 511 11, 484 5, 027	93, 729 93, 422 9, 433 36, 673 11, 328 20, 555 15, 433 10, 040 5, 384	76, 268 (2) 6, 390 22, 616 10, 630 14, 484 13, 148	50, 6 51, 0 13, 2 31, 0 49, 8 58, 5 71, 3 67, 2 77, 8 38, 0	56, 1 56, 2 23, 4 41, 4 54, 7 61, 0 73, 0 71, 8 77, 1 48, 0	57. 8 57. 3 24. 6 42. 9 57. 2 65. 0 71. 0 76. 5 30. 7	57. 9 57. 9 27. 2 36. 2 73. 3 62. 6 71. 5 68. 0 76. 4 49. 0	58, 3 32, 7 47, 2 58, 3 60, 6 71, 9
South Carolina, total Reporting ago Under 25 years 25 to 34 years 35 to 44 years 45 to 64 years 55 years and over 55 to 64 years 65 years and over Not reporting age	54,470 53,205 1,051 5,345 11,990 15,318 19,501 11,787 7,714 1,265	67, 724 67, 087 2, 189 10, 250 17, 549 17, 025 20, 074 11, 969 8, 105 637	64, 350 64, 241 2, 480 11, 655 15, 655 15, 235 10, 216 12, 251 6, 965	58, 461 58, 325 2, 047 9, 504 14, 383 14, 744 17, 557 0, 020 7, 628 130	45, 218 (2) 1, 682 8, 626 11, 930 9, 814 13, 166	102, 768 90, 255 13, 176 22, 200 25, 674 20, 910 17, 278 11, 980 5, 298 3, 513	124, 281 122, 835 16, 051 32, 091 81, 873 24, 946 17, 874 11, 350 6, 524 1, 396	111, 221 110, 983 16, 007 33, 634 27, 354 17, 121 16, 777 11, 317 5, 460 238	93, 518 93, 313 11, 226 25, 641 22, 702 17, 166 16, 488 10, 716 5, 772 205	79, 187 (2) 7, 118 20, 898 10, 584 12, 468 12, 110	84. 5 34. 7 7. 4 10. 3 31. 7 42. 1 52. 8 40. 4 59. 1 26. 3	35. 1 35. 2 12. 0 24. 1 35. 4 40. 4 52. 8 51. 2 55. 3	\$6, 5 36, 5 13, 3 25, 0 36, 2 46, 0 53, 2 51, 8 55, 9	38. 5 38. 5 15. 4 27. 2 38. 7 46. 2 51. 6 48. 1 56. 9 39. 9	38. 5 19. 1 29. 2 37. 9 44. 0 52. 1
Georgia, total	79, 802 77, 974 1, 536 7, 861 16, 381 21, 890 80, 306 17, 757 12, 549 1, 828	102, 123 100, 850 3, 414 15, 781 24, 041 25, 470 31, 244 19, 232 12, 012 1, 273	98, 628 98, 423 3, 535 18, 097 23, 725 25, 041 28, 025 18, 415 0, 610	88, 343 88, 189 2, 641 14, 569 22, 858 23, 490 24, 631 14, 313 10, 318	73, 607 (2) 2, 694 15, 213 20, 079 15, 296 20, 825	174, 890 160, 087 23, 783 39, 001 88, 061 86, 095 30, 657 21, 548 9, 109 5, 303	208, 954 203, 790 28, 972 52, 521 48, 007 42, 434 31, 796 21, 202 10, 594 3, 164	190, 980 190, 401 29, 447 57, 384 44, 529 81, 817 27, 224 19, 033 8, 191	130, 724 130, 385 14, 399 37, 497 31, 109 26, 501 20, 879 13, 509 7, 310	109, 081 (2) 10, 201 30, 550 27, 490 17, 682 16, 080	31, 9 31, 4 6, 1 16, 7 29, 6 36, 9 49, 5 45, 0 57, 8 25, 3	58. 9 32. 0 10. 5 23. 0 37. 3 49. 4 47. 4 53. 5	33. 9 33. 9 10. 7 23. 8 34. 0 43. 8 50. 5 49. 9 53. 8 25. 4	51. 1 51. 3 58. 5	41. 9 20. 8 33. 2 42. 2 40. 4 55. 8

¹ These percentages are based on all farm operators reporting in each age group (including managers), for 1930, 1920, and 1910; while in 1900 and in 1890 they are based on the number of occupants of farm homes reporting in each age group. For further information, see text discussion.

² Not shown in the census of 1890, as the number not reporting age was distributed among the several age groups.

TABLE 10.—FARM OWNERS AND TENANTS, WITH RATIO OF OWNERS TO ALL OPERATORS, BY AGE, BY DIVISIONS AND STATES: 1890 TO 1930—Continued

			MBER OF C			1, 101 1910		MBER OF T							
DIVISION OR STATE AND AGE	Fa	rm operat	ors	Occupan	ts of farm mes	Fi	ırın operat	ors	Occupan	its of farm	RATIO	O OF ERATO	OWNE RS 1 (P	RS TO ER CEI	ALL NT)
	1930	1920	1910	1900	1890	1930	1920	1910	1900	1890	1930	1920	1910	1900	1890
SOUTH ATLANTIC—Continued															
Florida, total. Reporting age. Under 25 years. 25 to 34 years. 35 to 44 years. 45 to 54 years. 55 years and over. 55 years and over. 65 years and over. Not reporting age.	39, 394 35, 731 591 3, 561 7, 219 9, 490 14, 870 8, 502 6, 308 3, 003	88, 487 87, 590 983 4, 092 8, 042 9, 049 13, 024 7, 802 5, 222 807	95, 399 35, 280 1, 152 6, 190 8, 797 8, 895 10, 246 6, 575 3, 671 119	28, 614 28, 518 1, 000 5, 250 7, 480 7, 470 7, 300 4, 472 2, 828	28, 866 (2) 893 5, 465 6, 691 5, 601 5, 216	16, 787 15, 867 1, 364 3, 470 4, 125 3, 791 3, 117 2, 112 1, 005 870	18, 680 13, 475 1, 226 3, 027 3, 493 3, 307 2, 422 1, 524 808 214	13, 342 13, 278 1, 505 3, 573 3, 113 2, 788 2, 200 1, 612 687	11, 873 11, 847 1, 058 3, 016 2, 642 2, 862 2, 269 1, 404 775	12, 759 (3) 1, 120 3, 572 3, 317 2, 720 2, 030	66. 8 66. 3 20. 2 48. 1 60. 3 68. 5 70. 6 77. 1 83. 8 72. 6	71. 8 71. 2 43. 2 60. 2 68. 7 72. 3 81. 9 81. 2 82. 9 76. 1	70.8 70.8 42.3 61.8 71.9 74.2 79.8 78.2 82.7 56.7	70. 7 70. 7 48. 8 63. 5 73. 9 72. 8 76. 3 75. 0 78. 5 78. 7	65. 2 44. 4 60. 5 66. 0 67. 3 72. 0
East South Central														i I	
Kentucky, total Reporting ago Under 25 years 25 to 34 years 35 to 44 years 45 to 54 years 55 years and over 55 to 64 years 65 years and over Not reporting ago	152, 496 3, 031 17, 364 33, 598 38, 412 60, 091 33, 455 26, 636 4, 907	170, 827 177, 295 6, 170 20, 126 42, 393 43, 002 55, 014 31, 955 23, 659 2, 032	170, 382 170, 114 5, 289 29, 089 43, 449 40, 678 50, 759 29, 392 21, 307 218	164,659 154,137 4,877 27,512 38,245 30,420 47,077 27,030 20,041 422	123, 071 (2) 4, 074 23, 270 80, 255 28, 402 37, 061	88, 421 85, 105 13, 548 23, 777 20, 712 14, 661 12, 407 8, 441 8, 906 3, 316	90, 830 80, 264 15, 502 27, 706 21, 261 14, 564 10, 141 6, 888 3, 253 1, 066	87, 860 87, 671 14, 533 20, 857 21, 645 12, 578 0, 058 0, 420 2, 632 180	78, 191 77, 920 9, 000 27, 005 19, 982 12, 781 8, 192 5, 646 2, 546	65, 489 (2) 7, 715 23, 201 16, 984 9, 929 7, 570	68. 9 64. 0 18. 3 42. 1 61. 7 72. 2 82. 7 70. 7 86. 0 50. 3	66. 3 66, 3 28. 2 51. 0 66. 4 74. 9 84. 4 82. 1 87. 7 64. 9	65. 7 05. 7 20. 5 49. 9 66. 5 76. 1 84. 0 81. 8 88. 8 51. 1	66. 4 66. 4 33. 0 50. 4 65. 7 74. 0 85. 2 82. 7 88. 7 60. 9	85, 3 34, 6 50, 0 64, 0 74, 1 83, 0
Tennesse, total Reporting age Under 25 years 25 to 34 years 35 to 44 years 45 to 54 years 55 years and over 55 to 64 years 06 years and over Not reporting age	181, 526 127, 073 2, 337 13, 501 26, 029 34, 477 50, 639 20, 000 21, 630 3, 553	148, 082 140, 526 4, 187 21, 142 84, 554 37, 894 48, 740 28, 190 20, 550 1, 556	144, 125 143, 882 3, 844 23, 188 34, 372 36, 138 40, 340 27, 872 18, 408 243	132, 731 132, 242 3, 177 20, 580 30, 716 34, 889 42, 901 24, 882 18, 010 489	106,777 (*) 2,082 18,390 26,143 25,018 33,044	113, 520 109, 453 17, 453 20, 207 25, 481 21, 139 16, 178 11, 463 4, 710 4, 067	103, 886 102, 653 15, 650 30, 054 24, 335 18, 630 13, 184 8, 034 4, 250 1, 232	101, 061 100, 825 16, 708 32, 733 22, 262 16, 571 12, 551 8, 745 3, 806	91, 678 91, 008 11, 160 20, 326 20, 205 17, 800 12, 571 8, 551 4, 020 505	76, 949 (2) 8, 897 25, 116 18, 502 13, 751 10, 623	53. 5 53. 8 11. 8 31. 7 51. 2 61. 8 75. 6 71. 5 82. 0 40. 4	58. 6 58. 6 21. 0 40. 4 58. 5 60. 0 75. 8 82. 7 55. 4	58. 6 58. 0 18. 6 41. 3 60. 5 68. 4 78. 5 70. 0 82. 8 49. 8	59. 2 59. 2 22. 2 41. 2 60. 3 66. 2 77. 3 74. 4 81. 8 40. 2	58. 1 23. 2 42. 3 58. 5 05. 3 76. 0
Alabama, total Reporting age Under 25 years 25 to 34 years 35 to 44 years 45 to 54 years 55 years and over 65 to 64 years Not reporting age Not reporting age	90, 372 88, 432 2, 200 10, 251 10, 005 25, 880 30, 808 18, 433 12, 465 1, 040	107, 080 100, 151 3, 626 17, 228 25, 428 27, 304 82, 505 19, 432 13, 133 938	103, 929 103, 700 4, 238 20, 535 24, 240 26, 780 27, 780 27, 907 18, 477 9, 520 130	91, 639 91, 429 3, 507 16, 919 21, 914 25, 511 23, 578 13, 680 0, 898 210	71,020 (2) 3,230 16,094 18,885 15,591 18,120	166, 420 162, 357 24, 358* 30, 660 33, 281 38, 330 26, 719 17, 075 8, 744 4, 063	148, 269 146, 700 18, 960 37, 234 32, 858 34, 107 23, 541 14, 903 8, 638 1, 479	158, 326 167, 837 23, 832 46, 176 35, 180 80, 290 22, 350 14, 789 7, 561 480	124, 063 123, 429 15, 161 34, 051 23, 706 20, 712 20, 189 12, 566 7, 573 634	94, 761 (2) 9, 677 25, 585 21, 512 22, 180 15, 807	35. 1 35. 2 8. 0 20. 5 36. 3 40. 2 53. 5 50. 5 58. 7 32. 1	41. 8 41. 8 10. 0 31. 5 43. 5 44. 3 57. 9 56. 5 60. 2 38. 6	89. 5 30. 0 15. 1 80. 7 40. 7 46. 8 55. 5 55. 4 55. 6 21. 7	42. 5 42. 6 18. 8 32. 8 48. 0 46. 2 53. 9 52. 1 50. 7 24. 9	43. 2 25. 1 38. 0 46. 7 41. 3 53. 4
Mississippi, total Reporting age Under 25 years 25 to 34 years 35 to 44 years 45 to 54 years 55 years and over 55 to 64 years 05 years and over Not reporting age	86, 047 83, 887 2, 343 10, 758 18, 953 22, 310 29, 517 17, 408 12, 109 2, 160	91, 310 90, 401 3, 403 14, 751 22, 683 21, 878 27, 686 10, 047 11, 630 909	92, 066 91, 835 4, 005 10, 305 23, 020 20, 828 24, 581 15, 932 8, 640 231	79, 013 70, 737 3, 453 16, 227 20, 447 10, 007 10, 043 11, 817 8, 126	60,777 (2) 2,549 18,776 17,101 11,709 15,402	226, 617 218, 020 30, 834 67, 307 48, 302 30, 826 33, 351 23, 075 10, 276 6, 907	179, 802 178, 213 24, 978 45, 160 46, 266 35, 170 20, 621 16, 601 10, 620 1, 580	181, 491 180, 683 28, 708 50, 354 40, 252 25, 708 23, 601 15, 575 8, 026 808	130, 983 138, 780 18, 961 42, 739 32, 435 23, 121 21, 524 13, 422 8, 102 503	100, 803 (2) 11, 504 30, 475 26, 279 15, 248 16, 797	27. 5 27. 6 5. 6 15. 8 28. 1 85. 8 40. 8 42. 9 54. 0 23. 4	33. 6 33. 5 12. 0 24. 5 32. 8 38. 2 50. 8 40. 0 53. 6 36. 0	33. 6 12. 2 25. 5 33. 1 44. 6 50. 9 50. 4 51. 8 21. 9	88, 5 36, 5 15, 4 27, 5 38, 7 40, 0 48, 1 40, 8 50, 1 25, 9	37. 7 18. 1 31. 1 39. 5 43. 6 47. 9
West South Central Arkansas, total Reporting age. Under 25 years 25 to 34 years 35 to 44 years 45 to 54 years 55 years and over 55 to 64 years 65 years and over Not reporting age.	89, 009 86, 446 2, 202 10, 041 19, 452 23, 438 30, 052 18, 285 12, 307 2, 564	112, 647 111, 577 4, 320 19, 774 27, 060 28, 328 31, 489 18, 904 12, 585 1, 070	106, 649 106, 488 4, 348 21, 890 26, 332 27, 720 18, 351 9, 378 101	94, 344 94, 009 3, 807 18, 707 22, 000 25, 940 22, 880 14, 574 8, 315	79, 275 (2) 3, 788 18, 489 22, 329 18, 208 16, 461	162, 681 147, 046 24, 847 38, 738 33, 502 30, 208 20, 651 14, 901 5, 750 4, 745	118, 221 118, 132 16, 040 33, 008 28, 705 25, 137 14, 216 0, 802 4, 324 1, 080	107, 266 100, 091 17, 550 34, 800 24, 156 19, 116 11, 363 8, 004 3, 209 275	79, 592 76, 122 10, 136 25, 514 17, 222 16, 967 9, 283 6, 501 2, 722 470	67, 695 (2) 8, 703 22, 903 16, 677 12, 653 6, 759	36. 7 36. 8 8. 3 21. 5 36. 6 43. 6 50. 6 55. 0 68. 1 34. 8	48. 4 48. 4 20. 3 87. 3 48. 8 52. 8 65. 5 74. 2 49. 1	49. 7 49. 7 19. 8 88. 5 51. 8 57. 6 70. 7 69. 3 73. 8 36. 0	54. 2 54. 3 27. 3 42. 4 56. 8 60. 5 71. 1 69. 0 75. 3 41. 6	53. 9 30. 3 44. 7 57. 2 59. 0 70. 9
Louisiana, total Reporting age Under 25 years 25 to 34 years 35 to 44 years 45 to 54 years 55 years and over 55 to 64 years 65 years and over Not reporting age	55, 159 51, 627 1, 244 6, 382 12, 462 14, 200 17, 249 10, 625 6, 624 1, 532	57, 254 56, 588 2, 090 9, 845 15, 032 14, 070 15, 551 9, 304 6, 247 666	52, 989 52, 850 1, 902 10, 653 14, 146 12, 259 13, 890 9, 050 4, 840 139	47, 393 47, 204 2, 058 0, 831 12, 082 11, 904 11, 380 0, 870 4, 510	35, 458 (2) 1, 601 8, 295 0, 946 7, 495 8, 061	107, 551 104, 266 16, 554 27, 477 24, 533 20, 037 15, 665 10, 925 4, 740 3, 285	77, 881 76, 043 10, 047 10, 428 20, 104 15, 000 11, 308 7, 214 4, 154 738	66, 607 66, 380 8, 007 10, 498 18, 069 10, 549 10, 197 6, 828 3, 360 227	65, 879 65, 601 8, 008 20, 387 15, 301 11, 979 9, 836 6, 375 3, 461 278	44, 247 (3) 4, 838 12, 970 11, 770 8, 170 6, 481	32. 9 33. 0 7. 0 18. 8 33. 5 41. 4 52. 2 49. 0 58. 1 31. 4	42, 8 42, 2 17, 2 83, 4 42, 4 47, 1 57, 5 56, 0 59, 8 46, 7	44. 0 44. 0 19. 0 35. 1 43. 6 53. 3 57. 3 56. 7 58. 6 35. 1	41. 8 41. 9 20. 3 32. 5 44. 1 49. 8 58. 7 51. 9	25. 6 39. 0 45. 8 47. 8 55. 4
Oklahoma,³ total Reporting age Under 25 years. 25 to 34 years. 35 to 44 years. 45 to 54 years. 55 years and over 55 to 64 years 65 years and over Not reporting age	77, 714 74, 743 1, 325 8, 214 16, 139 20, 007 29, 058 17, 983 11, 075 2, 971	93, 217 91, 883 3, 203 14, 530 23, 234 25, 710 25, 197 16, 909 8, 288 1, 334	85, 404 85, 213 3, 223 17, 671 24, 756 21, 190 18, 364 12, 723 5, 641	60, 636 60, 202 2, 703 15, 913 16, 857 13, 458 11, 301 7, 706 3, 505	9, 903 (2) 891 3, 198 2, 606 1, 943 1, 205	125, 329 121, 442 15, 183 31, 810 30, 038 24, 273 10, 538 13, 859 5, 079 3, 887	97, 836 96, 784 10, 871 20, 236 25, 877 18, 187 12, 614 9, 106 3, 508 1, 052	104, 187 103, 048 12, 472 32, 943 26, 257 19, 053 13, 223 10, 127 3, 096 180	48, 482 48, 269 4, 284 14, 413 13, 290 10, 101 6, 231 4, 580 1, 051	516 (2) 44 152 142 116 62 (2)	88. 1 87. 9 8. 0 20. 4 84. 3 45. 0 50. 7 50. 3 66. 0 43. 0	48. 6 48. 5 22. 6 33. 0 47. 1 58. 4 66. 4 64. 7 70. 1 55. 3	44, 9 44, 0 20, 4 84, 8 48, 4 52, 6 58, 0 55, 6 64, 4 48, 7	55, 6 55, 5 30, 5 52, 5 55, 9 57, 1 64, 5 63, 0 68, 0 67, 8	95. 0 95. 3 95. 5 94. 9 94. 4 95. 1

¹ These percentages are based on all farm operators reporting in each age group (including managers), for 1930, 1920, and 1910; while in 1900 and in 1890 they are based on the number of occupants of farm homes reporting in each age group. For further information, see fext discussion.

² Not shown in the census of 1890, as the number not reporting age was distributed among the soveral age groups.

³ Figures for 1900 include Indian Territory; those for 1890 are for Oklahoma Territory alone, no data being available for Indian Territory.

TABLE 10.—FARM OWNERS AND TENANTS, WITH RATIO OF OWNERS TO ALL OPERATORS, BY AGE, BY DIVISIONS AND STATES: 1890 TO 1930—Continued

		NUM	IBER OF O	WNERS		<u> </u>	מטא	ABER OF T	ENANTS						
DIVISION OR STATE AND AGE	Fa	rm operate	ors		ts of farm	Fa	rm operate	ors		ts of farm		O OF ERATOI			
	. 1930	1920	1910	1900	1890	1930	1920	1910	1900	1890	1930	1920	1910	1900	1890
West South Central—Contd. Texas, total Reporting age Under 25 years 25 to 34 years 35 to 44 years 45 to 54 years 55 years and over 55 to 64 years 65 years and over Not reporting age	190, 515 184, 564 3, 543 19, 980 42, 008 50, 272 68, 761 40, 741	201, 210 199, 165 5, 990 31, 335 50, 214 50, 905 60, 721 37, 348	195, 863 105, 467 6, 139 35, 300 49, 592 50, 973 53, 454 35, 922 17, 532	171, 975 171, 399 5, 320 30, 333 44, 021 48, 448 42, 677 26, 918	126, 314 (2) 3, 681 25, 400 35, 986 30, 572 30, 675	301, 660 292, 063 47, 226 81, 402 72, 146 53, 862 37, 427 20, 798 10, 629	232, 309 230, 019 34, 601 72, 675 58, 051 40, 133 24, 559 17, 007 7, 492	219, 575 218, 921 36, 750 75, 293 52, 450 32, 921 21, 507 15, 631 5, 876	167, 867 107, 034 20, 976 57, 098 30, 270 31, 962 17, 728 12, 341 5, 387	122, 468 (2) 13, 099 42, 235 32, 521 21, 720 12, 893	88, 4 38, 5 6, 9 10, 5 36, 5 48, 0 64, 5 60, 0 72, 2	46. 1 46. 1 14. 7 29. 0 46. 1 55. 6 70. 9 68. 4 75. 5	46. 9 46. 9 14. 2 31. 7 48. 3 60. 5 71. 1 69. 4 74. 7	50, 6 50, 6 20, 2 34, 7 53, 2 60, 3 70, 7 68, 6 74, 5	50, 8 21, 9 37, 6 52, 5 58, 5 70, 4
Not reporting age	28,020 5,951	23, 373 2, 045	396	15,769 576	(1)	9, 597	2, 290	654	833	(2)	37.7	46. 4	33.3	40. 9	
Montana, total	35, 353 34, 185 549 3, 854 9, 986 9, 955 9, 841 6, 208 3, 633 1, 163	50, 271 49, 668 1, 104 13, 413 14, 970 10, 450 9, 731 7, 139 2, 592 603	23, 365 23, 274 1, 519 5, 963 6, 275 5, 492 4, 025 2, 739 1, 286 91	11, 964 11, 936 319 2, 484 3, 901 2, 714 2, 518 1, 734 28	5, 578 (2) 150 1, 302 1, 524 1, 463 1, 043	11, 628 11, 235 2, 884 3, 457 2, 387 1, 702 1, 201 501 393	6, 507 6, 438 477 2, 259 1, 915 1, 126 602 504 158 69	2, 844 2, 326 178 795 646 470 231 170 61 18	1, 499 1, 406 104 402 478 271 181 129 52 3	803 (2) 55 354 216 141 97	74. 4 74. 5 30. 6 50. 6 73. 5 80. 0 84. 5 83. 0 87. 2 72. 3	87, 2 87, 2 66, 7 84, 1 87, 4 89, 1 92, 6 92, 3 93, 3 80, 5	89, 1 89, 2 87, 0 86, 3 89, 0 90, 5 93, 4 92, 8 94, 6 70, 5	88. 9 88. 0 75. 4 84. 3 89. 1 90. 0 93. 3 93. 1 93. 8 90. 3	86. 6 73. 0 79. 7 87. 0 91. 2 91. 5
Idaho, total Reporting age. Under 25 years. 25 to 34 years. 35 to 44 years. 45 to 54 years. 55 years and over. 55 to 64 years. 65 years and over. Not reporting age.	80, 512 29, 242 522 3, 478 7, 294 8, 206 9, 742 6, 025 3, 717 1, 270	34, 647 33, 830 988 7, 010 9, 673 8, 476 7, 683 5, 510 2, 173 817	27, 169 27, 105 1, 058 6, 252 7, 834 6, 829 5, 132 3, 593 1, 539 64	15, 085 14, 997 499 3, 567 4, 551 3, 231 3, 149 2, 094 1, 055 88	7, 083 (2) 264 1, 777 1, 097 1, 630 1, 415	10, 559 10, 128 884 2, 835 8, 030 2, 035 1, 344 954 390 431	6, 701 0, 587 033 2, 341 1, 863 1, 093 657 507 150 114	3, 188 3, 171 378 1, 111 826 543 313 246 67	1, 741 1, 737 139 534 500 338 226 158 68 4	914 (a) 83 823 233 151 124	73. 2 73. 3 36. 4 53. 9 69. 7 79. 2 87. 0 85. 3 89. 8 72. 2	89. 8 82. 2 58. 5 73. 0 82. 3 87. 0 91. 1 90. 7 92. 3 85. 5	88. 2 71. 0 83. 1 89. 3 01. 0 03. 5 02. 8 95. 4 73. 0	89. 7 89. 6 78. 2 87. 0 90. 1 90. 5 93. 3 93. 0 93. 7	88, 6 76, 1 84, 6 89, 6 91, 5 91, 9
Wyoming total Reporting age Under 25 years 25 to 34 years 35 to 44 years 45 to 54 years 55 years and over 55 to 64 years 65 years and over Not reporting age	12, 195 11, 741 241 1, 679 3, 486 3, 119 8, 216 2, 045 1, 171 454	18, 408 18, 163 465 8, 375 8, 798 2, 868 2, 657 1, 876 781 240	9, 779 9, 687 551 2, 602 2, 792 2, 170 1, 572 1, 077 495 92	5,065 5,056 197 1,231 1,715 1,099 814 608 206	2, 796 (?) 93 886 856 609 352	3, 520 3, 398 253 1, 002 1, 023 671 449 316 133 122	1, 968 1, 926 119 587 644 367 209 155 54	897 883 88 332 243 135 85 08 17	715 714 51 225 226 120 92 65 27	738 (3) 52 258 221 121 86	76. 2 76. 2 47. 3 61. 2 75. 8 81. 1 86. 0 85. 3 80. 0 75. 2	85, 1 85, 2 75, 5 82, 5 83, 3 86, 0 91, 8 91, 0 92, 5 82, 2	89. 0 80. 3 83. 2 85. 9 89. 8 91. 6 93. 5 95. 6 67. 2	87. 6 87. 6 70. 4 84. 5 88. 4 90. 2 80. 8 90. 3 88. 4	79. 1 04. 1 77. 4 79. 5 83. 4 80. 4
Colorado, total Reporting age Under 25 years 25 to 34 years 35 to 44 years 45 to 54 years 55 years and over 55 to 64 years 65 years and over Not reporting age	88, 426 86, 520 550 3, 888 0, 225 10, 076 12, 781 7, 812 4, 089 1, 906	45, 291 44, 590 1, 175 9, 205 11, 766 11, 048 11, 345 7, 830 8, 515 692	36, 993 36, 117 1, 778 7, 938 9, 253 9, 314 7, 834 5, 357 2, 477 876	17, 850 17, 709 372 2, 812 5, 323 4, 762 4, 530 3, 094 1, 436 51	15, 417 (²) 614 4, 055 4, 276 3, 604 2, 868	20, 692 10, 735 1, 786 5, 518 5, 655 3, 977 2, 799 2, 028 771 957	18, 768 13, 546 1, 167 4, 422 3, 903 2, 488 1, 566 1, 164 402 217	8, 390 8, 358 762 2, 684 2, 414 1, 610 882 054 228 32	6, 364 6, 346 340 1, 841 2, 011 1, 270 875 630 236 18	3, 761 (2) 204 1, 357 1, 051 680 400	64. 1 64. 1 23. 0 40. 5 61. 1 70. 9 81. 4 78. 7 80. 0 64. 8	75. 6 75. 6 48. 7 60. 3 74. 1 80. 6 87. 0 80. 2 88. 9 74. 1	80. 1 70. 8 68. 2 73. 1 77. 8 84. 0 88. 9 88. 1 90. 0 95. 0	73. 7 73. 7 52. 2 60. 4 72. 6 78. 8 83. 8 82. 9 73. 0	80, 4 69, 9 74, 9 80, 3 84, 0 87, 8
New Mexico, total Reporting age	24, 740 23, 882 020 8, 423 5, 905 5, 713 7, 712	25, 756 25, 419 908 4, 886 6, 189 6, 232 7, 144 4, 596 2, 548 337	33, 398 32, 982 2, 204 8, 122 8, 140 7, 131 7, 205 4, 901 2, 394 416	11, 469 11, 412 338 1, 976 3, 005 2, 893 3, 200 1, 950 1, 244 57	388 1, 735	6, 330 6, 103 054 1, 644 1, 601 1, 104 1, 010 603 317 227	3, 655 3, 596 335 951 911 741 658 458 200 59	1, 957 1, 940 154 524 530 414 324 242 82	1, 419 1, 407 04 384 387 281 201 188 73	1, 195 (2) 90 351 293 214 177	78. 8 78. 5 48. 1 60. 3 77. 8 81. 9 88. 0 80. 3 90. 5 84. 5	86, 8 86, 4 71, 5 81, 9 85, 9 88, 4 90, 9 90, 2 92, 2 82, 8	93. 6 93. 0 92. 4 93. 0 02. 8 93. 8 95. 3 94. 8 96. 3	89. 0 89. 0 78. 2 83. 7 88. 0 91. 1 92. 5 91. 2 94. 5 82. 6	83. 2 88. 7 90. 3 01. 7
Arizona, total Reporting age Under 25 years 25 to 34 years 35 to 44 years 45 to 54 years 55 years and over 55 to 64 years 65 years and over Not reporting age.	9,895 210	7, 869 7, 671 220 1, 439 2, 181 1, 910 1, 912 1, 288 624 198	8, 203 7, 060 285 1, 467 1, 903 1, 713 1, 092 1, 032 660 1, 143	6, 452 6, 445 376 1, 397 1, 669 1, 512 1, 491 938 553	1, 849 (2) 58 425 508 437 414	2, 381 2, 200 125 455 684 521 415 206 119	1, 801 1, 754 124 492 548 396 106 147 49	861 860 84 215 233 188 140 99 41	783 782 58 100 210 141 124 88 86 1	457 (*) 18 129 130 90 84	79. 7 78. 8 58. 5 71. 3 75. 5 80. 5 86. 3 84. 4 89. 4 86. 8	78, 9 79, 1 61, 4 71, 5 77, 5	88. 9 87. 4 75. 0 84. 8 87. 5 88. 4 91. 2 89. 9 93. 4 99. 4	89, 8 89, 8 80, 0 87, 5 88, 8 91, 5 92, 3 91, 4 93, 9 87, 5	80. 1 76. 3 76. 7 79. 6 82. 0 83. 1
Utah, total Reporting age. Under 25 years 25 to 34 years. 35 to 44 years. 45 to 54 years 55 years and over 55 to 64 years 65 years and over Not reporting age.	23, 608 22, 534 517 3, 405 5, 812 5, 787 7, 013 4, 436 2, 577 1, 074	22, 579 22, 212 792 4, 463 5, 862 5, 561 5, 534 3, 811 1, 723 367	19, 762 19, 730 604 3, 799 5, 487 5, 101 4, 739 3, 040 1, 699	17, 788 17, 721 394 3, 487 4, 972 3, 943 4, 925 2, 885 2, 040	2, 366 2, 730 2, 361 2, 997	3, 321 3, 162 406 1, 066 827 553 310 236 74 159	2, 787 2, 724 415 1, 007 733 367 202 156 46 63	1, 720 1, 711 820 087 355 217 132 07 35	1, 596 1, 580 207 572 404 245 158 104 54	1, 121 (3) 152 441 228 101 139	86. 9 87. 0 54. 4 75. 1 86. 0 90. 9 95. 2 94. 4	88. 0 88. 1 02. 6 80. 3 87. 9 93. 1 96. 7 97. 1 82. 8	91. 2 91. 3 64. 3 83. 6 93. 0 95. 0 96. 7	91. 8 91. 8 65. 0 85. 9 92. 5 94. 1 96. 9 96. 5	90. 6 67. 0 84. 3 92. 3 93. 6 95. 6

¹ These percentages are based on all farm operators reporting in each age group (including managers), for 1930, 1920, and 1910; while in 1900 and in 1890 they are based on the number of occupants of farm homes reporting in each age group. For further information, see text discussion.

² Not shown in the census of 1890, as the number not reporting age was distributed among the several age groups.

TABLE 10.—FARM OWNERS AND TENANTS, WITH RATIO OF OWNERS TO ALL OPERATORS, BY AGE, BY DIVISIONS AND STATES: 1890 TO 1930—Continued

		NU	IBER OF C	WNERS			NUM	iber of 1	ENANTS						
DIVISION OR STATE AND AGE	Fa	rm operate	ors		ts of farm mes	Fa	arm operate	ors		ts of farm mes			OWNEI RB 1 (PI		
	1980	1920	1910	1900	1890	1930	1920	1910	1900	1890	1930	1920	1910	1900	1890
Mountain—Continued															
Nevada, total Reporting age Under 25 years 25 to 34 years 35 to 44 years 45 to 54 years 55 years and over 55 to 64 years 65 years and over Not reporting age	2, 770 2, 615 34 285 649 747 900 576 324 155	2, 699 2, 626 54 450 784 677 652 405 247	2, 175 2, 163 50 406 579 530 592 355 237	1, 815 1, 806 35 209 412 457 033 375 258	1, 270 (*) 15 182 301 344 428	445 423 23 93 148 92 67 49 18 22	296 288 20 104 83 50 31 25 6	333 331 29 127 82 61 32 26 6	271 271 5 95 68 52 51 32	(2) 14 78 64 51 42	80. 8 80. 8 61. 6 67. 9 76. 7 84. 1 80. 4 88. 1 91. 8 76. 0	85. 3 85. 5 66. 7 76. 0 84. 6 88. 7 92. 5 90. 4 96. 1 81. 1	80, 9 80, 9 58, 1 68, 8 80, 9 84, 5 91, 5 90, 6 92, 9 75, 0	87. 0 87. 0 87. 5 73. 9 85. 8 80. 8 92. 5 92. 1 93. 1 100. 0	83. 9 51. 7 71. 4 82. 5 87. 1 91. 1
Pacivic					_										
Washington, total Reporting age Under 25 years 25 to 34 years 35 to 44 years 45 to 54 years 55 years and over 55 years and over 55 years and over Not reporting age	57, 588 55, 413 405 4, 250 11, 715 15, 575 23, 408 13, 293 10, 115 2, 175	52, 701 52, 052 830 6, 501 12, 715 14, 254 17, 662 11, 958 5, 704 640	47, 505 47, 303 1, 054 7, 905 12, 200 13, 902 12, 182 8, 317 3, 865	28, 016 27, 957 573 4, 465 8, 280 7, 195 7, 435 4, 740 2, 095	19, 620 (2) 641 4, 067 5, 632 4, 383 3, 097	12,078 11,550 574 2,854 3,622 2,584 1,916 1,308 608 528	12, 419 12, 235 952 4, 014 3, 090 2, 154 1, 425 1, 012 413 184	7,726 7,607 701 2,750 1,909 1,300 857 659 198 20	5, 532 5, 521 310 1, 408 1, 705 1, 131 847 590 257	4, 427 (2) 332 1, 500 1, 246 766 583	81, 2 81, 4 43, 1 57, 0 74, 8 84, 4 91, 6 90, 0 93, 7 77, 7	79, 5 70, 6 44, 2 60, 4 76, 0 85, 6 91, 7 91, 4 92, 4 74, 9	84. 5 84. 6 54. 6 72. 4 84. 4 90. 3 92. 5 91. 8 94. 2 78. 8	88. 6 83. 6 64. 9 76. 3 82. 4 86. 4 89. 8 88. 9 91. 3 84. 3	81. 6
Oregon, total	44, 521 42, 857 385 8, 692 9, 675 11, 500 17, 005 10, 040 7, 565 1, 064	89, 863 30, 203 674 5, 655 9, 682 10, 400 12, 882 8, 472 4, 410 570	87, 796 37, 686 910 6, 107 9, 785 10, 580 10, 303 6, 617 8, 680	28, 638 28, 597 572 4, 305 7, 649 6, 920 9, 151 5, 395 3, 756 41	22, 503 (2) 590 4, 599 5, 668 5, 274 6, 372	0,790 0,368 472 2,248 2,807 2,161 1,095 1,098 507 422	9, 427 0, 200 607 3, 011 2, 676 1, 015 1, 201 923 308 137	6, 869 6, 838 601 2, 294 1, 830 1, 227 886 036 250 21	7, 118 7, 111 370 2, 005 2, 158 1, 404 1, 174 786 388 7	5, 136 (2) 288 1, 772 1, 410 958 609	80, 7 80, 9 43, 2 00, 6 76, 3 83, 1 90, 4 80, 2 92, 0 76, 9	79. 4 70. 4 47. 3 63. 5 76. 8 85. 2 90. 0 89. 1 91. 6 78, 1	83. 1 83. 1 57. 2 70. 5 82. 6 88. 4 91. 3 90. 3 93. 0 74. 5	80. 1 80. 1 60. 7 68. 2 78. 0 83. 1 88. 6 87. 3 90. 6 85. 4	81. 4 07. 2 72. 2 80. 0 84. 6 90. 1
California, total Reporting ago. Under 25 years. 25 to 34 years. 35 to 44 years. 45 to 54 years. 55 years and over. 55 to 64 years. 65 years and over. Not reporting ago.	108, 506 97, 212 7, 445 21, 239 27, 528 40, 224 23, 773 16, 451 6, 204	87, 580 85, 945 1, 370 11, 901 20, 784 23, 972 28, 812 18, 989 10, 123 1, 035	66, 632 66, 304 977 8, 017 16, 351 18, 863 22, 106 12, 977 0, 120 328	51, 093 50, 886 528 5, 701 11, 817 12, 014 20, 736 10, 803 0, 033 207	42, 252 (*) 707 6, 100 9, 031 10, 242 16, 082	24, 402 22, 775 940 5, 040 7, 486 5, 640 3, 669 2, 623 1, 046 1, 027	25, 141 24, 505 1, 246 7, 224 8, 507 4, 825 2, 703 2, 008 605 636	18, 148 18, 053 1, 142 5, 593 5, 496 3, 488 2, 334 1, 649 95	18, 212 18, 140 676 4, 884 5, 650 3, 622 3, 814 2, 123 1, 101 66	13, 282 (2) 740 4, 207 3, 599 2, 418 2, 318	76, 8 76, 7 41, 0 54, 8 69, 0 78, 1 89, 0 87, 1 91, 8 71, 0	74. 4 74. 6 48. 3 56. 0 67. 3 80. 3 89. 1 87. 0 91. 4 67. 8	75. 5 75. 6 42. 2 55. 4 71. 5 81. 7 88. 0 86. 5 01. 7 63. 8	73. 7 73. 7 43. 9 54. 2 67. 7 76. 8 86. 2 83. 6 80. 3 75. 8	78, 1 51. 0 59. 2 71. 5 80. 9 87. 4

¹ These percentages are based on all farm operators reporting in each age group (including managers), for 1930, 1920, and 1910; while in 1900 and in 1800 they are based on the number of occupants of farm homes reporting in each age group. For further information, see text discussion.

¹ Not shown in the consus of 1890, as the number not reporting age was distributed among the several age groups.

AGRICULTURE

TABLE 11.—CROPPERS IN THE SOUTH, CLASSIFIED BY AGE AND COLOR, BY DIVISIONS AND STATES, 1930
["White" includes Mexicans and Hindus. "Colored" includes Negroes, Indians, Chinese, Japanese, and all other nonwhite races]

, i				N	UMBER					PI	er cent	DISTRI	BUTION	BY AG	E 1
DIVISION AND STATE				Rej	porting age				Not re-	Under	25 to 34	35 to 44	45 to 54	55 to 64	65 yea
,	Total	Total	Under 25 years	25 to 34 years	35 to 44 years	45 to 54 years	55 to 64 years	65 years and over	porting age	25 years	years	yours	yoars	yours	and
					ALL CROPI	ers.									
The South	776, 278	747, 984	153, 340	208, 670	163, 106	131, 566	65, 151	26, 151	28, 294	20. 5	27. 9	21.8	17. 6	8,7	3
EOGRAPHIC DIVISIONS:												1			
South Atlantic	244, 658	234, 371	40, 641	61,790	54, 564	44, 945	23, 273	9, 158	10, 287	17. 3	26. 4	23, 3	10.2	9, 9] 3
East South Central	280,981	271, 530	59, 264	78, 033	50, 194	45, 661	22, 608	9,770	9,451	21.8	28.7	20.7	16.8	8.3	1 8
West South Central	250, 630	242, 083	53, 435	68, 847	52, 348	40, 960	19, 270	7, 223	8, 556	22. 1	28. 4	21. 6	16, 9	8, 0	1
													(====================================		: same
OUTH ATLANTIC:	225	010	81	E17		46	25	8	1 6	14. 2	26. 0	23. 7	21.0	11.4	ļ
Dolaware	,	219 1,539	144	57 453	52 428	817	134	63	107	9.4	20. 0	27. 8	20.0	8.7	
Maryland	1,040	1,000	144	403	428	91/	104	08	101	U. 4	20.4	"1.0	40.0	1 %	1
District of Columbia	17 029	10 414	0.059	4 non	9 000	0 000	LOG F	662	839	10 7	28. 2	23. 6	17.7	8.5	
Virginia	17, 253	16,414	2, 953	4,627	3,869	2,000	1,394	85	839	18.0	25. 2	24.8	10.0	1	ı
West Virginia		1,768	205 11, 888	490	438 14, 972	336	214	2,176		11. 6 18. 2	27.7	21.8	17.6	12, 1	l
		65, 418	II ' "	19, 247		11, 525	5, 610		3, 673						
South Oarolina		46, 901	8, 014	11,724	11,794	8, 659	4,710	1,994	2,038	17. 1	25.0	25. 1	18.5	10.1	l
Georgia		07, 552	16, 821	24, 034	21,839	20, 147	10, 704	4,007	3,302	17. 2		22.4	20.7	11.0	1
Florida	4,816	4, 560	585	1,158	1, 172	1,006	478	163	256	12, 8	25, 4	25. 7	22. 1	10.4	
AST SOUTH CENTRAL:	00.050			0 500	0.00#	4 010	0.00	1 000	1		00.1	01 11	1		1
Kentucky	30, 250	28, 004	6, 447	8,720	6, 805	4, 213	2, 221	1,079	1,256	22. 2	30.1	21.7	14.5	7.7	
Tennessee	50, 304	48, 354	10, 342	13,928	10, 232	8,003	4, 186	1,603	1,950	21, 4	28, 8	21, 2	10.7		
Alabama		63, 241	12,004	17,779	12,068	12, 933	5, 209	2, 258	1,893	20. 5		19. 1	20. 5	1	i
Mississippi	135, 293	130, 941	29, 481	37, 597	27, 589	20, 452	10, 992	4,830	4, 352	22. 5	28, 7	21, 1	15. 6	8, 4	1
VEST SOUTH CENTRAL:	P. F. 004	70 470	15 800	00.054	15 050	10.00	0.000	0.101	0.040		00.0		1.00	1	1
Arkansas		72, 676	15, 568	20, 854	15, 253	13, 221	6,099	2, 181	2,858	21. 4		21.0			1
Louisiana		47, 801	10, 539	13, 751	10, 262	7, 649	8, 934	1,666		22. 0					
Oklahoma	1 '	20, 392	4, 219	5, 686	4, 681	3, 627	1,084	495	663	20, 7	27. 0	23, 0	17, 8	8, 3	1
				1 20 050		10 400	7 552	1 0 001	9 009	00 0	ിരാജ	1 01 0	100) +y g	1
Texas	105, 122	101, 214	23, 100	20,056	22, 152	16, 463	7, 553	2, 881	3,908	22, 8	28. 7	21. 0	16.3	7.5	
Texas	. 100, 122	101, 214	23, 109		WHITE CRO	<u> </u>	7, 553	2, 881	3,908	22. 8	28. 7	21. 0	16.3	7. 5]
Texas The South	383, 381	369, 771	82, 847		1	<u> </u>	27, 435	2, 881	3, 908	22, 8	1	21.0	16.1		
The South			1	1	WHITE CRO	PPERS	1		<u> </u>		1	1	1		
The South	383,381	369,771	82, 847	109, 543	80, 172	59, 670	27, 435	10, 104	13, 610	82.4	29. 6	21.7	16.1	7. 4.	
The South	383, 381	369, 771	82, 847	109, 543	80, 172	59, 670 10, 403	27, 435	10, 104	13, 610	20, 0	29. 6	23.0	16, 1	7. 4.	in the second
The South	383, 381 120, 487 180, 742	369, 771 116, 064 126, 138	82, 847 23, 201 29, 877	109, 543 34, 119 38, 659	80, 172 26, 684 25, 849	59, 670 19, 493 19, 501	27, 435 9, 129 8, 805	10, 104 3, 438 3, 447	13, 610 4, 423 4, 604	20, 0 23, 7	29. 6 29. 4 80. 6	21. 7 23. 0 20. 5	16. 1 16. 8 16. 5	7. 4.	
The South	383, 381	369, 771	82, 847	109, 543	80, 172	59, 670 10, 403	27, 435	10, 104	13, 610	20. 0	29. 6	21. 7 23. 0 20. 5	16. 1 16. 8 15. 5	7. 4.	
The South	383, 381 120, 487 180, 742	369, 771 116, 064 126, 138	82, 847 23, 201 29, 877	109, 543 34, 119 38, 659	80, 172 26, 684 25, 849	59, 670 19, 493 19, 501	27, 435 9, 129 8, 805	10, 104 3, 438 3, 447	13, 610 4, 423 4, 604	20, 0 23, 7	29. 6 29. 4 80. 6	21. 7 23. 0 20. 5	16. 1 16. 8 16. 5	7. 4.	
The South	385, 381 120, 487 180, 742 132, 152	369, 771 116, 064 126, 138	82, 847 23, 201 29, 877	109, 543 34, 119 38, 659	80, 172 26, 684 25, 849	59, 670 19, 493 19, 501	27, 435 9, 129 8, 805	10, 104 3, 438 3, 447	13, 610 4, 423 4, 604	20, 0 23, 7	29. 6 29. 4 80. 0 28. 8	21. 7 23. 0 20. 5	16. 1 16. 8 15. 5 16. 2	7. 4. 7. 9 7. 0 7. 4	A Property of the Control of the Con
The South	383, 391 120, 487 130, 742 132, 152	369, 771 116, 004 120, 138 127, 509	82, 847 23, 201 29, 877 29, 769	109, 543 34, 119 38, 659 36, 765	80, 172 26, 684 25, 840 27, 639	59, 670 19, 403 19, 501 20, 676	9, 129 8, 805 9, 501	3, 438 3, 447 3, 219	13, 610 4, 423 4, 604 4, 583	20. 0 23. 7 23. 3	29. 6 29. 4 80. 0 28. 8	23. 0 20. 5 21. 7	16. 1 16. 8 15. 5 16. 2	7. 4. 7. 9. 7. 0 7. 4	
The South	383, 381 120, 487 130, 742 132, 152	369, 771 116, 004 126, 138 127, 560	82, 847 23, 201 29, 877 29, 769	109, 543 34, 119 38, 659 36, 765	80, 172 26, 684 25, 849 27, 639	59, 670 19, 403 19, 501 20, 676	27, 435 9, 129 8, 805 9, 601	10, 104 3, 438 3, 447 3, 219	13, 610 4, 423 4, 604 4, 583	20. 0 23. 7 23. 3	29. 6 29. 4 80. 0 28. 8	23. 0 20. 5 21. 7	16. 1 16. 8 15. 5 16. 2	7. 4. 7. 9. 7. 0 7. 4	Section 1
The South	383, 391 120, 487 180, 742 132, 152	369, 771 116, 004 120, 138 127, 569	82, 847 23, 201 29, 877 29, 769	109, 543 34, 119 38, 659 36, 765	80, 172 26, 684 25, 849 27, 639 36 277	59, 970 10, 403 19, 501 20, 676	27, 435 9, 129 8, 805 9, 601	10, 104 3, 438 3, 447 3, 219	13, 610 4, 423 4, 604 4, 583	20. 0 23. 7 23. 3	29. 6 20. 4 80. 6 28. 8 30. 4 31. 0	21. 7 23. 0 20. 5 21. 7 22. 4 28. 0	16. 1 16. 8 15. 5 16. 2 18. 0 18. 2	7. 4. 7. 9. 3 7. 3	
The South	383, 381 120, 487 130, 742 132, 152 165 1, 049 10, 456 1, 811	369, 771 116, 004 126, 138 127, 560 161 990 	82, 847 23, 201 29, 877 29, 769	109, 543 34, 119 38, 659 36, 765	80, 172 26, 684 25, 849 27, 639	59, 970 10, 403 19, 501 20, 076	27, 435 9, 129 8, 805 9, 501 15 72	10, 104 3, 438 3, 447 3, 219 6 33	13, 610 4, 423 4, 604 4, 583 4 59	20. 0 23. 7 23. 3 16, 1 11. 3	29. 6 20. 4 80. 6 28. 8 30. 4 31. 0	23. 0 20. 5 21. 7 22. 4 28. 0	16. 1 16. 8 16. 5 16. 2 18. 0 18. 2	7. 4. 7. 9 7. 0 7. 4 9. 3 7. 3	20 minutes
The South LEGGRAPHIC DIVISIONS: South Atlantic East South Central West South Central OUTH ATLANTIC: Dolaware Maryland District of Columbia Virginia West Virginia North Carolina	383, 391 120, 487 130, 742 132, 152 165 1, 049 10, 456 1, 811 34, 286	369, 771 116, 064 126, 138 127, 569 161 990 10, 021	82, 847 23, 201 29, 877 29, 769 26 112	34, 119 38, 059 36, 765 49 810	80, 172 26, 684 25, 849 27, 639 36 277 2, 226	59, 670 10, 403 10, 501 20, 676 20 180	27, 435 9, 120 8, 805 9, 501 15 72	10, 104 3, 438 3, 447 3, 219 6 33	13, 610 4, 423 4, 604 4, 583 4 59	20. 0 23. 7 23. 3 16. 1 11. 3	29. 6 29. 4 80. 6 28. 8 30. 4 31. 0 30. 6 27. 7	23. 0 20. 5 21. 7 22. 4 28. 0 22. 2 24. 9	16. 1 16. 8 16. 5 16. 2 18. 0 18. 2	7. 4. 7. 9 7. 0 7. 4 9. 3 7. 8 12. 0	
The South	383, 391 120, 487 130, 742 132, 152 165 1, 049 10, 456 1, 811 34, 286	369, 771 116, 004 126, 138 127, 560 161 990 	23, 201 20, 877 29, 769 26 112 1, 981 204	109, 543 34, 119 38, 659 36, 765. 49 310 3,004 484	80, 172 26, 684 25, 840 27, 639 36 277 2, 226 434	59, 670 19, 403 19, 501 20, 676 1, 578 331	27, 435 9, 129 8, 805 9, 601 15 72 786 210	10, 104 3, 438 3, 447 3, 219 0 33 386 83 909	13, 610 4, 423 4, 604 4, 583 4 59 435 65 1, 537	20. 0 23. 7 23. 3 16. 1 11. 3 19. 8 11. 7	29. 6 29. 4 80. 0 28. 8 30. 4 31. 0 30. 6 27. 7 31. 6	21. 7 23. 0 20. 5 21. 7 22. 4 28. 0 21. 8	16, 1 16, 8 15, 5 16, 2 18, 0 18, 2 15, 7 19, 0 15, 5	7. 4. 7. 0. 7. 0. 7. 4 9. 3 7. 3 7. 8 12. 0 7. 1	
The South	120, 487 130, 742 132, 152 105 1, 049 10, 456 1, 811 34, 286 17, 803 51, 404	369, 771 116, 064 126, 138 127, 560 161 990 10, 021 1, 746 32, 740	23, 201 29, 877 29, 769 26 112 1, 981 204 6, 954	109, 543 34, 119 38, 659 36, 705 49 316 3, 004 484 10, 338	80, 172 26, 684 25, 840 27, 639 36 277 2, 226 434 7, 139 4, 095	59, 970 19, 403 19, 501 20, 670 180 1, 578 331 5, 076	27, 435 9, 129 8, 805 9, 601 15 72 786 210 2, 333	10, 104 3, 438 3, 447 3, 219 6 33 386 83 909 406	13, 610 4, 423 4, 604 4, 583 4 59 435 65 1, 537	20. 0 23. 7 23. 3 16, 1 11. 3 19. 8 11. 7 21. 2	29. 4 80. 6 28. 8 30. 4 31. 0 30. 6 27. 7 31. 6 28. 7	23. 0 20. 5 21. 7 22. 4 28. 0 21. 8 21. 8 21. 8	16. 1 16. 8 16. 5 16. 2 18. 0 18. 2 15. 7 19. 0 16. 5 16. 3	7. 4. 7. 0 7. 0 7. 4 9. 3 7. 3 12. 0 7. 1 7. 5	
The South EOGRAPHIC DIVISIONS: South Atlantic. East South Central West South Central OUTH ATLANTIC: Dolaware. Maryland District of Columbia Virginia West Virginia North Carolina South Carolina Georgia Florida.	120, 487 130, 742 132, 152 105 1, 049 10, 456 1, 811 34, 286 17, 803 51, 404	369, 771 116, 064 120, 138 127, 569 161 990 10, 021 1, 746 32, 740 17, 285	23, 201 29, 877 29, 769 26 112 1, 981 204 6, 954 3, 628	34, 119 38, 659 36, 765 49 816 3, 004 484 10, 338 4, 960	80, 172 26, 684 25, 840 27, 639 36 277 2, 226 434 7, 139 4, 095	59, 070 10, 403 19, 501 20, 070 180 1, 578 381 5, 076 2, 817	27, 435 9, 120 8, 805 9, 501 15 72 786 210 2, 333 1, 289	10, 104 3, 438 3, 447 3, 219 6 33 386 83 909 406 1, 429	13, 610 4, 423 4, 604 4, 583 4 59 435 65 1, 537 608 1, 542	20. 0 23. 7 23. 3 16. 1 11. 3 11. 7 21. 2 21. 0	29. 6 20. 4 30. 0 28. 8 30. 4 31. 0 30. 6 27. 7 31. 6 28. 7 28. 7	21. 7 23. 0 20. 5 21. 7 22. 4 28. 0 21. 8 22. 2 24. 9 21. 8 23. 7 23. 4	16. 1 16. 8 15. 5 16. 2 18. 0 18. 2 16. 7 19. 0 16. 5 16. 3 17. 7	7. 4. 7. 9. 7. 3. 7. 8. 12. 0. 7. 1. 7. 5. 8. 2.	
The South	120, 487 130, 742 132, 152 165 1, 049 10, 456 1, 811 34, 286 17, 803 51, 404 3, 423	369, 771 116, 064 120, 138 127, 569 161 990 10, 021 1, 746 32, 740 17, 285 49, 862	23, 201 20, 877 20, 769 26 112 1, 981 204 6, 954 3, 628 9, 841	34, 119 38, 659 36, 765 49 816 3, 004 484 10, 338 4, 900 14, 032	80, 172 26, 684 25, 849 27, 639 36 277 2, 226 434 7, 139 4, 095 11, 647	59, 670 10, 403 19, 501 20, 676 1, 578 331 5, 070 2, 817 8, 811	9, 120 8, 805 9, 501 15 72 786 210 2, 333 1, 289 4, 102	10, 104 3, 438 3, 447 3, 219 6 33 386 83 909 406 1, 429	13, 610 4, 423 4, 604 4, 583 4 59 435 65 1, 537 608 1, 542	20. 0 23. 7 23. 3 16. 1 11. 3 19. 8 11. 7 21. 2 21. 0 10. 7	20. 6 20. 4 30. 6 28. 8 30. 4 31. 0 30. 6 27. 7 31. 6 28. 7 28. 7 28. 7	21. 7 23. 0 20. 5 21. 7 22. 4 28. 0 21. 8 22. 2 24. 9 21. 8 23. 7 23. 4	16. 1 16. 8 15. 5 16. 2 18. 0 18. 2 16. 7 19. 0 16. 5 16. 3 17. 7	7. 4. 7. 9. 7. 3. 7. 8. 12. 0. 7. 1. 7. 5. 8. 2.	
The South EOGRAPHIC DIVISIONS: South Atlantic East South Central West South Central OUTH ATLANTIC: Delaware Maryland District of Columbia Virginia West Virginia North Carolina South Carolina Georgia Florida AST SOUTH CENTRAL: Kentucky	120, 487 130, 742 132, 152 165 1, 049 10, 456 1, 811 34, 286 17, 803 51, 404 3, 423 27, 134	369, 771 116, 064 126, 138 127, 560 161 990 10, 021 1, 746 32, 740 17, 285 40, 862 3, 250 26, 029	23, 201 20, 877 20, 769 26 112 1, 981 204 6, 954 3, 628 9, 841	34, 119 38, 659 36, 765. 49 316 3, 004 484 10, 338 4, 900 14, 032 876	80, 172 26, 684 25, 840 27, 639 36 277 2, 226 434 7, 139 4, 095 11, 647 830	59, 670 10, 403 19, 501 20, 676 1, 578 331 5, 070 2, 817 8, 811	9, 120 8, 805 9, 501 15 72 786 210 2, 333 1, 289 4, 102	3, 438 3, 447 3, 219 6 33 386 83 909 406 1, 429 96	4, 423 4, 604 4, 583 4 59 435 05 1, 537 008 1, 542 173	20. 0 23. 7 23. 3 16. 1 11. 3 19. 8 11. 7 21. 2 21. 0 10. 7	29. 6 29. 4 80. 6 28. 8 30. 4 31. 0 30. 6 27. 7 31. 6 28. 7 28. 1 27. 0	23. 0 20. 5 21. 7 22. 4 28. 0 21. 8 23. 7 23. 4 25. 5	16, 1 16, 8 16, 5 16, 2 18, 0 18, 2 16, 7 19, 0 15, 5 16, 3 17, 7 20, 6	7. 4. 7. 0 7. 0 7. 4 9. 3 7. 3 12. 0 7. 1 7. 5 8. 2 9. 0	
The South LEOGRAPHIC DIVISIONS: South Atlantic. East South Central West South Central OUTH ATLANTIC: Dolaware Maryland. District of Columbia Virginia West Virginia North Carolina South Carolina Georgia Florida CAST SOUTH CENTRAL: Kentucky Tonnessee.	120, 487 130, 742 132, 152 165 1, 049 10, 456 1, 811 34, 286 17, 803 51, 404 3, 423 27, 134 33, 745	116, 004 126, 138 127, 569 161 990 10, 021 1, 740 32, 740 17, 285 40, 862 3, 250	23, 201 20, 877 29, 769 26 112 1, 981 204 6, 954 3, 628 9, 841 455	34, 119 38, 659 36, 765. 49 316 3, 004 484 10, 338 4, 900 14, 032 876	80, 172 26, 684 25, 840 27, 639 36 277 2, 226 434 7, 139 4, 095 11, 647 830	19, 403 19, 501 20, 670 180 1, 578 331 5, 070 2, 817 8, 811 671 3, 640	27, 435 9, 129 8, 805 9, 601 15 72 786 210 2, 333 1, 289 4, 102 322	10, 104 3, 438 3, 447 3, 219 6 33 386 83 909 406 1, 429 96	4, 423 4, 604 4, 583 4 59 435 65 1, 537 608 1, 642 173 1, 105	20. 0 23. 7 23. 3 16. 1 11. 3 19. 8 11. 7 21. 2 21. 0 10. 7 14. 0	20. 6 20. 4 80. 6 28. 8 30. 4 31. 0 30. 6 27. 7 31. 6 28. 7 21. 0 30. 0	23. 0 20. 5 21. 7 22. 4 28. 0 21. 8 23. 7 23. 4 25. 5	16, 1 16, 8 15, 5 16, 2 18, 0 18, 2 15, 7 19, 0 16, 3 17, 7 20, 6 14, 0	7. 4. 7. 9. 7. 0. 7. 4 9. 3 7. 3 12. 0 7. 1 7. 5 8. 2 9. 9	
The South EOGRAPHIC DIVISIONS: South Atlantic East South Central West South Central OUTH ATLANTIC: Dolaware Maryland District of Columbia Virginia West Virginia North Carolina South Carolina Georgia Florida Horden	120, 487 130, 742 132, 152 105 1, 049 10, 456 1, 811 34, 286 17, 803 51, 404 3, 423 27, 134 33, 745 37, 562	369, 771 116, 064 126, 138 127, 560 161 990 10, 021 1, 746 32, 740 17, 285 40, 862 3, 250 26, 029	23, 201 29, 877 29, 769 26 112 1, 981 204 6, 954 3, 628 9, 841 455 6, 074	34, 119 38, 659 36, 765 49 316 3, 004 484 10, 338 4, 900 14, 032 876 8, 040 9, 878	80, 172 26, 684 25, 849 27, 639 36 277 2, 226 434 7, 130 4, 095 11, 647 830 5, 533 6, 992	59, 670 10, 403 19, 501 20, 676 1, 578 331 5, 076 2, 817 8, 811 671 3, 040 5, 119	27, 435 9, 120 8, 805 9, 601 15 72 786 210 2, 333 1, 289 4, 102 322 1, 852	10, 104 3, 438 3, 447 3, 219 6 33 386 83 909 406 1, 429 96 800 862	4, 423 4, 604 4, 583 4 59 435 65 1, 537 608 1, 542 173 1, 105 1, 292	20. 0 23. 7 23. 3 16. 1 11. 3 19. 8 11. 7 21. 2 21. 0 10. 7 14. 0	29. 6 20. 4 80. 0 28. 8 30. 4 31. 0 30. 6 27. 7 31. 6 28. 7 28. 1 27. 0 30. 0 90. 4	21. 7 23. 0 20. 5 21. 7 22. 4 28. 0 21. 8 23. 7 23. 4 25. 5	16. 1 16. 8 15. 5 16. 2 18. 0 18. 2 15. 7 19. 0 16. 5 16. 3 17. 7 20. 6 14. 0 15. 8	7. 4. 7. 9. 3 7. 3 7. 8 12. 0 7. 1 7. 5 8. 2 9. 0 7. 1 7. 5 8. 2 9. 3	
The South BEOGRAPHIC DIVISIONS: South Atlantic. East South Central West South Central OUTH ATLANTIC: Dolaware Maryland District of Columbia Virginia West Virginia North Carolina South Carolina Georgia Florida EAST SOUTH CENTRAL: Kentucky Tonnessee.	120, 487 130, 742 132, 152 105 1, 040 10, 456 1, 811 34, 286 17, 803 51, 404 3, 423 27, 184 33, 745 37, 562	10, 021 1, 746 369, 771 10, 021 1, 746 32, 740 11, 285 40, 862 3, 250 26, 029 32, 453	23, 201 29, 877 29, 769 26 112 1, 981 204 6, 954 3, 628 9, 841 455 6, 074 7, 171 8, 474	34, 119 38, 659 36, 765 49 816 3, 004 484 10, 338 4, 900 14, 032 876 8, 040 9, 878	26, 684 25, 849 27, 639 36 277 2, 226 434 7, 139 4, 095 11, 647 830 5, 533 6, 992 7, 158	59, 670 10, 403 10, 501 20, 676 20 180 1, 578 331 5, 070 2, 817 8, 811 671 3, 040 6, 119 6, 308	27, 435 9, 120 8, 805 9, 801 15 72 786 210 2, 333 1, 289 4, 102 322 1, 852 2, 431	10, 104 3, 488 3, 447 3, 219 6 33 886 83 909 406 1, 429 96 802 800	4, 423 4, 604 4, 583 4 59 435 65 1, 537 608 1, 642 173 1, 105 1, 292 1, 083	22. 4 20. 0 23. 7 23. 8 16. 1 11. 3 19. 8 11. 7 21. 2 21. 0 10. 7 14. 0 23. 3 22. 1 23. 2	29. 6 20. 4 30. 6 28. 8 30. 4 31. 0 27. 7 31. 6 28. 7 28. 1 27. 0 30. 4 30. 0 30. 0	23. 0 20. 5 21. 7 22. 4 28. 0 21. 8 23. 4 25. 5 21. 3 21. 5	16. 1 16. 8 15. 5 10. 2 18. 0 18. 2 15. 7 19. 0 16. 5 10. 3 17. 7 20. 6 14. 0 15. 8 17. 7	7. 4. 7. 9. 3 7. 3 7. 8 12.0 7. 1 7. 8 12.0 7. 1 7. 5 8. 2 9. 9 7. 1 7. 5 8. 2 9. 0 9. 7 9. 7 9. 7 9. 7 9. 7 9. 7 9. 7 9. 7	
The South decorathic divisions: South Atlantic East South Central West South Central OUTH ATLANTIC: Delaware Maryland District of Columbia Virginia West Virginia North Carolina South Carolina Georgia Florida CAST SOUTH CENTRAL: Kentucky Tennessee Alabama Mississippi	120, 487 130, 742 132, 152 165 1, 049 10, 456 1, 811 34, 286 17, 803 51, 404 3, 423 27, 134 33, 745 37, 562 32, 301	116, 064 120, 138 127, 569 161 990 10, 021 1, 746 32, 740 17, 285 40, 862 3, 250 26, 020 32, 453 36, 479	23, 201 29, 877 29, 769 26 112 1, 981 204 6, 954 3, 628 9, 841 455 6, 074 7, 171 8, 474	34, 119 38, 659 36, 765. 49 316. 3, 064 484 10, 338 4, 000 14, 032 876 8, 040 9, 878 11, 153	26, 684 25, 849 27, 639 36 277 2, 226 434 7, 139 4, 095 11, 647 830 5, 533 6, 992 7, 158	59, 670 10, 403 10, 501 20, 676 20 180 1, 578 331 5, 070 2, 817 8, 811 671 3, 040 6, 119 6, 308	9, 120 8, 805 9, 501 15 72 780 210 2, 333 1, 289 4, 102 322 1, 852 2, 481 2, 396	10, 104 3, 488 3, 447 3, 219 6 33 886 83 909 406 1, 429 96 802 800	4, 423 4, 604 4, 583 4 59 435 65 1, 537 608 1, 642 173 1, 105 1, 292 1, 083	22. 4 20. 0 23. 7 23. 8 16. 1 11. 3 19. 8 11. 7 21. 2 21. 0 10. 7 14. 0 23. 3 22. 1 23. 2	29. 6 20. 4 80. 6 28. 8 30. 4 31. 0 27. 7 31. 6 28. 1 27. 0 30. 9 30. 4 30. 0 30. 0	23. 0 20. 5 21. 7 22. 4 28. 0 21. 8 23. 4 25. 5 21. 3 21. 5	16. 1 16. 8 15. 5 16. 2 18. 0 18. 2 15. 7 19. 0 16. 5 16. 3 17. 7 20. 6 14. 0 15. 8 17. 7	7. 4. 7. 9. 3 7. 3 7. 8 12.0 7. 1 7. 8 12.0 7. 1 7. 5 8. 2 9. 9 7. 1 7. 5 8. 2 9. 0 9. 7 9. 7 9. 7 9. 7 9. 7 9. 7 9. 7 9. 7	
The South BEOGRAPHIC DIVISIONS: South Atlantic. East South Central West South Central OUTH ATLANTIC: Dolaware Maryland District of Columbia Virginia West Virginia North Carolina Georgia Florida EAST SOUTH CENTRAL: Kentucky Tonnessee Alabama	120, 487 130, 742 132, 152 165 1, 049 10, 456 1, 811 34, 286 17, 803 51, 404 3, 423 27, 134 33, 745 37, 562 32, 301	116, 064 120, 138 127, 569 161 990 10, 021 1, 746 32, 740 17, 285 40, 862 3, 250 26, 020 32, 453 36, 479	23, 201 29, 877 29, 769 26 112 1, 981 204 6, 954 3, 628 9, 841 455 6, 074 7, 171 8, 474	34, 119 38, 659 36, 765. 49 316. 3, 064 484 10, 338 4, 000 14, 032 876 8, 040 9, 878 11, 153	26, 684 25, 840 27, 639 36 277 2, 226 434 7, 180 4, 005 11, 647 830 5, 533 6, 902 7, 158 6, 166	19, 403 19, 501 20, 076 180 1, 578 331 5, 076 2, 817 8, 811 671 3, 040 5, 119 6, 308 4, 344	27, 435 9, 129 8, 805 9, 601 15 72 786 210 2, 333 1, 289 4, 102 322 1, 852 2, 431 2, 396 2, 126	3, 438 3, 447 3, 219 6 33 386 83 009 406 1, 429 06 802 900 795	4, 423 4, 604 4, 583 4 59 435 05 1, 537 608 1, 542 173 1, 105 1, 292 1, 083 1, 124	22. 4 20. 0 23. 7 23. 8 16. 1 11. 3 19. 8 11. 7 21. 2 21. 0 10. 7 14. 0 23. 3 22. 1 23. 2	20. 6 20. 4 80. 6 28. 8 30. 4 31. 0 30. 6 27. 7 31. 6 28. 7 28. 1 27. 0 30. 9 30. 4 30. 6 30. 8	22. 4 28. 0 20. 5 21. 7 22. 4 28. 0 21. 8 23. 7 23. 4 25. 5 21. 5 10. 0 10. 8	16. 1 16. 8 16. 5 16. 2 18. 0 18. 2 15. 7 10. 0 16. 3 17. 7 20. 6 14. 0 15. 8 17. 8 13. 0	7. 4. 7. 0 7. 0 7. 4 9. 3 7. 3 12. 0 7. 1 7. 5 8. 2 9. 0 7. 1 7. 5 8. 2 9. 0 6. 6 6. 6 6. 6 6. 6	
The South GEOGRAPHIC DIVISIONS: South Atlantic. East South Central. West South Central. OUTH ATLANTIC: Delaware. Maryland. District of Columbia. Virginia. West Virginia. North Carolina. South Carolina. Georgia. Florida. EAST SOUTH CENTRAL: Kentucky. Tennessee. Alabama. Mississippl.	120, 487 130, 742 132, 152 10, 456 1, 811 10, 456 1, 811 34, 286 17, 803 51, 404 3, 423 27, 134 33, 745 37, 562 32, 301 29, 569	116, 004 126, 138 127, 560 161 990 10, 021 1, 746 32, 740 17, 285 40, 862 3, 250 26, 020 32, 453 36, 470 31, 177	23, 201 20, 877 29, 769 26 112 1, 981 204 6, 954 3, 628 9, 841 455 6, 074 7, 171 8, 474 8, 158	34, 119 38, 659 36, 765. 49 316 3, 004 484 10, 338 4, 900 14, 032 876 8, 040 9, 878 11, 153 9, 588	80, 172 26, 684 25, 849 27, 639 36 277 2, 226 434 7, 139 4, 095 11, 647 830 5, 533 6, 992 7, 158 6, 160 6, 021	59, 670 10, 403 19, 501 20, 676 20 180 1, 578 331 5, 076 2, 817 8, 811 671 3, 040 5, 119 6, 398 4, 344 4, 692	27, 435 9, 129 8, 805 9, 601 15 72 786 210 2, 333 1, 289 4, 102 322 1, 852 2, 431 2, 396 2, 126	10, 104 3, 438 3, 447 3, 219 6 33 886 83 909 406 1, 429 96 890 862 900 795	4, 423 4, 604 4, 583 4 59 435 65 1, 537 608 1, 542 173 1, 105 1, 292 1, 083 1, 124 1, 017	20. 0 23. 7 23. 3 16. 1 11. 3 19. 8 11. 7 21. 2 21. 0 10. 7 14. 0 23. 3 22. 1 23. 2 26. 2	20. 6 20. 4 80. 6 28. 8 30. 4 31. 0 30. 6 27. 7 31. 6 28. 7 27. 0 30. 9 30. 4 30. 6 30. 8	22. 4 28. 0 20. 5 21. 7 22. 4 28. 0 21. 8 23. 7 23. 4 25. 5 10. 0 10. 8	16, 1 16, 8 15, 5 16, 2 18, 0 18, 2 15, 7 19, 0 16, 5 16, 3 17, 7 20, 6 14, 0 15, 8 17, 8 13, 9 16, 4	7. 4. 7. 9. 7. 0. 7. 4 9. 3 7. 3 12. 0. 9. 17. 5 8. 2 9. 9 7. 1 7. 5 8. 2 9. 9 9. 6 9. 6 9. 6 9. 6 9. 6 9. 6 9. 6	
The South BEOGRAPHIC DIVISIONS: South Atlantic. East South Central West South Central OUTH ATLANTIC: Dolaware Maryland District of Columbia Virginia West Virginia North Carolina South Carolina Georgia Florida EAST SOUTH CENTRAL: Kentucky Tonnessee Alabama Mississippi WEST SOUTH CENTRAL: Arkansas	120, 487 130, 742 132, 152 10, 456 1, 811 34, 286 17, 803 51, 404 3, 423 27, 184 33, 745 37, 562 32, 301 29, 560 17, 214	10, 021 1, 746 369, 250 10, 021 1, 746 32, 746 32, 746 32, 453 36, 470 31, 177 28, 552	23, 201 29, 877 29, 877 29, 769 26 112 1, 981 204 6, 954 3, 628 9, 841 455 6, 074 7, 171 8, 474 8, 158 6, 729	34, 119 38, 659 36, 765 49 316 3, 004 484 10, 338 4, 909 14, 032 876 8, 040 9, 878 11, 153 9, 588 8, 397	80, 172 26, 684 25, 849 27, 639 36 277 2, 220 434 7, 130 4, 095 11, 647 830 5, 533 6, 992 7, 158 6, 160 6, 021 3, 404	10, 403 19, 501 20, 676 20 180 1, 578 331 5, 076 2, 817 8, 811 671 3, 040 5, 119 6, 308 4, 344 4, 692 2, 307	27, 435 9, 129 8, 805 9, 601 15 72 2, 333 1, 289 4, 102 322 1, 852 2, 431 2, 308 2, 126 2, 077	10, 104 3, 438 3, 447 3, 219 6 33 886 83 909 406 1, 429 96 802 900 705	4, 423 4, 604 4, 583 4 59 435 65 1, 537 608 1, 542 173 1, 105 1, 292 1, 083 1, 124 1, 017 501	20. 0 23. 7 23. 3 16. 1 11. 3 19. 8 11. 7 21. 2 21. 0 10. 7 14. 0 23. 3 22. 1 23. 2 26. 2	29. 6 20. 4 80. 6 28. 8 30. 4 31. 9 30. 6 27. 7 31. 6 28. 7 28. 1 27. 0 30. 9 30. 4 30. 8 30. 9 30. 9	23. 0 20. 5 21. 7 22. 4 28. 0 21. 8 23. 7 23. 4 25. 5 21. 3 21. 5 21. 1 20. 6	16. 1 16. 8 15. 5 16. 2 18. 0 18. 2 15. 7 19. 0 16. 5 16. 3 17. 7 20. 6 14. 0 15. 8 17. 6 13. 0 14. 4 14. 4	7. 4. 7. 9. 3 7. 3 7. 8 12. 0 7. 1 7. 5 8. 2 9. 9 7. 1 7. 5 8. 2 9. 9 7. 1 7. 5 8. 2 9. 9 9. 7 1. 1 7. 5 8. 2 9. 9 9. 7 1. 1 7. 5 8. 2 9. 9 9. 7 1. 1 7. 5 8. 2 9. 9 9. 7 1. 1 8. 2 9. 9 9. 7 1. 1 8. 2 9. 9 9. 7 1. 1 8. 2 9. 9 9. 7 1. 1 8. 2 9. 9 9. 7 1. 1 8. 2 9. 9 9. 7 1. 1 9. 3 1. 0 9. 7 1. 0 9. 3 1. 0 9. 7 1. 0 9. 0 9. 0 9. 0 9. 0 9. 0 9. 0 9. 0 9	

¹ All percentages based on number of croppers reporting age.

TABLE 11.—CROPPERS IN THE SOUTH, CLASSIFIED BY AGE AND COLOR, BY DIVISIONS AND STATES, 1930—Continued

["White" includes Mexicans and Hindus. "Colored" includes Negroes, Indians, Chinese, Japanese, and all other nonwhite races]

				N	UMBER					PE	R CENT	distrii	NOITU	BY AGE	1
DIVISION AND STATE				Roj	orting age)			Not re-	Under		85 to 44	45.4-54		65
	Total	Total	Under 25 years	25 to 34 years	35 to 44 years	45 to 54 years	55 to 64 years	65 years and over	porting age	25 years	20 to 34 years	years	yoars	years	years and over
				co	LORED CRO)PPERS									
The South	392, 897	378, 213	70, 498	99, 127	82, 934	71, 896	87, 716	18, 047	14, 684	18.6	26, 2	21,9	19. 0	10.0	4. 2
GEOGRAPHIC DIVISIONS: South AtlanticEast South Central West South Central	124, 171 150, 230 118, 487	118, 307 145, 302 114, 514	17, 440 29, 387 23, 666	27, 671 30, 374 32, 082	27, 880 30, 345 24, 709	25, 452 26, 160 20, 284	14, 144 13, 803 9, 760	5, 720 6, 323 4, 004	5, 864 4, 847 3, 073	14. 7 20, 2 20, 7	23. 4 27. 1 28. 0	23. 6 20. 9 21. 6	21. 5 18. 0 17. 7	12. 0 9. 5 8. 5	4. 8 4. 3 3. 5
SOUTH ATLANTIC: Delaware Maryland District of Columbia	60 507	58 540	5 32	8 137	16 151	17 137	10 62	2 30	2 48	8. 6 5. 8	18. 8 25. 0	27. 6 27. 5	29, 3 25, 0	17. 2 11. 3	8. 4 5. t
Virginia	34, 805 31, 046	6, 393 22 32, 660 20, 616 47, 600 1, 310	972 1 4, 934 4, 386 6, 980 130	1, 563 6 8, 909 6, 764 10, 002 282	1,643 4 7,833 7,600 10,102 342	1, 331 5 6, 449 5, 842 11, 336 335	608 4 3, 277 8, 427 6, 602 154	270 2 1, 267 1, 498 2, 578	404 1 2,136 1,480 1,760 83	15. 2 4. 5 15. 1 14. 8 14. 6 0, 9	24. 4 27. 3 27. 3 22. 8 21. 0 21. 5	25.7 18.2 24.0 26.0 21.4 26.1	20. 8 22. 7 19. 7 19. 7 23. 8 25. 6	0.5 18.2 10.0 11.6 13.8 11.8	4. 8 9. 1 3. 9 5. 1 5. 6
EAST SOUTH CENTRAL: Kontucky Tonnessee Alabama Mississippi	3, 110 10, 550	2, 965 15, 901 26, 762 09, 764	373 3, 171 4, 520 21, 323	680 4, 050 6, 626 28, 000	772 3, 240 4, 910 21, 423	578 2, 944 0, 535 10, 108	369 1, 755 2, 813 8, 866	189 741 1,358 4,035	151 058 810 8, 228	12, 6 19, 9 10, 9 21, 4	1	26. 0 20. 4 18. 3 21. 5	19. 3 18. 5 24. 4 16. 1	12. 4 11. 0 10. 5 8. 9	6, 4 4, 1 5, 1
Wrst South Central: Arkansas Louisiana Okiahoma Toxas	45, 405 32, 214 4, 560 36, 248	44, 124 31, 178 4, 416 84, 706	8, 830 6, 240 820 7, 740	11, 057 8, 730 1, 241 10, 154	9, 232 6, 858 977 7, 642	8, 520 5, 252 857 5, 040	4, 022 2, 821 389 2, 537	1, 545 1, 268 123 1, 068	1, 036 144	20. 0 20. 0 18. 8 22. 3	28. 0 28. 1	20. 9 22. 0 22. 1 22. 0	19. 3 16. 8 19. 4 16. 2	9.0 8.8	4, 2,

¹ All percentages based on number of croppers reporting age.

FARM OPERATORS CLASSIFIED ACCORDING TO NUMBER OF YEARS ON FARM

In this section, farm operators are classified according to the length of time each had conducted farming operations on the particular farm occupied on the date of enumeration. In addition to 1930 figures, comparative data are presented for 1925, 1920, and 1910. The data are further classified according to the color and tenure of the farm operator; for 1925, however, color is shown only for Southern States.

The form of the question was identical in 1930 and 1925, differing from that used in 1920 or 1910. Thus in 1930 and 1925 the inquiry asked for the actual year and month in which operations were begun; in 1920 the question asked for the number of years and months operations had been conducted; while in 1910 the question read: "How long have you lived on this farm?"

In tabulating the returns for the different years, 7 periods of occupancy in 1930 were used, 6 in 1925, and 5 each for 1920 and 1910. The 7 groups for 1930 were "3 months or less"; "4 to 11 months"; "1 year" (1 year but less than 2 years); "2 to 4 years" (2 years but less than 5 years); "5 to 9 years" (5 years but less than 10 years); "10 to 14 years" (10 years but less than 15 years); and "15 years and over." The first 2 groups for 1930 have been combined into "less than 1 year," and the last 2 have been combined into the group "10 years and over," thus affording comparisons with earlier years. In using the 1925 figures, it should be noted that 1 group includes "5 to 10 years," whereas for all other years the group is "5 to 9 years" and that another group for 1925 includes "11 to 14 years" while 1930, the only other year showing this approximate grouping, includes "10 to 14 years."

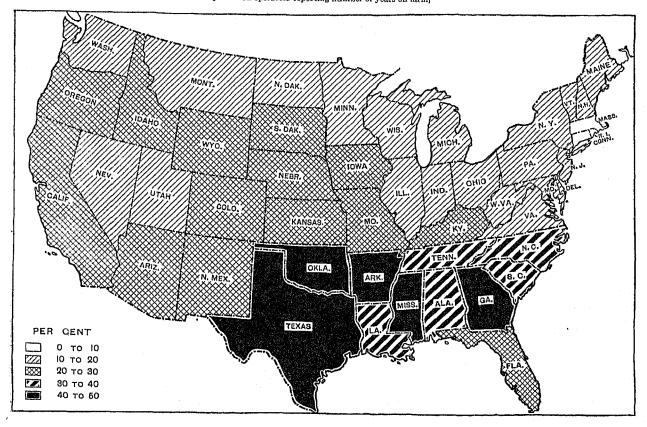
In making comparisons with earlier years it should be pointed out that the question used in 1930 and in

1925 proved to be better adapted in securing correct answers than the one used either in 1920 or in 1910. The date of enumeration or the "usual moving time of farmers" should have little or no effect on the replies to questions similar to the one asked in 1930 and 1925, whereas for a question such as was asked in 1920 or in 1910 these two factors have considerable effect on the replies. In 1920, when the question related to the time that the particular farm had been operated and the census was taken as of January 1, many operators who had moved to their farms in the spring of 1919 were perhaps influenced by the fact that they had harvested a crop and therefore reported a full year in place of 10 or 11 months which they should have reported and were thus classified in the group "1 year," when as a matter of fact they should have been classified in the group "Less than 1 year." However, when the "usual moving date" occurred in late summer or in the fall the replies were more accurately given. This tendency to report full years, according to the number of crop years spent on the farm, in 1920 partly destroyed the value of the figures for the "Less than 1 year" and the "1 year" groups, and to a lesser extent affected the other groups. As the 1910 census was taken as of April 15, this "usual moving date" affected the figures differently in 1910 than in 1920.1

Also in 1910 the intent of the question was similar to that for later years, but a number of reports were received giving the answer "All my life," or a number of years practically equal to the age of the operator; such reports had to be classified as "Not reported."

¹ A detailed discussion of the effect of the date of enumeration and "usual moving date" upon the period of occupancy of farm operators can be found on pages 402-404 of Volume V of the Fourteenth Census (1920) Reports.

PER CENT OF ALL FARM OPERATORS WITH TERM OF OCCUPANCY LESS THAN 2 YEARS, APRIL 1, 1930
[Based on operators reporting number of years on farm]



PER CENT OF ALL FARM OPERATORS WITH TERM OF OCCUPANCY 10 YEARS AND OVER, APRIL 1, 1930
[Based on operators reporting number of years on farm]

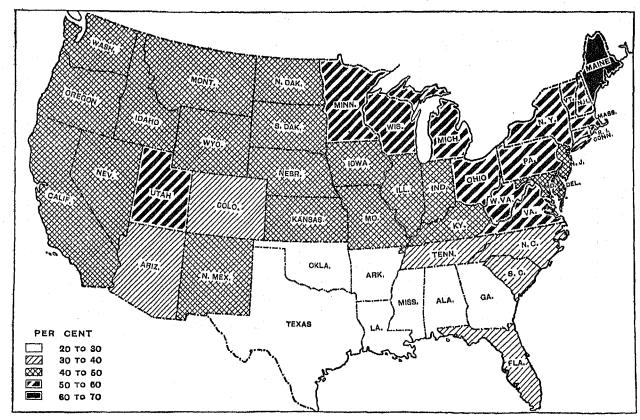


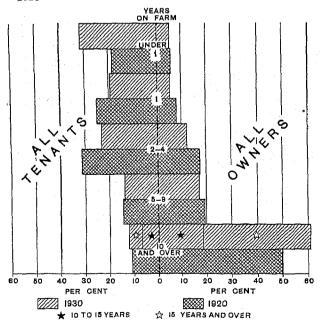
TABLE 12.—FARM OPERATORS, BY YEARS ON FARM AND COLOR, WITH PER CENT DISTRIBUTION, FOR THE UNITED STATES: 1910 TO 1930

[Statistics for 1930 relate to April 1; for 1925 and 1920 to January 1; and for 1910 to April 15. Figures for divisions and States in Tables 17, 18, and 10. "White" includes Mexicans and Hindus. "Colored" includes Negroes, Indians, Chinese, Japanese, and all other nonwhite races]

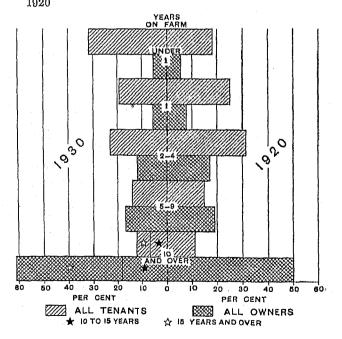
		NUM	BER			PER CENT D	ISTRIBUTION	
YEARS ON FARM AND COLOR	1930	1925	1920	1910	1930	1925	1920	1910
All farm operators Reporting years on farm Less than 1 year 3 months or less.	6, 288, 648 6, 036, 812 1, 005, 211 706, 691	6, 371, 640 6, 218, 479 1, 150, 056	6, 448, 343 6, 227, 539 660, 713	6, 361, 502 5, 794, 768 1, 000, 293	100. 0 16. 7 11. 7	100, 0 18, 5	100. 0 10. 8	100.0 17.3
4 to 11 months	298, 520 688, 568 1, 013, 354 937, 717 2, 391, 962 795, 803	530, 034 1, 295, 470 1, 215, 201 2, 018, 628 3 529, 741	898, 019 1, 307, 958 1, 086, 458 2, 184, 391	627, 860 1, 371, 607 902, 468 1, 802, 540	4, 9 11, 4 16, 8 15, 5 39, 6 13, 2	8. 7 20. 8 10. 5 32. 5 8. 5	14. 4 22. 4 17. 4 35. 1	10.8 23.7 17.1 31.1
15 years and overNot reporting years on farm	1, 596, 159 251, 836	1, 488, 887 153, 161	220, 804	566, 734	26, 4	23. 0		
White farm operators, total Reporting years on farm Less than 1 year A months or less.	5, 372, 578 5, 154, 125 790, 437 545, 890		5, 498, 454 5, 330, 328 550, 778	5, 440, 619 4, 957, 541 808, 485	100. 0 15. 5 10. 6		100.0	100.0 16.3
4 to 11 months	253, 538 542, 022 810, 739 809, 924 2, 182, 403 717, 454		715, 856 1, 131, 623 948, 402 1, 983, 674	522, 079 1, 128, 883 861, 114 1, 636, 980	4, 9 10, 5 15, 9 15, 7 42, 3 13, 9		13, 4 21, 2 17, 8 37, 2	10.5 22.8 17.4 33.0
15 years and overNot reporting years on farm	1, 464, 949 218, 453		168, 126	483, 078	28.4	***********	*********	******
Oolored farm operators, total. Reporting years on farm. Less than 1 year. 3 months or less.	916, 070 882, 687 205, 774 160, 792		949, 889 897, 211 109, 940	920, 888 837, 227 191, 808	100. 0 23. 3 18. 2	*****************	100.0	100. 0 22. 0
4 to 11 months 1 year 2 to 4 years 5 to 9 years 10 years and over 10 to 14 years	44, 982 145, 946 193, 615 127, 793 209, 559 78, 340		182, 163 266, 335 138, 056 200, 717	105, 781 242, 724 131, 354 165, 560	5. 1 16. 5 21, 9 14. 5 23. 7 8. 9		20. 3 20. 7 15, 4 22, 4	12, 6 29, 0 18, 7 19, 8
15 years and over	131, 210 33, 383		52, 678	83, 650	14.0		**********	***********

i 5 to 10 years inclusive.

ALL FARM TENANTS AND OWNERS IN THE UNITED STATES—PER CENT DISTRIBUTION BY YEARS ON FARM: 1930 AND 1920



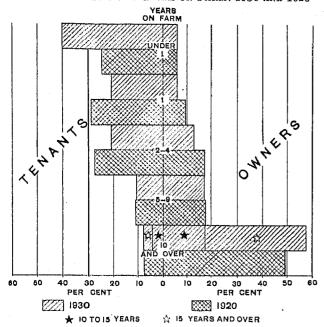
ALL FARM TENANTS AND OWNERS IN THE UNITED STATES—PER CENT DISTRIBUTION BY YEARS ON FARM: 1930 AND 1920



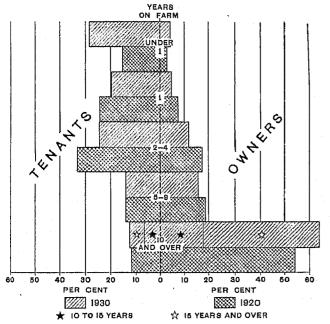
² Includes 11 years and over.

¹¹ to 14 years inclusive.

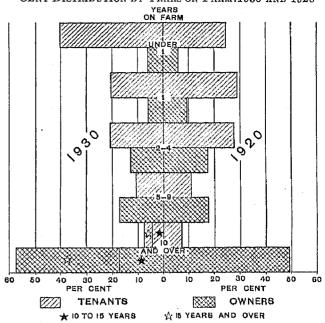
WHITE FARM TENANTS AND OWNERS IN THE SOUTH—PER CENT DISTRIBUTION BY YEARS ON FARM: 1930 AND 1920



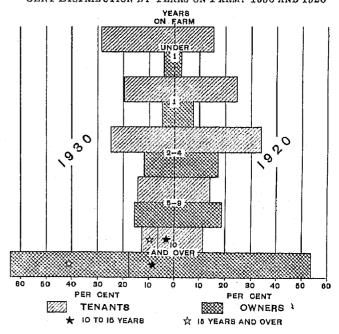
COLORND FARM TENANTS AND OWNERS IN THE SOUTH—PER CENT DISTRIBUTION BY YEARS ON FARM: 1930 AND 1920



WHITE FARM TENANTS AND OWNERS IN THE SOUTH—PER CENT DISTRIBUTION BY YEARS ON FARM:1930 AND 1920



Colored Farm Tenants and Owners in the South—Per Cent Distribution by Years on Farm: 1930 and 1920



Since the groups "Less than I year" and "I year" each represent those operators who came into possession of their farms during a period of 12 months, the second group should ordinarily be materially smaller than the first, as it was limited to those who stayed on the same farm for a second year, whereas the first group would receive its quota of beginners plus those from all groups who made a change in occupancy. But, since economic and other factors are dynamic and not static, it is possible that the first group in any year might not receive a normal number of beginners nor of recruits from all occupancy groups. In 1925 the proportion of all operators in the first group was greater in every State than that in the second group; in 1930, however, a reversed situation was reported in 11 States.

The number of farm operators in the United States who gave a report for the date of beginning farm operations on the particular land occupied in 1930 was 6,036,812, or 96 per cent of all operators. Of those reporting, 16.7 per cent had been operating their farms less than 1 year, 28.1 per cent less than 2 years, 44.8 per cent less than 5 years, and 60.4 per cent less than 10 years.

The percentage of all operators who had worked their farms 10 years or more was higher in 1930 than for any previous census year, the percentage being 39.6 for 1930, with 35.1 for 1920, and 31.1 for 1910. Since the number of years included in the occupancy groups for 1925 are not all identical with those for other census years, it is impossible to give an exact figure for 1925 comparable with other years for the group "10 years and over"; however, for 1925 when the nearest corresponding group was "11 years and over," if as much as one-sixth of the previous group (5 to 10 years, inclusive) should have been reported as on their farms 10 years but less than 11 years, then the percentage in the group "10 years or more" would have been 35.7 which is considerably short of the 1930 figure, 39.6. This increasing proportion of operators, in each decennial census year, who had been on the same farm 10 years or more, did not occur at the expense of the first two occupancy groups, as the proportion of all operators of less than 2 years tenure, in 1930, was 28.1 per cent, 25 per cent in 1920, and 28.1 per cent in 1910. The corresponding percentage for 1925 was 27.2 per cent. The percentage of operators having a tenure of 2 to 4 years has shown a steady decline since 1910, from 23.7 to 16.8 per cent in 1930.

Two maps are presented for 1930, one showing the proportion of all farm operators who had been on their farms less than 2 years, while the other shows the proportion who had been on their farms 10 years or more, both maps indicating the stability of farm operators from the standpoint of length of tenure. For the Northern States as a group, 18.5 per cent of

all farm operators had been working their farms less than 2 years and 49.9 per cent 10 years or more; the corresponding percentages for the Western States were 21.8 and 43.5, and for the Southern States 36.6 and 30.9. Among the individual States the range in the percentage of operators with less than 2 years occupancy, was a high of 46.9 per cent in Arkansas and a low of 8.2 per cent in Rhode Island; for those who had been on their farms 10 years or more, the highest percentage, 61.6, was reported for Maine and the lowest, 21.7, for Mississippi.

In viewing the stability of farm operators some consideration should be given to their age, statistics for which are given in the previous section of this chapter. It is evident that relatively fewer operators in the younger-age groups could be expected to classify in the longer-term occupancy groups than is true for older operators. Thus, the indicated average age of farm operators was highest in Maine and the lowest in Mississippi, while the proportion of operators with term of occupancy either 10 or 15 years and over was highest in Maine and lowest in Mississippi.

The two groups "3 months or less" and "4 to 11 months" used in 1930 afford some indication of the usual moving date for farm operators in the various States though it should be pointed out that State figures for this item are not representative for all counties within their respective borders. For the United States in 1930, of the 1,005,211 farm operators whose term of occupancy was less than 1 year, 706,691 reported their term of tenure at the date of enumeration as less than 3 months, indicating that 70.3 per cent took possession of their farms in January, Februrary, or March, or possibly in April of 1930. In 14 States, however, a higher percentage of the "Less than 1 year" group had moved during the month of April on through December of 1929. Of these, 6 were the New England States, 3 the Pacific Coast States, and the remaining 5 were New York, Wisconsin, North Dakota, Montana, and Nevada.

Farm operators by years on farm and by color.— White farm operators show more stability as to length of tenure than colored farm operators. Thus for the United States for each of the 3 years 1930, 1920, and 1910, a higher proportion of white operators reported a period of occupancy of "5 to 9 years" and "10 years or more" than was reported by colored. Both white and colored, however, reported an increased proportion in the "10 years and over" group in each decade; the relative increase for this group was about the same for the decade 1910 to 1920, while for 1920 to 1930 the relative increase was considerably greater for white operators than for colored. For the group "5 to 9 years" the proportion of white operators increased slightly from 1910 to 1920, and decreased considerably from 1920 to 1930, while for colored the decline in this group carried through from 1910 to 1930. Also for those with term of occupancy less than 2 years, the proportion for white operators has been relatively more stable than that for the colored.

When the figures are confined to the Southern States where 96.2 per cent of colored farm operators were located in 1930, the proportion of white farm operators in the occupancy group "10 years and over" was about 46 per cent greater in 1930 than for colored operators; in 1920 this proportion for white operators was about 51 per cent greater than for the colored, indicating that in this territory the percentage of colored in this occupancy group increased faster during the decade than the percentage for white. In 1930, about the same proportion of white operators had been on their farms "Less than 1 year" as colored, the percentages being 22.3 and 23.6, respectively; in 1925 the proportion of the white operators was about the same as for 1930. while that of colored was considerably higher; and in 1920 the percentage for both white and colored was considerably lower than for 1930, the proportion for white operators exceeding that for colored.

Farm operators by years on farm, color, and tenure— For the United States as a whole, owners have shown greater stability in period of occupancy than managers or tenants. For the different tenures, 60.8 per cent of all owners had been operating their farms 10 years or more against 18.4 per cent for all managers and 12.2 per cent for all tenants in 1930. The percentage of full owners in this occupancy group exceeded that for part owners, while the percentage for cash tenants exceeded that for other tenants. Also, the proportion in this occupancy group shows a decided increase for 1930 over 1920 for all tenures, the increase being more noticeable for owners and managers than for tenants. One important factor, however, should be considered in using these percentages to show stability among operators of different tenure, namely, that the proportion of tenants in the longer-occupancy groups tends to be ower than that for owners partly because many tenants have as their goal ownership of a farm, and the time spent as tenant is a necessary step for many operators to become owners. Thus, 44.3 per cent of all owner-operators in 1920 had formerly been tenants; corresponding data for 1930 and other years are not available.

One out of every 10 farm operators who were classed as owners in 1930, had a term of occupancy of less than 2 years as compared with 4 out of every 10 managers, and 5 out of every 10 tenants. This proportion for owners was considerably less than that reported in 1920, and only slightly more than the percentage reported in 1925; for managers the percentage in 1930 was a little lower than that for 1920 and considerably lower than that for 1925; while for tenants the percentage for 1930 was considerably in excess of that for 1920 but lower than the proportion for 1925.

In all geographic divisions and in all States, with the exception of Rhode Island, a higher proportion of the operators were owners as the period of occupancy lengthened, and conversely a lower proportion, without exception, were tenants.

Table 20 presents the figures for croppers, by term of occupancy, for the Southern States. Croppers either change from one farm to another more often than other classes of tenants or a higher proportion begin as croppers and later change to some other form of tenure. Of all croppers, 43.2 per cent had been operating their farms less than 1 year in 1930 and only 5.4 per cent had been operating their farms 10 years and over; the corresponding percentages for all tenants in the South were 35.6 and 9.7. The percentage of croppers in the "Less than 1 year" group varied from a low of 21.7 in Maryland to a high of 61.2 in Oklahoma. For white croppers, 50.9 per cent had been on their farms less than 1 year, and 3.6 per cent 10 years or over, against the respective percentages for colored, 35.6 and 7.2.

AGRICULTURE

TABLE 18.—FARM OPERATORS, BY YEARS ON FARM, COLOR, AND TENURE, FOR THE UNITED STATES: 1930, 1925, AND 1920

[Statistics for 1999 relate to April 1, and for 1925 and 1929 to January 1. Figures for divisions and States in Tables 17 and 18. "White" includes Mexicans and Hindus, "Colored" includes Negroes, Indians, Chinese, Japanese, and all other nonwhite races]

			OWNERS				TENANTS	
YEARS ON FARM, COLOR, AND CENSUS YEAR	Total	All owners	Full owners	Part owners	Managers	All tenants	Cash 1	Other 1
All farm operators	6, 238, 648 6, 871, 640 6, 448, 343	2, 568, 394 2, 568, 332 3, 925, 090	2, 911, 644 8, 368, 510	656, 750 558, 580	55,889 40,700 68,449	2, 884, 385 2, 462, 608 2, 454, 804	489, 210 648, 170	2, 175, 155 1, 806, 634
Reporting years on farm	6, 998, 812 6, 218, 479 6, 227, 539	3, 401, 657 3, 779, 761 3, 845, 236	2, 771, 964 3, 298, 623	629, 693 546, 613	52, 240 39, 197 64, 011	2, 582, 915 2, 399, 521 2, 318, 292	474, 608 615, 978	2, 108, 307 1, 702, 316
Less than 1 year	1, 005, 211 1, 150, 056 660, 713 703, 691 298, 520 685, 568 539, 034	179, 071 223, 990 219, 598 96, 241 82, 830 183, 281 166, 622	148, 799 187, 070 78, 479 70, 320 146, 894	30, 272 32, 528 17, 762 12, 510 36, 387	12, 601 11, 673 14, 841 7, 153 5, 448 8, 745 5, 749	813, 539 904, 393 426, 774 603, 297 210, 242 496, 542 366, 618 580, 009	85, 178 85, 060 35, 128 84, 357	693, 851 341, 596 518, 237 175, 114 412, 185 453, 643
1929 1928 1928 1925 1925 1920 1920 1920 1920 1920 1920 1920 1920 1920 1920 1920 1920 1920 1920 1920 1920 1920 1920 1920 1920 1920 1920 1920 1920 1920 1920 1920 1920 1920 1920 1920 1920 1920 1920 1920 1920 1920 1920 1920 1920 1920 1920 1920 1920 1920 1920 1920 1920 1920 1920 1920 1920 1920 1920 1920 1920 1920 1920 1920 1920 1920 1920 1920 1920 1920 1920 1920 1920 1920 1920 1920 1920 1920 1920 1920 1920 1920 1920 1920 1920 1920 1920 1920 1920 1920 1920 1920 1920 1920 1920 1920 1920 1920 1920 1920 1920 1920 1920 1920 1920 1920 1920 1920 1920 1920 1920 1920 1920 1920 1920 1920 1920 1920 1920 1920 1920 1920 1920 1920 1920 1920 1920 1920 1920 1920 1920 1920 1920 1920 1920 1920 1920 1920 1920 1920 1920 1920 1920 1920 1920 1920 1920 1920 1920 1920 1920 1920 1920 1920 1920 1920 1920 1920 1920 1920 1920 1920 1920 1920 1920 1920 1920 1920 1920 1920 1920 1920 1920 1920 1920 1920 1920 1920 1920 1920 1920 1920 1920 1920 1920 1920 1920 1920 1920 1920 1920 1920 1920 1920 1920 1920 1920 1920 1920 1920 1920 1920 1920 1920 1920 1920 1920 1920 1920 1920 1920 1920 1920 1920 1920 1920 1920 1920 1920 1920 1920 1920 1920 1920 1920 1920 1920 1920 1920 1920 1920 1920 1920 1920 1920 1920 1920 1920 1920 1920 1920 1920 1920 1920 1920 1920 1920 1920 1920 1920 1920 1920 1920 1920 1920 1920 1920 1920 1920 1920 1920 1920 1920 1920 1920 1920 1920 1920 1920 1920 1920 1920 1920 1920 1920 1920 1920 1920 1920 1920 1920 1920 1920 1920 1920 1920 1920 1920 1920 1920 1920 1920 19	858, 019 1, 013, 354 1, 256, 470 1, 397, 958 937, 717 1, 215, 291	308, 670 408, 108 663, 947 657, 236 566, 423	246, 332 322, 234 536, 805 451, 289	59, 338 83, 874 120, 431 115, 134	12, 340 12, 241 10, 037 17, 893 9, 022	595, 005 621, 486 722, 829 362, 272	126, 366 114, 904 197, 302 78, 166	480, 101 525, 527 284, 106
1925 1925 1926 1928 1928 1928 1928 1929 1929 1929 1929 1929 1929 1929 1929 1929 1929 1929 1929 1929 1929 1929 1929 1929 1929 1929 1929 1929 1929 1929 1929 1929 1929 1929 1929 1929 1929 1929 1929 1929 1929 1929 1929 1929 1929 1929 1929 1929 1929 1929 1929 1929 1929 1929 1929 1929 1929 1929 1929 1929 1929 1929 1929 1929 1929 1929 1929 1929 1929 1929 1929 1929 1929 1929 1929 1929 1929 1929 1929 1929 1929 1929 1929 1929 1929 1929 1929 1929 1929 1929 1929 1929 1929 1929 1929 1929 1929 1929 1929 1929 1929 1929 1929 1929 1929 1929 1929 1929 1929 1929 1929 1929 1929 1929 1929 1929 1929 1929 1929 1929 1929 1929 1929 1929 1929 1929 1929 1929 1929 1929 1929 1929 1929 1929 1929 1929 1929 1929 1929 1929 1929 1929 1929 1929 1929 1929 1929 1929 1929 1929 1929 1929 1929 1929 1929 1929 1929 1929 1929 1929 1929 1929 1929 1929 1929 1929 1929 1929 1929 1929 1929 1929 1929 1929 1929 1929 1929 1929 1929 1929 1929 1929 1929 1929 1929 1929 1929 1929 1929 1929 1929 1929 1929 1929 1929 1929 1929 1929 1929 1929 1929 1929 1929 1929 1929 1929 1929 1929 1929 1929 1929 1929 1929 1929 1929 1929 1929 1929 1929 1929 1929 1929 1929 1929 1929 1929 1929 1929 1929 1929 1929 1929 1929 1929 1929 1929 1929 1929 1929 1929 1929 1929 1929 1929 1929 1929 1929 1929 1929 1929 1929 1929 1929 1929 1929 1929 1929 1929 1929 1929 1929 1929 1929 1929 1929 1929 1929 1929 1929 1929 1929 1929 1929 1929 1929 1929 1929 1929 1929 1929 1929 1929 1929 1929 1929 1929 1929 1929 1929 1929 1929 1929 19	1, 086, 458 2, 391, 962 2, 018, 628 2, 184, 391	894, 040 738, 467 2, 066, 774 1, 521, 162 1, 924, 265	617, 857 1, 702, 748 1, 710, 559	120, 610 364, 026 213, 706	6, 419 10, 439 9, 631 5, 274 8, 998	314, 832 337, 552 315, 557 192, 192 251, 128	109, 971 76, 993 97, 159	227, 581 238, 564 153, 969
1920 1930 1930 1925 15 years and over	795, 803 529, 741 1, 596, 159 1, 488, 887	617, 841 446, 588 1, 448, 933 1, 374, 574	486, 871 1, 215, 877	130, 970 233, 058	4, 657 2, 148 4, 974 3, 126	173, 305 81, 005 142, 252 111, 187	40, 062 36, 931	133, 243
Not reporting years on farm	251, 836 153, 161 220, 804	166, 737 88, 571 79, 854	139, 680 67, 887	27, 057 11, 967	3, 649 1, 503 4, 438	81, 450 63, 087 136, 512	14, 602 32, 194	06, 848 104, 818
White farm operators, total 1990.	5, 872 , 578 5, 498 , 454	2, 965, 674 2, 691, 968	2, 752, 787 8, 174, 109	612,887 517,759	52, 767 66, 228	1, 954, 137 1, 740, 863	887, 834 457, 028	1, 566, 303 1, 283, 337
Reporting years on farm	5, 154, 125 5, 330, 328	3, 210, 565 3, 619, 431	2, 622, 955 3, 112, 007	587, 610 507, 424	49, 280 61, 961	1, 894, 280 1, 648, 936	376, 354 433, 942	1, 517, 926 1, 214, 994
Less than 1 year 1930 3 months or less 1939 4 to 11 months 1930 1 year 1930 2 to 4 years 1930 1 year 1930 2 to 4 years 1930	799, 437 550, 773 545, 899 253, 536 542, 622 715, 856 819, 739	171, 096 213, 155 90, 778 80, 318 174, 289 288, 775 383, 657	143, 199 182, 687 74, 784 68, 415 140, 525 234, 581	27, 897 30, 488 15, 994 11, 903 33, 764 54, 194 77, 791	12, 035 14, 003 6, 907 5, 128 8, 235 11, 911 11, 439	616, 306 323, 615 448, 214 168, 092 360, 070 415, 170 424, 643	104, 121 68, 866 72, 522 31, 599 69, 394 93, 965 88, 722 136, 075	512, 185 254, 749 875, 692 136, 498 290, 704 321, 205 335, 921
5 to 9 years 1920 1920 1920 1920 1930 1930 1930 1930 1930 1930 1930 193	1, 131, 625 809, 924 948, 402 2, 182, 403 1, 983, 674	618, 531 536, 733 696, 259 1, 944, 790 1, 802, 711 584, 041	305, 866 507, 549 429, 185 583, 652 1, 604, 180 1, 603, 558	110, 982 107, 548 112, 607 340, 610	17, 242 8, 480 10, 088 9, 091	495, 850 264, 711 242, 055 228, 522 172, 246	75, 312 55, 216 59, 724	359, 775 205, 810 166, 743 173, 806 112, 522
16 to 14 years 1999 1999 1999 1999 1999 1999 1999 19	717, 454 1, 464, 949 218, 453	584, 041 1, 360, 749 155, 109	460, 707 1, 143, 473 129, 832	199, 153 123, 334 217, 276 25, 277	8, 717 4, 334 4, 757 8, 487	129, 079 99, 443 59, 857	29, 889 25, 327	99, 190 74, 116
Colored farm operators, total	168, 126 916, 070	72, 437	62, 102 158, 857	10, 335	4, 262 3, 122	91, 427	11, 480 23, 084 101, 376	48, 377 68, 848 608, 852
Reporting years on farm	949, 889 882, 687 897, 211	233, 222 191, 092 225, 805	192,401 149,000	42, 083	2, 226	714,441 688,635 669,356	191, 144 98, 254 182, 034	608, 852 523, 297 590, 381 487, 322
1920	203, 774 109, 940	7, 975	186, 616 5, 600	39, 189 2, 375	1	197, 233 103, 159	16,067	
1922 3 months or less 1930 4 to 11 months 1930 1 year 1930	109, 940 160, 792 44, 982 145, 946 182, 163	6, 443 5, 463 2, 512 8, 992 16, 895	4, 403 3, 695 1, 905 6, 369 11, 751	2, 375 2, 040 1, 768 607 2, 623 5, 144	320	103, 159 155, 083 42, 150 136, 444 164, 839	16, 312 12, 538 3, 529 14, 963	181, 166 86, 847 142, 545 38, 621 121, 481
2 to 4 years	193, 615 266, 335 127, 793 138, 056	1 22 451	16, 368 29, 256 22, 104 34, 205	8,083	802 651 542	170 269	32, 401 26, 182 61, 227 19, 265	121, 431 132, 438 144, 180 165, 752 78, 296 60, 838 65, 258 41, 447
10 years and over	209, 559	H 121, 984	98, 508 107, 001	23, 416	540 281	226, 979 97, 561 95, 497 87, 035 78, 882 44, 226	34, 659 21, 777 37, 435	60, 838 65, 258 41, 447
10 to 14 years	131, 210	32, 900 88, 184 11, 628 7, 417	El .	15,780	217	21, 593	11,004	34, 053 81, 205 18, 471 35, 975

^{1 1930} figures are for "cash tenants" only, while 1926 figures are for "cash," "standing renters," and "unspecified."
1 1930 figures are for tenants other than those designated as "cash," while 1920 figures are for share, share-cash, and croppers only.
3 5 to 10 years inclusive.
4 Includes 11 years and over.
5 11 to 14 years inclusive.
6 Data for white and colored operators available in 1925 for Southern States only. See Table 15.

TABLE 14.—PER CENT DISTRIBUTION OF WHITE AND COLORED FARM OPERATORS, BY YEARS ON FARM AND BY TENURE, FOR THE UNITED STATES: 1930, 1925, AND 1920

[Statistics for 1930 relate to April 1, and for 1925 and 1920 to January 1. All percentages based on number of farm operators reporting number of years on farm, as shown in Table 13. See notes on that table. Figures for divisions and States in Table 19]

							WNER:									·	ENANT			
YEARS ON FARM AND COLOR	EARS ON FARM AND COLOR							wners	Part o	wners	M.	anage:	RS	 Al	ll tenar	1	ſ	sh	Ott	ner
	1930	1925	1920	1930	1925	1920	1930	1920	1930	1920	1930	1925	1920	1930	1925	1920	1930	1920	1930	1920
)		PE	R CENT	Distri	BUTION	OFT	ENURE	CLASSI	s by	PERM (or occ	UPANC	7							
All farm operators	100.0	100, 0	100.0	100. 0	100. 0	100. 0	100.0	100.0	100, 0	100. 0	100, 0	100.0	100, 0	100. 0	100.0	100, 0	100.0	100.0	100. 0	100. 0
Less than 1 year3 months or less	16, 7 11, 7	18,5	10.6	5.3 2.8	6.2	5. 7	5. 2.8	5.7	4.8 2.8	6.0	24. 1 13. 7	29.8	22.4	31. 5 23. 4	37.7	18.4	25, 3 17, 9	13.8	32.9 24.6	20.1
4 to 11 months	16.8	8, 7 20, 8	14. 4 22. 4	2. 4 5. 4 11. 9	4. 4 17. 6	7. 9 17. 1	2.5 5.3 11.6	7. 5 16. 3	2.0 5.8 13.3	10. 9 22. 0	10.4 16.7 23.4	14.8 25.6	19.3 28.0	8. 1 19. 2 23. 0	15, 3 25, 9	25. 0 31. 2	7.4 17.8 24.2	20. 5 32. 0	8, 3 19, 6 22, 8	26. 6 30. 9
5 to 9 years.	15. 5 39. 6	1 19.5 2 32.5	17.4 35.1	16. 7 60. 8	123.7 248.2	19. 2 50. 0	16.3 61.4	18.7 51.9	18.3 57.8	22. 1 39. 1	17.3 18.4	16.4 13.5	16.3 14.1	14. 0 12. 2	13.1 28.0	14.6 10.8	16.5 16.2	17. 9 15. 8	18. 5 11. 3	13. 4 9. 0
10 to 14 years 15 years and over	13. 2 26. 4	23.9		18. 2 42. 6	36. 4		17.6 43.9		20.8 37.0		8.9 9.5	3 5. 5 8. 0		6. 7 5. 5	² 3. 4 4. 6		8.4 7.8		6.3 5.0	
White farm operators, total	1		100.0	100.0		100.0	100.0	100.0	100. 0	100. 0	100.0		100.0	100, 0		100.0	100, 0	100.0	100, 0	100.0
Less than 1 year 3 months or less 4 to 11 months	15. 5 10. 6 4. 9		10.3	5. 3 2. 8 2. 5		5. 9	2.9 2.6	5.9	4.7 2.7 2.0	6.0	24.4 14.0 10.4		22.6	32. 5 23. 7 8. 9		19,6	27.7 19.3 8.4	15. 9	33.7 24.8 9.0	21.0
1 year	1 10 5		13.4 21.2	5. 4 11. 9		8. 0 17. 1	5.4 11.7	7.5 16.3	5. 7 13. 2	10.7 21.9	16. 7 23. 2		19. 2 27. 8	19. 0 22. 4		25. 2 30. 1	18.4 23.6	21. 7 31. 4	19. 2 22. 1	26. 4 29. 5
10 years and over	15.7 42.3 13.9		17.8 37.2	16.7 60.6 18.2		19. 2 49. 8	16.4 61.2 17.6	18.8	18.3 58.0 21.0	22. 2 39. 2	17. 2 18. 4 8. 8		16. 8 14. 1	14.0 12.1 6.8		14.7 10.4	15.7 14.7 7.9	17. 4 13. 8	13.6 11.4 6.5	13. 7 9. 3
15 years and over	28, 4		*****	42, 4			43.6		37.0		9.7			5. 2		100.0	6.7		4.9	100, 0
Colored farm operators, total Less than 1 year	23, 3		100.0	100, 0 4, 2		2, 9	100.0	100.0 2.4	100, 0 5, 6	100. 0 5. 2	100.0		16.5	28.6		100. 0	100.0 16.4	9.0	30.7	17.8
4 to 11 months	18. 2 5. 1			2. 9 1. 3			2.5 1.3		1.4		8.3 10.8			22. 5 6. 1		-57-5	12.8	-177	24, 1 6, 5	
1 year 2 to 4 years 5 to 9 years	16.5 21.9 14.5		20.3 29.7 15.4	4, 7 11, 7 15, 5		7. 5 17. 1 18. 7	4.3 11.0 14.8	6.3 15.7 18.3	6. 2 14. 5 18. 0	13.1 24.1 20.4	17. 2 27. 1 18. 3		20.9 31.8 17.1	19.8 24.7 14.2		33.9	15.2 26.6 19.6	17.8 33.6 19.0	20.6 24.4 13.8	27. 2 34. 0 12. 5
10 years and over 10 to 14 years	23.7 8.9		22, 4	63. 8 17. 7		53.8	66.1 17.6	57.3	55.6 18.1	37, 1	18. 2 10. 9		13.7	12.6 6.4			22, 2 10, 4	20. 6	11.1	8.5
15 years and over	14.9			46.1			48.6		37. 5		7.3			6.2	<u> </u>		11.8		5, 3	
			PER	CENT 1	DISTRIB	UTION	OF OC	CUPANO	Y GRO	UPS BY	TEN	JRE								
All farm operators	100.0	100.0	100.0	56. 3	80.8	61, 7	45, 9	53.0	10, 4	8, 8	0.9	0.6	1.0	42. 8	38. 6	37, 2	7.9	9. 9	34, 9	27. 3
Less than 1 year3 months or less	100.0	100.0	100.0	17.8 13.6	20.3	33. 2	14.8 11.1	28.3	3.0 2.5	4.9	1.3 1.0	1.0	2.2	80. 9 85. 4	78.6	64, 6	12.0 12.0	12.9	69. 0 73. 3	51.7
4 to 11 months	100.0	100.0	100.0	27. 7 26. 6	30. 9	84.0	23. 6 21. 3	27. 4 38. 4	5.3	6.6	1.8 1.3 1.2	1.1	1.4	70. 4 72. 1 58. 7	68. 0 48. 0	64.6 51.7	11.8 12.3 11.3	14. 1 14. 1	58.7 59.9 47.4	50. 5 37. 6
5 to 9 years	100.0	100.0 100.0 2100.0	100.0 100.0 100.0	40, 1 60, 4 86, 4	51.3 173.6 290.2	47.0 68.0 88.1	31. 8 48. 1 71. 2	56.9 78.3	8.3 12.3 15.2	8.6 11.1 9.8	1.0	1 0.5 2 0.3	1.0	38. 6 13. 2	1 25. 9 2 9. 5	31.1 11.5	8.3 3.2	10.1	30.3 10.0	20.9 7.0
2 to 4 years	100.0 100.0	\$ 100. 0 100. 0		77.6 90.8	² 84.3 92.3		61. 2 76. 2		16.5 14.6		0.6 0.3	3 0.4 0.2		21. 8 8. 9	³ 15. 3 7. 5		5.0 2.3		16. 7 6. 6	
White farm operators, total			100.0	62. 3		67. 9	50. 9	58. 4	11.4	9. 5	1.0		1.2	36. 8		30, 9	7, 3	8. 1	29. 5	22, 8
Less than 1 year 3 months or less	. 100.0		100.0	21. 4 16. 6		38. 7	17. 9 13. 7	33. 2	3.5 2.9	5. 5	1.5		2.5	77. 1 82. 1		58, 8	13.0 13.3	12. 5	64.1 68.8	46, 3
4 to 11 months	100.0		100.0	31.7 32.1 46.8		40.3 54.7	27. 0 25. 9 37. 3	32.8 44.9	4.7 6.2 9.5	7.6 9.8	2.0 1.5 1.4		1.7 1.5	66. 3 66. 4 51. 8		58. 0 43. 8	12,5 12,8 10.8	13. 1 12. 0	53.8 53.6 41.0	44.9 31.8
5 to 9 years 10 years and over	100.0			66.3 89.1			53.0 73.5	61.5 80.8	13.3	11.9	1,0		1.1 0.4	32. 7 10. 5		AP C	7.3 2.5	7.9	25.4 7.9	
10 to 14 years 15 years and over	100.0			81. 4 92. 9		<u> </u>	64. 2 78. 1		17. 2 14. 8		0.6			18. 0 6. 8			1.7		13.8 5.1	
Colored farm operators, total	100.0		100.0	21. 6		25, 2	16.9	20, 8	4.8	4.4	0.8		0, 2	78. 0	1	74, 6	11.1	20, 3	68, 9	54. 8
Less than 1 year 3 months or less	100.0		100.0	3.9 3.4		5, 9	2.7	4.0	1.2	1.9	0.3 0.2 0.7		0, 3	95. 8 96. 4 93. 7		93, 8	7.8 7.8 7.8	14.8	88.0 88.7 85.9	79.0
4 to 11 months	100.0 100.0 100.0		100.0	5. 6 6. 2 11. 6		9. 3 14. 5	4. 2 4. 4 8. 5	6.5	1.3 1.8 3.1	2.8 3.5	0.3		0.2	93. 5 88. 0		90, 5 85, 2	10.8	17. 8 23. 0	83. 2 74. 5	62.2
5 to 9 years 10 years and over	100. 0 100. 0		100.0	23. 2 58. 2		30. 6 60. 6		24.8	5.9 11.2	5.8 7.3	0.4		0.3	76. 3 41. 5		69, 2 39, 3	15.1 10.4	25. 1 18. 7	61, 3 31, 1	20.6
10 to 14 years 15 years and over	. 100,0			43. 1 67. 2			33. 4 55. 2		9.7		0.4			58. 4 32. 6		-	13.0 8.8		43, 5 23, 8	
*	1		٠	ti .		<u> </u>	11 770	<u> </u>	1	1	1		'			nelugiy				<u></u>

^{1 5} to 10 years inclusive.

Includes II years and over.

^{\$ 11} to 14 years inclusive.

Table 15.—FARM OPERATORS IN THE SOUTH, BY YEARS ON FARM, COLOR, AND TENURE: 1930, 1925, AND 1920 [Statistics for 1930 relate to April 1, and for 1925 and 1920 to January 1. Figures for divisions and States in Tables 17 and 18. Corresponding data for croppers for 1930 are given in Table 29. "White" includes Mexicans and Hindus. "Colored" includes Negroes, Indians, Chinese, Japanese, and all other nonwhite races.]

			OWNERS				TENANTS	
YEARS ON FARM, COLOR, AND CENSUS YEAR	Total	All owners	Full owners	Part owners	Managers	All tenants	Cash 1	Other:
All farm operators 1990 1925 1929 1929 1929 1929 1929 1929 1929	3, 223, 816 3, 131, 418 3, 206, 664	1, 415, 675 1, 519, 193 1, 597, 225	1, 190, 683 1, 333, 429 1, 405, 762	224, 992 185, 764 191, 463	17, 358 10, 926 18, 318	1,790,783 1,601,299 1,591,121	238, 032 182, 614 856, 134	1, 552, 751 1, 418, 685 1, 234, 987
Reporting years on farm	3, 099, 449 3, 042, 419 3, 056, 264	1, 347, 563 1, 479, 490 1, 557, 645	1, 132, 114	215, 449 184, 442	16, 183 10, 560 16, 980	1, 735, 703 1, 552, 369 1, 481, 639	230, 644 335, 158 61, 584	1, 505, 059
Less than I year 1930 1925.	701, 217 778, 174	79, 396 111, 679 86, 926	63, 668 71, 251	15, 728 15, 675	3, 806 2, 976 3, 247	1, 481, 639 618, 015 663, 519 305, 942	61, 584 45, 358	556, 431 260, 584
1920	396, 115 508, 943 192, 274 433, 680 304, 599	46, 338 33, 058 79, 099 67, 298	36, 685 26, 983 62, 679	9, 653 6, 075 16, 414	2, 135 1, 671 2, 698 1, 445	460, 470 157, 545 351, 889 235, 796	44, 531 17, 053 41, 463	415, 939 140, 492 310, 426
1920 2 to 4 years 1920 1930	548, 637 563, 309 639, 913	143, 493 171, 683	114, 683 137, 969	28, 810 33, 714	3, 370 3, 960 2, 823	401, 174 387, 666 377, 225	70, 302 55, 942	830, 872 831, 724
5 to 9 years 1930 1930 1930 1938 1938 1938 1938 1938 1938 1938 1938	727, 676 443, 762 508, 833	259, 865 271, 367 230, 756 338, 853	228, 344 187, 876	45, 223 42, 880	1 5 125	450, 984 210, 059 168, 130	107, 059 36, 020	343, 925 174, 039
1920 1920 10 years and over	496, 848 957, 481 810, 960	279, 118 786, 635 701, 795	243, 568 679, 922	35, 550 106, 713	2, 947 1, 850 2, 943 2, 772 1, 466	184, 787 168, 074 107, 699	56, 798 35, 635	127, 989 132, 439
1929. 10 to 14 years	917, 588 224, 995	776, 541 233, 856 162, 708	717, 357 193, 629	59, 184 40, 227	2, 295 1, 449 588	138, 752 89, 690 41, 236	55, 641 17, 237	83, 111 72, 453
1925 s 15 years and over	204, 532 632, 486 606, 428	552, 779 539, 6 87	486, 293	66, 486	1, 323	78, 384 66, 463	18, 398	59, 986
Not reporting years on farm	124, 567 88, 909 156, 400	68, 112 39, 708 39, 580	58, 569 32, 559	9, 543 7, 021	1,175 366 1,338	55, 080 48, 930 109, 482	7, 388 20, 976	47, 692 88, 506
White farm operators, total 1930 1925	2, 342, 199 2, 399, 963	1, 223, 656 1, 324, 653	1, 050, 187 1, 173, 778	183, 469 150, 875	18, 529 10, 259	1, 091, 944 985, 051 887, 566	140, 112 103, 854 171, 210	951, 832 861, 197 716, 356
Reperting years on farm	2, 283, 760 2, 247, 217 2, 240, 586	1, 379, 656 1, 173, 721 1, 290, 545	1, 227, 204 998, 133	152, 432 175, 588	16,548 15,399 9,922	1, 058, 097 940, 119	135, 688	922, 409 663, 524
1920 Less than 1 year	2, 184; 132 590, 178 533, 569 288, 133	1, 346, 180 72, 142 99, 356	1, 199, 192 58, 690	146, 988 18, 452	2,798	822, 589 424, 394 431, 415	46, 164	378, 230
1920. 3 months or less. 4 to 11 months. 1 year. 1936.	288, 133 351, 559 148, 619	80, 938 41, 216 30, 926 70, 943	67, 227 33, 273 25, 417	13, 711 7, 943 5, 509	2, 024 1, 618	204, 210 308, 319 116, 075	29, 877 32, 352 13, 812 27, 170	174, 888 275, 967 102, 263
1925 1920	213, 916 369, 129	70, 943 61, 514 127, 415	57, 039 103, 589	13, 904 23, 826	1,362 3,010	217, 636 151, 040 238, 695 219, 915	27, 170 39, 118 30, 723	190, 468
2 to 4 years	374, 898 449, 065 467, 837	9 121 909	123, 230	27, 972 36, 135	2, 645	219, 915 216, 212 227, 956	48, 239	189, 192 179, 717
5 to 9 years	320, 696 388, 188 333, 331	230, 228 235, 274 203, 881 297, 478 239, 774 675, 553	199, 139 168, 212 211, 833	35, 669 27, 941	0,603	114, 012 88, 959 90, 883	17, 346 23, 153	96, 606 67, 780
16 years and over	. 760, 296 655, 828	9 501,909	590, 962	84, 591	_ 1.366	82, 140 52, 493 60, 845	14, 285	67, 855 42, 167
10 to 14 years	725, 691 250, 452 162, 684	602, 779 203, 069 140, 767	617, 404 170, 117	45, 375 32, 952	1,358 550	46, 025 21, 367	18, 678 7, 300	38, 725
15 years and over	509, 844 493, 144	472, 484 461, 202	420, 845	51, 639	- 816	36, 115 31, 126	6, 985	29, 130
Not reporting years on farm	94, 912 59, 377 99, 618	59, 935 34, 108 33, 456	82,054 28,012	7, 881 5, 444	. 337	33, 847 24, 932 64, 977	4, 424 12, 145	29, 423 52, 832
Colored farm operators, total	881, 687 831, 455 922, 914	182, 619 194, 540 217, 589	140, 496 159, 651 178, 558	41, 523 34, 889 39, 031	829 667 1 770	698, 839 636, 248 703, 555	97, 920 78, 760	600, 919 557, 488 518, 631
Reporting years on farm	852, 282 801, 833 872, 132	173, 842 188, 943 911 465	133, 981	39, 861 37, 454	784 638	677, 606 612, 250 659, 050	94, 956 176, 093	582, 650
Less than 1 year	201, 039 244, 605	7, 254	4, 978	2, 276	164	193, 621 232, 104 101, 732	15, 420	482, 957 178, 201 86, 251
3 months or less 1930 4 to 11 months 1930 1 year 1930	157, 384 43, 658	5, 122 2 132	1, 566	1, 964 1, 710 566	242 111 53	1 152, 151	12, 179	139, 972 38, 229
1925.	99, 623 178, 917	8, 150 5, 784 16, 078	5, 640 11, 094	2, 510		41, 470 134, 253 84, 756 162, 479	14, 293 31, 184	119, 960
2 to 4 years	. 188, 416 190, 828	20, 481 29, 637 36, 293 26, 875 41, 375	14, 739 27, 205	5, 74	2 184	167, 751 161, 013	25, 219	142, 532
5 to 6 years	123, 966	26, 878 41, 375	19, 664	9, 08 7, 21	144	06 047	58, 820 18, 674	164, 208 77, 373
1925 10 years and over	197, 183	39, 344 111, 082 99, 826	31, 735 88, 960	22, 12	2 169 100	79, 171 93, 904 85, 934 65, 206 77, 907 43, 665	33, 645 21, 350	60, 259 64, 584
1925 10 to 14 years	74, 543		99, 953 23, 512	13, 80 7, 27	228 5 91 - 38	77, 907 43, 665	36, 963 9, 937	40, 944 33, 728
15 years and over15901925.	. 122, 642	H 80.293	65, 448	14, 84	7 78 62	42, 269	11, 413	30, 856
Not reporting years on farm	29, 622	8, 177 5, 595 6, 124	6, 515 4, 547	-	29	23, 998	2, 964 8, 831	

^{1 1930} figures are for "cash tenants" only, while 1920 figures are for "cash," "standing renters," and "unspecified,"
1 1930 figures are for tenants other than those designated as "cash," while 1920 figures are for share, share-cash, and croppers only,
1 1 10 10 10 11 years and over.
1 11 to 14 years inclusive.

Table 16.—PER CENT DISTRIBUTION OF WHITE AND COLORED FARM OPERATORS IN THE SOUTH, BY YEARS ON FARM AND BY TENURE: 1930, 1925, AND 1920

[Statistics for 1930 relate to April 1, and for 1925 and 1920 to January 1. All percentages based on number of farm operators reporting number of years on farm, as shown in Table 15. See notes on that table. Figures for divisions and States in Table 19]

						C	WNER	8								T	BTHANTS			
YEARS ON FARM AND COLOR		TOTAL		Al	l owne	rs	Full c	wners	Part o	 wners	1	ANAGEI	RS	Al	l tenar	ıts	Ca	sh	Oti	her
	1930	1925	1920	1930	1925	1920	1930	1920	1930	1920	1980	1925	1920	1930	1925	1920	1980	1920	1930	1920
		PE	R CENT	DISTRI	BUTIO!	OFT	ENURE	CLASSI	CS BY	TERM	OF OCC	UPANC	Y						,	
All farm operators	100.0	100. 0	100.0	100. 0	100. 0	100. 0	100.0	100.0	100. 0	100. 0	100. 0	100, 0	100.0	100.0	100. 0	100. 0	100.0	100, 0	100. 0	100, 0
Less than 1 year 3 months or less	22, 6 16, 4	25, 6	13.0	5. 9 3. 4	7. 5	5.6	5. 6 3. 2	5. 2	7.3 4.5	8.5	23. 5 13. 2	28. 2	19.1	35. 6 26. 5	42.7	20.6	26.7 19.3	13. 5	37. 0 27. 6	22.7
4 to 11 months 1 year 2 to 4 years	6. 2 14. 0 18. 2	10. 0 21. 0	17.9 23.8	2. 5 5. 9 12. 7	4. 5 17. 6	9.2 17.4	2. 4 5. 5 12. 2	8. 4 16. 5	2.8 7.6 15.6	15.6 24.5	10.3 16.7 24.5	13. 7 26. 7	19.8 30.2	9. 1 20. 3 22, 3	15. 2 24. 3	27. 1 30. 4	7.4 18.0 24.3	21. 0 31. 9	9.3 20.6 22.0	28. 9 30. 0
5 to 9 years	14.3 30.9	1 16.7 2 26.7	15. 3 30. 0	17. 1 58. 4	1 22. 9 2 47. 4	17.9 49.9	16.6 60.1	17.7 52.2	19.9 49.5	19.3 32.1	18. 2 17. 1	117. 5 13. 9	17. 3 13. 5	12. 1 9. 7	1 10. 8 2 6. 9 8 2. 7	12.5 9.4	15.6 15.5	16. 9 16. 6	11.6	11.2 7.2
10 to 14 years	10. 5 20. 4	8 6. 7 19. 9		17. 4 41. 0	36. 4		17. 1 43. 0		18. 7 30. 9		9.0 8.2	8, 3		5. 2 4. 5	4.3		7. 5 8. 0		4.8	
White farm operators, total	100.0	100.0	100.0]]	100. 0	100.0	100.0	100.0	100.0	100.0	100.0) }			100.0	100.0	ì i	100.0	100.0	100.0
Less than 1 year	22.3 15.6 6.6	23. 8	13.2	6.1 3.5 2.6	7. 7	6.0	5.9 3.3 2.5	5.6	7.7 4.5 3.1	9, 3	23.7 13.1 10.5	28. 2	19.6	40. 1 29. 1 11. 0	45. 9	24.8	34.0 23.8 10.2	18.8	41.0 29.9 11.1	26. 3
1 year2 to 4 years	13.0 16.7	9, 5 20, 0 1 17, 3	16. 9 21. 4	6. 0 12, 9	4. 8 17. 8	9.5 17.5	5. 7 12. 3	8.6 16.6	7. 9 15. 9	16. 2 24. 6 19. 0	16.7 24.5	13. 7 26. 7	19.6 30.0	20.6 20.8	16. 1 23. 0	29. 0 27. 7	20.0 22.6 12.8	24.6 30.3	20.6 20.5 10.5	
1 year	14.3 33.8 11.1	29, 3 87, 3	15.3 33.2	17. 4 57. 6 17. 3	123. 1 246. 6 10. 9	17. 8 49. 2	16. 9 59. 2 17. 0	17. 7 51. 5	20.3 48.2 18.8	30. 9	18, 2 16, 9 8, 8	1 17. 6 2 13. 8 8 5. 5	17.4 13.5	10.8 7.8 4.3	1 9, 5 2 5, 6 3 2, 3	11.0 7.4	10. 5 5. 4	14. 6 11. 7	7.4	6.4
	I	22. 0 100. 0		40, 3 100, 0	35. 7	100. 0	42. 2 100. 0	100.0	29. 4 100. 0	100.0	8.1	8.2	100.0	3. 4 100. 0	3. 3 100. 0	100, 0	5, 1 100, 0	100.0	3. 2 100. 0	100. 0
Colored farm operators, total Less than 1 year 3 months or less	1	30, 5	100.0	4.2	6.5	2.8	3.7	2.3	5.7	5. 2	20.9	27. 9	15.0	28.6	37. 9	15.4	16. 2	8.8	30.6	17.9
3 months or less	18. 5 5. 1 16. 7	11 0	20. 5	2.9 1.2 4.7	3. i	7. 6	2.5 1.2 4.2	6.4	1.4 6.3	13.3	14, 2 6, 8 15, 7	19 0	22.3	22, 5 6. 1 19. 8	13. 8	24.7	12.8 3.4 15.1	17.7	24.0 6.6 20.6	
2 to 4 years	22. 1 14. 4	11.3 23.8 1 15.0	29.8 15.3	11.8 15.5	15. 7 121. 9		11.0 14.7	15.6 18.2	14. 4 18. 1	24.3	23. 5 18. 4		16.6	24.8 14.2	26. 3 112. 9	33.8 14.2	26. 6 19. 7	33. 4 19. 1	24. 5 13. 3	34. C
10 years and over 10 to 14 years 15 years and over	23.1 8.7 14.4	19.3 5.2 14.1	22.0	63. 9 17. 7 46. 2	3 11. 6 41. 2	53.8	66, 4 17, 5 48, 8	57.4	55.5 18.3 37.2	36.9	21.6 11.6 9.9	315.7 16.0 9.7	14.1	12.7 6.4 6.2		11.8	22.5 10.5 12.0	21.0	11.1 5.8 5.3	
10 years and 0 ver	12.2	12.1	1	11	<u> </u>	mon	OF OCCU	i No	<u> </u>		1	!	1	1	1	}			1	1
	1	1,,,,	1	11	1	I	II .	1	1	1 .	1	1	۱	1 50 0	51. 0	48. 5	7.4	11.0	48. 6	87.
All farm operators		100.0	100.0	43. 5 11. 3	48. 6 14. 4	21.9	36. 5 9. 1	18.0	7.0	4.0		1	0.6	56.0 88.1	85, 3	1	8.8	11.5	79.4	65, 8
Less than 1 year 3 months or less. 4 to 11 months. 1 year. 2 to 4 years. 5 to 9 years and over. 10 to 14 years. 15 years and over.	100, 0 100, 0			9. I 17. 2			7. 2 14. 0		1.9		0.4			90. 5 81. 9			8.7 8.9 9.6	12.8	81.7 73.1 71.6	
1 year 2 to 4 years 5 to 9 years	100.0 100.0 100.0	100. 0 100. 0 100. 0	100.0 100.0 100.0	18. 2 30. 5 52. 0	22. 1 40. 6 166. 6	26. 2 37. 3 59. 8	14. 5 24. 5 42. 3	20.9 31.1 52.2	3.8 6.0 9.7	5.3 6.2 7.6	0,7	0.5	0.6 0.7 0.6	81. 1 68. 8 47. 3	58.9	62.0	9.9 8.1	14.7 12.2	58. 9 39. 2	47. 2 27. 4
10 years and over 10 to 14 years	100.0	100.0	100.0	82. 2 72. 0	286. 5 379. 6	84. 6	71.0 59.6	78. 2	11.1 12.4	6.4	0.3	20.2	0.3	17.6 27.6	² 13. 3 ² 20. 2	15, 1	3.7 5.3 2.9	6.1	13. 8 22. 3 9. 5	
White farm operators, total		100.0	100. 0	52. 2	57. 6	61.6	78, 9 44, 4	54. 9	7.8	6.7	0. 2	0.1	0.7	47, 1		_	6.0	7. 8	= ===	=
•	Į.	100.0	100.0	14.4	18.6		11.7	23.3	2.7	4.8	0,7	0.5	1.0	84. 8 87. 7		70.9	9.2 9.2	10.4	75, 6 78, 5	
Less than 1 year	100.0 100.0	L	100.0	11.7 20.8 24.4		34.5	9. 5 17. 1 19. 6		2.3 3.7 4.8	6. 5	0.9	0.6	0.8	78. 1 74. 7	70.6	64.7	9.3	10.6	- 68. 8 65. 4	54.
l year 2 to 4 years 5 to 9 years	. 100, 0	100.0	100.0	40.3 63.6	51. 3 176. 6	50.3 71.9	32, 9 52, 5	42.6 63.6	7.5 11.1 11.1	8.4	0.9	10.5	0.8	35. 6	48. 1 122. 9 18. 0	27.3	8.2 5.4 1.9	10. 3 6. 9 2. 6	30.1	20.
10 years and over 10 to 14 years 15 years and over	_ 100.0	100.0	100.0	88. 9 81. 1 92. 7	3 86. 5	91.3	77. 7 67. 9 82. 5	85.1	13. 2	6.3	- 0.5	10.8		18.4	\$ 13. 1 6. 3		2.9 1.4		15.5	·
Colored farm operators, total	1	1	100.0	1)	1	1	15.7	1	4.7	4. 3	1 .	1	0.2	79.5	ì	75, 6	11,1	20. 2	68. 4	55.
Less than 1 year 3 months or less	100.0		100, 0	3.6	5. 0	5. 5	. 2.2		1.1	1,8	0.1		0.2	96.7		94. 2	7.7 7.7	14.8	_1 88. 9	!
4 to 11 months	100.0 100.0	100.0	100.0	- 4.9 -5.7	6. 4	9.0	3.6 4.0	6. 2		2.8	0.1 0.1 0.1	0.1	0.2		93. 5	90. 8 85. 8	7. 4 10. 0 18. 4			2 73.
2 to 4 years 5 to 9 years 10 years and over	- 100.0 - 100.0	100.0	100.0	21.8	134.3 264.3	29.5 59.3	16.0 45.1	23.8 52.1	5.9	5.7 7.2	0.1	10.1 20.1	0.2	78.0 43.6	1 65. 6 2 35. 6	70.8 40.6	15.2 10.8	25. 2 19. 8	62. 9 32. 8	45. 21.
10 to 14 years	100.0	100.0		41.3	3 52. 4		31.5		1 0 0		1 6 7	* 0. 1		58. 6 34. 5			13. 3 9. 3		45. 2 25. 2	

^{1 5} to 10 years inclusive.

³ Includes 11 years and over.

¹¹¹ to 14 years inclusive.

TABLE 17 .- FARM OPERATORS BY TENURE, BY YEARS ON

[Statistics for 1930 relate to April 1, and for 1925 and 1920 to January 1,

2 - 1 - 2 1	l			1				Statistics							==
ļ		4 p - m - 1	RM OPERA				1	NUMBER						1 year	
	DIVISION OR STATE AND		EM OPERA NUMBER)	TOES		Total			1930	than 1	year			1 year	
	TENULE	1930	1925	1920	1990	1925	1920	Total	3 months or less	4 to 11 months	1925	1920	1930	1925	1920
and the second	UNITED STATES								OI 1008						
1 2 3 4 5 6 7 8	All farm operators Owners Full owners Part owners Managers Tenants Cash 4 Other 4 GEOGRAPHIC	4, 388, 648 3, 568, 394 2, 911, 644 656, 750 55, 889 2, 664, 365 489, 210 2, 175, 155	6, 371, 640 3, 868, 332 40, 700 2, 462, 608	6, 448, 843 2, 925, 090 3, 366, 510 558, 880 68, 449 2, 454, 804 648, 170 1, 806, 634	6, 036, 818 3, 401, 637 2, 771, 964 629, 693 52, 240 2, 382, 915 474, 668 2, 108, 307	39, 197 2, 399, 521	6, 227, 539 3, 845, 236 3, 298, 623 546, 613 64, 611 2, 318, 292 615, 976 1, 702, 316	12, 604 813, 539 120, 188	17, 762 7, 153 603, 297 85, 060	5, 448 210, 242 35, 128	1, 150, 056 233, 990 11, 673 904, 393	32, 328 14, 341 426, 774 85, 178	8, 745 496, 542 84, 357	589, 084 166, 622 5, 794 366, 618	305, 670
9	DIVISIONS NEW ENGLAND All farm operators	134, 925	159, 489	158, 564	118, 227	155, 940	158, 199	6, 433	1, 606	4, 827	10, 285 7, 538	10, 194	6, 828		9, 899
10 11 12 13 14 15	Owners. Full owners. Part owners. Managers. Tenants. Cash 4. Other 4.	R 904	148, 159 2, 462 8, 868	133, 841	108, 040 101, 554 6, 486 2, 730 7, 567 5, 152 2, 415	2, 363 8, 659	131, 351 6, 191	4, 431 133 376 1, 493 955	1, 026 39 119 422 235	3, 405 94 257 1, 071 720	389	7, 335 282 675	255 344 1, 284 926	280 1, 378	7, 273 6, 842 431 590 2, 036 1, 479 557
17 18 19 20 21 22 23 24	MIDDLE ATLANTIC All farm operators Owners Full owners Part owners Managers Tenants Cash 4 Other 1	675-00 QAVE	418, 808 348, 179 4, 465 66, 224	327, 104 304, 603 22, 501	19, 976 5, 659 50, 580 20, 147	339, 032 4, 336	320, 121 298, 083 22, 038	11, 864 478 1, 093 9, 891 3, 723	5, 556 5, 348 211 631 6, 664 2, 220	6, 783 6, 516 267 462 3, 227 1, 503	38, 551 20, 431 1, 061 17, 059	16, 299 15, 352 947	14, 004 13, 124 880 944 8, 533 3, 483	16, 957 	19, 177 17, 487 1, 690
25 20 27 28 29 30 31	EAST NORTH CENTRAL All farm operators. Owners. Full owners. Part owners. Managers. Tonants. Cash other i	570, 660 123, 232 8, 633 963, 972	1, 051, 572 771, 876 6, 606 273, 090	304, 407	544, 886 117, 863 8, 184 255, 668 61, 008	1, 030, 640 755, 882 6, 385 268, 373	755, 437 650, 648 105, 389 12, 695	29, 059 25, 509 3, 550 2, 155 54, 656 13, 569	15, 08 12, 98 2, 09 1, 29 40, 64 9, 25	12, 522 1, 45 7 858 1 14, 013 4, 310	38, 632	39, 445 35, 440 4, 005 2, 923 34, 778 10, 122	30, 354 25, 152 5, 202 1, 457 42, 123 10, 462	30, 705	50, 205 41, 528 8, 677 2, 622
33 34 35 36 37 38 39 40	WEST NORTH CENTRAL All farm operators Owners Full owners Part owners Managers Tenants Cash 4 Other 5	1, 112, 758 961, 115 457, 770 208, 345 7, 471 444, 160 121, 600	5, 568	167, 907 10, 776 375, 619 119, 999	439, 81, 196, 07, 7, 11, 432, 296 118, 64;	1, 094, 602 675, 052 7 4 5, 444 110	700, 419 534, 499 165, 920 10, 022 364, 331 116, 146	29, 62 22, 62 7, 000 2, 39 99, 78 28, 86	18,04 13,79 4,24 1,64 76,58 1 22,78	4 35, 54 2 11, 58 7 8, 82 5 2, 75 0 75 2 23, 20 0 6, 08	151, 04 1 30, 67 6 7 2, 18 7 118, 18	95, 748 1 38, 038 30, 204 7, 834 3 3, 056 7 54, 651 16, 044	30, 108 20, 982 9, 126 1, 231 72, 417 19, 836	24, 975	53, 451 39, 413 14, 038 2, 332 81, 696 24, 491
41 42 43 44 45 46 47 48	SOUTH ATLANTIC All farm operators. Owners. Full owners. Part owners. Managers. Tenants. Cash 4 Other 4	539, 938 467, 100 72, 830 8 944	6, 13	607, 080 546, 563 60, 526 7 9, 796 542, 088	511, 69 442, 12 69, 56 8, 25 493, 00 76, 20	589, 335 4 7 7 5, 92	591, 901 533, 818 58, 083 9, 080 1 501, 745 141, 705	23, 66 19, 65 4, 00 1, 50 164, 59 5 20, 03	7 14,37 9 11,73 8 2,64 2 86 8 131,76	8 9, 28 4 7, 92 4 1, 30 0 64 2 32, 83 6 4, 89	9 36, 15 5 4 1, 50	5 25, 20 21, 62 3, 58 8 1, 52 8 95, 22 18, 27	25, 47, 42, 44, 44, 44, 44, 44, 44, 44, 44, 44	24, 221 3 	43, 911
49 80 81 82 83 84 85 86	EAST SOUTH CENTRAL All farm operators. Owners. Full owners. Fart owners. Managers. Tenants. Cash 4 Other 5	465, 348 397, 594 67, 754 2, 858 593, 978	1, 73	5 825, 808 408, 054 57, 754 1 3, 500 5 522, 286 137, 766	444, 79 879, 78 65, 03 2, 70 575, 78 94, 00	5 487, 13 2 1,60 6 1,60 8 488, 83	5 514, 976 459, 155 55, 818 3 3, 299 6 489, 456 130, 44	21, 77 5, 36 60 9 200, 10 7 21, 45	1 12,68 4 8,38 8 86 3 150,11	3 11,10 0 9,12 3 1,98 9 23 8 49,98	2 85, 47	0 81,50 26,68 4,82 0 58 1 95,90 1 16,15	8 27, 10 1 21, 67 5 5, 48 7 44 8 119, 75 1 16, 29	9 23, 04; 2 7	42, 531 9, 691 686 135, 092 27, 469
57 58 59 60 61 62 63 64	WEST SOUTE CENTRAL All farm operators Owners Full owners Part owners Managers Tenants Cash 4 Other 5	416, 297 225, 989 84, 408 5, 506 687, 231 62, 319 624, 912	2.05	464, 326 391, 146 73, 186 8 8, 013 3 526, 743 67, 766	391, 07 310, 22 30, 84 5, 21 666, 91 60, 44	7 403, 02 8 2, 97 7 2, 97 1 588, 92	2 450, 77- 380, 23 70, 54 4 4, 61- 9 490, 43 63, 00	4 28, 59 3 22, 23 1 6, 35 5 1, 69 2 253, 31 6 20, 10	4 195, 45 4 15, 93 8 12, 36 6 3, 63 6 178, 56 0 13, 54 4 165, 04	9, 50 26 2, 78 36 79 30 74, 72	314, 53 40, 05 17 40, 05 17 10 10 11, 04 24 273, 45 16	12 146, 15 4 30, 21 22, 94 7, 26 18 1, 13	6 161, 42 4 26, 50 6 19, 97 8 6, 53 5 94	8 109, 89 5 20, 03	5 186, 857 4 47, 360 35, 451 11, 909 0 1, 016

^{1 5} to 10 years inclusive.

Includes 11 years and over.

^{1 11} to 14 years inclusive.

FARM, BY DIVISIONS AND STATES: 1930, 1925, AND 1920

				NUMBER	REPORTING	YEARS O	N FARM—C	ontinued								
	2 to 4 years			5 to 9 year	8			10 yes	rs and ov	er	West Company of the Company of Property of the Company of the Comp			NOT REP RE ON FAI		
							Total		10 to 1	4 years	15 years	and over				
1930	1925	1920	1930	1925 1	1920	1930	1925 3	1920	1930	1925 3	1930	1925	1930	1925	1920	
1, 013, 354 406, 108 322, 234 83, 874 12, 241 595, 005 114, 904 480, 101	1, 295, 470 663, 947 	536, 805	EGG 492	1, 215, 291 894, 040 	1, 086, 458 738, 467 617, 857 120, 610 10, 439 337, 552 109, 971 227, 581	2, 391, 962 2, 066, 774 1, 702, 748 364, 026 9, 631 315, 557 76, 993 238, 564	2, 018, 628 1, 821, 162 5, 274 192, 192	2, 184, 391 1, 924, 265 1, 710, 559 213, 706 8, 998 251, 128 97, 159 153, 969	795, 803 617, 841 486, 871 130, 970 4, 657 173, 305 40, 062 133, 243	529, 741 446, 588 2, 148 81, 005	1, 596, 159 1, 448, 933 1, 215, 877 233, 056 4, 974 142, 252 36, 931 105, 321	1, 488, 887 1, 374, 574 3, 126 111, 187	189, 680 27 057	153, 161 88, 571 1, 503 63, 087	220, 804 79, 854 67, 887 11, 967 4, 438 136, 512 32, 194 104, 318	2 3 4 5 6 7
13, 836 11, 584 10, 930 654 555 1, 697 1, 199	605	24, 272 19, 844 18, 748 1, 000 1, 217 3, 211 2, 425 786	22, 887 20, 865 19, 490 1, 875 600 1, 422 450	485	24, 042 1, 239 927 1, 980	4, 069 855 1, 671 1, 100	74, 042 	74, 384 3, 143 1, 156 1, 963	ມວນ	16, 454 15, 781 218 455	48, 992 47, 589 44, 803 2, 726 512 891 591 300	*386 712	5, 746 318 206 318 186	99 209	2, 490 128 237	15
45, 693 32, 402 30, 067 2, 333 1, 245 12, 045 4, 052 7, 090	1, 072 18, 437	1 43. 159	66, 133 55, 462 51, 246 4, 213 1, 001 9, 670 3, 812 6, 858	73, 059	57, 257 4, 866 1, 777	182, 909 171, 093 159, 023 12, 070 1, 372 10, 444 4, 177 6, 267	162, 979	164, 828 10, 536	55, 447 49, 484 45, 535 3, 949 5, 358 2, 030 3, 328	41, 506 37, 728 308 3, 470	127, 462 121, 609 113, 488 8, 121 765 5, 086 2, 147 2, 939	105 051	12, 866 926 394 1, 875 728	10, 969 9, 147 129 1, 693	6, 520 463 526 3, 362 1, 777	17 18 19 20 21 22 23 24
132, 198 69, 302 55, 89- 13, 408 1, 913 60, 986 14, 400 46, 57	125, 990 1 3 1, 604 0 76, 055	19, 932 3, 607 94, 063	149, 584 102, 218 81, 345 20, 875 1, 255 46, 107 10, 473 35, 634	985 7 50, 215	23, 411 1, 927 59, 557	485, 016 431, 818 350, 989 74, 829 51, 396 51, 096 39, 706	422, 963 387, 812 709 34, 442		150, 452 122, 087 97, 171 24, 916 653 27, 712 6, 341 21, 372	106, 191 90, 344 275 15, 572	334, 563 309, 731 259, 818 49, 913 742 24, 089 5, 755 18, 334	816, 779 297, 468 434 18, 870	39, 903 31, 141 25, 771 5, 370 453 8, 309 1, 837 6, 472	20, 932 15, 994 221 4, 717	21, 050 11, 349 9, 899 1, 450 8, 845 8, 845 5, 451	26 27 28
177, 786 68, 74 45, 32: 23, 41: 1, 58: 107, 45: 28, 74: 78, 71:	1 106, 048 2 1, 208	238, 132 113, 850 80, 028 33, 828 2, 529 121, 747 38, 290 83, 457	170, 707 89, 906 57, 556 32, 356 944 79, 856 21, 056	166, 877 3 643 72, 149	37, 564 1, 171 64, 934	491, 248 417, 510 293, 340 124, 170 975 72, 78 20, 146 52, 637	382, 565 346, 482 346, 483 35, 586	403, 015 360, 778 288, 122 72, 656 934 41, 303 15, 112 26, 191	167, 009 123, 080 78, 600 44, 390 44, 394 43, 486 11, 761 31, 722	103, 396 85, 584 212 17, 600	324, 240 294, 430 214, 650 79, 780 29, 297 8, 383 20, 912	279, 169 260, 898 	37, 455 25, 224 17, 953 7, 271 358 11, 873 2, 958 8, 915	16, 711 10, 744 	22, 179 10, 737 8, 750 1, 987 754 10, 088 3, 853 6, 835	34 35 36 37 38 38
170, 19' 58, 22: 48, 58: 9, 64: 2, 13: 109, 83: 18, 20: 91, 63:	8 100, 100 5 3 0 1, 641 9 119, 108	91, 158 78, 377 12, 781 2, 767	11, 65	128, 876 1, 120 1, 120 1, 158, 154	106, 024 94, 220 11, 804 1, 757	318, 586 280, 456 38, 135	299, 981 3 4 845 3 40, 032	325, 602 302, 896 22, 706 1, 349 2 55, 212	87, 812 74, 970 12, 842 836 28, 50- 5, 77-	67, 059 2 350 4 15, 398	230, 777 205, 486 25, 291	232, 922 493 24, 634	28, 286 24, 976 3, 263 707 16, 570 2, 597	19, 971	15, 188 12, 745 2, 443 783	42 48 44 45 46 47
191, 576 59, 196 48, 522 10, 663 131, 756 23, 788 107, 968	88, 985 8	85, 432 72, 040 13, 392 1, 017	77, 27- 64, 14- 13, 13- 51- 68, 66- 16, 14-	111, 421 0 297 3 52, 234	88, 818 78, 276 10, 542	254, 08 223, 65 30, 436 52 55, 506	7 228, 216 1 25 2 25 8 35, 33	256, 992 239, 625 17, 367 462 3 49, 519	77, 543 65, 633 11, 900 284 29, 590 7, 960	51, 821 7 3	176, 544 158, 014 18, 530 237	176, 390 142 22, 49	5 20, 553 17, 883 2, 721 3 17, 4 18, 190 2, 913 15, 277	10, 690 68 17, 660	10, 838 8, 902 1, 936 207	50 51 52 58 54 55
	70, 780	94, 977 75, 927 19, 050 1, 341 147, 867 20, 462 127, 405	67, 75, 16, 40, 71; 77, 16; 8, 21; 68, 94;	98, 556 3 3 2 432 7 57, 742	84, 276 71, 073 13, 203 6 639 2 55, 256 9, 393 45, 863	213, 956 175, 816 38, 146 656, 386 6, 916 49, 47	0 178, 590 5 360 3 360 3 32, 33	3 193, 947 174, 836 19, 111 3 484 4 34, 021 7, 232 26, 789	68, 50. 53, 02: 15, 47: 32: 31, 59: 3, 49: 28, 09:	1 43, 828 2 129 1 129 1 12, 999	145, 458 122, 798 22, 668 330 24, 798 3, 418 21, 378	129, 776 23 19, 33	19, 320 15, 76 3, 559 7 289 6 20, 329 1, 878	9,042	13, 554 10, 913 2, 642 398 36, 314 4, 763	58 2 59 2 60 8 61 5 62 3 63

^{4 1930} and 1925 figures are for "cash tenants" only, and 1920 figures are for "cash," "standing renters," and "unspecified."

1 1930 and 1925 figures are for tenants other than those designated as "cash," and 1920 figures are for share, share-cash, and croppers only.

TABLE 17.-FARM OPERATORS BY TENURE, BY YEARS ON

[Statistics for 1930 relate to April 1, and for 1925 and 1920 to January 1.

20000					77 ў радуу і в стуруу устана сейна адара 19 жі шара паверы сеў ў сястана адара	man - ir ya ili ili ili ili ili ili ili ili ili il					April 1, 2	<u> </u>			
			ARM OPERA: (SUMBER)	roks	PORCHARISTANIA PROPERTY - MINISTRALIA	akila 190-delik manada badan eritera erasa			Les	than 1 y	rear			1 year) [
	DIVISION OR STATE AND TENURE	:	3.04 () an 12 (6.15.)			Total		***************************************	1980						
		1930	1925	1920	1930	1995	1920	Total	3 months or less	4 to 11 months	1928	1920	1930	1925	1920
	GEOGRAPHIC DIVISIONS—Continued MOUNTAIN				-										
1 22 3 4	All farm operators Owners Full owners Part owners	941, 814 178, 898 130, 287 48, 611	179, 198	944, 109 202, 515 165, 094 87, 421	46, 314	225, 113 174, 776	236, 219 196, 955 160, 072 36, 883	29, 346 10, 957 8, 767 2, 190	18, 799 5, 442 4, 352 1, 090	5, 515 4, 415 1, 100		11, 523 9, 738 1, 785	23, 873 11, 845 8, 437 2, 908	16, 694 7, 380	28, 659 16, 792 13, 447 3, 845
5 7 8	Managers. Tenants Cash ' Other s	3, 300 58, 826 15, 712 43, 114	51, 784	4, 116 37, 478 12, 724 24, 754	3, 365 56, 691 15, 150 41, 541	2, 262 51, 075	3, 784 35, 480 11, 913 23, 567	911 17, 478 4, 807 12, 671	507 12, 850 3, 152 9, 698	404 4,628 1,655 2,973	790 21, 016	1, 082 6, 906 2, 206 4, 700	565 11, 463 3, 190 8, 273	9, 018	774 11, 093 3, 258 7, 835
9 10 11 12 13 14 15	All farm operators Owners Full owners Part owners Managers Tenants Cash 4 Other 5	961, 792 205, 615 176, 731 28, 864 9, 848 46, 270 24, 867 21, 463	215, 930	234, 164 180, 144 154, 614 26, 130 7, 033 46, 987 26, 028 20, 959	248, 878 195, 268 167, 866 27, 532 9, 970 44, 410 28, 864 20, 546	258, 865 210, 610 7, 851 40, 404	229, 115 177, 117 151, 367 25, 750 6, 638 45, 360 25, 058 20, 302	27, 210 13, 130 11, 937 1, 193 1, 863 12, 217 6, 689 5, 528	11, 201 4, 709 4, 284 425 824 5, 668 2, 883 2, 785	7, 653 768 1, 039 6, 549 3, 806	30, 957 15, 363 2, 238 13, 356	17, 750 2, 000	23, 516 13, 177 11, 575 1, 602 1, 506 8, 833 5, 003 3, 830	20, 925 12, 443 1, 204 7, 278	25, 858 15, 279 12, 932 2, 347 1, 116 9, 463 5, 121 4, 342
	New England														======
17 18 19 20 21 22 23 24	MAINE All farm operaions Owners Full owners Part owners Managere Tenants Cash 4 Other 5	\$9,006 36,748 35,468 1,280 588 1,755 1,829 426	47, 984 350 1, 699	48, 297 45, 437 44, 234 1, 213 786 2, 004 1, 701	36, 747 34, 611 31, 398 1, 213 461 1, 675 1, 278	49, 179 47, 176 337 1, 986	47, 480 44, 784 43, 591 1, 193 747 1, 899 1, 616 283	1, 810 1, 390 1, 366 24 75 345 271 74	406 330 323 7 20 56 42 14	1, 060 1, 043 17 55 289 229	2, 786 2, 159 70 507	2, 466 1, 968 1, 904 64 187 361 316 45	1, 976 1, 537 1, 471 66 76 363 292	2, 275 1, 978 42 255	2, 603 2, 137 2, 061 76 98 368 310 58
25 26 27 28 29 30 31 32	NEW HAMPSHIRE All farm operators Owners Full owners Part owners Managers Tenants Cash 4 Other 5	355 796 620	156 1,014	20, 523 18, 604 17, 806 768 546 1, 872 1, 248	332 757 597	20, 657 19, 512 153 992	19, 990 18, 198 17, 482 746 515 1, 277 1, 157	742 562 542 20 39 141 119 22	140 107 103 4 6 27 22 5	455 439 16 33 114 97	1, 292 995 	1, 299 995 967 28 68 236 213	778 614 590 24 41 123 106	1, 114 923 19 172	1, 253 941 886 55 70 242 219 23
33	VERMONT	64 sae	07 was	90 000	00 001	A. 414	A0. to a								
31 35 37 38 39 40	All farm operators Owners Full owners Part owners Managers Tenants Cash 4 Other 4	24, 898 22, 000 20, 662 1, 347 480 2, 462 1, 171 1, 238	24, 889 307 2, 590	29, 075 25, 121 23, 926 1, 195 2, 386 1, 730 1, 647	23, 991 21, 198 19, 902 1, 296 451 2, 342 1, 140 1, 202	27, 411 24, 562 297 2, 552	28, 522 24, 716 23, 550 1, 166 523 3, 283 1, 682 1, 601	2, 08.5 1, 299 1, 257 42 104 682 308 874	285 275 10 32 232	1,014 982 32 72 450	2, 851 1, 504 77 770	2,864 2,014 1,938 76 132 718 346 372	1, 744 1, 258 1, 196 62 71 415 223 192	1, 808 1, 291 61 456	2, 350 1, 582 1, 476 106 82 686 334 352
41	MASSACHUSETTS All farm operators	25, 598	00.000	20.00											
42 43 44 45 46 47 48	Owners Full owners Part owners Managers Tenants Cash ' Other '	23, 198 21, 419 1, 788 988 1, 442 1, 085	30, 876 979 1, 605	32, 061 28, 087 26, 515 1, 572 1, 627 2, 287 1, 934 353	24, 082 21, 842 20, 154 1, 688 1, 262 1, 262 1, 030	92, 332 29, 861 929 1, 543	\$1, 252 27, 497 25, 967 1, 540 1, 555 2, 181 1, 841	974 722 694 28 93 159 124	10 35 48 36	721 552 534 18 58 111 88 23	2, 163 1, 609 118 436	1, 919 1, 440 1, 378 62 193 286 238 48	1, 826 1, 040 985 55 87 199 155	78 221	1, 940 1, 418 1, 321 97 183 339 272 67
40	RHODE ISLAND														
50 51 52 53 54 55 56	All farm operators Owners Full owners Part owners Managers Tenants Cash 1 Other 1	8, 382 2, 808 2, 525 268 99 415 335 80	3, 263 176 472	4, 088 3, 245 2, 971 274 205 633 611 22	8, 181; 2, 630 2, 361 269 922 399 524 75	3, 883 3, 240 176 466	2, 970 3, 160 2, 894 206 198 612 590 22	167 71 67 4 7 29 25	34 23 20 3 3	48	249 148 20 74	163 92 85 7 14 57 54 8	150 90 95 4 12 39 35 4	228 139 	948 129 117 12 31 83 82
57	CONNECTICUT All farm operators	17, 195	28, 240	99 852	ia dat	92, 478	90 44	. 3p4. in		1					
58 59 60 61 62 63 64	Owners Full swners Part owners Managers Tenants Cash 4 Other 5	15, 586 14, 271 1, 315 541 1, 058 798 270	21, 258 494 1, 488	22, 655 19, 606 18, 369 1, 297 1, 070 1, 919 1, 570	16, 401 14, 863 13, 598 1, 205 1, 022 777 255	20, 567 471 1, 440	23, 044 19, 187 17, 907 1, 280 1, 017 1, 840 1, 510	715 520 506 15 68 137 108	294 150 140 23 51 39	370 360 10 35	82 296	1,063 45 131	854 652 608 44 57 145 115		1, 510 1, 066 981 85 126 318 262

^{1 5} to 10 years inclusive.

Includes 11 years and over.

¹¹¹ to 14 years inclusive.

FARM, BY DIVISIONS AND STATES: 1930, 1925, AND 1920-Continued

				NUMBER :	REPORTING	YEARS O	N FARMC	ontinued								
	2 to 4 years			5 to 9 year	8	-		10 yea	rs and ov	/er			NUMBEI YE	R NOT REI	PORTING RM	
		-					Total		10 to 1	4 years	15 years	and over				
1930	1925	1920	1930	1925 1	1920	1930	1925 2	1920	1930	1925 8	1980	1925	1930	1925	1920	
\$8, 905 23, 552 16, 886 6, 686 722 14, 631 3, 750 10, 881	42, 755 29, 379 	66, 220 53, 507 43, 084 10, 423 1, 048 11, 665 4, 048 7, 617	34, 890 26, 461 18, 852 7, 609 554 7, 875 1, 978 5, 897	62, 582 56, 477 333 5, 772	57, 668 53, 251 41, 828 11, 423 515 3, 902 1, 589 2, 313	100, 193 94, 396 67, 455 26, 941 553 5, 244 1, 425 3, 819	2,422	64, 161 61, 882 51, 975 9, 907 305 1, 914 812 1, 102	36, 735 33, 409 23, 317 10, 092 263 3, 063 781 2, 282	118 1,376	63, 458 60, 987 44, 138 16, 849 290 2, 181 1, 537	45,077 43,835 196 1,046	14, 607 12, 187 9, 890 2, 297 285 2, 135 562 1, 573	109	7, 890 5, 560 5, 022 538 332 1, 998 811 1, 187	6
41, 636 28, 844 25, 166 3, 678 2, 200 10, 532 5, 905 4, 627	84, 898 51, 344 2, 196 11, 358	51, 354 34, 924 28, 994 5, 930 1, 711 14, 719 8, 173 6, 546	49, 754 40, 752 34, 927 5, 825 1, 713 7, 289 3, 853 3, 436	62, 382 55, 272 	49, 265 41, 513 34, 956 6, 557 1, 179 6, 573 2, 808	106, 762 99, 495 84, 261 15, 234 1, 728 5, 539 2, 414 3, 125	79, 703 76, 188 	70, 157 65, 651 56, 735 8, 916 869 3, 637 1, 982 1, 655	41, 804 37, 687 31, 634 6, 653 902 3, 215 1, 403 1, 812	28, 139 26, 414 	64, 958 61, 808 52, 627 9, 181 826 2, 324 1, 011 1, 313	51, 584 49, 774 479 1, 311	12, 855 10, 217 8, 885 1, 332 778 1, 860 943 917		5, 049 3, 027 2, 647 380 395 1, 627 970 657	10 11 12 13 14 15
4, 045 3, 572 3, 415 157 94 379 295 84	92 415	6, 789 6, 050 5, 831 219 224 515 434 81	6, 282 5, 930 5, 677 253 94 258 186 72	70 264	7, 938 7, 472 7, 244 228 123 343 294 49	22, 634 22, 182 21, 469 713 122 330 234 96	63 225	27, 634. 27, 167 26, 551 606 165 312 262 50	5, 710 5, 505 5, 247 258 54 151 105 46	22 80	16, 924 16, 677 16, 222 455 68 179 129 50	21, 136 20, 950 	2, 259 2, 137 2, 070 67 42 80 51	13	797 653 633 20 39 105 85	17 18 19 20 21 22 23 24
1, 621 1, 399 1, 319 80 60 162 128 34	40 260	3, 057 2, 570 2, 434 136 142 345 316 29	2, 594 2, 373 2, 221 152 77 144 114 30	36 154	3, 580 3, 223 3, 073 150 102 235 212 23	8, 250 7, 948 7, 469 479 115 187 130	36 131	10, 821 10, 469 10, 092 377 133 219 197 22	2, 385 2, 196 2, 035 161 52 87 62 25	13 58	5, 915 5, 752 5, 434 318 63 100 68 32	8, 127 8, 031 23 73	921 859 825 84 23 39 23 16	408 383 	583 406 384 22 31 96 91 5	26 26 27 28 29 30 31 32
3, 076 2, 459 2, 315 144 108 509 254 255	74 665	5, 266 4, 203 3, 953 250 141 922 465 457	4, 530 4, 071 3, 795 276 80 379 182 197	49 880	5, 364 4, 765 4, 538 227 84 515 284 231	12, 556 12, 111 11, 339 772 88 357 173 184	11, 696 11, 379 	12, 688 12, 152 11, 645 507 94 442 253 189	4, 047 3, 812 3, 528 284 46 189 87	17 115	8, 509 8, 299 7, 811 488 42 168 56	8,796 8,611 19 166	907 811 760 51 29 67 31	10 38	543 405 376 20 35 103 57	33 34 35 36 37 38 38 38 40
2, 859 2, 367 2, 231 136 176 316 248 68	5, 557 216 412	5, 038 3, 980 3, 715 265 381 677 567 110	5, 227 4, 732 4, 365 367 196 299 229 70	6, 872 6, 409 211 252	6, 252 5, 476 5, 172 304 362 414 364 50	11, 879 1, 102 336 389 280	306 222	16, 084 15, 183 14, 371 812 436 465 400 65	3, 927 3, 648 3, 312 336 118 161 120 41	85	9, 779 9, 333 8, 567 766 218 228 160 68	11, 719 11, 388 194 137	1, 506 1, 356 1, 256 100 70 80 49	1, 009 50 62	768 590 558 32 72 100 93	3 41 42 43 44 45 46 47 48
379 257 234 23 12 110 97	576 52 147	640 402 371 31 52 186 179 7	523 58 23		757 587 533 54 43 127 122 5	1, 622 1, 442 180 88 119	1,770 42 89	2, 167 1, 950 1, 788 162 58 159 153 6	495 429 373 56 14 52 38	336 12 34	1, 284 1, 193 1, 069 124 24 67 47	1, 519 1, 434 30 55		6	113 85 77 8 21 21	5 49 5 50 7 51 8 52 7 53 1 54 1 55 - 56
1, 856 1, 580 1, 416 114 105 221 177 44	131 433	8, 482 2, 639 2, 444 195 277 506 464 102	269 130 240 179	84 280	3, 482 276 213	289 198	121 219	9, 937 679 270	2, 847 2, 648 2, 400 248 50 140 97	83 83	6, 581 6, 335 5, 760 575 97 149 101 48	79	673 50 35	23 48	611 479 460 17 55 79 66	1 57 9 58 2 59 7 00 3 61 9 62 6 63 3 64

¹⁹³⁰ and 1925 figures are for "cash tenants" only, and 1920 figures are for "cash," "standing renters," and "unspecified." 1930 and 1925 figures are for tenants other than those designated as "cash," and in 1920 figures are for share, share-cash, and croppers only

TABLE 17.-FARM OPERATORS BY TENURE, BY YEARS ON

[Statistics for 1930 relate to April 1, and for 1925 and 1920 to January 1.

5		endelin originalis			The second second second second second	Albandos harana (Ni Salamango bangara) Albandos harana (Ni Salamango bangara)		NUMBER	REPORTI	NG YEAR	S ON FAR	м			
			RM OPERA: NUMBER)	rors		(4-4)-h-1-(4-2-4-4-4-4-4-4-4-4-4-4-4-4-4-4-4-4-4-			Less	than 1 3	ear			1 year	
	DIVISION OR STATE AND TENURE					Total			1930						
:		1930	1925	1920	1990	1925	1920	Total	3 months or less	4 to 11 months	1925	1920	1930	1925	1920
	Middle Atlantic	On the state of th			es californio disprossione		1000								
1 2 3 4 5 6 7 8	All farm operators Owners Full owners Part owners Managers Tenants Cash 4 Other 5	158, 806 136, 041 124, 206 11, 835 2, 632 21, 113 8, 715 12, 398	188, 754 159, 949 2, 261 26, 544	193, 195 151, 717 130, 153 12, 564 4, 376 37, 102 15, 882 21, 220	2, 452 20, 285 8, 283	184, 663 156, 422 2, 200 26, 041	186, 486 148, 694 196, 362 12, 332 4, 136 35, 006 15, 132 20, 473	10, 844 6, 050 5, 780 270 473 4, 321 1, 584 2, 737	2, 471 2, 363 108 247 2, 538 890	3, 579 3, 417 162 226 1, 783 694	493	14, 305 8, 391 7, 878 513 726 5, 188 1, 888 3, 300	486 399 3, 532	7, 797	16, 813 8, 907 7, 982 925 646 7, 260 2, 850 4, 410
9	NEW JERSEY All farm operators	25, 378	29, 671	29, 702	24, 161	29. 025	28 935	1, 494	787	707	2, 830	1, 962	1, 722	2, 009	2 799
10 11 12 13 14 15 16	Owners Full owners Part owners Managers Tenants Cush 4 Other 5	29, 771 19, 564 1, 207 659 3, 948 2, 949	24, 525 413 4, 723	21, 889 20, 752 1, 137 987 6, 826 3, 186 3, 640	19, 787 18, 605 1, 152 612 3, 792 1, 978	24, 017 394 4, 614	28, 935 21, 403 20, 293 1, 110 937 6, 595 3, 051 3, 544	828 801 27 77 589 336 253	341 331 10 40 406 202 204	37 183 134	1,777 92 961	1, 152 1, 116 36 147 663 308 355	93 570 315	1, 388 49 572	2, 799 1, 432 1, 351 81 151 1, 216 548 608
17 18 19 20 21 22 23	PENNSYLVANIA All farm operators Owners Full owners Part owners Managers Tenants Cash 4	178, 419 142, 283 134, 423 7, 860 2, 742 27, 394 10, 111	200, 443 163, 695 1, 791 34, 957	202, 250 153, 498 144, 698 8, 800 4, 490 44, 262 16, 821	165, 281 136, 183 128, 648 7, 535 2, 598 26, 508 9, 786	194, 211 158, 593 1, 742 23, 876	196, 905 150, 024 141, 428 8, 596 4, 254 42, 627 15, 928	10, 988 5, 464 5, 283 181 543 4, 981 1, 803	6, 811 2, 747 2, 654 93 344 3, 720 1, 128	675	18, 293 9, 026 476 8, 791	6, 756 6, 358 398 722 5, 776 1, 866	345 452 4, 431 1, 643	18, 035 7, 772 289 4, 974	17, 538 8, 838 8, 154 684 739 7, 961 2, 861
24	Ciher 5 EAST NORTH CENTRAL OHIO	17, 283		27, 441			26, 699	3, 178	2, 592	586		3, 910	2, 788		2, 861 5, 100
25 26 27 28 29 30 31 32	All farm operators Owners Full owners Part owners Managers Tenants Cash 4 Other s	1,843 57,604 14,151	244, 703 181, 347 1. 050 62, 296	256, 695 177, 986 157, 116 20, 870 3, 065 75, 644 23, 401 52, 243	1, 746 55, 745 13, 726	239, 592 177, 367 1, 016 61, 209	251, 158 175, 122 154, 571 20, 531, 2, 882 73, 149 22, 366 50, 783	19, 736 6, 905 6, 256 649 412 12, 419 3, 170 9, 249	13, 845 3, 855 3, 425 430 238 9, 752 2, 286 7, 466	3, 050 2, 831 219 174 2, 667 884	26, 244 10, 112 251 15, 881	17, 123 8, 585 7, 851 734 551 7, 987 2, 507 5, 480	1, 046 303 9, 409 2, 402	17, 451 8, 195 165 9, 091	27, 742 12, 440 10, 669 1, 771 588 14, 714 4, 192 10, 522
	Indiana			All and a second			i i						, -		,
33 34 35 36 37 38 39	All farm operators Owners Full owners Part owners Managers Tenants Cash 4 Other 1 ILLINOIS	181, 570 125, 517 97, 553 27, 964 1, 478 54, 573 7, 885 46, 690	195, 786 137, 429 1, 268 57, 039	205, 126 137, 210 112, 664 24, 546 2, 329 65, 587 13, 314 52, 273	1, 409 52, 718 7, 659	190, 273 133, 156 1, 237 55, 880	200, 784 134, 817, 110, 593 24, 224 2, 173 63, 794 12, 769 51, 025	19, 020 5, 892 4, 937 955 390 12, 738 2, 219 10, 519	13, 399 3, 388 2, 800 588 261 9, 750 1, 571 8, 179	5, 621 2, 504 2, 137 367 129 2, 988 648 2, 840	23, 212 7, 227 426 15, 559	14, 430 6, 465 5, 557 908 489 7, 476 1, 617 5, 859	1, 299 263 9, 098 1, 396	14, 158 5, 669 213 8, 276	24, 321 10, 123 7, 802 2, 321 474 18, 724 2, 686 11, 038
41 42 43 44 45 46 47	All farm operators Owners Full owners Part owners Managers Tenants Cash 4 Other 5 MICHIGAN	214, 497, 119, 892, 85, 069, 34, 823, 2, 123, 92, 482, 19, 158, 73, 324	225, 601 129, 074 1, 877 94, 650	237, 181 132, 574 100, 908 31, 671 3, 411 101, 196 28, 536 72, 600	205, 982 114, 201 80, 851 23, 350 2, 606 89, 773 18, 626 71, 149	231, 845 126, 736 1, 810 93, 299	232, 906 130, 588 99, 252 31, 336 3, 196 99, 123 27, 809 71, 314	21, 408 4, 409 3, 405 1, 004 556 16, 441 3, 692 12, 749	16, 447 2, 815 2, 139 676 400 13, 232 2, 945 10, 287	1, 266 328 156 3, 209 747	27, 497 5, 994 	15, 405 4, 891 3, 861 1, 030 756 9, 758 2, 679 7, 079	365 13, 302 2, 844	16, 930 4, 741 318 11, 871	26, 263 8, 000 5, 741 2, 259 811 17, 452 4, 384 13, 068
49 50 51 52 23 54 56	All farm operators Owners Full owners Part owners Managers Tenants Cash 4 Other 4	169, 373 141, 647 118, 928; 22, 719 1, 530 26, 195 7, 889 18, 306	192, 327 161, 974 1, 234 29, 119	196, 447 159, 406 139, 874 19, 532 2, 319 34, 722 11, 020 23, 702	182, 277 135, 486 113, 712 21, 774 1, 454 25, 337 7, 671 17, 666	188, 917 159, 103 1, 194 28, 620	183, 223 157, 476 138, 199 19, 277 2, 194 33, 553 10, 605 22, 948	12, 938 6, 457 5, 907 550 367 6, 114 1, 758 4, 356	7, 033 2, 955 2, 690 265 183 3, 895 939 2, 956	8, 217 285 184 2, 219 819	17, 751 8, 912 379 8, 400	13, 600 8, 203 7, 433 770 496 4, 901 1, 492 3, 409	11, 478 6, 595 5, 633 962 223 4, 660 1, 417 3, 243	11, 553 6, 681 	17, 884 10, 078 8, 582 1, 496 408 7, 398 2, 226 5, 172
57 58 59 60 61 62 63 64	WISCONSIN All farm operators Owners Full owners Part owners Managers Tenants Cash 4 Other 5 1 5 to 10 years	33, 121 12, 763 19, 258	193, 155 162, 052 1, 167 20, 930	188, 285 158, 610 149, 280 149, 220 2, 427 27, 258 12, 316 14, 942		190, 013 159, 520 1, 128 29, 365	188, 628 157, 434 147, 433 10, 001 2, 251 25, 943 11, 044 14, 299	12, 770 5, 396 5, 004 892 430 6, 944 2, 730 4, 214	6, 300 2, 078 1, 933 140 215 4, 012 1, 518 2, 494	8, 071 252 215 2, 932 1, 212	14, 862 6, 387 877 8, 098	16, 588 11, 301 10, 738 563 631 4, 656 1, 827 2, 829	11, 784 5, 827 5, 222	10, 427 5, 419 165 4, 843	14, 727 9, 564 8, 734 830 341 4, 822 1, 968 2, 854

^{1 5} to 10 years inclusive.

¹ Includes 11 years and over.

¹¹¹ to 14 years inclusive.

FARM, BY DIVISIONS AND STATES: 1930, 1925, AND 1920-Continued

				NUMBER	REPORTING	YEARS O	N FARM—C	ontinued								
	2 to 4 years			5 to 9 year:	3			10 yes	rs and ov	er				R NOT REI		i :
							Total		10 to 1	4 years	15 years	and over				
1930	1925	1920	1980	1925 1	1920	1930	1925 3	1920	1930	1925 3	1930	1925	1980	1925	1920	_
19, 581 14, 403 18, 073 1, 330 526 4, 602 2, 046 2, 556	544 6, 970	33, 872 21, 969 19, 714 2, 255 1, 149 10, 754 4, 628 6, 126	28, 553 24, 505 22, 096 2, 409 430 3, 618 1, 507 2, 111	38, 587 33, 740 	36, 680 29, 437 26, 645 2, 792 776 6, 417 2, 873 3, 544	82, 680 77, 844 71, 050 6, 794 624 4, 212 1, 721 2, 491	474 3, 452	86, 816 79, 990 74, 143 5, 847 839 5, 987 2, 894 3, 093	24, 716 22, 367 20, 108 2, 259 280 2, 069 823 1, 246	166 1, 463	57, 964 55, 477 50, 942 4, 535 344 2, 143 898 1, 245	59, 507 57, 210 308 1, 989	7, 706 6, 678 6, 132 6, 132 200 828 332 496	4, 091 3, 527 61 503	4, 751 3, 02 2, 79 231 240 1, 496 741	23 11 12 10 16 19
8, 698 2, 659 2, 522 137 119 920 503 417	1,427	5, 656 3, 244 3, 032 212 208 2, 144 996 1, 148	5, 452 4, 503 4, 234 269 129 820 407 413	8, 075 5, 072 90 913	6, 077 4, 545 4, 285 260 201 1, 381 594 737	11, 795 10, 708 10, 038 670 194 893 417 476	11, 119 10, 323 55 741	12, 441 11, 630 10, 509 521 170 1, 241 605 636	3, 926 3, 394 3, 169 225 83 449 209 240	2,717 32 300	7, 869 7, 314 6, 869 445 111 444 208 236	8, 070 7, 606 23 441	1, 217 1, 014 959 55 47, 156 71 85	518 19	76: 48: 45: 2: 5: 23: 13:	36 50
22, 464 15, 340 14, 472 868 004 6, 520 2, 403 4, 117	420	36, 726 21, 945 20, 413 1, 532 1, 239 13, 542 5, 025 8, 517	32, 128 26, 454 24, 919 1, 535 442 5, 232 1, 898 3, 384	40, 552 34, 247 310 5, 995	37, 012 28, 141 20, 327 1, 814 800 8, 071 3, 031 5, 046	88, 434 82, 541 77, 935 4, 606 554 5, 339 2, 039 3, 300	82, 198 77, 875 	92, 375 84, 344 80, 176 4, 168 754 7, 277 3, 145 4, 132	26, 805 23, 723 22, 258 1, 465 242 2, 840 998 1, 842	1, 707	61, 629 58, 818 55, 677 3, 141 22, 499 1, 041 1, 458	62, 941 60, 435 137 2, 369	7, 138 6, 100 5, 775 325 147 891 325 568	6, 232 5, 102 49 1, 081	5, 348 3, 474 3, 270 204 236 1, 635 893 742	31
30, 111 16, 795 14, 249 2, 546 386 12, 930 3, 146 9, 784	245 17, 069	51, 321 26, 702 22, 631 4, 071 861 23, 758 6, 994 16, 764	\$5, 380 25, 184 21, 105 4, 079 276 9, 920 2, 360 7, 560	49, 884 38, 420 197 11, 267	46, 660 31, 828 27, 265 4, 563 455 14, 377 4, 603 9, 774	107, 885 96, 249 82, 132 14, 117 369 11, 067 2, 648 8, 419	98, 148 90, 089 158 7, 901	: 08, 307 95, 567 86, 155 9, 412 427 12, 313 4, 070 8, 243	33, 522 27, 476 22, 642 4, 834 170 5, 876 1, 393 4, 483	23, 808 20, 369 54 3, 445	74, 163 68, 773 59, 493 9, 283 199 5, 191 1, 255 3, 936	74, 280 69, 720 104 4, 456	9, 280 7, 324 6, 244 1, 080 97 1, 859 425 1, 434	5, 111 3, 980 44 1, 087	5, 542 2, 864 2, 545 319 183 2, 495 1, 035 1, 460	24593550
26, 126 13, 518 10, 223 3, 295 328 12, 280 1, 727 10, 553	21, 324 303 15, 372	40, 910 20, 032 15, 270 4, 762 605 20, 213 3, 971 16, 242	26, 852 17, 892 13, 255 4, 637 210 8, 750 1, 038 7, 712	38, 522 28, 621 	35, 757 23, 340 18, 179 5, 161 294 12, 123 2, 323 9, 800	86, 430 76, 360 59, 857 16, 503 218 9, 852 1, 279 8, 573	77, 382 70, 315 120 6, 947	85, 366 74, 857 63, 785 11, 072 251 10, 258 2, 172 8, 086	25, 757 20, 541 14, 999 5, 542 109 5, 107 619 4, 488	17, 986 14, 922 	60, 673 55, 819 44, 858 10, 961 109 4, 745 660 4, 085	59, 396 55, 393 82 3, 921	7, 797 5, 871 4, 596 1, 275 69 1, 857 226 1, 631	5, 513 4, 273 31 1, 209	4, 342 2, 393 2, 071 322 156 1, 793 545 1, 248	ði.
38, 214 11, 124 7, 600 3, 524 509 21, 581 4, 260 17, 321	18, 839 	48, 190 17, 027 12, 036 4, 991 899 30, 264 8, 317 21, 947	34, 071 16, 374 10, 711 5, 663 295 17, 402 3, 427 13, 975	254 19, 454	45, 941 22, 897 16, 256 6, 641 419 22, 625 6, 488 16, 137	99, 068 77, 738 55, 869 21, 869 281 21, 049 4, 403 16, 646	14, 079	97, 107 77, 773 61, 358 16, 415 310 19, 024 5, 941 13, 083	30, 810 19, 595 12, 883 6, 712 122 11, 093 2, 251 8, 842	15, 385 83 6, 618	68, 258 58, 143 42, 986 15, 157 159 9, 956 2, 152 7, 804	63, 568 50, 019 88 7, 461	8, 515, 591, 4, 218, 1, 473, 117, 2, 707, 532, 2, 175	8, 756 2, 338 67 1, 351	4, 275 1, 986 1, 651 335 216 2, 073 727 1, 346	6 1 5 6 3 7
21, 715 15, 296 12, 612 2, 684 367 6, 052 1, 865 4, 187	29, 032 310 7, 995	37, 133 25, 489 21, 545 3, 944 629 11, 015 3, 354 7, 661	26, 461 22, 160 18, 080 4, 080 238 4, 063 1, 179 2, 884	36, 159 184 4, 539	38, 554 32, 406 27, 775 4, 631 376 5, 772 1, 875 3, 897	89, 686 84, 978 71, 480 13, 498 259 4, 448 1, 452 2, 996	78, 819 131 2, 944	86, 052 81, 300 72, 864 8, 436 285 4, 467 1, 658 2, 809	26, 351 23, 912 19, 387 4, 525 125 2, 314 678 1, 636	1, 27 7	63, 334 61, 066 52, 093 8, 973 134 2, 134 774 1, 360	60, 587 58, 822 78 1, 667	7, 095 6, 161 5, 216 945 76 858 218 640	3, 410 2, 871 40 409	8, 224 1, 930 1, 678 258 128 1, 168 418 754	5 5 5 5
21, 029 12, 569 11, 210 1, 359 323 8, 137 3, 411	26, 244 	36, 496 27, 130 24, 966 2, 164 553 8, 813 4, 022	28, 820 20, 608 18, 194 2, 414 240 5, 972 2, 409	43, 785 175 5, 229	37, 457 32, 414 29, 999 2, 415 383 4, 660 2, 255 2, 405	102, 148 96, 493 87, 651 8, 842 269 5, 386 2, 314	77, 685 	80, 360 77, 025 72, 996 4, 029 343 2, 992 1, 572	34, 013 30, 563 27, 260 3, 303 127 3, 323	20, 171	68, 135 65, 930 60, 391 5, 539 142 2, 063 914	58, 961 57, 514 82 1, 365	7, 216 6, 094 5, 497 597 94 1, 028 436	2, 532 39 571	3, 66; 2, 17; 1, 95; 21; 17; 1, 31; 67;	76 57 19

¹⁹³⁰ and 1925 figures are for "cash tenants" only, and 1920 figures are for "cash," "standing renters," and "unspecified." 1930 and 1925 figures are for tenants other than those designated as "cash," and 1920 figures are for share, share-cash, and croppers only.

S to 10 years inclusive.

AGRICULTURE

TABLE 17.-FARM OPERATORS BY TENURE, BY YEARS ON

[Statistics for 1930 relate to April 1, and for 1925 and 1920 to January 1.

* 11 to 14 years inclusive.

			жениција, истопи одинешни онажени газов филосопи и и и и и перавој беого ургаји	and the second	agener av i Vistera dingariote bje opken alettet b I prilippingsock hjeldet i filladena a diel die skulst	eldingspecies (f) 4 colonia 4 totologica (Metrologica) de elektrologica (Metrologica)		NOTE ME NO THE	reporti!	G YEARS	ON FARM				
¥.		ALL FAF	im operat	ors l	and the state of t	referit ossessore n e esta en 17 -fen				than 1 y	#### \ 			1 year	
	DIVISION OR STATE AND TENUEL		(UMBER)	Construction of the Constr		Total	-	The second of Second of Second or Second	1930						
		1930	1925	1920	1930	1925	1990	Total	3 months or less	4 to 11 months	1925	1920	1930	1925	1920
1	WEST NORTH CENTRAL MINNESOTA				COLUMN CO										
1274557	All farm operators Owners Full owners Part owners Managers Tenants Cash 4 Other 5	1, 647 57, 638 23, 242	188, 231 136, 282 768 51, 683	178, 478 132, 744 112, 980 19, 804 1, 590 44, 138 16, 787 27, 351	989 55, 912 22, 608	185, 948 134, 685 747 50, 516	175, 916 130, 835 111, 208 19, 629 1, 498 42, 677 16, 116 26, 551	16, 048 4, 624 3, 904 720 294 11, 130 4, 658 6, 472	1, 967 1, 649 318 154 6, 360 2, 581	2, 657 2, 255 402 140 4, 770 2, 077	244 11, 772	15, 178 7, 788 6, 895 893 379 7, 011 2, 515 4, 496	3, 967 1, 135 172 9, 986 4, 128	4, 646	16, 848 8, 037 6, 617 1, 420 284 8, 527 3, 170 5, 357
9 10 11 12 13 14 15	All farm operators Owners Full owners Part owners Managers Tenants Cash 1 Other 5	1, 980 101, 615 45, 978	213, 490 116, 444 1, 650 95, 396	213, 499 121, 588 90, 003 22, 880 2, 487 59, 064 47, 057 42, 007	25, 101 1, 895 98, 964 44, 848	219, 086 114, 434 1, 623 93, 979	209, 081 119, 968 97, 411 22, 557 2, 301 86, 812 45, 855 40, 957	25, 625 4, 542 3, 734 808 711 20, 372 9, 532 10, 840	3,780 3,087 693 589 18,850 8,780	762 649 113 122 1,516		16, 402 4, 691 3, 818 873 670 11, 041 5, 604 5, 437	4, 392 3, 380 1, 012 363 15, 385 6, 918		28, 682 8, 508 6, 711 1, 857 652 19, 402 9, 448 10, 014
17 18 19 20 21 22 23 24	MISSOURI All farm operators Owners. Full owners Part owners Managers Tenzanis Cash a Other a	1, 548 80, 076 18, 962	260, 473 174, 383 1, 063 85, 627	263, 004 185, 030 183, 852 31, 178 2, 247 75, 727 22, 487 53, 240	159, 481 123, 361 36, 120 1, 472 87, 253 18, 583	172, 182 1, 051	182, 315 151, 637 30, 678 2, 135	40, 058 9, 592 7, 662 1, 930 461 30, 008 6, 249 23, 756	5, 476 4, 286 1, 18 269 23, 34 4, 716	4,122 3,376 746 192 6,664 1,539	10, 139 395 84, 564	12, 502 10, 678 1, 824 603	8, 802 6, 694 2, 108 253 16, 023 3, 802	7,324	13, 387 3, 004 456
25 26 27 28 28 30 31 32	NORTH DAKOTA All farm operators. Owners. Full owners. Part owners. Managers. Tenants. Cash 4 Other 4	20, 103	49, 518 361 26, 096	77, 690 56, 917 34, 051 22, 866 855 19, 918 2, 084 17, 834	47, 968 22, 746 25, 222 447 26, 318 2, 145	48, 500 351	56, 102 33, 440 22, 662 783 19, 227	1, 803 1, 078 728 121 4, 451 503	5 44 5 23 1 6 1 1,65 2 21	1, 125 627 498 58 58 2, 798	1,562	2, 396 1, 513 883 295	2, 453 1, 252 1, 201 77 4, 816 385	1, 449 51 5, 004	1, 799 1, 243 150
23 24 35 36 37 38 30 40	SOUTH DAKOTA All farm operators Owners Full owners Part owners Managers Tenants Cash 1 Other 1	22, 372 93, 227	46, 160 331 33, 046	74, 687 47, 815 27, 258 20, 562 781 26, 941 5, 881 20, 160	43, 733 21, 372 22, 361 430 35, 903 6, 430	45, 522 320 32, 641	46,940 26,580 20,360 713 25,275	1, 88 1, 20 68 15 7, 09 1, 48	5 1, 19 0 77 6 41 9 11 7 5, 24 8 1, 14	688 9 421 9 267 1 48 8 1.849	1, 959	2, 618 1, 608 1, 010 289 4, 722	2, 077 1, 121 956 6, 243 1, 179	1,568	2, 244 1, 755 154
41 42 43 44 45 47 48	NEBRASKA All farm operators Owners Full ewners Part owners Managers Tenants Cost 1 Other 1	128, 458 67, 418 43, 301 24, 117 1, 020 61, 020	67, 766 669 59, 299		64, 553 41, 377 23, 176 963 59, 217 12, 381	66, 627 642 58, 541	68, 612 49, 704 18, 906 1, 212 5 52, 166	2, 75 2, 01 74 35 11, 20 2, 80	3 62 2 26 1 10, 29	7 461 8 347 9 114 8 84 5 906 5 283	3, 117 262 15, 316	2, 864 2, 081 783 383	2, 819 1, 869 950 137 8, 950 1, 940	2, 335 0 7 8, 236 3	6,036 4,219 1,817 816
49 50 51 52 53 54 55	KANSAS All farm operators Owners Full owners Part owners Managers Tenants Cach 4 Other 5	166, 042 94, 762 57, 151 37, 611 76, 326 11, 857 58, 460	95, 149 729 70, 001	165, 836 97, 090 95, 646 31, 436 1, 495 66, 701 12, 582 54, 116	91,683 55,109 36,574 917 68,727 11,647	93, 103 704 68, 814	95, 646 64, 52 31, 126 5 1, 376 65, 671	4, 41 3, 03 1, 38 29 15, 53	8 2,65 3 1,88 5 77 9 18 3 10,82 7 2,83	2 1,766 2 1,151 0 615 6 113 9 4,704 3 784	4, 176	5, 179 3, 611 1, 568 437 9, 978 1, 674	4, 466 2, 696 1, 766 166 11, 000 1, 975	3, 767 1 1 1 1 1 1 1 1 1 1 1 1 1 1 1 1 1 1	6, 778 4, 436 2, 342 320
57 58 60 61 63 64	SGUTH ATLANTIC DELAWARE All farm operators Owners Full owners Part owners Managers Teannis Cash Other	9, 707 6, 260 5, 816 444 165 3, 283 494 2, 788	6, 515 74 3, 668	5, 688 321 144	5, 898 5, 474 424 198 3, 194 474	6, 37 7 2, 60	2 6, 88 5, 57 2 13	26 25 27 7 5 3 64 7 12	15 2 14 1 14 1 16 1 16 1 16 1 16 1 16 1 16 1	3 110 9 103 4 1 1 9 1 146 3 39	25 1, 078	300 281 11	31: 29: 29: 20: 20: 20: 20: 20: 20: 20: 20: 20: 20	2 33 <i>t</i> 0	450 408 42 30

Includes II years and over.

FARM, BY DIVISIONS AND STATES: 1930, 1925, AND 1920—Continued

				NUMBER	REPORTING	YEARS O	N FARM-C	ontinued								T
	2 to 4 years	s 		5 to 9 year	s			10 yes	ers and o	ver				R NOT BE		
	i i						Total		10 to 1	4 years	15 years	and over				
1930	1925	1920	1980	1925 1	1920	1930	1925 ;	1920	1980	1925 3	1930	1925	1930	1925	1920	
26, 050 11, 489 8, 458 3, 031 193 14, 368 5, 712 8, 656	22, 215 	37, 054 21, 236 17, 206 8, 970 398 15, 420 5, 748 8, 072	28, 483 17, 379 12, 821 4, 558 101 10, 943 4, 388 6, 555	108	\$6, 430 28, 598 23, 484 5, 114 7, 590 2, 985 4, 605	169 9, 485 3, 722	66, 954	69, 500 65, 176 56, 944 8, 232 195 4, 129 1, 698 2, 431	30, 846 24, 834 18, 273 6, 561 82 5, 936 2, 321 3, 609	17, 638	61, 678 58, 036 46, 521 11, 515 87 3, 555 1, 401 2, 154	49, 316 46 1, 885	3, 934 1, 172 58 1, 726 634		3, 468 1, 909 1, 674 235 98 1, 461 671 790	2 3 4 5 6 7
36, 496 10, 631 7, 858 2, 773 382 25, 483 11, 130 14, 353	18, 058	48, 813 19, 177 14, 520 4, 657 563 29, 973 15, 059 14, 014	3, 980 220 19, 367 8, 555	46, \$60 28, 425 147 17, 788	41, 918 24, 652 19, 095 5, 557 240 17, 226 9, 718 7, 308	92, 142 73, 566 57, 038 16, 528 219 18, 357 8, 713 9, 644	67, 876 59, 280 129 8, 469	73, 286 62, 880 53, 267 9, 613 176 10, 210 6, 026 4, 184	911		59, 850 52, 123 41, 601 10, 522 128 7, 099 3, 521 3, 578	43, 695 79 3, 985	2 2641	2.010	4, 358 1, 920 1, 597 323 186 2, 252 1, 202 1, 050	9 10 7 11 3 12 3 13 14 2 15 16
39, 373 19, 189 14, 257 4, 932 363 19, 821 4, 113 15, 708	28, 986 275 20, 396	51, 420 27, 958 21, 775 6, 183 589 22, 873 6, 608 16, 265	35, 166 23, 458 17, 303 6, 155 190 11, 518 2, 545 8, 973	49, 531 39, 480 	42, 798 31, 494 24, 954 6, 540 209 11, 035 3, 558 7, 477	108, 581 98, 440 77, 445 20, 995 9, 886 2, 374 7, 512	92, 348 86, 253 99 5, 990	101, 854 93, 370 80, 843 12, 527 218 8, 266 2, 972 5, 294	\$3, 958, 28, 323, 20, 596, 7, 727, 101, 5, 534, 1, 249, 4, 285	19, 038	74, 573 70, 117 56, 849 13, 268 104 4, 352 1, 125 3, 227	70, 718 67, 215 	379		5, 455 2, 715 2, 215 500 112 2, 628 856 1, 772	22
12, 428 5, 503 2, 474 3, 020 124 6, 801 557 6, 244	4, 820 72 7, 716	18, 368 9, 727 5, 157 4, 570 182 6, 457 589 5, 868	11, 717 6, 123 2, 455 3, 608 55 5, 539 354 5, 185	16, 323 11, 337 58 4, 928	13, 447 10, 329 5, 565 4, 764 76 3, 042 281 2, 761	36, 867 32, 086 15, 490 16, 596 70 4, 711 340 4, 371	31, 514 29, 332 38 2, 144	32, 159 30, 608 19, 406 11, 202 80 1, 471 259 1, 212	10, 475 7, 773 3, 256 4, 517 29 2, 673 155 2, 518	6, 229	26, 392 24, 313 12, 234 12, 079 41 2, 038 185 1, 853	94, 321 23, 103 22 1, 196	1, 061 1, 076 23 1, 082 82	10	1, 578 815 611 204 72 691 147 544	30 31
14, 413 4, 810 2, 212 2, 598 9, 509 1, 667 7, 842	6, 842 	17, 287 8, 584 4, 511 4, 073 149 8, 554 2, 011 6, 548	13, 264 6, 240 2, 620 3, 620 56 6, 908 1, 090 5, 878	17, 969 12, 233 31 5, 705	13, 565 9, 510 4, 894 4, 616 64 3, 991 936 3, 055	14, 501 55 6, 088 1, 006	25, 102 22, 920 19 2, 163	24, 259 22, 229 13, 323 8, 906 57 1, 973 522 1, 451	5, 405 30 3, 835 593	8, 203 6, 982 10 1, 211	21, 871 19, 593 10, 497 9, 096 25 2, 253 413 1, 840	16, 899 15, 938 9 952	876 24 1, 189 176	1, 052 638 11 403	1, 709 875 673 202 68 706 257 509	33 34 35 36 37 38 39 40
22, 652 7, 084 4, 376 2, 708 232 15, 336 3, 064 12, 272	10, 349 143 17, 950	30, 240 12, 246 8, 130 4, 116 294 17, 700 4, 320 13, 380	21, 447 9, 064 5, 199 8, 865 128 12, 255 2, 316 9, 939	29, 432 17, 956 77 11, 399	22, 522 12, 491 8, 442 4, 049 136 9, 895 2, 390 7, 505	54, 412 42, 828 27, 918 14, 910 114 11, 470 2, 247 9, 223	38, 588 32, 870 74 5, 644	41, 817 34, 976 26, 832 8, 144 84 6, 757 1, 813 1, 944	21, 652 14, 527 8, 351 6, 176 52 7, 073 1, 349 5, 724	11, 541 8, 589 43 2, 909	32, 760 28, 301 19, 567 8, 734 62 4, 397 898 3, 499	27, 047 24, 281 31 2, 735	4, 725 2, 865 1, 924 941 57 1, 803 347 1, 456	1, 919 1, 139 26 754	2, 425 1, 059 861 198 102 1, 204 358 906	42 43 44 45 46 47
26, 368 10, 035 5, 687 4, 348 16, 139 2, 504 13, 635	141 19, 555	36, 952 14, 928 8, 069 6, 259 354 21, 670 3, 955 17, 715	27, 165 13, 767 7, 254 6, 513 138 13, 260 1, 810 11, 450	94, 630 21, 509 95 13, 026	29, 721 17, 222 10, 298 6, 924 144 12, 355 2, 341 10, 014	71, 909 59, 000 36, 486 22, 564 123; 12, 786 1, 744 11, 042	56, 312 48, 873 63 7, 376	60, 180 51, 539 37, 507 14, 032 124 8, 497 1, 822 6, 675	94, 293 17, 053 9, 055 7, 998 57 7, 183 902 6, 281	15, 129 11, 523 27 3, 579	47, 616 41, 947 27, 381 14, 566 66 5, 603 842 4, 761	41, 183 37, 350 36 3, 797	4, 715 3, 079 2, 042 1, 037 37 1, 599 210 1, 389	8, 261 2, 046 24 1, 191	3, 186 1, 444 1, 119 325 116 1, 626 362 1, 264	50 51 52 53 54 55
1, 636 752 092 60 38 846 117 729	1,020	2, 217 991 909 82 39 1, 187 210 977	1,755 1,120 1,031 89 32 603 72 531	2,093 1,465 13 615	1, 889 1, 209 1, 147 62 24 656 101 555	4, 008 3, 451 3, 209 242 20 537 77 460	3, 295 2, 913 10 372	3, 489 2, 927 2, 820 107 20 542 105 437	1, 303 1, 018 922 96 12 273 35 238		2, 705 2, 433 2, 287 140 8 264 42 222	2, 380 2, 160 5 215	493 362 342 20 5 126 20 106	213 143 2 68	\$32 127 117 10 7 198 34 164	57 58 59 60 61 62 63 64

^{&#}x27; 1930 and 1925 figures are for "cash tenants" only, and 1920 figures are for "cash," "standing renters," and "unspecified," 1930 and 1925 figures are for tenants other than those designated as "cash," and 1920 figures are for share, share-cash, and croppers only.

TABLE 17.-FARM OPERATORS BY TENURE, BY YEARS ON

[Statistics for 1930 relate to April 1, and for 1925 and 1920 to January 1.

-					an California (September 1997) in the second of the second	- 12 s (NUMBER	REPORTI	RG YEAR	8 ON FAR	M			
			EM OPERA? NUMBER)	turs		F#16. 3			Lesi	than 13	rear			1 year	
	DIVISION OR STATE AND TENURE					Total			1930						
		1990	1925	1920	1530	1925	1920	Total	a months or less	4 to 11 months	1925	1920	1930	1925	1920
	South Atlantic-Contd.														
1	MARYLAND All farm operators	43. 203	49, 001	47, 908	41, 281	48, 062	46, 719	3, 386	2, 235	1, 151	5, 895	3, 643	3, 331	0.500	
2	Owners Full owners Part owners	30, 823 28, 333	25, 138	32, 805 30, 842	29, 331 26, 960	34, 450	32, 243 30, 328	1, 137 1, 071	600 561	537 510	2, 056	1, 529 1, 441	1,375 1,238	3, 569 1, 597	5, 053 2, 227 2, 040
4 5 6 7	Managers Tenants Cash 4 Other 5	2, 490 939 11, 441	936 12, 927	1, 963 1, 262 13, 841	2, 371 900 11, 000	919 12, 693	1, 915 1, 195 13, 281	66 200 2, 049	39 142 1,493	58 556	264 3, 575	88 215 1, 899	137 144 1,812	110 1,862	187 205 2, 621
7	Cash 4 Other 5	1, 842 9, 599		2, 792 11, 049	1, 783 9, 247		2, 631 10, 650	336 1,713	215	121		313 1,586	313		486 2, 135
9	DISTRICT OF COLUMBIA All farm operators	104	199	200	100	100	100								
10 11	Owners Full owners	59 53	81	204 100 91	102 58 52	190 73	193 95 86	2 1 1		1	8	14 4 3	11 3 3	6 5	9 5
12 13 14	Part owners Managers Tenants Cash *	6 21 24	19 39	9 19 85	6 20 24	11 36	9 14 84	1	1		3	1 2 8	 6		
15 16	Cash *Other *	29 1	~************	77 8	23 1		76 8	1	1			8	2 		4
17	VIRGINIA All farm operators	170, 610	193, 723	180 040	100 480	100 100									
18	Owners Full owners	121, 104 104, 956	143, 587	186, 242 126, 363 121, 454	163, 178 115, 499 100, 009	188, 599 139, 608	181, 019 133, 829 119, 593	14, 055 3, 914 3, 337	8, 184 1, 855 1, 540	5, 871 2, 059 1, 797	19, 164 5, 671	11, 939 5, 024 4, 316	14, 141 4, 796 4, 045	13, 282 5, 320	19, 253 8, 563 7, 004
19 20 21 22 23 24	Part owners Managers Tenants	16, 148 1, 536 47, 970	1, 298 48, 898	14, 909 2, 134 47, 745	15, 490 1, 461 46, 218	-1, 205 47, 780	14, 236 2, 009 45, 181	577 223 9, 918	315 100 6, 229	262 123 3, 689	268	708 323 6, 592	7751	163 7, 799	1,559 310 10,380
23 24	Cash 4Other	7, 283 40, 687	**********	9, 647 38, 098	6, 995 39, 223		9, 119 36, 062	1, 335 8, 583	795	540		1, 022 5, 570	1, 253		1, 762 8, 618
25	WEST VIRGINIA	20 041	04 004	60 000	MG MOS										
26 27 28	All farm operators Owners Full owners	82, 641 66, 572 60, 581	90, 380 74, 943	87, 289 72, 101 66, 220	78, 709 63, 246 57, 545	87, 785 72, 722	85, 188 70, 783 65, 017	6, 983 2, 719 2, 480	3, 910 1, 259 1, 146	3, 078 1, 460 1, 334	4,003	4, 431 2, 619 2, 270	6, 166 3, 091 2, 770	6, 078 3, 432	7, 699 4, 311 3, 683
29 30	Full owners Part owners Managers Tenants Cash 4 Other 5	5, 992 721 15, 347	662 14, 778	5, 881 1, 090 14, 098	5, 701 680 14, 777	635 1 4, 438	5, 766 992 13, 413	239 124 4, 140	113 64 2, 587	126 60 1,553	134	349 153	321 118	92	628 156
31 32	Cash 4 Other 5	7, 084 8, 263		6, 927 7, 171	6, 856		6, 522 6, 891	1, 725 2, 415	1,037	688		1,659 739 920	2, 957 1, 366 1, 591	2, 554	3, 232 1, 276 1, 956
33	NORTH CAROLINA	ORG MOS	000 400	200											
34 35	All farm operators Owners Full owners	279, 708 141, 445 115, 765	288, 482 154, 805	269, 763 151, 376 131, 847	268, 612 133, 700 109, 271	269, 581 147, 628	255, 307 146, 925 128, 197	52, 297 6, 116 4, 670	41, 298 3, 918 2, 967	2, 198	53,764 9,111	28, 811 5, 308 4, 209	33, 527 6, 477 4, 815	24, 428 6, 000	38, 443 10, 257
36 37 38 39	Part owners Managers Tenants Cash 4	25, 680 648 137, 615	423 128, 254	19, 529 928 117, 459	24, 429 586 132, 326	418 121, 540	18, 728 819 107, 563	1,446 109 46, 072	951 74	495 35	91	1,099	1, 662 98	50	7,912 2,345 154
39 40	Cash 4 Other 5	9, 237 128, 378		18, 233 99, 226	8, 839		16, 767 90, 796	2, 366 43, 706	37, 301 1, 839 35, 462	527	44, 562	17, 872 1, 893 15, 979	1,612	18, 378	28, 032 3, 289 24, 743
41	SOUTH CAROLINA	**** 0.04	100 200									·	·		
42 43	All farm operators Owners Full owners	167, 981 54, 470 45, 515	172, 767 59, 969	192, 69 3 67, 724 60, 089	152, 883 52, 152 43, 489	167, 048 57, 931	18 8, 36 7 65, 892 58, 539	2 208	27,720 1,816 1,431	482	3, 735	21, 003 2, 262 1, 906	21,545 2,410	1,832	36,075 5,625
44 45 46	Part owners Managers Tenants	8, 955 999 102, 768	368 112, 430	7, 635 738 124, 281	8, 663 647 100, 634	350 108, 762	7, 353 682 116, 793	1, 820 478 127	385	98 84	85	356 90	118	39	4, 673 952 134
47 48	Oash 4 Other 5	18, 270 84, 498	******	41, 498 82, 733	17, 794 82, 240	********	39, 796 76, 997	29, 613 3, 740 25, 873	25, 811 3, 240 22, 571	. 500		18,651 4,176 14,475		14, 222	30, 316 7, 375 22, 941
49	GEORGIA All farm sperators	255, 56 8	040 000	P40								• • • •	-,		
50 51	Owners Full owners	70, 802 70, 596	949, 095 88, 680	810, 732 102, 123 94, 575	246, 679 75, 863 67, 649	940, 350 85, 700	289, 402 98, 728 91, 588	71, 934 5, 256 4, 885 871	58,295 3,836 3,190	1,420	83, 484 7, 929	52, 686 6, 400	38, 984 4, 589	3, 093	58, 492 9, 557
52 53 54 55 56	Part owners Managers Tenants	9, 206 1, 406 174, 390	1, 407 159, 008	7, 548 1, 655 206, 954	8, 814 1, 324 169, 492	1, 347 153, 309	7, 150 1, 562 189, 162	309	191	225 118	464	5, 578 822 329	198		8, 438 1, 119 819
55 56	Cash 4 Other 5	27, 533		64, 067 142, 867	26, 676	*********	59, 971 129, 191	66, 369 8, 142 58, 227	54, 268 6, 745 47, 523	1, 397	l1	45, 957 9, 285 36, 672	84, 177 5, 096 29, 081	21, 088	48, 616 12, 105 36, 511
57	FLORIDA												,		23,000
58 59	Owners	58, 966 39, 394 35, 485	59, 217 45, 586	54, 005 38, 487 35, 757	54, 400 35, 944 32, 275	58, 260 44, 849	51, 712 37, 513 34, 899	8, 111 1, 963 1, 643	4,066 941 750	1,022	3, 236	3, 954 1, 754	6, 406 2, 426 2, 127	4,679 2,607	6,920 2,916
60 61 62	Managers.	3, 909 2, 835 16, 737	1, 010 12, 621	2, 720 1, 829 13, 680	3, 669 2, 479 15, 977	971 12, 440	2, 614 1, 716	320 360	191 155	129 205	177	1, 614 140 258	299 379	144	2, 538 378 360
63 64	Tenants Cash (Other !	7, 033 9, 704	*******	6, 697 6, 992	6, 772 9, 205	12, 440	12, 483 6, 196 6, 287	5, 788 2, 266 3, 522	3, 570 1, 181 2, 389	2, 218 1, 085	5, 248	1, 942 759 1, 183	3,601 1,433	1,928	3, 644 1, 418 2, 226
	1 5 to 10 year	a inclusive	•		² Include	s 11 years	and over.				to 14 years				.,

FARM, BY DIVISIONS AND STATES: 1930, 1925, AND 1920—Continued

				NUMBER	REPORTING	YEARS O	n farm-c	ontinued						en e		-
	2 to 4 years			5 to 9 year	5			10 yes	ars and ov	rer			NUMBE! YE!	R NOT RE	PORTING LRM	,
		_					Total		10 to 1	4 years	15 years :	and over				
1950	1925	1920	1930	1925 1	1920	1930	1925 7	1920	1930	1925 *	1930	1925	1930	1925	1920	
6, 560 3, 381 3, 054		9, 553 4, 968 4, 557 411	7, 828 5, 222 4, 755 467	10, 08 6 7, 829	8, 938 6, 256 5, 848 408	20, 396 18, 216 16, 842 1, 374	16, 806	19, 532 17, 263 16, 442 821	6, 440 5, 332 4, 836 496	4, 682 4, 029	13, 886 12, 884 12, 006 878	18, 713 12, 777	1, 979 1, 492 1, 373 119	939 688	1, 18 56: 51	32
198 2, 981 463 2, 518	3, 726	369 4, 216 857 3, 359	172 2, 234 340 1, 894	2, 086	408 235 2,447 471 1,976	186 1, 924 301 1, 623	145 1, 444	171 2,098 504 1,594	93 1, 015 150 865	67 586	93 909 151 758	78 858	39 441 89 352	17 234	49 65 56 16 39	870119
11 4 3 1 1 6 6	14 8	41 14 12 2 1 26 21 5	19 10 9 11 5 4	24 9 1 14	35 14 11 3 6 15 14	59 40 36 4 8 11 10	73 51 9 13	94 58 55 3 5 31 29 2	15 7 5 2 4 4 3	223	44 83 31 2 4 7 7	65 48 7 10	2 1 1 1	19 8 8 3		5 5 1 1
23, 584 11, 298 9, 534 1, 764 360 11, 926 1, 841 10, 085	36, 746 22, 081 330 14, 335	32, 775 18, 181 15, 496 2, 685 609 13, 985 2, 756 11, 229	26, 793 18, 644 15, 826 2, 818 296 7, 853 1, 282 6, 571	36, 662 29, 255 244 7, 163	31, 382 23, 459 20, 666 2, 793 402 7, 521 1, 694 5, 827	84, 605 76, 847 67, 267 9, 580 357 7, 401 1, 284 6, 117	82, 745 77, 281 200 5, 264	85, 670 78, 602 72, 111 6, 491 365 6, 703 1, 885 4, 818	3,756 606	18, 633 16, 492 86 2, 055	61, 033 57, 222 50, 522 6, 700 166 3, 645 678 2, 967	64, 112 60, 789 114 3, 209	7, 432 5, 605 4, 947 658 75 1, 752 288 1, 464	5, 124 3, 979 38 1, 112	5, 228 2, 534 1, 861 673 125 2, 564 528 2, 036	3 4 1 3 5 4 8 6
10, 457 6, 911 6, 232 679 153 3, 393 1, 624 1, 769	16, 488 12, 489 	14, 445 10, 127 8, 951 1, 176 276 4, 042 1, 980 2, 062	13, 296 11, 028 9, 911 1, 117 134 2, 134 1, 024 1, 110	16, 574 14, 362 122 2, 090	14, 781 12, 308 11, 201 1, 107 215 2, 258 1, 212 1, 046	41, 801 39, 497 86, 152 3, 345 151 2, 153 1, 117 1, 036	40, 270 38, 436 108 1, 726	43,832 41,418 38,912 2,506 192 2,222 1,315 907	11, 109 10, 063 9, 138 925 79 967 489 478	8, 720 8, 041 45 634	30, 692 29, 434 27, 014 2, 420 72 1, 186 628 558	\$1, 550 30, 395 63 1, 092	3, 938 3, 327 3, 036 291 41 570 228 342	2, 585 2, 221 27 337	2, 101 1, 318 1, 203 115 98 685 405 280	KI.
44, 182 15, 294 11, 668 3, 626 131 28, 757 2, 087 26, 670	59, 263 25, 160 129 33, 974	56, 346 21, 676 17, 373 4, 303 235 34, 435 5, 463 28, 972	39, 765 23, 107 18, 099 5, 008 123 16, 535 1, 340 15, 195	47, 844 32, 541 88 15, 215	41, 526 26, 076 22, 147 3, 929 156 15, 294 3, 019 12, 275	96, 841 82, 706 70, 019 12, 687 125 14, 010 1, 454 12, 556	84, 282 74, 816 	95, 681 83, 608 76, 556 7, 052 143 11, 930 3, 103 8, 827	30, 017 22, 646 18, 226 4, 420 70 7, 301 718 6, 583	20, 414 16, 603 26 3, 785	66, 824 60, 060 51, 793 8, 267 55 6, 709 736 5, 973	63, 868 58, 213 29 5, 626	13, 096 7, 745 6, 494 1, 251 62 5, 289 378 4, 911	13, 901 7, 177 10 6, 714	14, 458 4, 451 3, 650 801 109 9, 896 1, 466 8, 430	81013890
29, 617 5, 658 4, 507 1, 151 163 3, 796 4, 499 9, 297	37, 011 0, 127 108 27, 776	48, 694 11, 002 9, 253 1, 749 225 37, 467 12, 688 24, 779	22, 063 7, 951 6, 348 1, 603 113 13, 999 2, 990 11, 003	27, 876 13, 308 	27, 487 10, 998 9, 510 1, 488 119 16, 370 7, 459 8, 911	47, 570 33, 835 28, 930 4, 905 126 13, 609 3, 810 9, 799	40, 310 29, 929 48 10, 333	50, 108 36, 005 33, 197 2, 808 114 13, 989 8, 098 5, 891	16, 694 9, 943 8, 159 1, 784 50 6, 695 1, 696 4, 999	10, 233 0, 390 16 3, 827	\$0, 876 23, 892 20, 771 3, 121 70 6, 914 2, 114 4, 800	30, 077 23, 539 32 6, 506	5, 098 2, 318 2, 026 292 46 2, 734 476 2, 258	5, 724 2, 038 18 3, 668	9, 326 1, 832 1, 550 282 56 7, 438 1, 702 5, 736	×
4, 499 9, 364 7, 954 1, 410 316 4, 819 6, 072 8, 747	45, 871 13, 694 332 31, 645	73, 713 17, 090 15, 338 1, 752 427 56, 190 19, 198 36, 998	30, 762 11, 258 9, 768 1, 490 287 19, 217 3, 802 15, 415	34, 777 19, 393 200 15, 184	39, 831 17, 403 15, 994 1, 409 250 22, 178 10, 305 11, 873	60, 520 45, 396 41, 078 4, 318 214 14, 910 3, 564 11, 346	52, 039 41, 591 147 10, 301	64, 680 48, 288 46, 240 2, 048 177, 16, 215 9, 078 7, 137	21, 281 13, 430 11, 773 1, 657 100 7, 745 1, 723 6, 022	13, 669 9, 603 55 3, 921	39, 238 31, 966 29, 305 2, 661 106 7, 165 1, 841 5, 324	38, 870 31, 898 92 6, 380	8, 919 3, 939 3, 547 302 4, 898 4, 898 4, 041	8, 789 2, 980 00 5, 699	21, 330 3, 385 2, 987 398 153 17, 792 4, 096 13, 696	
9, 851 5, 566 4, 941 625 770 3, 315 1, 492	13, 259 10, 134 318 2, 807	11, 522 7, 109 6, 488 621 586 3, 827 1, 924	9, 596 7, 388 6, 641 747 563 1, 645	12, 214 10, 714 211 1, 289	10, 239 8, 301 7, 696 605 350 1, 588 1, 003	20, 636 18, 601 16, 923 1, 678 407 1, 628	19, 447 18, 158 121 1, 168	19, 077 17, 433 16, 563, 870 162 1, 482 1, 092	6, 723 5, 748 5, 166 5, 166 227 748 354	5, 533 5, 055 48 430	13, 913 12, 853 11, 757 1, 096 180 880 432	13, 914 13, 103 73 738	4, 566 3, 450 3, 210 240 356 760 261	957 737 39 181	2, 298 974 858 116 113 1, 206 501	

¹⁹³⁰ and 1925 figures are for "cash tenants" only, and 1920 figures are for "cash," "standing renters," and "unspecified."
1930 and 1925 figures are for tenants other than those designated as "cash," and 1920 figures are for share, share-cash, and croppers only.

TABLE 17.-FARM OPERATORS BY TENURE, BY YEARS ON

[Statistics for 1930 relate to April 1, and for 1925 and 1920 to January 1.

man:		redisplane de seus e principal de la constitución d	on the control of the		entrology and the state of the			NUMBER :	REPORTI	NG YEAR	ON FAR	м	······································		
			M OPERAT	oks	namen ildi ortona esse esse esse ildistra	aktorialiseoon — Terry arab P. Marayania — Terr		and the second s	Less	than I y	ear			1 year	
	DIVISION OR STATE AND TENUEE			ì		Total	0.00	and agency for any organic	1930						
		1920	1925	1080	1930	1925	1920	Total	3 months or less	4 to 11 months	1925	1920	1930	1925	1920
	FAST SOUTH CENTRAL					A,		ay grad yay gamaan u siddii nishiig ut							
	KENTUCKY													,	
1 2 3	All farm operators Owners	248, 499 157, 40 8	258, 324 175, 442	270, 626 179, 327	29 0,000 150, 108	25 3, 30 9 171, 971	261, 425 175, 765	39, 894 8, 749 7, 064	30, 189 5, 411 4, 301	3, 338	53, 503 13, 614		28, 248 8, 838 7, 075	20, 747 8, 500	50, 701 20, 255 16, 248
4 5	Part owners	22, 188 675	281	159, 206 20, 121 965	128, 861 21, 247 631	268	156, 3521 19, 4171 906	1,685 144	1, 110	575 51	851	$\frac{1,459}{153}$	1, 763 96	29	4, 007 183
6 7 8	Tenants Cash ⁴ Other ⁵	88, 42 1 8, 888	82, 891	540, 330F 14, 454	85, 254 8, 627	81,670	84, 750 13, 544	31,001 2,666	1,922	774		1,828	19, 314 1, 791		3, 845
40	Ten h essee	(V, 383).		75, 876	76, 727		71, 206	28, 305	22, 743	0,002		12, 327	17, 523		26, 418
9	All farm operators	245, 657 131, 526	252, 669	252,774 145,082	34, 956	246, 758	244, 724 145, 437	43, 659 7, 747	33, 173 4, 020		53, 582 9, 333	31, 157 9, 367	31, 293 7, 589	23, 791 6, 926	41,082 13,142
11 12	Part owners	109, 853 21, 673		129, 532 15, 550		145, 442	127, 276 18, 061	6,057 $1,690$	3, 066 954	2, 091 736		7, 793 1, 574	5, 931 1, 658		10, 596 2, 546
13 14 15	Managers Tenants	611 113, 520	324 103, 718	807 103, 885	570 109, 114	100, 99×	765 98, 522	157 40, 755 3, 490	29, 066 2, 427	11,689	44, 182	133	23, 604	16, 817	157 27, 783
16	Cash 4 Other 5	101, 204		21,814 52,071	97, 422		20, 717 77, 805	37, 265	26, 639	10,626		18, 437	21, 280		4,680 23,103
17	ALABAMA All farm operators	257, 295	237, 631	258, 099	249, 588	233 . 0 54	245, 729	61,011	45, 812	15,699	58, 869	99 851	36, 014	27, 528	46, 541
18 19 20 21 22 22	Owners Full owners	90, 372 75, 144	92,948	107, 099 95, 546	86, 914 72, 189	91, 254	104, 756 93, 614	5,964 4,630	3, 729 2, 855	2, 235 1, 775	6, 925	7, 037 6, 011	5, 585 4, 351	4, 642	10, 519 8, 709
21 22	Part owners Managers Tenerity	15, 228 603 166, 420	448 144, 235	11,541 741 148,289	558	437	11, 142 717	1,334 126 54,921	82	44	108	1, 026 118	1, 234 79	60	1, 810 148
28 24	Tenants Cash (Other 5	48, 707	127, 200	60, 163 88, 106	162, 116 47, 441 114, 675	141, 343	140, 256 57, 745 82, 511	9, 379 45, 551	7, 242	2.128	51,836	26, 696 5, 907 20, 789	30, 350 7, 473 22, 877	22, 826	35, 874 11, 389 24, 485
	Mississippi												,		,
25 26 27 28 29 30 31	All farm operators	912.063 86,047	257, 228 50, 808	272, 101 91, 310	302,655 82,507	244, 508 78, 468	255, 850 89, 00%	78, 282 4, 675	2,873	1,802	71, 067 5, 598	88, 764 5, 181	51, 752 5, 097	29, 194 2, 975	49, 676 8, 306
28 29	Full owners Part owners Managers	77, 982 8, 665 990	578	83,768 7,542 980	74, 156 - 8, 351		81, 810 7, 198	4,020 655 181	2, 428 445	1, 592 210		4, 415 766	4, 315 782		6, 978 1, 328
	Tenanta	225, 617 27, 106	175, 742	179,862 41,335	944 219, 204 26, 241	640 165, 425	911 165, 931 38, 441	73, 426 5, 895	54, 886 4, 260	18, 540 1, 635	65, 309	183 33, 400 5, 196	170 46, 485 4, 707	26, 132	198 41, 172 7, 555
32	Other 5 West South Central	198, 514		138, 457	192, 943		38, 441 127, 490	67, 531	50, 626	16, 905		28, 204	41, 778		33, 617
	ARKANSAS			-											
33 34	All farm operators	242, 834 89, 009	221, 991 95, 476	232, 664 112, 647	254, 921 85, 256	217, 380 93, 510	220, 537 109, 864	70, 828 7, 029	53, 404	16, 923 3, 054	72, 723		39, 459	24, 767	47, 928
33 34 35 36 37	Full owners Part owners	72, 597 16, 412		98, 037 14, 610	69, 529		95, 897 13, 967	5, 458 1, 571	3, 035 940	2, 423		6, 838 1, 615	6, 099 4, 678 1, 421	5, 117	12, 859 9, 826 3, 033
38 39	Managers Tenants Cash 4	634 152, 691 14 581	123 899	736 119, 221 20, 500	590 148, 375	601 123, 269	639 110, 614	152 63, 147	49, 331	13, 816	64, 085	129 24, 917	111 33, 249	88 19, 562	170 34, 899
40	Other 4	137, 736	*********	98, 721			19, 099 90, 9 15	4, 816 58, 331	3, 570 45, 761	12,570		3, 362 21, 555	2, 930 30, 319		4, 971 29, 928
41	LOUISIANA All farm operators	161, 445	132, 450	135, 463	154, 791	129, 670	128, 934	33, 923	61 116						
42 43	Owners Pull owners Part owners	53, 150 46, 803	52, 386	57, 254 51, 895	50, 222 44 25%	51, 619	55, 311 50, 162	2, 676 2, 303	21, 119 1, 349 1, 139	1,327	30, 299 3, 321	12,087 1,880 1,471	23, 760 3, 030 2, 538		22, 224 4, 688 8, 854
43 44 45 46 47	Managers	6, 266 735 107, 551	503 79, 561	5,359 828 77,381	5, 964 689 103, 880	485 77, 566	5, 149 763	373 117	210 68	163 49	108	409 112	492 117	54	834 138
47 48	Tenants Cash 4. Other 8.	12,886	*********	14, 380 63, 001	12 456	* 19 47007	72, 860 13, 388 59, 472	31, 130 2, 413 28, 717	1,439	975	26, 870	10, 095 1, 318 8, 777	2,057	11, 695	17, 398 2, 500 14, 898
	OKLAHOMA		Ì					·				0,11	10,000		11,000
49 50 51 52 53 54	All farm operators Owners Full owners	203, 866 77, 714 53, 647	197, 218 81, 226	191, 988 93, 217	196, 980 73, 751	193, 510 79, 383	179, 584 89, 498	58,033 5,956		15, 871 2, 469	66, 270 7, 593	30,856 7,500	28, 637 5, 257	20, 431 3, 758	37, 639 10, 505
52 53	Part ever pors		454	69, 786 23, 431 935	50, 679 23, 072 782	479	66, 847 22, 651 848	4, 368 1, 588	923	665		5, 444 2, 056	3, 611 1, 646		7, 209 3, 296
54 55 56	Managers Tenants Cash (Other /	125, 329 17, 598	115, 498	97, 836 16, 670	121, 747 17, 122	113, 648	89, 218 15, 237	51, 728 6, 881	38, 479 5, 077	13 250	213 58, 464	281 22, 875 3, 158	135 23, 245	81	212 26, 922 4, 005
*Sea	TEXAS	107, 731		81, 266	104, 625	~ *# #*****	73, 981	44, 857	33, 402	11,455		19, 717	20, 190		22, 917
57 58	All farm operators	495, 489	465, 646	436,033	477, 913	454, 365	418, 786	121, 320		42,583	145, 240	69, 914	69, 572	50, 969	79, 086
59 60	Full owners	190, 818 182, 852 37, 663	182,976	201, 210 171, 427 29, 783	181, 848 145, 762 26 086	178, 510	196, 101 167, 327	12, 933 10, 109	7, 116 5, 563	5, 817 4, 548	20, 738	12, 381 9, 193	12, 119	9, 180	19, 808
61 62 63	Managers Tenants Cash 4 Other	2,314 201,660	1, 445 281, 225	171,427 29,783 2,514 232,309	2. 150	1, 409 274, 446	28, 774 2, 345 218, 340	2, 824 1, 088 107, 299	548	545	491	8, 188 613	2, 975 584	187 41, 602	4, 746 496
64		284, 786		16, 319 215, 990	\$70,00G	******	15, 282 203, 058	5, 990 101, 809	3.450	2, 531	124, 011	3, 094	3, 216	41, 002	3, 511 55, 751
	¹ 5 to 19 year	s inclusive.			'Include	s 11 years	and over.				o 14 year:				•

FARM, BY DIVISIONS AND STATES: 1930, 1925, AND 1920—Continued

				NUMBER	REPORTING	YEARS O	N FARM-C	ontinued			er versi kananan kananan kananan erakilan. Perkemberapak kepitak di kananan kenanan kenanan kenanan kenanan kenanan kenanan kenanan kenanan kenanan kenan					
	2 to 4 years			5 to 9 year	S			10 yes	rs and ov	er				R NOT REI		
							Total		10 to 1	4 years	15 years	and over				
1980	1925	1920	1930	1925 1	1920	1930	1925 2	1920	1930	1925 3	1930	1925	1930	1925	1920	
37, 892 18, 869 15, 623 3, 246 159 18, 774 2, 007 16, 767	32, 318 72 17, 406	54, 889 30, 897 26, 112 4, 785 265 23, 727 3, 941 19, 786	35, 074 26, 011 21, 661 4, 550 105 8, 958 1, 129 7, 829	47, 366 40, 287 43 7, 036	39, 485 29, 754 26, 205 3, 549 9, 532 2, 012 7, 520	127 7. 307 1, 004	77, 252	92, 171 84, 942 79, 325 5, 617 156 7, 973 1, 918 5, 155	4, 183 73 4, 031 525	19,660 17,765 11 1,%84	e 696	62, 287 59, 487 29 2, 722		5, 215 3, 471 13 1, 731		2 3 4 5
39, 948 15, 921 12, 625 3, 206 122 23, 905 2, 842 21, 063	27, 014 	51, 497 23, 714 19, 552 4, 132 224 27, 550 6, 247 21, 312	4, 226 87 11, 781 1, 568	49, 45b 33, 755 58 9, 642	38, 007 25, 837 22, 217 3, 620 12, 035 3, 386 8, 649	9 840	74, 768 68, 414 51 6, 363	82, 981 73, 377 67, 188 6, 189 116 9, 488 3, 184 6, 304	21, 895	18, 554 16, 045 19 2, 490	i	32 3,813	4, 406 524 3, 882	5, 911 3, 185 6 2, 720	8, 050 2, 645 2, 156 489 42 5, 362 1, 097 4, 260	10 11 12 18 14
47, 899 12, 011 9, 536 2, 475 121 35, 767 11, 986 23, 781	16, 013	59, 600 16, 786 14, 134 2, 652 23, 42, 581 18, 714 23, 867	36, 900 14, 946 12, 085 2, 861 111 21, 843 8, 990 12, 853	38, 356 20, 516 	37, 173 18, 957 16, 775 2, 182 127 18, 089 16, 076 8, 013	67, 784 48, 408 41, 587 6, 821 121 19, 235 9, 622 9, 613	56, 024 43, 158 63 12, 803	68, 564 51, 457 47, 985 3, 472 91 17, 016 11, 639 5, 357	2, 499 61 9, 723 4, 573	14, 521 10, 126 25 4, 270	43, 752; 34, 180 29, 858; 4, 322; 60; 9, 512; 5, 049; 4, 463;	41, 503 33, 032 38 38 8, 433	a, 1600	4, 597 1, 694 11 2, 892	10, 370 2, 333 1, 934 399 24 8, 013 2, 418 5, 595	20
53 310	13, 640	68, 199 14, 035 12, 212 1, 823 295 53, 869 12, 598 41, 271	1, 697 207 26, 086 4, 460	34, 775 16, 863 108 17, 804	35, 954 14, 270 13, 078 1, 192 136 21, 548 6, 653 14, 895	85, 786 45, 719 42, 147 3, 572 164 19, 897 4, 226 15, 671	51, 117 39, 392 104 11, 621	68, 257 47, 216 45, 127 2, 089 15, 942 6, 439 9, 503	1, 354 91 11, 042 2, 183	12, 084 7, 885 4, 095	40, 999 32, 071 29, 853 2, 218 73 8, 855 2, 043 6, 812	\$9,083 31,607 50 7,526	10,008 3,540 3,226 314 55 6,413 862 5,551	12, \$95 2, 340 38 10, 317	16, 251 2, 302 1, 958 344 78 13, 871 2, 894 10, 977	26 27 28 29 30
42, 693 12, 475 9, 620 2, 855 152 80, 066 3, 482 26, 584	17, 407 147 25, 600	56, 915 23, 321 19, 482 3, 839 212 83, 382 6, 382 27, 000	3, 070 100 13, 343 1, 904	32, 598 23, 264 	30, 430 19, 685 17, 308 2, 377, 94 10, 651 2, 583 8, 068	53, 860 45, 215 38, 405 6, 810 75 8, 570 1, 428 7, 142	44, 138 39, 320 59 4, 759	51, 765 45, 546 42, 443 3, 103 54 6, 165 1, 801 4, 364	2, 896 37 4, 969 739	11, 687 9, 750 26 1, 891	33, 893 30, 254 26, 340 3, 914 38 3, 601 2, 912	32, 471 29, 570 33 2, 868	8, 118 9, 753 3, 068 685 44 4, 316 401 3, 915	4, 611 1, 966 15 2, 630	12, 067 2, 783 2, 140 643 77 9, 207 1, 401 7, 806	34 35 36 37 38 39
\$2, 258 6, 769 5, 799 970 175 25, 314 3, 326 21, 988	8, 310 115 20, 734	\$6, \$89 10, 846 9, 434 1, 412 239 25, 304 4, 473 20, 831	22, 064 8, 139 7, 025 1, 114 13, 811 2, 244 11, 567	23, 318 12, 422 98 10, 793	21, 051 9, 996 9, 094 902 136 10, 919 2, 516 8, 403	42, 786 29, 608 26, 593 3, 015 13, 012 2, 416 10, 596	25, 587 110	97, 183 27, 901 26, 309 1, 592 138 9, 144 2, 581 6, 563	79 6, 513 1, 138	8, 152 5, 419 29 2, 704	27, 848 20, 762 18, 862 1, 900 87 6, 499 1, 278 5, 221	25, 019 20, 168 81 4, 770	6, 654 2, 937 2, 635 302 46 3, 671 430 3, 241	18 1, 995	6, 529 1, 943 1, 733 210 65 4, 521 992 3, 529	42 43 44 45 46 47
85, 899 10, 873 7, 231 8, 642 176 24, 800 3, 663 21, 187	15, 595 	47, 364 20, 467 14, 780 5, 687 239 26, 658 4, 925 21, 733	25, 660 12, 092 7, 752 4, 340 75 13, 493 2, 034 11, 459	20, 863 	25, 984 16, 987, 12, 546 4, 441 76 8, 921 2, 031 6, 890	48, 051 39, 573 27, 717 11, 856 57 8, 421 1, 489 6, 932	31, 574 35 4, 475	37, 921 34, 039 26, 868 7, 171 40 3, 842 1, 118 2, 724	4, 747 86 5, 140 802	11, 124 8, 992 15 2, 117	29, 101, 25, 799 18, 690 7, 109 21, 3, 281, 687 2, 594	24, 960 22, 582 20 2, 358	44.00	3, 708 1, 843	12, 424 3, 719 2, 939 780 27 8, 618 1, 333 7, 285	50 51 52 54
	29, 468 366 66, 021	103, 517 40, 343 32, 231 8, 112 651 62, 523 4, 682 57, 841		42, 007 203 27, 186	62, 706 37, 608 32, 125 5, 483 333 24, 765 2, 263 22, 502	24, 801	77, 117	101, 583 86, 461 79, 216 7, 245 252 14, 870 1, 732 13, 138	6, 721 174 14, 968 818 14, 150	19, 667 59 6, 287	11, 412 761 10, 651	66, 892 57, 450 103 9, 339	8, 667 7, 090 1, 577 158 8, 751 571	11, 281 4, 466 	19, 247 5, 109 4, 100 1, 009 169 13, 969 1, 037 12, 932	58 59 60 61 62 63

^{4 1930} and 1925 figures are for "cash tenants" only, and 1920 figures are for "cash," "standing renters," and "unspecified."
4 1930 and 1925 figures are for tenants other than those designated as "cash," and 1920 figures are for snare, share-cash, and croppers only.

TABLE 17.- FARM OPERATORS BY TENURE, BY YEARS ON

[Statistics for 1930 relate to April 1, and for 1925 and 1920 to January 1,

					-			NUMBER 1	REPORTII	G YEAR	ON FAR	м			
			em Operat (umber)	PORS	Barrier Section 1	Testal.			Less	than 1 3	rear		***********	1 year	
	DIVISION OR STATE AND TENURE					Total			1930						
		1930	1925	1920	1930	1925	1920	Total	3 months or less	4 to 11 months	1925	1920	1930	1925	1920
	MOUNTAIN														
	MONTANA														
	All farm operators	47, 495 35, 353	46, 904 36, 281	57, 677 50, 271	45, 381 33, 732	46, 193 35, 692	56, 399 49, 360	4, 041 1, 579	1, 999 627	952		3, 068 1, 625	4, 367 2, 127	3, 025 1, 054	4, 48 2, 53
	Full owners Part owners Managers	20, 101 15, 252 514	367	38, 431 11, 840 800	19, 156 14, 576 467	354	37, 635 11, 725 807	1, 175 404 100	480 147 44	257	<u>1</u> 11	1, 230 395 253	1, 372 755 86	47	1, 89
	Tenants	11, 628 3, 078	10, 256	6, 507 1, 949	11, 182 2, 978	10, 147	6, 232 1, 856	2, 362 762	1,328	1,034	3, 161	1, 190 294	2, 154 611	1, 924	1, 7, 1, 7, 4,
	Other 1	8, 550		4, 558	8, 204	*******	4, 376	1,600	914			896			1, 30
,	IDAHO	44 074	***	40 100			40 - 500	* ***		0.000	• 001	F 100	4 451		
	All farm operators Owners Full owners	41, 674 30, 512 24, 194	40, 592 30, 195	42, 106 84, 647 30, 299	29, 600 28, 847 22, 850	39, 930 29, 648	40, 598 33, 557 29, 268	5, 563 2, 222 1, 912	3,233 1,100 963	1,122	1,759	5, 193 3, 386 3, 022	4, 151 2, 036 1, 590	3, 116 1, 293	6, 5; 3, 5; 3, 0;
	Part owners	6, 318 603	511	4, 348 758	5, 997 559	484	4, 289 693	310 177	137 107	173	213	364 211	446 89		3, 0 4
	Tenants Cash	10, 859 3, 125	9, 886	6, 701 2, 524	10, 194 8, 009 7, 185	9. 708	6, 343 2, 359	3, 164 1, 032	2, 026 639	1, 138 393	4, 249	539	2, 026 616	1, 753	1, 8
1	Other 5	7, 434		4, 177	7, 185		3, 984	2, 132	1, 887	745		1, 057	1, 410		1, 18
	All farm operators	16, 011	15, 512	15, 748	15, 839	15, 198	15, 266	1, 955	1, 213	742	1, 706	1, 180	1, 551	1, 017	1. 9!
	Owners Full owners	12, 195 7, 896	12, 545	13, 408 16, 681	11, 667 7, 552	12, 276	10, 405	803 604	374 290	429 314	561	774 628	789 606	479	1, 9: 1, 2 1, 0
	Part owners	4, 299 296 3, 520	191	2, 722 377	4, 115 275	185	2, 679 348	199 56	32	24	40	146 100	183 42	16	6
	Tenants Cash 4 Other 5	1, 125 2, 395	2,776	1, 968 800 1, 168	3, 397 1, 092 2, 305	2, 727	1, 834 711 1, 123	1, 096 317 779	192	125	-,	306 134 172	720 228 492		1
	COLORADO	*, 000		1, 2450	A, 500	****	1, 100	110	014	101		172	492		4
	All farm operators	59, 956	58, 000	59, 934	57, 194	57, 251	58, 821	9, 581		2, 349	10, 166	5, 862	6, 703	4, 953	9, 4
	Owners Full owners Part owners	28, 426 26, 929 11, 497	39, 517	45, 291 35, 553	36, 368 25, 348	38, 952	44, 561 34, 924	2, 815 2, 199	1, 311	888		3, 178 2, 638	2, 570 1, 826	1,892	4, 7 3, 6
	Managers Tenants Cash	26, 692	585 17, 918	9, 738 880 13, 763	11, 020 781 19, 985	569 17, 730	9, 637 839 13, 421	616 239 6, 527	145	94	213	540 253	744 136	78	1, 1
	Cash Cother	4, 200	**********	3, 884 9, 879	4, 952	11, 100	3, 776 9, 645	1, 384 5, 143	1,035	349		2, 431 677 1, 754	3, 997 853 3, 144	2, 983	4, 4 1, 0 3, 8
	NEW MEXICO						,	-,	,,,,,,			2,101	٠, ٠٠٠		0, 0
	All farm operators	81, 404 24, 740	31, 687 26, 005	29, 844 25, 756	28, 812 22, 373	30, 695 25, 173	27, 911 24, 290	4, 399	2, 992	1, 407	4, 521	1, 585	2, 985 1, 554	2, 069	2, 9 1, 7
. 1	Owners Full owners Part owners	19, 930	20,000	21, 533 4, 223	17, 781 4, 502		20, 166 4, 124	1, 724 1, 352 372	670	682		861 692 169	1, 554 1, 190 364		1, 7
	Managera Tenanta	6, 336	256 5, 42 6	433 3, 655	307 6, 132	216 5, 306	410	96 2, 579	N 55	41	60	108 566	57 1, 324	23 881	1, 1
	Cash 4		*******	1, 147 2, 508	1, 466 4, 666		1, 015 2, 196	554 2, 025	385 1,682	169 343		194 372	310 1, 014		
	ARIZONA														
	All farm operators	14, 173 11, 294	10, 802 8, 179	9, 975 7, 869	12, 165 9, 451	10, 898 7, 868	7, 561	1, 918 843	1, 101 366	812 477	1, 891 747	1, 404 793	1, 416 825	944 485	1, 5
	Full owners Part owners Managers	9, 727 1, 567 548	0.00	6, 970 899	7, 971 1, 480	*******	6, 689 872	708 135	302 64	406 71		718 75	711 114		7
	Tenants Cash 4	2, 331 1, 115	2, 327 2, 327	308 1, 861 887	497 2, 237 1, 678	264 2, 266	268 1, 668 819	154 916	649	267	1,040	80 531	100 491	40 419	
	Other 5	1, 216	*********	914	1, 159	~ # ~ # # # ~ # # # ~ # # #	849	434 482	· 372			231 300	235 256		2
-	UTAH All farm operators	97 120	90 000	nr	04.55										
	Owners.	27, 159 23, 608 19, 046	25, 992 23, 013	25, 66 2 22, 579 19, 134	24, 986 21, 646 17, 405	24, 857 21, 972	24, 715 21, 935	1, 574 841	353	488		1, 025 739	1, 957 1, 277	1, 333 858	2, 6
	Part owners	4, 562 230	90	3, 445 296	4, 241 205		18, 580 3, 355 269	705 136 34	69	67		656 83	990 287		1, 4
	Cash •	3, 321 1, 285	2, 889	2, 787 1, 362	3, 135 1, 229	2, 802	2, 511 1, 226	84 699 257	502	14 197 86		48 238	659 670	14 461	7
	Other b	2, 036		1, 425	1, 906		1, 285	442	331	111		112 126	279 380		4
.	All farm operators	3, 442	3, 883	3, 163	2, 270	3, 601	3, 017	900	12.						
	Owners Full owners	3, 442 2, 770 2, 464	3, 463	2, 699 2, 493	8, 270 2, 627 2, 334	3, 195	2, 607 2, 405	820 130 112	154 57 52	73	269 152	244 167	293 167	237 154	9 2 1
	Part owners	306 . 227	114	200 168	293 214	107	202 180	18 55		13	28	154 13	152 15]
	Tenanta Cash 4 Other 4	445 256 .	306	296 171	429 246	299	260 151	135 07	79	56 28		29 48 25	34 92 58	8 75	
,	5 to 10 year		*******	125]	183	les 11 years	109	68	40	28		23 23	34		

FARM, BY DIVISIONS AND STATES: 1930, 1925, AND 1920—Continued

				NUMBER	REPORTING	YEARS O	n farm—c	ontlnued		**************************************						T
	2 to 4 years		~~~	5 to 9 year	8			10 yea	rs and ov	er			NUMBEI YEAI	R NOT REF	ORTING M	
							Total	1	10 to 1	4 years	15 years	and over				
1930	1925	1920	1930	1925 1	1920	1930	1925 ?	1920	1930	1925 4	1930	1925	1980	1925	1920	
7, 765 4, 341 2, 479 1, 862 107 3, 317 2, 502	83 2, 760	16, 643 14, 092 10, 972 3, 120 2, 328 2, 328 1, 605	8, 670 4, 677 2, 536 2, 141 81 1, 912 464 1, 448	1, 524	20, 528 19, 706 14, 638 5, 068 118 702 261 441	22, 538 21, 008 11, 594 9, 414 93 1, 437 326 1, 111	49	11, 727 11, 401 8, 899 2, 502 64 262 132 130	7, 306 6, 564 3, 651 2, 913 38 704 158 546	9, 697 24 570	15, 232 14, 444 7, 943 6, 501 55 733 168 565	7, 289 7, 056 25 208	2, 114 1, 621 945 676 47 446 100 346	711 589 13 109	1, 278 911 796 115 92 275 93 182	2 3 4 5 6 7
7, 229 4, 464 8, 458 1, 006 106 2, 659 734 1, 925	. 7, 528 5, 017 	10, 297 8, 135 7, 005 1, 130 178 1, 984 785 1, 199	6, 194 4, 600 3, 489 1, 111 106 1, 488 354 1, 134	53 1, 022	8, 545 7, 779 6, 665 1, 114 91 675 291 384	16, 463 15, 525 12, 401 3, 124 81 857 273 584	12, 511 12, 100 50 361	11,043 10,713 9,521 1,192 61 269 110 159	6, 503 5, 909 4, 612 1, 297 43, 550 164 386	4, 799 4, 573 19 200	9, 961 9, 616 7, 789 1, 827 38 307 109 198	7,719 7,527 31 161	2, 074 1, 665 1, 344 321 44 365 116 249	862 547 27 88	1, 513 1, 090 1, 031 59 65 358 165	9 10 11 12 13 14 15
2, 851 1, 867 1, 272 595 60 924 304 620	3, 030 2, 278 	5, 036 4, 333 3, 616 717 92 011 250 361	2, 282 1, 810 1, 187 623 53 419 147 272	4, 992 4, 667 	8, 373 3, 134 2, 385 749 45 194 88, 106	6, 700 6, 398 3, 883 2, 515 64 238 96 142	4, 443 4, 291 43 109	3,745 3,594 2,735 859 35 116 42 74	2, 847 2, 676 1, 635 1, 041 28 143 48 95		3, 853 3, 722 2, 248 1, 474 36 95 48 47	2, 793 2, 702 33 58	672 528 344 184 21 123 33 90	324 269 6 49	482 319 276 43 29 134 89	17 18 19 20 21 22 23 24
10, 868 5, 201 3, 595 1, 606 173 4, 992 4, 072	12, 669 7, 986 134 4, 549	18, 314 13, 703 10, 539 3, 104 234 4, 377 1, 199 3, 178	8, 845 6, 019 4, 153 1, 866 126 2, 700 525 2, 175	15, 108 13, 060 77 1, 966	11, 952 10, 419 7, 953 2, 466 101 1, 432 524 908	21, 639 19, 763 13, 575 6, 188 107 1, 769 370 1, 399	14, 360 13, 603 67 690	13, 257 12, 469 10, 111 2, 358 87 701 277 424	9, 189 7, 988 5, 274 2, 714 60 1, 141 221 920	5, 577 5, 203 25 349	12, 450 11, 775 8, 301 3, 474 477 628 149 479	8, 788 8, 400 42 341	2, 822 2, 058 1, 581 477 57 707 148 559	769 565 16 188	1, 113 730 629 101 41 342 108 234	25 26 27 28 29 30 31 32
4, 284 2, 934 2, 296 638 54 1, 296 335 961	5, 517 4, 458 	7, 518 6, 238 5, 050 1, 188 124 951 300 651	4, 380 3, 718 2, 949 769 51 591 153 438	7, 383 6, 894 	5, 644 5, 256 4, 309 947 53 335 128 207	19, 884 12, 443 9, 994 2, 449 49 342 114 228	11, 255 10, 973 	10, 465, 10, 190 8, 779 1, 411 41 234 91 143	8, 910 3, 710 2, 897 813 21 179 55 124	16 90	8, 924 8, 733 7, 097 1, 636 28 163 59 104	8, 317 8, 141 31 145	2, 592 2, 367 2, 149 218 27 198 62 136		1, 933 1, 466 1, 367 99 23 444 132 312	1 39
2, 167 1, 553 1, 281 272 117 497 256 241	2, 426 1, 804 	2,717 2,202 1,950 252 73 442 250 192	1, 943 1, 671 1, 378 293 68 204 94	2, 639 2, 428 	1, 966 1, 816 1, 585 231 32 118 78 40	4, 746 4, 559 3, 893 666 58 129 59	2, 498 2, 404 25 69	1,900 1,842 1,667 175 15 43 30 13	1, 903 1, 787 1, 484 303 34 82 36 46	1, 185 1, 093 7 35	2, 843 2, 772 2, 409 363 24 47 23 24	1, \$63 1, 311 18 34	1, 988 1, 843 1, 756 87 51 94 37 57	404 311 32 61	478 308 281 27 37 133 68 65	46
3, 733 2, 832 2, 196 636 58 843 322 521	4, 373 3, 576 	5, 108 4, 160 3, 352 808 80 808 473 395	4, 069, 3, 525 2, 769 756 41 503 208 295	6, 362 5, 987 20 355	4, 884 4, 423 3, 636 787 47, 414 196 218	13, 653 13, 171 10, 745 2, 426 51 431 163 268	10, 625 10, 460	11,098 10,797 9,455 1,342 36 265 119 146	4, 463 4, 203 3, 254 949 18 242 87 155	2, 667 2, 592 5 70	9, 190 8, 968 7, 491 1, 477 33 189 76 113	7, 958 7, 868 6 84	2, 178 1, 962 1, 641 321 25 186 56 130	1, 135 1, 041 7 87	947 644 554 90 27 276 136 140	49 50 51 52 53 54 55 56
510 360 309 51 47 103 64 39	27 82	792 644 600 44 44 104 68 36	527 441 391 50 28 58 33 25	1,078 1,029 	778 718 657 61 28 32 23 9	1, 620 1, 529 1, 370 1, 39 50 41 24	1, 528 1, 280 22 26	926 876 808 68 26 24 11 13	615 572 510 62 21 22 12		1,005 957 860 97 29 19 12	855 830 10 15	172 143 130 13 13 16 10		146 92 88 4 18 36 20	58 59 60

i 1930 and 1925 figures are for "cash tenants" only, and 1920 figures are for "cash," "standing renters," and "unspecified."
i 1930 and 1925 figures are for tenants other than those designated as "cash," and 1920 figures are for share, share-cash, and croppers only.

¹²¹⁷²⁵⁻³³⁻²⁶

TABLE 17.-FARM OPERATORS BY TENURE, BY YEARS ON

 $[\mathrm{Statistics}\ \text{for}\ 1930\ \text{relate}\ \text{to}\ \mathrm{April}\ 1,\ \text{and}\ \text{for}\ 1925\ \text{and}\ 1920\ \text{to}\ \mathrm{January}\ 1$.

Service Servic		enorus seriem automos moscomilias es ac- n engagentingo aplaneau, yar ances es ya n	er en enemen med konting plemen i fishe e e men e e e e e epopological medig pi travent mengapapan amang andere			y (. v.) province de la companya de	man, manggapang pengangang ang manggapan Anggapang manggapang ang manggapang	NUMBER	REPORTIS	G YEAR	ON FAR	м			
			RM OPERAT NUMBER)	ronen		- September - Sept			Less	than 1 3	ear			1 year	
	DIVISION OR STATE AND TENUEE					Total			1930						
	~	1939	1925	1920	1939	1925	1920	Tetal	3 months or less	4 to 11 months	1925	1920	1930	1925	1920
	Pacific Washington														
12345678	All farm operators Owners Full owners Part owners Managers Tenants Cash 4 Other 5	76, 904 57, 588 49, 762 7, 886 1, 238 12, 078 5, 721 6, 357	985 11, 943	66, 298 52, 761 44, 832 7, 869 1, 168 12, 419 6, 299 6, 126	7, 329 1, 156 11, 629 5, 518	908 11, 735	\$5,097 51,964 44,189 7,778 1,105 12,028 6,048 5,980	3, 616 3, 325	1, 406 1, 287 119 163 1, 647	2, 210 2, 038 172 93 1, 314 711	325 3, 775	4, 833 574 340	5, 838 3, 443 3, 025 418 194 2, 201 1, 160 1, 041	3, 258 138 1, 941	7, 093 4, 165 3, 503 662 197 2, 731 1, 405 1, 326
9 10 112 13 14 15	OREGON All farm operators Owners Full owners Part owners Managers Tenants Cost 6 Other 5	842 9, 796	45, 887 618 9, 406	50, 208 39, 863 33, 300 6, 563 916 9, 427 4, 973 4, 454	42,712 85,201 7,511 783 9,491 5,064	45, 152 598 9, 286	49, 195 39, 198 32, 721 6, 477 864 9, 123 4, 201 4, 332	3, 356 3, 031 325 227 2, 920 1, 649	1, 115 1, 022 93 115 1, 216	2, 241 2, 009 232 112 1, 704	3, 380 172 3, 052	3, 495 498 238	2, 591 482 128 1, 873 1, 041	96 1, 743	5, 195 3, 179 2, 560 619 140 1, 876 941
17 18 19 20 21	CALIFORNIA All farm operators Owners Full owners Part owners Managers Tenants	135, 676 103, 506 90, 378	136, 409 109, 654 6, 709	117, 670 87, 580 75, 882 11, 608 4, 948	128, 033 97, 624 85, 132 12, 492 7, 119	191, 860 106, 192 6, 345	114, 823 85, 955 74, 457 11, 498 4, 069	18, 874 6, 158 5, 581 577 1, 380	5, 539 2, 188 1, 975 213	8, 335 3, 970 3, 600 364 834	7, 972	17, 472 10, 350 9, 422 928 1, 185	12, 604 6, 661 5, 959 702 1, 184	11, 244 6, 680	13, 570 7, 935 6, 869 1, 066
22 23 24	Tenants Cash 4 Other 5	24, 402 13, 880	20,046	25, 141 14, 756 10, 385	23, 290 13, 292	19, 383	24, 199 14, 209 9, 990	6, 336 3, 428	2,805 1,291	3, 531 2, 134	6, 529	5, 937 3, 407 2, 530	4,759 2,802	3, 594	4, 856 2, 775 2, 081

^{1 5} to 16 years inclusive.

² Includes 11 years and over.

² 11 to 14 years inclusive.

AGE, YEARS ON FARM, AND DAYS OF OTHER OCCUPATION

395

FARM, BY DIVISIONS AND STATES: 1930, 1925, AND 1920-Continued

				NUMBER :	REPORTING	YEARS O	N FARM-C	ontinued								Ī
	2 to 4 years			5 to 9 years	5			10 yes	ars and ov	/er	···			R NOT REI		
							Total		10 to 1	4 years	15 years	and over				
1930	1925	1920	1930	1925 1	1920	1930	1925 2	1920	1930	1925 3	1930	1925	1930	1925	1920	
11, 036 8, 010 6, 978 1, 032 278 2, 748 1, 354 1, 394	13, 623 203 8, 258	14, 208 9, 858 7, 930 1, 922 265 4, 085 2, 072 2, 013	13, 447 11, 175 9, 682 1, 493 208 2, 064 867 1, 197	136 1, 981	13, 616 11, 750 9, 929 1, 827 178 1, 682 829 853	30, 695 28, 818 24, 523 4, 295 222 1, 655 522 1, 133	23, 160 106 780	21, 726 20, 778 17, 988 2, 790 125 823 406 417	11, 573 10, 484 8, 849 1, 635 107 982 309 673	66 401	19, 122 18, 334 15, 674 2, 660 115 673 213 460	15, 724 	3, 055 2, 526 2, 169 357 80 449 203 246	1, 063 27 208	1, 191 737 643 94 63 391 251 140	
8, 360 6, 078 5, 034 1, 044 177 2, 105 1, 111 994	148 2, 645	10, 423 7, 339 5, 990 1, 349 208 2, 876 1, 494 1, 382	9, 809 8, 200 6, 648 1, 552 116 1, 493 777 716	109 1, 278	10, 768 9, 262 7, 536 1, 726 166 1, 340 741 599	23, 250 22, 005 17, 897 4, 108 145 1, 100 476 624	17, 703 	16, 254 15, 425 13, 140 2, 285 112 717 351 366	8, 421 7, 718 6, 153 1, 565 71 632 269 363	40	14, 829 14, 287 11, 744 2, 543 74 468 207 261	12,058 11,749 	2, 157 1, 809 1, 473 336 49 299 152 147	735	1, 011 665 579 86 52 294 172	111111111111111111111111111111111111111
22, 240 14, 756 13, 154 1, 602 1, 805 5, 679 3, 440 2, 239	1,845 5,455	26, 723 17, 727 15, 008 2, 059 1, 238 7, 758 4, 607 3, 151	26, 498 21, 377 18, 597 2, 780 1, 389 3, 732 2, 209 1, 523	2, 546	24, 881 20, 495 17, 491 3, 004 835 3, 551 2, 195 1, 356	52, 817 48, 672 41, 841 6, 831 1, 561 2, 784 1, 416 1, 368	729 1, 259	\$2,177 29,448 25,607 3,841 632 2,097 1,225 872	21, 810 19, 485 16, 632 2, 853 724 1, 661 825 776	603	31, 007 29, 187 25, 209 3, 978 637 1, 183 591 592	406 656	7, 643 5, 882 5, 243 639 649 1, 112 588 524	364 663	2, 847 1, 625 1, 425 200 280 942 547 395	1 1 2 2 2 2 2

^{4 1930} and 1925 figures are for "eash tenants" only, and 1920 figures are for "eash," "standing renters," and "unspecified."
4 1930 and 1925 figures are for tenants other than those designated as "eash," and 1920 figures are for share, share-cash, and croppers only.

TABLE 18.—FARM OPERATORS BY COLOR AND TENURE, BY YEARS

[Statistics for 1930 relate to April 1, and for 1920 to January 1. Corresponding data for all farm operators in Table 17. "White"

					NUMBER F	REPORTING Y	EARS ON F	ARM		
	ALL FARM		То	tal.	{	Less tha	n 1 year		1 ye	ar
DIVISION OR STATE, COLOR, AND TENURE			10	C#1		1930			- 190	- ai
	1930	1920	1930	1920	Total	3 months or less	4 to 11 months	1920	1930	1920
UNITED STATES										
White farm operators, total	5, 372, 578 3, 365, 674	5, 498, 454 3, 691, 868	5, 154, 195 3, 210, 565	5, 830, 328 3, 619, 431	799, 437 171, 096	545, 899 90, 778	253, 538 80, 318 5, 128	550, 778 213, 155	542, 622 174, 289	715, 850 288, 771
Managers Tenants	52, 767 1, 954, 137	66, 223 1, 740, 363	49, 280 1, 894, 280	61, 961 1, 648, 936	12, 035 616, 306	6, 907 448, 214	5, 128 168, 092	14, 003 323, 615	8, 235 360, 098	11, 91 415, 17
Colored farm operators, total Owners Managers	91 8, 070 202, 720 3, 122	949, 989 233, 222 2, 226	88 2, 667 191, 092 2, 960	897, 211 225, 805 2, 050	205,774 7,975 566	1 60, 792 5, 463 246	44, 982 2, 512 320	109, 840 6, 443 338	145, 946 8, 992 510	182, 16 16, 89
Tepanta	710, 228	714, 441	688, 635	669, 356	197, 233	155, 083	42, 150	103, 159	136, 444	164, 83
GEOGRAPHIC DIVISIONS NEW ENGLAND										
White farm operators, total	194,786	156, 298	118, 182	152, 985	6, 423	1, 604	4, 819	10, 174	6, 815	9, 86
Owners	2,930	139, 942 4, 784 11, 567	107, 906 2, 725 7, 551	137, 229 4, 548 11, 058	4, 560 376 1, 487	1,065 119 420	3, 495 257 1, 067	7, 605 671 1, 898	5, 189 344 1, 282	7, 26 588 2, 03
Colored farm operators, total	159 136	271 218	155 134	264 213	10 4	2	8	. 20 12	18 11	!
Owners. Managers Tenants	17	18 35	5 16	17 34	6	2	4	4 4	2	1 1
MIDDLE ATLANTIC				,						
White farm operators, total Owners Managers	298, 227	423, 611 326, 129 9, 763	340, 393 284, 483	412, 817 319, 199	23, 232 12, 307	12, 800 5, 544	10, 482 6, 763	29, 412 16, 258	28, 876 18, 959	36, 97 (19, 10)
Tenants	52, 153	87, 719	5, 623 50, 287	9, 240 84, 378	1, 088 9, 837	628 6, 628	3, 209	1, 576 11, 578	935 8, 482	1, 52 16, 34
Colored farm operators, total Owners Managers	86%	1, 596 975 90	1, 149 820 36	1, 459 922 87	94 35	54 15	40 20	109 41	105 45	174 74 1
Managers Tenants	302	471	293	450	5 54	3 36	18 18	19 40	9 51	8
EAST NORTH CENTRAL White farm operators, total	963, 019	1, 080, 267	923, 253	1, 059, 306	85, 459	56, 741	28, 718	76, 923	79 860	110.40
Owners Managers Tenants	691, 646 8, 605	763, 702 13, 480 303, 085	660, 605 8, 152 254, 496	752, 404 12, 627 294, 275	28, 944 2, 142 54, 373	15, 017 1, 292 40, 432	13, 927 850 13, 941	39, 340 2, 916 34, 667	78, 562 30, 247 1, 453 41, 852	110, 43 50, 02 2, 61 57, 80
Colored farm operators, total	2.246	4, 477 3, 684	5, 346 2, 146	4, 388 3, 033	411 115	283 69	128	223	382	49
ManagersTenants	28	71 1, 322	28 1, 172	68 1, 287	13 283	5 209	46 8 74	105 7 111	107 4 271	18 19 30
West North Central										
White farm operators, total	7, 433	1, 080, 082 706, 280 10, 692 373, 060	1, 084, 547 631, 022 7, 076 426, 449	1, 068, 166 695, 763 9, 945 362, 458	129, 077 29, 399 2, 386 97, 292	93, 915 17, 929 1, 636 74, 350	35, 162 11, 470 750 22, 942	95, 457 37, 926 3, 038 54, 493	102, 839 29, 829 1, 230 71, 280	186, 72 53, 22 2, 32 81, 17
Colored farm operators, total	11, 107 5, 138	6, 919 4, 876	10,753 4,869	6, 606 4, 656	2, 782 224	2, 849 113	383 111	288	1, 417	751
Managers. Tenants	38 5,931	84 1, 959	37 5, 847	77 1,873	2, 497	2, 232	7 265	112 18 158	279 1 1, 137	229 521
SOUTH ATLANTIC White farm operators, total	760, 089	775, 144	794, 742	740, 787	127, 524	Ar 200				
Owners Managers Tenants	459, 427 8, 485	504, 426 8, 842 261, 876	434, 713 7, 805 282, 224	492, 128 8, 176 240, 483	20, 977 1, 411 105, 136	95, 723 12, 439 792 82, 492	31, 801 8, 538 619 22, 644	76, 374 22, 561 1, 397 52, 416	81, 122 22, 288 1, 223 57, 611	102, 595 37, 139 1, 477 63, 976
Colored farm operators, total	298, 379 80, 503	383, 832 102, 663	988, 210 76, 978	961, 998 99, 773	62, 243	51, 277	10, 966	45, 584	43, 823	70, 588
Managers. Tenants	217, 397	957 280, 212	210, 780	890 261, 265	2, 690 91 59, 462	1, 989 68 49, 270	751 23 10, 192	2, 645 128 42, 811	3, 191 83 40, 549	6, 772 191 63, 626
EAST SOUTH CENTRAL White farm operators, total	741, 955	744, 868	712, 540	717, 349	150 004					
Owners	414, 760 2, 747 323, 748	470, 268 3, 099 271, 901	396, 308 2, 575 313, 657	460, 836 2, 919 253, 594	156, 694 25, 040 587 131, 067	111, 447 14, 521 355	45, 247 10, 519 232	92, 172 29, 886 535	98, 216 24, 722 428	127, 706 47, 805 608
Colored farm operators, total	220, 959	807, 282	810,752	290, 379	71, 152	96, 571 55, 078	34, 496 16, 079	61, 751 35, 829	68, 666. 54, 091	79, 293 60, 294
Managers Tenants	50, 588 141 270, 230	55, 540 467 251, 285	48, 487 134 262, 131	54, 134 380 235, 865	2, 095 21 69, 036	1, 512 14 53, 547	583 7 15, 489	1, 620 52 34, 157	2, 387 17 51, 687	4, 417 78 55, 798
West South Central White farm operators, total	840, 785	744 660	900			,	, 200	~ 11 TO 1	111,001	Ju, 104
Owners	359, 469 5, 297 476, 019	764, 238 404, 942 4, 607 354, 689	809, 935 342, 700 5, 019 462, 216	725, 996 393, 216 4, 268 328, 512	215, 960 26, 125 1, 644	144, 389 14, 256 877	71,571 11,869 767	119, 607 28, 491 1, 073	116, 816 23, 933 924	138, 829 42, 471 925
Colored farm operators, total	262, 349 50, 928	331, 850 59, 386	253, 270	219, 825	188, 191 67, 644	129, 256 51, 034	58, 935 16, 610	90, 043 26, 549	91, 959 44, 612	95, 426 48, 03 8
Managers	209 211, 212	98, 386 408 172, 058	48, 377 198 204, 695	57, 558 347 161, 920	2, 409 52 65, 123	1, 671 29 49, 334	798 23	1, 723	2, 572	4, 889

ON FARM, BY DIVISIONS AND STATES: 1930 AND 1920

includes Mexicans and Hindus. "Colored" includes Negroes, Indians, Chinese, Japanese, and all other nonwhite races.]

			NUMBER REI	ORTING YE.	ARS ON FARE	t—continued			NUMBEE	N/A
	2 to 4	Tears	5 to 9 3	Thors	4-to	10 years s	and over		REPORTING ON FA	YEARS
DIVISION OR STATE, COLOR, AND TENURE	2004	Joara	5.00	, cars		1930				
	1930	1920	1930	1920	Total	10 to 14 years	15 years and over	1920	1930	1920
UNITED STATES										
White farm operators, total	819, 739 383, 657	1, 131, 623 618, 531	809, 924 536, 733	948, 402 696, 259	2, 182, 403 1, 944, 790	717, 454 584, 041	1, 484, 949 1, 300, 749	1, 983, 674 1, 802, 711	218, 453 155, 109	168, 19 72, 43 _4, 20
white item operator, water	11,439 424,643	17, 242 495, 850	8,480 264,711	10, 088 242, 055	9, 091 228, 522	4, 334 129, 079	4,757 99,443	8,717 172,246	8, 487 59, 857	4, 26 91, 43
Colored farm operators, total	193, 615 22, 451	266, 335 38, 705	127, 793 29, 690	138, 056 42, 208	209, 559 121, 984	78, 349 33, 800	131, 210 88, 184	200, 717 121, 554	33, 383 11, 628	52, 67 7, 41
wners	802 170,362	651 226, 979	542 97, 561	351 95, 497	540 87,035	323 44, 226	217 42,809	281 78,882	162 21, 593	45, 0
GEOGRAPHIC DIVISIONS										-,, -, -, -, -, -, -, -, -, -, -, -, -, -, -
NEW ENGLAND										
White farm operators, total	13, 812 11, 564	24, 225 19, 817	22, 861 20, 841	28, 136 25, 238	68, 271 65, 752	19, 338 18, 218	48, 933 47, 534	80, 519 77, 408	6, 584 6, 062	3, 3 2, 6
Annagers	554 1,694	1, 211 3, 197	600 1,420	925 1,973	851 1,668	342 778	509 890	1, 153 1, 958	205 317	2 5
Colored farm operators, total	24 20	47 27	26 24	52 43	82 75	23 20	59 55	127 119	4 2	
Owners	1 3	6 14	2	2 7	4 3	1 2	3	3 5	2 1 1	
MIDDLE ATLANTIC			-1	·	_					
White farm operators, total	45, 477 32, 293	75, 896	65, 897 55, 284	79, 465 61, 970 1, 766	182, 411 170, 640	55, 281 49, 342	127, 130 121, 298	191, 068 174, 871	16, 003 13, 744	10, 76
white farm operators, utai	1, 241 11, 943	46, 997 2, 626 26, 273	994 9,619	1,766 15,729	1, 365 10, 406	601 5,338	764 5,068	1,747 14,450	393 1,866	6, 93 5, 3, 3, 3,
Colored farm operators, total	216	358	236	254	498	166	832	564	58	
Owners	109	161 30	178	153 11	453	142 4 20	311 3 18	493 16 55	48 1 9	
CenantsEast North Central	99	167	51	90	38	20	10	28	,	-
White farm operators, total	131, 651	213, 058	149, 102	203, 601	483, 489	150, 044	333, 445 308, 717	455, 287 404, 845	89, 766 31, 041	20, 96 11, 20
White farm operators, total	69, 052 1, 909 60, 690	115,868 3,583 93,605	101,892 1,257 45,953	142,327 1,914 59,360	430, 470 1, 391 51, 628	121,753 652 27,639	739 23, 989	1, 604 48, 838	453 8, 272	8,81
Colored farm operators, total	544	994	482	768	1, 527	409	1, 118 1, 014	1, 905	187	
Owners	250 4	512 24	326 2	558	1,348	334	1, 014 4 100	1, 677 12 216	100	
renants	290	458	154	197	174	74	100	210	91	
WEST NORTH CENTRAL White farm operators, total	176, 018	236, 780	169, 270	199, 238	487, 843	166, 081 122, 319	321, 812 292, 231	899, 970 358, 008	87, 101 24, 955	21, 8 10, 5
White farm operators, total Owners	68, 140 1, 574 106, 304	113, 169 2, 502 121, 109	89, 104 939 79, 227	133,438 1,155 64,645	414, 550 947 72, 346	440 43,272	507 29, 074	926 41,036	357 11,789	10,6
Colored farm operators, total	1, 762	1, 352	1, 437	1, 163	8, 405 2, 960	977	2, 428 2, 199	3, 045 2, 770	354	8
Owners	601 8	687 27	805	858 16	8	761	2, 199 8 223	2,770 8 267	269 1 84	2
Tenants	1, 153	638	623	289	437	214	220	201	O**	
SOUTH ATLANTIC White farm operators, total	111, 440	146, 710	108, 775	119, 948	295, 881	89, 115	206, 766 193, 064	295, 168 270, 009	35, 347 24, 714	34, 8 12, 2
Owners	50,303 2,027	75, 102 2, 490	74, 156 1, 649 32, 970	119,943 87,317 1,597 31,029	266,989 1,495 27,397	73,925 783 14,407	712 12,990	1, 215 23, 944	9,953	21,8
TenantsColored farm operators, total	i	69, 118 102, 596	42, 902	56, 165	80, 485	28, 039	52, 446 87, 713	1	10, 169	21, 8
Owners	7,925	16,056 277	11,572 76	18, 707 160	51,600	13, 887 55	44	134	3, 525 27	1
Tenants	50,729	86, 263	31,254	87,298	28,786	14,097	14,689	31, 268	6,617	18,9
EAST SOUTH CENTRAL White farm operators, total	116,951	145, 291	99,866	105, 971	245, 813	81, 129	164, 684	246, 209	28,715	27,0 9,4
White farm operators, total Owners Managers	52, 758 599	76, 774 890	478	79,134 485	224, 496 483	69, 150 265	155, 346 218 9, 120	227, 237 401 18, 571	18, 452 172 10, 091	17,4
Colored farm operators, total	63, 594	67, 627 88, 894	30, 096 46, 586	26, 352 44, 598	20, 834 64, 304	11,714 26,295	88,009	60, 764	10, 207	16,1
Owners Managers	6, 432	8, 658 127	7,982	9,684 62	29, 591	8,393 20	21, 198	29, 755 61	2, 101	1,
Tenants	68, 162	80, 109	38, 572	34,852	34, 674	17,882	16, 792	80, 948	8,099	15,
WEST SOUTH CENTRAL White farm operators, total	146, 502	175,836	112,055	107, 417	218,602	80, 208	138, 394	184, 814	30,850	88, 11,
OwnersManagers	48, 141 1, 150	83, 398 1, 227	60, 433	73,323 592	184, 068 625	11 310	335	451	278	1
Tenants	97, 211	91, 211	50, 946	33, 502	33,909	11	1	į .		26, 12,
Colored farm operators, total	6, 124	11,579	7, 321	82,754 10,953 47	62, 396 29, 891 31	8,507	21,384	28, 414	2,551	1,
Managers Tenants	48,860	114		21,754		11,080				

TABLE 18.—FARM OPERATORS BY COLOR AND TENURE, BY YEARS

[Statistics for 1936 relate to April 1, and for 1920 to January 1. Corresponding data for all farm operators in Table 17. "White"

			en opposite om spr jage menga formen, og for han mangt millform	polarium je pjemennojek uma Velek met Pol	NUMBER I	REPORTING !	EARS ON F	AHM.		
•	ALL FARM O		***		,	Less tha	n 1 year		1 ***	***
DIVISION OR STATE, COLOR, AND TENURE			Tota	3.1		1930			1 ye	ear
	1939	1920	1930	1920	Total	3 months or less	4 to 11 months	1920	1930	1920
GEOGRAPHIC DIVISIONS-Contd.			***************************************							
Mountain		į,	-					:		ļ
White farm operators, total	230, 391	238, 682	218, 698	231, 889	28, 817	18, 471	10, 346	19, 383	22, 889	28, 25
Owners. Managers	169,354 3,502	198, 153 4, 089	159, 934 3, 229	193, 480 3, 760	10,754 888	5, 360 498	5, 394 390	11, 476 1, 078	11, 109 543	16, 62 76
l'ensuits	57, 535	36, 420	55, 444	34, 649	17, 175	12, 613	4, 562	6, 829	11, 237	10, 85
Colored farm operators, total	10,925	8, 44 7	8, 109	4, 880	529	828 82	201 121	128 47	484	40
) where Managers	9,544 88	4, 362 27	6, 777 85	3, 475 24	203 23	9	14	4	236 22	16
Cenanta	1,291	1,058	1, 247	831	303	237	66	77	226	236
PACIFIC	1							1	•	
White farm operators, total	254, 229 202, 546	225, 839 17×, 626	241, 935 192, 894	221, 083 175, 076	26, 251	10, 809 4, 647	15, 442 8, 343	31, 271 19, 612	22, 497	24, 466
Managera	7, 752	6, 867	7, 485	6,478	12, 990 1, 513	710	803	1, 719	13, 013 1, 155	15, 122 1, 086
Tenants	43,631	40, 946	41, 956	39, 529	11,748	5, 452	6, 296	9, 940	8, 329	8, 25
Colored farm operators, total	7,504 2,769	8, 325	6, 943	8,032	959	392 62	567	1, 210	1,019	1, 399
Managers	2,096	2, 118 166	2, 504 1, 985	2, 041 160	140 350	114	78 236	138	164 351	157 30
Tenants	2,639	6,041	2, 454	5, 831	469	216	253	1, 028	504	1, 20
NEW ENGLAND										
MAINE				1						
White farm operators, total	26, 989	48, 214	36, 730	47, 417	1,808	405	1, 403	2, 485	1, 976	2, 603
Managers	36, 732 503	45, 424 786	34, 595 461	44,771 747	1, 389 75	330 20	1, 059 55	1, 967 137	1, 537 76	2, 137 98
Temants	1,754	2, 004	1, 674	1,899	344	55	289	361	363	368
Colored farm operators, total	17	13	17	18	2	1	1	1 _		
Managers	16	13	16	13	1		. 1	1 -		
Tepants	1 -		1		1	1				
NEW HAMPSHIRE			1				l			
White farm operators, total	14, 898 13, 749	20,500 18,592	18, 977	19, 977	740	140	600	1, 298	777	1, 250
Managers	355	545	12, 890 332	18, 187 514	562 39	107 6	455 33	994	613 41	940 69
l'enants	794	1, 372	755	1, 276	139	27	112	236	123	241
Colored farm operators, total	8	14	8	18	2		2	1	1	. 3
Managers		1 .	6	11				1	1	1
Cenante	2	1	2	1	2		2			î
VERMONT			1				1			
White farm operators, tetal	24, 876 21, 992	29, 047 25, 100	23, 969 21, 181	28, 505 24, 695	2,083 1,299	549	1, 534	2, 860	1,743	2,348
Managers Fenants	470	565 3, 382	450	531	104	285 32	1, 014 72	2, 011 131	1, 257 71	1, 581 82
	,		2, 338	3, 279	680	232	448	718	415	685
Colored farm operators, total	17	28 21	22 17	97 21	2		2	4	1	2
Managers	1 4	3	1	2				3 1	1	1
	31	* [4	4	2		2			1
MASSACHUSETTS White farm operators, total	25, 534	81 888						İ		
Dwaers	23, 138	21, 880 27, 980	24, 030 21, 783	31, 116 27, 394	972 790	253 170	719 550	1,912	1, 319	1, 932
Managers	957 1,439	1, 620 2, 280	1, 360	1, 548 2, 174	720 93	i 35 l	58	1,436 192	1, 034 87	1, 410 183 339
Colored farm operators, total				1	159	48	111	284	108	339
)wners	64	121 107	62 59	117	2 2		2	7	7	. 8
Managers Penants	1 3	7	1 2	7			2	1 _	6	8
RHODE ISLAND		. 1	1	7				2	1	
White farm operators, total	3,811	4, 063					İ			
)woors	2,799	8, 231	8, 110 2, 621	3, 950 3, 146	107	34 23	73 48	163	150	242
Managera.	98 414	204 628	91 298	197 607	71 7 29	3	4	92 14	99 12	129 30 88
Colored farm operators, total.	11	90	11		29	8	21	57	39	88
)where	9	14	9	20 14						. 1
d anagers	1	1 5	1	1 5						i
CONNECTICUT	-	-	*	e i						
White farm operators, total	17, 158	22, 586	16, 366	ا ـــ ام			1	1		
)wnets Aanagers	15, 558	19, 615	14,836	21,970 19,136	713 519	223 150	490 869	1, 478	850	1,506 1,064
anate	538 1,062	1,064 1,901	504 1,026	1, 011 1, 823	58	23	35	1, 105 129	649 57	126
Colored farm operators, total	87	76			136	50	86	242	144	316
wners fanagers	28	51 6 18	35 27 2 6	74 51	2 1	1	1	7 3	4 3	4 2
				6						

ON FARM, BY DIVISIONS AND STATES: 1930 AND 1920-Continued

includes Mexicans and Hindus. "Colored" includes Negroes, Indians, Chinese, Japanese, and all other nonwhite races].

			NUMBER REI	ORTING YES	ARS ON FARM	t-continued				
	2101	77/A4 M2	£ + = 0 .			10 years a	and over		NUMBER REPORTING ON FA	YEARS
DIVISION OR STATE, COLOR, AND TENURE	2 to 4	years	5 to 9	years		1930				
-	1930	1920	1930	1920	Total	10 to 14 years	15 years and over	1920	1930	1920
GEOGRAPHIC DIVISIONS-Contd.										
Mountain										
White farm operators, total	37, 861	65, 233	33, 565	56, 776	85, 466	35, 348	60, 118	62, 244	11,793	6, 77
wners	22,854 697	52, 849 1, 038	25, 366 547	52, 484 512	89, 851 545	32, 114 258	57,737 287	60, 043 364	9,420 282	4, 67 32
.	14,310	11, 346	7, 652	3, 780	5, 070	2, 976	2, 094	1,837	2, 091	1, 77
Colored farm operators, total	1,044 698	987 658	1, 325 1, 095	892 767	4,727 4,545	1, 387 1, 295	3,340 3,250	1,917 1,839	2, 814 2, 767	1, 11
anagersenants.	25 321	10	7	3	8	5	3	1	3	88
Pacific	821	319	223	122	174	87	87	77	44	2:
White farm operators, total	40,027	48, 596	48, 533	47, 855	104, 627	40,960	63, 667	68, 895	12, 294	4 7
wners fanagers	28, 552	34, 557	40, 365	41,028	97, 974	37, 226	60,748	64, 757	9,952	4, 78 2, 98
enants	1,688 9,787	1, 675 12, 364	1, 340 6, 828	1, 142 5, 685	1, 389 5, 264	683 3, 051	706 2, 213	856 3, 282	667 1,675	38 1, 41
Colored farm operators, total	1,609	2,758	1, 221	1,410	2, 135	844	1, 291	1, 262	561	20
WNers	292 572	367 36	387 373	485 37	1, 521 339	461 219	1,060 120	894 13	265 111	7
enants	745	2, 355	461	888	275	164	111	355	185	21
NEW ENGLAND										
MAINE			1				-			
White farm operators, total	4,044	6,786	6, 280	7, 937	22, 622	5, 706	16,916	27,626	2, 259	78
wners	3, 571 94	6, 047 224	5, 928 94	7, 471 123	22, 170 122	5, 501 54	16,669 68	27, 149 165	2, 137 42	65 3
enants	379	515	258	348	330	151	179	312	80	10
Colored farm operators, totalwners	1	3	2 2	1	12 12	4	B 8	8 8		
anagersenants										********
NEW HAMPSHIRE		~~~~~						*******		
White farm operators, total			0.101		0.047	0.004	5, 913	10, 815	921	88
wners	1,619 1,397	3, 055 2, 568	2, 594 2, 373	8, 559 3, 222	8,947 7,945	2, 334 2, 195	5, 750	10, 463	859	40
mants	60 162	142 345	77 144	102 235	115 187	52 87	63 100	133 219	23 39	3 1
Colored farm operators, total	2	2		1	8	1	2	6		
anagers	2	2		i	3	1	2	*5		
anants								************		
VERMONT	1			i						
White farm operators, total wners	3,074	5, 261	4, 527	5, 854	12, 542	4, 042 2, 808	8,500	12, 682 12, 147	907 811	54 40
fanagersenants	2,457 108	4, 200 141	4, 068 80	4,756 84	12, 100 87	46	8, 292 41	93	20	. 3
	509	920	379	514	355	188	167	442	67	10
Colored farm operators, totalwners	2 2	5 3	8	10 9	14 11	5 4	9 7	6 5		
anagersenants					1 2	1	1	1		
MASSACHUSETTS		2		1	- 1	•	1	,		
White farm operators, total	0.040	5, 020	5, 215	6, 228	13, 676	3, 920	9,756	16, 024	1, 504	76
wnersanagers	2,848 2,357 176	3, 969	4,720	5, 454	12, 952 335	3,641	9, 311 217	15, 125 435	1, 255 70	58 7
enants	176 315	378 673	196 299	360 414	335 389	118 161	228	464	79	10
Colored farm operators, total	11	18 :	12	24 1	30	7	23	. 60	2	
wners	10	11 3	12	22	29 1	7	22	58 1	. 1	
enants	1	4						1	1	
RHODE ISLAND										
White farm operators, total	376	634	705	754 586	1,772 1,616	* 494 429	1,278 1,187	2, 157 1, 940	201 178	11 8
anagersenants	255 12	399 52	580 23	43]	37	13	24 67	58 159	7	2
Colored farm operators, total	109	183	102	125	119	52			10	•
wners	3 2	6 3	1 1	3 1	7 8	1	6	10 10		
anagers enants				2	. ī	1				
CONNECTIOUT	1	3		4						
White farm operators, total	1,851	8, 469	8, 540	4, 304	9, 412 8, 969	2, 842 2, 644	6, 570 6, 325	11, 215 10, 584	792 722	61 47
wners	1, 527 104	2, 634 274	3, 172 130	3, 749 213	155	59	96	269 362	34 36	1
enants	220	561	238	342	288	139				'
Colored farm operators, total	5 3	13 5	8	13 9	16 14	5 4	11 10	37 32	2 1	
	X 1	D S		4	1	1 1	î	1	1	ì .

TABLE 18.—FARM OPERATORS BY COLOR AND TENURE, BY YEARS

[Statistics for 1980 relate to April 1, and for 1920 to January 1. Corresponding data for all farm operators in Table 17. "White"

					NUMBER I	REPORTING 1	EARS ON F	ARM		
	ALI. VARM O (NUM)					Less tha	n 1 year		•	
MVISION OR STATE, COLOR, AND TENURE			Tet	al		1930			1 ye	ar.
	1930	1920	1930	1920	Total	3 months or less	4 to 11 months	1920	1930	1920
MIDDLE ATLANTIC	Annual residence of the state o									-
new york								1		
White farm operators, total	159, 346 135, 646	192,645 151,288	151, 672 128, 997	187, 937 148, 309	10, 819 6, 034	5, 246 2, 465	5, 573 3, 569	14, 275 8, 374	10, 467 6, 543	16, 8,
Managers Fenants	2,644 21,056	4, 251 37, 006	2, 445 20, 230	4, 112 35, 516	472 4, 313	247 2, 534	225 1,779	723 5, 178	398 3, 526	7,
Colored farm operators, total	460	650	428	499	25	10	15	80	25	-,
where	395 8 87	429 25 96	366 7 55	385 24 90	16 1 8	6	10 1 4	17 3 10	18 1	
new jersey	91	100	50	9 0		*	7	10	6	
White farm opearters, total	24. 994	29, 167	28,791	28, 418	1, 464	767	697	1, 931	1, 679	2,
)wners	20, 531 644	21,604 967	19, 525 597	21, 124 917	819 76	337 39	482 37	1, 138 145	1, 047 88	ĩ,
Tenants	3, 819	6, 596	3, 669	6, 377	569	391	178	648	544	. 1,
Colored farm operators, total) where danagers	384 240	535 285 20	232 15	517 279 20	30 9	20 4 1	10 δ	81 14 2	48 12	
enants.	15 129	230	123	218	20	15	Б	15	26	
PENNSYLVANIA	700 000	001 P00	101.000	100 400	10.040		4 100	10.000		
White farm operators, total	172, 656 142, 050	201, 799 153, 237 4, 445	164, 930 135, 961	196, 462 149, 766	10, 949 5, 454	6, 787 2, 742 342	4, 162 2, 712 198	13, 206 6, 746 708	11, 230 6, 369 449	17, 8,
enants.	2, 728 27, 278	44, 117	2, 581 26, 388	4, 211 42, 485	540 4, 955	3, 703	1, 252	5, 752	4, 412	7,
Colored farm operators, total	963 233	451 261	351 222	443 258	39 10	24 5	15 5	48 10	37 15	
Aanagera Cenants	14 116	45 145	14 115	43 142	3 26	2 17	1 9	14 24	3 19	
EAST NORTH CENTRAL		ì								
OHIO	218, 059	255, 079	208, 816	249, 562	19, 568	13, 728	5, 835	17, 024	10 000	07 (
White farm operators, total	159, 066 1, 831	176, 933 3, 029	151, 763 1, 734	174, 081 2, 847	8, 856 406	8, 823 236	3, 033 170	8, 542 546	16, 986 7, 360 301	27, 1 12, 3
Managers Cenants	57, 162	75, 117	55, 319	72, 634	12, 301	9, 669	2, 632	. 7,936	9, 325	14,
Colored farm operators, total	1, 237 783	1, 616 1, 053	1, 200 762	1, 591 1, 041	173 49	117 32	56 17	99 43	118 32	:
danagers Fenants	12 442	36 527	12 426	35 515	118	83	4 35	5 51	2 84	1
INDIANA							1		-	
White farm operators, total	181, 085 125, 234	204, 554 136, 904	178, 310 119, 372	200, 221 134, 514	18, 960 5, 879	13, 356 3, 380	5, 804 2, 499	14, 897 6, 452	15, 287 5, 969	24, 1 10,
Managers	1, 476 54, 385	2, 315 65, 335	1, 407 52, 531	2, 160 63, 547	390 12, 691	261 9,715	2, 976	7, 488 7, 457	9, 055	13,
Colored farm operators, total	475 283	572 306	463 274	568 303	60 13	48 8	17 5	83 13	58 15	
Wanagers	190	14 252	187	13 247	47	35	12	1 19	43	
ILLINOIS						"				
White farm operators, total	213, 603 119, 432	236, 288 132, 040	205, 126 113, 761	282, 023 180, 059	21, 305 4, 394	16, 371 2, 804	4, 934 1, 590	15, 378	18, 094 4, 536	26, 1
Managers	2, 117 92, 054	3, 402 100, 846	2,000 89,365	3, 186 98, 778	551 16, 360	398 13, 169	153 3, 191	4, 875 756 9, 742	365 13, 193	7, 9 17, 8
Colored farm operators, total	894	993	856	888	101	78	25	32	129	
) whers	460 6 428	534 9 350	440	529 9	15 5	11 2	3 -	16	20	
enants	428	anu	410	845	81	63	18	16	109	
White farm operators, total	168, 811	198, 714	161,742	192, 518	12,875	6, 996	5, 879	13, 563	11, 420	17, 8
Arranda Arranda Arranda Arranda Arranda Arranda Arranda Arranda Arranda Arranda Arranda Arranda Arranda Arranda Arranda Arranda Arranda Arranda Arranda Arranda Arranda Arranda Arranda Arranda Arranda Arranda Arranda Arranda Arranda Arranda Arranda Arranda Arranda Arranda Arranda Arranda Arranda Arranda Arranda Arranda Arranda Arranda Arranda Arranda Arranda Arranda Arranda Arranda Arranda Arranda Arranda Arranda Arranda Arranda Arranda Arranda Arranda Arranda Arranda Arranda Arranda Arranda Arranda Arranda Arranda Arranda Arranda Arranda Arranda Arranda Arranda Arranda Arranda Arranda Arranda Arranda Arranda Arranda Arranda Arranda Arranda Arranda Arranda Arranda Arranda Arranda Arranda Arranda Arranda Arranda Arranda Arranda Arranda Arranda Arranda Arranda Arranda Arranda Arranda Arranda Arranda Arranda Arranda Arranda Arranda Arranda Arranda Arranda Arranda Arranda Arranda Arranda Arranda Arranda Arranda Arranda Arranda Arranda Arranda Arranda Arranda Arranda Arranda Arranda Arranda Arranda Arranda Arranda Arranda Arranda Arranda Arranda Arranda Arranda Arranda Arranda Arranda Arranda Arranda Arranda Arranda Arranda Arranda Arranda Arranda Arranda Arranda Arranda Arranda Arranda Arranda Arranda Arranda Arranda Arranda Arranda Arranda Arranda Arranda Arranda Arranda Arranda Arranda Arranda Arranda Arranda Arranda Arranda Arranda Arranda Arranda Arranda Arranda Arranda Arranda Arranda Arranda Arranda Arranda Arranda Arranda Arranda Arranda Arranda Arranda Arranda Arranda Arranda Arranda Arranda Arranda Arranda Arranda Arranda Arranda Arranda Arranda Arranda Arranda Arranda Arranda Arranda Arranda Arranda Arranda Arranda Arranda Arranda Arranda Arranda Arranda Arranda Arranda Arranda Arranda Arranda Arranda Arranda Arranda Arranda Arranda Arranda Arranda Arranda Arranda Arranda Arranda Arranda Arranda Arranda Arranda Arranda Arranda Arranda Arranda Arranda Arranda Arranda Arranda Arranda Arranda Arranda Arranda Arranda Arranda Arranda Arranda Arranda Arranda Arranda Arranda Arranda Arranda Arranda Arranda Arrand	141, 197 1, 525 26, 099	158, 843 2, 310 34, 561	185, 062 1, 449 25, 231	156, 927 2, 186 33, 405	6, 422 365	2, 937 182	3, 485 183	8, 189 495	6, 566 222	10, (
Colored farm operators, tetal	561	788	585	705	6, 088 63	3,877	2, 211	4, 879	4, 632	7,8
Whors	450	. 9	424	549 8	35 2	37 18 1	26 17 1	37 14 1	58 29 1	
ensais	106	161	106	148	26	18	8	22	28	
WISCONSIN White farm operators, tetal	181. 451	188. 632	174, 259	184, 982	12, 756	6, 290	B 400	10 500	11 805	
Owners.	146, 717 1, 656	158, 982	140, 647 1, 562	156, 823 2, 248	5, 393 430	6, 290 2, 073 215	8, 466 3, 320 215	16, 566 11, 282 631	11,765 5,816 302	14, 6 9, 5
enants.	33, 078	2, 424 27, 226	32, 050	25, 911	6, 933	4, 002	2, 931	4, 653	5, 647	4,8
Colored farm operators, total	316 270	663 628	202 246	646 611	14 3	10	4 3	22 19	19 11	
lanagers	43	32	43	3 32	<u>-</u>	10		3	1 7	

ON FARM, BY DIVISIONS AND STATES: 1930 AND 1920-Continued

includes Mexicans and Hindus. "Colored" includes Negroes, Indians, Chinese, Japanese, and all other nonwhite races.]

		····	NUMBER REI	PORTING YEA	RS ON FARM	r-continued				
DIVISION OR STATE, COLOR, AND TENURE	2 to 4	years	5 to 9	VAGES		10 years	and over		NUMBEI REPORTING ON F.	2 YEARS
PHISON ON STATE, COLOR, AND TENGE				ycars		1930				
	1930	1920	1930	1920	Total	10 to 14 years	15 years and over	1920	1930	1920
MIDDLE ATLANTIC										**************************************
NEW YORK				1						
White farm operators, total	19, 474 14, 370	33, 795 21, 919	28, 478 24, 441	36, 548 29, 384	82, 434 77, 609	24, 658	57, 776	86, 558	7, 874	4, 708
Managers Tenants	524 4, 580	1, 144 10, 732	429 3,608	771 6, 393	622 4, 203	22, 314 279 2, 065	55, 295 343 2, 138	79, 745 832 5, 976	6, 649 199	4,708 2,979 239
Colored farm operators, total	57	77	75	82	246	58	188	263	826 32	1, 490 51
WanagersTenants.	33 2 22	50	64	53 5	235	53 1	182	245	29 1	44
NEW JERSEY	22	22	10	24	9	4	5	11	$\tilde{2}$	â
White form operators total	8, 608	5, 505	5, 378	5 004	11 000					
Owners	2, 614 117	3, 191 262	4, 448 126	5, 964 4, 483 196	11, 667 10, 599	3, 868 3, 348	7, 799 7, 251 110	12, 297 10, 914	1, 908 1, 006	749 480
	877	2, 052	801	1, 285	190 878	80 440	110 438	168 1, 215	47 150	50 219
Colored farm operators, total	90 45	151 53	79 57	113 62	128 109	58 46	70 63	144	14	18
Managers Tenants	43	6 92	3 19	5	4 15	3	1 6	116 2 26	8	6
PENNSYLVANIA		İ			-0		"	20	6	12
White farm operators, total	22, 395 15, 309	36, 596 21, 887	82, 046 26, 397	36, 953 28, 103	88, 310	26, 755	61, 555	92, 218	7, 126	5, 337
Managers Tenants	600 6,486	1, 220 13, 489	439 5, 210	8, 051	82, 432 553 5, 325	23, 680 242	58,752 311	84, 212 747	6,089	3, 471 234
Colored farm operators, total	69	130	82	59	194	2, 833 50	2, 492	7, 259	890	1, 632
Owners	31 4	58 19	57 3	38	109	43	66	157 132 7	12 11	8 3 2
Tenants	34	53	22	20	14	7	7	18	····i	3
EAST NORTH CENTRAL OHIO							l			
White farm operators, total	29, 904 16, 703	50, 959	35, 204	46, 410	107, 159	38, 372	73, 787	107, 649	9, 243	5, 517
ManagersTenants	385 12, 816	26, 532 846 23, 581	25, 057 275	81, 654 449	95, 787 367	27, 352 169	68, 435 198	94, 988 424	7, 303 97	2, 852 182
Colored farm operators, total	207	362	9,872	14, 307 250	11, 005 528	5,851	5, 1.54	12, 237	1, 848	2, 483
Owners	92	170 15	127	174	462	150 124	376 338	858 579	37 21	25 12
Penants	114	177	48	70	62	25	37	76	16	1 12
INDIANA White farm operators, total	26, 051	40, 779	007 00	BE 007						
White farm operators, total Owners Managers	13, 490	19, 994	26, 788 17, 851 210	35, 667 23, 288 290	86, 224 76, 183	25, 707 20, 504	60, 517 55, 679	85, 184 74, 678	7, 785 5, 862	4, 353 2, 390
renants	12, 234	20, 123	8, 727	12, 089	9, 824	5,094	4,730	10, 208	1, 854	155 1,788
Colored farm operators, total	75 28	131 38	64 41	90 52	206 177	50 37	158 140	232	12	9
Managers	1 46	90	23	4 34	28	13	1 15	179 3 50	9	3 1
ILLINOIS						- 1	~	~	١	Б
White farm operators, total	88, 070 11, 073	47, 984 16, 939	33, 939 16, 313	45, 780 22, 814	98, 718 77, 445	30,713	68,005	96, 729	8, 477	4, 265
Managers	508 21, 489	898 30, 147	295 17, 331	416 22, 550	281 20, 992	19, 526 122 11, 065	57, 919 159 9, 927	77, 460 307 18, 962	5, 671 117 2, 689	1, 981 216 2, 068
Colored farm operators, total	144	206	132	161	350	97	253	378	38	2,008
Owners	51	88	61	83	293	69	224	313	20	5
Penants MICHIGAN	92	117	71	75	57	28	29	62	18	ð
	21, 620	36, 987	26, 396	38, 429	89, 481	26, 285	63, 146	85, 707	7, 069	3, 196
White farm operators, total	15, 231 366	25, 404 625	22, 102 238	32, 296 376	84, 741 258	23, 851 125	60, 890 133	80, 979 283	6, 135	1, 916 124
- onenta-	6, 023	10, 958	4,056	5, 757	4, 432	2, 309	2, 123	4, 445	858	1, 156
Colored farm operators, total	95 65	146 85	65 58	125 110	254 237	66 61	188 176	845 821	28 26	28 14
Managers Penants	29	57 -	7	15	16	Б	11	2 _		1 13
WISCONSIN				į						
White farm operators, total	21, 006 12, 555	38, 347 26, 999	26,775 20,569 239	37, 315 82, 275	101, 957 96, 314	88, 967 30, 520	67, 990 65, 794	80, 088 76, 740	7, 192 6, 070	3,650 2,159
Anagersenants	323 8, 128	552 8,796	239 5, 967	383 4, 657	268 5, 375	127 8, 320	141 2,055	342 2,986	94 1, 028	176 1, 315
Colored farm operators, total	23 14	149	45 89	149	191	46	145	292	24	17
		131		139	179	43	136	285	24	

Table 18.—FARM OPERATORS BY COLOR AND TENURE, BY YEARS

[Statistics for 1830 relate to April 1, and for 1920 to January 1. Corresponding data for all farm operators in Table 17. "White"

1		Service Control			NUMBER R	eporting Y	EARS ON FA	RM		
	ali, farm ci (numb		nde elle e kant de didente de treme elle elle elle elle elle elle elle			Less tha	n 1 year			
DIVISION OR STATE, COLOR, AND TENURE		and the second second	Tota	ąI	VALUE	1930			1 ye	ar
	1536	1920	1930	1920	Total	3 months or less	4 to 11 months	1920	1930	1920
WEST NORTH CENTRAL		- 100 may 1, 170		,,,,,,,,,,,,,,,,,,,,,,,,,,,,,,,,,,,,,,,						
MINNESOTA				}				.		
White farm operators, total	185,010	178, 271	178, 130	174, 805	16,031	8, 474	7, 557	15, 168	15, 244	16, 8
)wners 4 anssers	126, 370 1, 947	132, 567 I 1, 595	121, 272 989	130,659 1,498	4, 616 294	1, 964 154	2,652 140	7, 784 379	5,095 172	8,0
Corants	57, 593	44, 100	55, 869	42,648	11, 121	6, 356	4, 765	7,005	9, 977	8, 5:
Colored farm operators, total	245	207	235	205	17	7 3	10	10	16	
)wners Aanagers	200	177	192	176	В		5	4	7	
enants	45	29	43	29	9	4	5	6	9	
AWOI	1		ĺ					1	İ	
White farm operators, total	214, 774	213, 330	207, 720	208, 977	25, 605	23, 211	2, 394	16, 395	20, 180	28, 6
)wners Agnagers	111, 231 1, 960	121, 814 2, 486	106, 912 1, 895	119,897 2,300	4, 536 711	3, 778 589	758 122	4, 687 670	4, 389 363	8, 50
County.	101, 563	89, 030	98, 913	86, 780	20, 358	18, 844	1,514	11,038	15, 378	19, 4
Colored farm operators, total	154	109	148	104	20	14 2	6	7 4	10	
Owners	102	74	97	71	6				3	
Cenants	52	34	51	32	14	12	2	3	. 7	
MISSOURI	1									
White farm operators, total	250, 079	260, 178	242, 425	254, 819	37, 751	26, 970	10, 781	25, 055	24, 115	35, 8
)waers Aanagera	164, 148 1, 526	183, 386 2, 199	158, 355 1, 452	180, 719 2, 093	9, 543 455	5, 432 200	4, 111 189	12, 459 594	8, 749 253	16, 8
Penants	84, 405	74, 593	82, 618	72, 007	27, 753	21, 272	6, 481	12,002	15, 113	18, 48
Colored farm operators, total	5, 861 1, 170	8,826	5, 781	2, 730	2, 307	2, 110	197	126	963	4
Managera	20	1,644 48	1, 126 20	1, 596 42	49	38 3	11 3	43 9	53	9
Cenants	4,671	1, 134	4, 635	1,092	2, 252	2,069	183	74	910	36
NORTH DAKOTA					1			}		
White farm operators, total	77, 174	77, 147	73, 983	75, 636	6, 325	2, 383	3, 942	6, 860	7, 294	7, 2
M athacers	49, 481 470	56, 448 853	47, 387 447	55, 690 781	1,781 121	67 4 63	1, 107 58	2, 383 295	2, 429 77	3, 0
Penants	27, 223	19, 846	26, 149	19, 165	4, 423	1,646	2,777	4, 182	4,788	4, 0
Colored farm operators, total	801 624	548 469	750 581	476 412	50 22	11	39	24	52	
Managera		2 .	**********	2		4	18	13	24	. :
Cenants	177	72	169	62	28	7	21	11	28	
SOUTH DAKOTA							1	i		
White farm operators, total	80, 417	78,025	77, 504	71, 496	8, 967	6, 477	2,490	7, 599	B, 160	10, 11
Managera.	43, 323 447	46, 350 771	41, 597 423	45, 564 708	1,783 158	1, 153 111	630	2, 596 288	1,932 66	3, 9- 1
Cenants.	36, 647	25, 904	35, 484	25, 159	7, 026	5, 213	1,813	4, 715	6, 162	6, 0
Celored farm operators, total	2,740 2,286	1,612 1,465	2, 564 2, 126	1, 502 1, 376	175	80	95	30	226	
Managers	7	10	7	10	103	45	58 1	22 1	145	
ienanis	447	137	421	116	71	35	36	7	.81	
NEBRASKA										
White farm operators, total	129, 188	124, 083	194, 470	191, 618	14, 273	12, 827	1, 446	8, 869	11, 867	18, 4
Owners	67, 269 1, 020	69,418 1,311	64, 408 963	68, 366 1, 209	2,746 352	2, 288 268	458 84	2, 864 381	2, 801 137	6,0
Penants	60, 899	53, 304	59, 099	52, 043	11, 175	10, 271	904	5, 624	8, 929	12, 1
Colored farm operators, total	270 149	384 254	263	374	88	33	5	8	44	
Aansgers		4 1	145	247 4	12	9	3	2	18	
Penants	121	126	118	123	26	24	2	ā	26	
KANSAS			1							
White farm operators, total	165,006 94,155	164,048	160, 815	160, 885	20, 125	13, 573	6, 552	15, 511	15, 529	19, 5
Managera	943	96, 297 1, 477	91, 791 907	94, 868 1, 361	4, 394 295	2, 640 185	1,754 110	5, 153 431	4, 434 162	8,7
Parants	69, 908	66, 274	68, 317	64, 656	15, 436	10, 748	4, 688	9, 927	10, 983	12, 5
Colored farm operators, total	1,026	1, 238 783	1,012	1, 215 778	195 24	94	31	88	108	i
Variagera.				2 6 75	24 1	12	12	26	29	

ON FARM, BY DIVISIONS AND STATES: 1930 AND 1920-Continued

includes Mexicans and Hindus. "Colored" includes Nagroes, Indians, Chinese, Japanese, and all other nonwhite races]

ļ.		4	UMBER REPO	DETING YEA	RS ON FARM	-continued				
	O to 4 -		5 to 9 y	PAGES		10 years a	nd over		NUMBER REPORTING ON FA	YEARS
DIVISION OR STATE, COLOR, AND TENURE	2 to 4 :	/ears	01005	Cars		1930				
	1930	1920	1930	1920	Total	10 to 14 years	15 years and over	1920	1930	1920
WEST NORTH CENTRAL MINNESOTA					ļ					
White farm operators, total	26, 026	37,008	28, 445	36, 362	92, 384	30, 802	61, 582	69, 438	6, 880	3, 46
wners	11, 474 193	21, 198 398	17,349 161	28, 534 242	82, 738 169	24, 794 82	57, 944 87	65, 119 195	5, 098 58	1, 90 9
enants	14, 359	15, 412	10, 935	7, 586	9, 477	5, 926	3, 551	4, 124	1, 724	1, 46
Colored farm operators, total	24 15	46 38	88 30	68 64	140 132	44 40	96 92	62 57	10	
fanagara										
enants	9	8	8	4	5	4	4	5	2	
AWOI		ł		1						
White farm operators, total	36, 472 10, 621	48, 786 19, 165	33, 488 13, 860	41,898 24,642	92, 075 73, 506	32, 770 21, 424	59, 30 5 52, 082	73, 224 62, 841	7, 054 4, 319	4, 35 1, 91
fanagers	382 25, 469	562 29, 059	220 19, 358	240 17, 016	219 18, 350	91 11, 255	128 7, 095	176 10, 207	85 2, 650	2, 28
Colored farm operators, total	24	27	27	20	67	22	45	42		-,
lunars	10	12	18	10	60	19	41	39	5	
fanagersenants	14	1 14	9	10	7	3	4	3	1	*******
MISSOURI		-			1					
White farm operators, total	38, 351	50, 826	34, 613	42, 396	107, 595	83, 710	73, 885	100,705	7, 854	5, 88
https://www.	19, 054 358	27, 739 574	23, 312	31, 247 260	97, 697 199	28, 174 100	69, 523 99	92, 375 214	5, 793 74	2,66 10
Anagers	18, 939	22, 513	11, 114	10,889	9, 699	5, 436	4, 263	8, 116	1, 787	2, 58
Colored farm operators, total	1,022	594	553	402	936 743	248 149	688 594	1, 149 995	80 44	4
Owners	135 5	219 15	146	247 9	6	1	5	4		
enants	882	360	404	146	187	98	89	150	36	4
NORTH DAKOTA		į						. 1		
White farm operators, total	12, 298 5, 423	16, 295 9, 679	11,600 6,030	18, 845 10, 235	36, 486 31, 724	10, 361 7, 682	26, 105 24, 042	31, 908 30, 367	2, 094	1, 61 78
danagers enants	124 6, 751	181 6, 435	55 5, 515	76 3, 034	70 4, 672	29 2, 650	2, 022	80 1,461	23 1, 074	68 68
Colored farm operators, total		71	117	102	401	114	287	251	51	e
Olored tarm operators, weather	80	48	93	94	362	91	271	241	43	ā
l'anants	50	1 22	24	8	39	23	16	10	8	1
SOUTH DAKOTA .		1								
White farm operators, total	14,049	17, 050	12,776	13, 320	83, 552	12, 596	20, 956	23, 346	2, 913	1, 59
Owners	4, 539 93	8,390 145	5, 834 52	9, 286 62	27, 509 54	8, 773 29	15, 736 25	21, 343 54	1, 726 24	78 t
Cenants	9, 417	8, 515	6, 890	3, 972	5, 989	3, 794	2, 195	1, 949	1, 163	74
Colored farm operators, total	364 271	237 194	488 406	245 224	1, 311 1, 211	396 354	915 857	913 886	176 150	17
Owners	1	4	4	.2] 1	1		3	26	
Penants	92	39	78	19	99	41	26	£*		1
NEBRASKA				_1						
White farm operators, total	22, 607 7, 057	80, 142 12, 202	21, 405 9, 045	22, 450 12, 438	54, 318 42, 759 114	21, 614 14, 503	32,704 28,256	41, 672 34, 837	4,718 2,861	2, 41 1, 0
Managers Cenants	232 15, 318	292 17, 648	128 12, 232	136 9, 876	114 11,445	52 7, 059	4, 386	84 6, 751	57 1,800	1(1, 26
Colored farm operators, total	45	98	42	72	94	88	56	145	7	
Owners	27	44	19	£8	69	24	45	139	4	
Managers Fenants	18	52 52	23	19	25	14	11	6	3	
KANSAS							1		1	[
White farm operators, total	26, 215	36, 673	26, 993	29, 467	71, 458	24, 178	47, 275	59, 677	4, 691	8, 1
Owners	9, 972 192	14, 796 350	13, 674 136	17, 056 139	58, 617 122	16, 969 57	41,648	51, 126 123	3,064	1,4
renants	16, 051	21, 527	13, 183	12, 272	12, 714	7, 152	5, 562	8, 428	1, 591.	1,6
Colored farm operators, total	153	279	172	254	456 383	115 84	341 299	483 413	24 15	
Owners	63 2	132	93 2 77	166 5	383	11 84	. 1	1	1 1 8	

TABLE 18.-FARM OPERATORS BY COLOR AND TENURE, BY YEARS

[Statistics for 1999 relate to April 1, and for 1920 to January 1. Corresponding data for all farm operators in Table 17. "White"

		200	and the specific processing and the specific specific specific specific specific specific specific specific specific specific specific specific specific specific specific specific specific specific specific specific specific specific specific specific specific specific specific specific specific specific specific specific specific specific specific specific specific specific specific specific specific specific specific specific specific specific specific specific specific specific specific specific specific specific specific specific specific specific specific specific specific specific specific specific specific specific specific specific specific specific specific specific specific specific specific specific specific specific specific specific specific specific specific specific specific specific specific specific specific specific specific specific specific specific specific specific specific specific specific specific specific specific specific specific specific specific specific specific specific specific specific specific specific specific specific specific specific specific specific specific specific specific specific specific specific specific specific specific specific specific specific specific specific specific specific specific specific specific specific specific specific specific specific specific specific specific specific specific specific specific specific specific specific specific specific specific specific specific specific specific specific specific specific specific specific specific specific specific specific specific specific specific specific specific specific specific specific specific specific specific specific specific specific specific specific specific specific specific specific specific specific specific specific specific specific specific specific specific specific specific specific specific specific specific specific specific specific specific specific specific specific specific specific specific specific specific specific specific specific specific specific specific specific spe		NUMBER RE	PORTING YE	ARS ON FA	им		
·	ALL FARM O (NUMB)			,		Less tha	n 1 year		•	
DIVISION OR STATE, COLOR, AND TENURE			Tot	ä1		1930			1 y	ear
	1990	1929	1930	1920	Total	3 months or less	4 to 11 months	1920	1930	1920
SOUTH ATLANTIC DELAWARE	John Marie Daving State Special Constraints						The second second second second second second second second second second second second second second second second second second second second second second second second second second second second second second second second second second second second second second second second second second second second second second second second second second second second second second second second second second second second second second second second second second second second second second second second second second second second second second second second second second second second second second second second second second second second second second second second second second second second second second second second second second second second second second second second second second second second second second second second second second second second second second second second second second second second second second second second second second second second second second second second second second second second second second second second second second second second second second second second second second second second second second second second second second second second second second second second second second second second second second second second second second second second second second second second second second second second second second second second second second second second second second second second second second second second second second second second second second second second second second second second second second second second second second second second second second second second second second second second second second second second second second second second second second second second second second second second second second second second second second second second second second second second second second second second second second second second second second second second second second second second second second second second second second second secon			
White farm operators, total Owners Managers Tenants	8, 900 5, 887 146 2, 867	9, 208 5, 655 131 3, 482	8, 487 5, 540 143 2, 754	8, 971 5, 537 125 3, 309	863 256 44 563	627 148 37 442	236 108 7 121	880 294 22 564	763 297 16 450	1, 12: 42: 2: 66:
Colored farm operators, total Owners Managers Tenants	807 373 19 415	872 355 13 504	777 358 17 402	837 340 12 479	98 7 6 85	69 5 4 60	29 2 2 25	97 12 2 83	91 15 4 72	113 21 4 88
MARYLAND White farm operators, total Owners	87, 986 27, 882 819	41, 699 29, 256 1, 111	36, 205 26, 545 783	40, 712 28, 776 1, 052	2,894 1,059 172	1, 885 551 116	1,009 508 56	3, 141 1, 427 195	2,801 1,255 126	4, 318 2, 082 176
Tenants Colored farm operators, total Owners Managers	9, 235 5, 967 2, 941 120	11, 332 6, 209 3, 549 151	8,877 5,026 2,786	10, 884 6, 007 3, 467	1, 663 492 78 28	1, 218 350 49 26	445 142 29 2	1, 519 502 102 20	1, 420 530 120	2, 111 784 195
Tenants DISTRICT OF COLUMBIA	2, 206	2, 500	2, 123	143 2,397	386	275 275	111	380 380	392	29 510
White farm operators, total Owners Managers Tenants	98 51 20 22	184 91 18 75	92 50 20 22	178 86 13 74	2 1 1	1	1 1	14 • 2 8	11 3 6 2	9 5
Octored farm operators, total	11 8 1	90 9 1 10	10 8	20 9 1 10						
VIRGINIA										
White farm operators, total Owners. Managers. Tenants.	180, 927 96, 656 1, 459 32, 822	138, 456 105, 414 1, 937 31, 105	125,046 92,036 1,387 31,623	134, 889 103, 661 1, 823 29, 405	10,881 8,342 211 7,278	6, 127 1, 572 94 4, 481	4,704 1,770 117 2,817	9, 435 4, 457 303 4, 675	10, 496 4, 021 212 6, 263	13, 863 6, 870 273 6, 720
Colored farm operators, total	39, 873 24, 448 77 15, 148	47, 786 30, 949 197 16, 640	38, 132 23, 462 74 14, 595	46, 180 30, 168 186 15, 776	3, 224 572 12 2, 640	2,057 283 6 1,768	1, 167 289 6 872	2,504 567 20 1,917	8, 645 775 13 2, 857	5, 390 1, 692 37 3, 660
WEST VIRGINIA			,	,,,,	7,010	2,100	. 0.2	1,011	2, 001	<i>0</i> , 000
White farm operators, total Cwners Managers Tenants	82, 150 66, 200 714 15, 236	86, 785 71, 698 1, 082 14, 005	78, 227 62, 884 674 14, 669	84, 698 70, 391 984 13, 323	6,949 2,710 124 4,115	3, 888 1, 254 64 2, 570	3, 081 1, 456 60 1, 545	4, 417 2, 613 152 1, 652	6, 130 3, 072 117 2, 941	7, 650 4, 284 155 3, 211
Colored farm operators, total Owners Managers Tenants	491 373 7	504 403 8 93	476 362 6	490 392 8	34 9	22 5	12	14 6 1	36 19 1	49 27 1
NORTH CAROLINA			200	20	200	17	8	"	16	21
White farm operators, total Owners. Managers. Tenants	202, 835 121, 734 625 80, 476	193, 475 129, 099 832 63, 542	192, 889 114, 960 565 77, 364	184, 978 125, 400 739 58, 137	84, 350 5, 392 107 28, 851	25, 999 3, 369 73 22, 557	8, 351 2, 023 34 6, 294	15, 256 4, 566 120 10, 570	21, 482 5, 567 94 15, 821	24, 250 8, 634 138 15, 478
Oalored farm operators, total	76, 878 19, 711 23 57, 139	76, 290 22, 277 96 53, 917	73, 723 18, 740 21 54, 962	71,031 21,525 80 49,426	17, 947 724 2 17, 221	15, 294 549 1	2,653 175 1	8, 055 742 11	12,045 910 4	14, 193 1, 623 16
SOUTH CAROLINA			04,000	30, 320	17, 221	14, 744	2, 477	7, 302	11, 131	12, 554
White farm operators, total Owners. Managers. Penants	80, 506 38, 478 622 41, 406	83, 663 44, 965 555 38, 163	77, 578 36, 757 579 40, 237	79, 500 43, 638 509 35, 353	16,656 1,787 113 14,806	14, 191 1, 331 80 12, 780	2,465 406 33 2,026	8, 753 1, 742 71	10, 087 1, 800 102	14, 419 3, 940 97
Colored farm operators, total	77, 425 15, 992 71 61, 362	109, 010 22, 759 183 86, 068	75, 260 15, 395 68 59, 797	103, 867 22, 254 173 81, 440	15, 382 561 14	13, 529 485 13	1, 853 76 1	6, 940 12, 250 520 19	8, 185 11, 458 610 16	10, 382 21, 656 1, 685 27
GEORGIA			10, 101	61, 71 0	14,807	13, 031	1,776	11,711	10,832	19, 934
White farm operators, total) where danagers lenants	168, 809 68, 721 1, 334 98, 754	180, 545 86, 081 1, 448 93, 016	162, 850 65, 250 1, 256 95, 844	168, 164 83, 262 1, 313 83, 589	48, 991 4, 716 292 43, 283	39, 226 3, 397 183 35, 646	9, 065 1, 319 109	81, 185 5, 810 287	24, 154 4, 101 188	31, 760 8, 333 279
Colored farm operators, total where datagers, emants	96, 789 11, 081 72 75, 636	190, 187 16, 042 207 113, 938	84, 829 10, 613 68 73, 648	121, 238 15, 476 189 105, 573	23, 643 540 17 23, 086	19, 069 439 8 18, 622	7, 637 4, 574 101 9	25, 088 21, 501 590 42	19, 865 14, 810 488 10	23, 148 26, 782 1, 224 40

ON FARM, BY DIVISIONS AND STATES: 1930 AND 1920-Continued

includes Mexicans and Hindus. "Colored" includes Negroes, Indians, Chinese, Japanese, and all other nonwhite races]

			NUMBER RE	PORTING YEA	RS ON FARM	r-continued				
DIVISION OR STATE, COLOR, AND TENURE	2 to 4	vears	5 to 9	VAGTE		10 years :	and over		NUMBEI REPORTIN ON FA	G YEARS
DIVISION OR STATE, COLOR, AND TENURE		,	7 (0 3	years		1930				
	1930	1920	1930	1920	Total	10 to 14 Years	15 years and over	1920	1930	1920
SOUTH ATLANTIC								·		
DELAWARE										
White farm operators, total Owners Managers	1, 458 699 35	1,990 925	1, 616 1, 054	1,733 1,140	3, 787 3, 234	1,214 958	2, 528 2, 276	3,245 2,749	463 347	297 118
Tenants	724	1, 026	29 533	571	19 484	11 245	8 239	16 480	113	6 173
Colored farm operators, total	178 53	227 66	139 66	15 6 69	271 217	89 60	182 157	244 178	80 15	35 9
Tenants	122	161	3 70	2 85	1 53	1 28	25	62	2 13	1 25
MARYLAND			ļ							
White farm operators, total Owners Managers	5, 620 3, 083 168	8, 221 4, 457 325	6, 763 4, 786	7, 869 5, 604	18, 127 16, 362	5, 790 4, 848	12, 337 11, 514	17, 162 15, 256	1, 781 1, 837	987 450
Tenants	2, 369	3,439	1, 827	205 2, 060	1,598	86 856	81 742	151 1,755	36 358	59 448
Colored farm operators, total Owners Managers	940 298 30	1, 339 511	865 436	1,069 652	2, 199 1, 854	650 484	1, 549 1, 370	2, 870 2, 007	241 155	202 82
Tenants	612	777	22 407	30 387	19 326	159	12 167	20 343	83 83	112
DISTRICT OF COLUMBIA	.,									
White farm operators, total Owners Managers	10 4 1	33 11 1	16 8 5	31 13 5	53 34 8	15 7 4	38 27 4	86 53	1	11 5
Managers. Tenants	5	21	3	13	11	4	7	5 28		5 1
Colored farm operators, total	1	8 3	3 2	4	6		6 6	8 .5	1	
Tenants	1	5	1	$\frac{1}{2}$				3	1	
VIRGINIA White form opportune total	177 404	00.007								
White farm operators, total Owners Managers	17, 484 9, 195 341	23, 627 14, 231 550	20, 896 15, 362 285	23, 389° 18, 205 364	65, 839 60, 116 338	18, 489 15, 782 177	46, 850 44, 334 161	64, 575 59, 898 323	5, 891 4, 620 72	3, 567 1, 753 114
Tenants	7, 948	8,846	5, 249	4, 820	4, 885	2, 530	2, 355	4, 344	1, 199	1, 700
Colored farm operators, total	6, 100 2, 103 19	9,148 3,950 59	5, 897 3, 282	7, 993 5, 254 38	19, 266 16, 731 19	5, 083 3, 843 14	14, 188 12, 888	21,095 18,704 32	1, 541 985 3	1,656 781
Tenants	3, 978	5, 139	2, 604	2, 701	2, 516	1, 226	1, 290	2, 359	553	11 864
WEST VIRGINIA White farm operators, total	10, 397	14, 358	13, 205	14, 884	41 540	11,039		49 500		
White farm operators, total Owners Managers	6, 875 151	10, 074 273	10, 961 132	12, 229 213	41, 546 39, 266 150	10,003	30, 507 29, 263 71	43,589 41,191 191	3, 923 3, 316 40	2,087 1,307 98
Tenants Colored farm operators, total	3, 371	4, 011 87	2, 112	2, 242	2, 130	957	1, 173	2, 207	567	682
Owners	36	53	91 67 2	97 79	255 231	70 60	185 171	243 227	15 11	14 11
	22	31	22	16	23	10	13	15	8	3
NORTH CAROLINA White farm operators, total	29, 494	36, 164	29, 234	30, 032	78, 329	23, 165	55, 164	78, 574	9, 946	9, 197
Owners	13, 207 124 16, 163	18, 057 208 17, 899	20, 054 117 9, 063	21, 795 146 8, 091	70, 740 123 7, 466	19,110 69 3,986	51, 630 54 3, 480	72, 348 127 6, 099	6, 774 60 3, 112	3, 599 93
Colored farm operators, total	14, 688	20, 182	10, 581	11, 494	18, 512	6, 852	11, 660	17, 107	3, 150	5, 405 5, 259 752
Owners	2, 087 7 12, 594	3, 619 27 16, 536	3, 058 6 7, 472	4, 281 10 7, 203	11, 968 2 6, 544	3, 536 1 3, 315	8, 430 1 3, 229	11, 260 16 5, 831	971 2 2, 177	16
SOUTH CAROLINA	12,001	20,000	1, 212	1, 200	0,011	8,010	0, 225	0,001	2,177	4, 491
White farm operators, total Owners Managers Tenants	12, 802 4, 048	17, 449 6, 836	10, 187 5, 485	11, 224 6, 851	27, 841 23, 687	8,948 6,765	18, 893 16, 922	27, 655 24, 269	2, 983 1, 721	4, 183 1, 827
Managers Tenants	8,600	171 10, 442	103 4, 599	88 4, 285	107 4, 047	2, 139	63 1, 908	82 3, 304	48 1, 169	46 2, 810
Colored farm operators, total	16, 815 1, 610	31, 245 4, 166	11, 876 2, 466	16, 263 4, 147	19, 729 10, 148	7, 746 3, 178	11, 983 6, 970	22, 453 11, 786	2, 165 597	5, 148 505
Managers Tenants	15, 196	27, 025	9, 400	12, 085	9, 562	12 4, 556	5, 006	10, 685	8 1, 565	10 4, 628
GEORGIA								,		
White farm operators, total Owners Managers	26, 256 8, 172 301	36, 278 14, 315 363	18,822 9,826 277	22, 988 14, 400 226	44, 827 38, 435 198	15,000 11,512 100	29, 827 26, 923	45, 953 40, 404	6, 459 3, 471	12, 881 2, 819
1 enants	17, 783	21,600	8, 719	8, 362	6, 194	3, 388	2, 806	5, 391	2, 910	135 9, 427
Colored farm operators, total	18, 243 1, 192	37, 435 2, 775	11,940 1,432	16, 843 3, 003	15, 693 6, 961	6, 281 1, 918	9, 412 5, 043	18, 727 7, 884	2, 460 468	8, 949 566
Managers Tenants	17, 036	34, 596	10, 498	13, 816	8, 716	4, 357	4, 359	10, 824	1, 988	18 8, 365

Table 18.—FARM OPERATORS BY COLOR AND TENURE, BY YEARS

[Statistics for 1930 relate to April 1, and for 1920 to January 1. Corresponding data for all farm operators in Table 17. "White"

					NUMBER B	EPORTING Y	EARS ON FA	ARM .		_
	ALL FARM O		gen a sy pout fui frant faran fatan sagan (an france con con separa			Less tha	n 1 year			
DIVISION OF STATE, COLOR, AND TEMURE			Tota	al		1930			1 ye	ar
	1930	1920	1930	1920	Total	3 months or less	4 to 11 months	1920	1930	1920
SOUTH ATLANTIC - Continued	y y y cynnyddiwn ynaith farfaraug Earnfra y Cafriron - Sphar									
FLORIDA				1						
White farm operators, total	47, 923	41,051	42, 923	39, 404	6, 688	3, 779	2, 909 947	3, 293 1, 648	5, 198	5, 1
Owners Munagers	33, 818 2, 746	32, 167 1, 728	30, 691 2, 396	31, 377 1, 618	1,764 348	817 145	203	245	2, 172 362	2, 6
renants	11, 359	7, 156	10,834	6,409	4,576	2, 817	1,759	1, 400	2, 064	2, 2
Colored farm operators, tetal	11,043	12, 954	10,477	12, 308	1, 423 199	887 124	586 75	661 106	1, 208 254	1, 7
Owners Managers	5, 576 89	6, 320 101	5, 253 81	6, 136 98	12	10	2	13	17	
Cenants	5, 378	6, 533	5, 143	6, 074	1, 212	- 753	459	542	937	1, 3
EAST SOUTH CENTRAL			1							
KENTUCKY		ļ.								
White farm operators, total	237, 395	257, 998	227, 359	249, 572	38, 306	28, 795	9, 511	23, 175	26, 903	47, 7
Owners.	153, 228	174,008	146, 118	170, 594 874	8,563 141	5, 286 92	3, 277 49	9, 745 145	8, 647 95	19,7
Managor	83,507	984 83, 656	80, 624	78, 104	29, 602	23, 417	6, 185	13, 285	18, 161	27, 8
Colored farm operators, total	9, 104	12, 628	8, 784	11,858	1, 588	1, 374	214	1, 054	1, 845	2, 9
wners Annagers	4, 175 15	5, 319 35	3,990	5, 175	186	125	61	176 8	191	. 5
Cenants	4,914	7, 274	4, 730	6, 646	1,399	1, 248	151	870	1, 153	2, 4
TEN HESSEE	į			1	1					
White farm operators, total	210, 610	214, 582	201, 471	209, 198	40, 543	26, 340	14, 203	26, 576	25, 241	32, 9
wners	123,694	138, 242	117, 889	135, 830	7,382	3,764	3,618	9,004	7, 184	12, 4
Aenagera Chama	577 86, 248	754 75, 596	543 83, 039	715 71,653	153 33,008	22, 493	70 10, 515	123 17, 449	94 17, 963	20, 3
Colored farm operators, total	95, 129	38, 182	93, 485	26, 526	8, 116	6, 833	1, 283	4, 581	6, 052	8, 1
) where Managers	7,832	9,840	7, 377	9,607	365	256	109	363	405	6
enants	27, 272	28, 289	26, 075	26, 869	7,747	6, 573	1, 174	4, 208	5, 641	7, 4
ALABAMA			1							
White farm operators, total	163, 566	180, 896	158, 491	153, 671	44, 519	32, 357	12, 162	25, 857	28, 183	28. 8
White farm operators, total	74, 441	89, 887	71,630	87, 881 593	5, 298	3, 218	2,080	6, 622	4, 949	9, 1
Aspagers Consuts	580 88, 545	70, 395	537 86, 324	65, 197	124 39,097	29, 059	10, 038	104 19, 131	76 18, 108	19, 5
Colored form enerators intel	93, 829	95, 203	91, 097	92, 058	16, 492	12, 955	3, 537	7, 994	12, 881	17, 6
)where Agnegers	15, 931	17, 202	15, 284	16,875	666	511	155	415	636	1, 3
renants	77, 875	127 77, 874	75, 792	124 75, 059	15, 824	12, 442	3, 382	7, 565	12, 242	16, 2
MESSISSIPPI					,	•				
White form enerators, total	129, 775	110,882	125, 219	105, 908	33, 326	23, 955	0.071	16, 564	17, 939	18, 1
White farm operators, total.	63, 397	68, 131	60, 671	66, 531	3,797	2, 253	9, 371	4, 515	3,942	6, 4
Managers Penarets	930 65, 448	797 41,954	63, 670	737 38, 640	169 29, 360	21,602	7, 758	11,886	163 13, 834	11, 5
Colored farm operators, total	182, 888	161, 219	177, 436	149, 942	44, 956	33, 911	11, 045	22, 200	33, 813	31, 5
Owners. Managers	22, 650	23, 179	21, 836	22, 477	878	620	258	666	1, 155	1,8
Constitution	160, 160	192 137, 848	155, 534	174 127, 291	12 44,066	33, 284	10, 782	21, 514	32, 651	29, €
WEST SOUTH CENTRAL										
ARKANSAS								1		
White farm operators, total	102,755	160, 322	150 000	150 000						4
Dwners	77, 554	97, 274	156, 866 74, 233	152, 663 94, 949	46,016 6,478	32, 625 3, 554	13, 391 2, 924	25, 799 8, 083	28, 287 5, 515	80, 1 11, 5
Managers Penants	84, 590	62, 407	569 82, 064	596 57, 118	148 39, 390	97 28, 974	51	123	108	18, 1
Colored farm operators, total	79, 579	72, 982	77, 355	67, 874		1	10, 416	17, 593	17, 664	
Owners	11, 455	15, 373	11,023	14,915	94, 812 551	20,780 421	8, 532 130	7, 700 370	16, 172 584	17, 7 1, 3
Managera. Penants	68, 101	56, 814	66, 311	52, 896	23, 757	20, 357	3, 400	7, 324	3 15, 585	16, 3
Louisiana				,	,	20,007	0, 400	1,023	20,000	***
White farm operators, total	87, 675	73, 404	628 eg	70.002	,,,,,,					
Owners.	42,656	46, 268	83, 853 40, 278	70, 234 44, 729	17, 963 2, 253	10, 787 1, 092	7, 176 1, 161	6, 487 1, 650	11, 869 2, 523	11, 8,
Managers Penants	681 44, 338	736 26, 400	638 42, 937	685 24, 820	109	64	45	98	112	8,8
Colored farm operators, total	79, 770	62,059	70, 988		15, 601	9, 631	5, 970	4, 789	9, 234	7,0
Owners	10, 503	10, 986	9,944	58, 700 10, 582	15, 960 423	10, 352 257	5, 628 166	5, 600 230	11, 891 507	11,
Managers. Fenants	54 63, 213	50, 981	60, 943	78 48, 040	15, 529	10,071	5, 458	14 5, 356	11, 379	10,

ON FARM, BY DIVISIONS AND STATES: 1930 AND 1920—Continued

includes Mexicans and Hindus. "Colored" includes Negroes, Indians, Chinese, Japanese, and all other nonwhite races]

Total 1930 1930 1930 1930 1930 Total 10 to 14 15 years 1930 1930 1930 1930 Total 10 to 14 15 years 1930 1930 1930 1930 1930 1930 1930 1930 1930 1930 1930 1930 1930 1930 1930 1930 1930 1930 1930 1930 1930 1930 1930 1930 1930 1930 1930 1930 1930 1930 1930 1930 1930 1930 1930 1930 1930 1930 1930 1930 1930 1930 1930 1930 1930 1930 1930 1930 1930 1930 1930 1930 1930 1930 1930 1930 1930 1930 1930 1930 1930 1930 1930 1930 1930 1930 1930 1930 1930 1930 1930 1930 1930 1930 1930 1930 1930 1930 1930 1930 1930 1930 1930 1930 1930 1930 1930 1930 1930 1930 1930 1930 1930 1930 1930 1930 1930 1930 1930 1930 1930 1930 1930 1930 1930 1930 1930 1930 1930 1930 1930 1930 1930 1930 1930 1930 1930 1930 1930 1930 1930 1930 1930 1930 1930 1930 1930 1930 1930 1930 1930 1930 1930 1930 1930 1930 1930 1930 1930 1930 1930 1930 1930 1930 1930 1930 1930 1930 1930 1930 1930 1930 1930 1930 1930 1930 1930 1930 1930 1930 1930 1930 1930 1930 1930 1930 1930 1930 1930 1930 1930 1930 1930 1930 1930 1930 1930 1930 1930 1930 1930 1930 1930 1930 1930 1930 1930 1930 1930 1930 1930 1930 1930 1930 1930 1930 1930 1930 1930 1930 1930 1930 1930 1930 1930 1930 1930 1930 1930 1930 1930 1930 1930 1930 1930 1930 1930 1930 1930 1930 1930 1930 1930 1930 1930 1930 1930 1930 1930 1930 1930 1930 1930 1930 1930 1930 1930 1930 1930 1930 1930 1930 1930 1930 1930 1930 1930 1930 1930 1930 1930 1930 1930 1930 1930 1930 1930 1930 1930 1930 1930 1930 1930 1930 1930 1930 1930 1930 1930 1930 1930 1930 1930 19	
1930 1930 1930 1930 1930 1930 1930 Total 10 to 14 15 years and over	G YEARS
1890 1890 1890 1890 Total 1900 Total 10 total 15 years 1890 1890 1890 1890 Total 1890 1890 1890 1890 1890 1890 1890 1890 1890 1890 1890 1890 1890 1890 1890 1890 1890 1890 1890 1890 1890 1890 1890 1890 1890 1890 1890 1890 1890 1890 1890 1890 1890 1890 1890 1890 1890 1890 1890 1890 1890 1890 1890 1890 1890 1890 1890 1890 1890 1890 1890 1890 1890 1890 1890 1890 1890 1890 1890 1890 1890 1890 1890 1890 1890 1890 1890 1890 1890 1890 1890 1890 1890 1890 1890 1890 1890 1890 1890 1890 1890 1890 1890 1890 1890 1890 1890 1890 1890 1890 1890 1890 1890 1890 1890 1890 1890 1890 1890 1890 1890 1890 1890 1890 1890 1890 1890 1890 1890 1890 1890 1890 1890 1890 1890 1890 1890 1890 1890 1890 1890 1890 1890 1890 1890 1890 1890 1890 1890 1890 1890 1890 1890 1890 1890 1890 1890 1890 1890 1890 1890 1890 1890 1890 1890 1890 1890 1890 1890 1890 1890 1890 1890 1890 1890 1890 1890 1890 1890 1890 1890 1890 1890 1890 1890 1890 1890 1890 1890 1890 1890 1890 1890 1890 1890 1890 1890 1890 1890 1890 1890 1890 1890 1890 1890 1890 1890 1890 1890 1890 1890 1890 1890 1890 1890 1890 1890 1890 1890 1890 1890 1890 1890 1890 1890 1890 1890 1890 1890 1890 1890 1890 1890 1890 1890 1890 1890 1890 1890 1890 1890 1890 1890 1890 1890 1890 1890 1890 1890 1890 1890 1890 1890 1890 1890 1890 1890 1890 1890 1890 1890 1890 1890 1890 1890 1890 1890 1890 1890 1890 1890 1890 1890 1890 1890 1890 1890 1890 1890 1890 1890 1890 1890 1890 1890 1890 1890 1890 1890 1890 1890 1890 1890 1890 1890 1890 189	
## PLORIDA White farm operators, total	1920
White farm operators, total. 7, 919 8, 560 8, 036 7, 903 16, 062 8, 455 10, 627 13, 941 3, 77 100 140, 927 140, 929 140, 920 140, 920 140, 920 140, 920 140, 920 140, 920 140, 920 140, 920 140, 920 140, 920 140, 920 140, 920 140, 920 140, 920 140, 920 140, 920 140, 920 140, 920 140, 920 140, 920 140, 920 140, 920 140, 920 140, 920 140, 920 140, 920 140, 920 140, 920 140, 920 140, 920 140, 920 140, 920 140, 920 140, 920 140, 920 140, 920 140, 920 140, 920 140, 920 140, 920 140, 920 140, 920 140, 920 140, 920 140, 920 140, 920 140, 920 140, 920 140, 920 140, 920 140, 920 140, 920 140, 920 140, 920 140, 920 140, 920 140, 920 140, 920 140, 920 140, 920 140, 920 140, 920 140, 920 140, 920 140, 920 140, 920 140, 920 140, 920 140, 920 140, 920 140, 920 140, 920 140, 920 140, 920 140, 920 140, 920 140, 920 140, 920 140, 920 140, 920 140, 920 140, 920 140, 920 140, 920 140, 920 140, 920 140, 920 140, 920 140, 920 140, 920 140, 920 140, 920 140, 920 140, 920 140, 920 140, 920 140, 920 140, 920 140, 920 140, 920 140, 920 140, 920 140, 920 140, 920 140, 920 140, 920 140, 920 140, 920 140, 920 140, 920 140, 920 140, 920 140, 920 140, 920 140, 920 140, 920 140, 920 140, 920 140, 920 140, 920 140, 920 140, 920 140, 920 140, 920 140, 920 140, 920 140, 920 140, 920 140, 920 140, 920 140, 920 140, 920 140, 920 140, 920 140, 920 140, 920 140, 920 140, 920 140, 920 140, 920 140, 920 140, 920 140, 920 140, 920 140, 920 140, 920 140, 920 140, 920 140, 920 140, 920 140, 920 140, 920 140, 920 140, 920 140, 920 140, 920 140, 920 140, 920 140, 920 140, 920 140, 920 140, 920 140, 920 140, 920 140, 920 140, 920 140, 920 140, 920 140, 920 140, 920 140, 920 140, 920 140, 920 140, 920 140, 920 140, 920 140, 920 140, 920 140, 920 140, 920 140, 920 140, 920 140, 920 140, 920 140, 920 140, 920 140, 920 140, 920 140, 920 140, 920 140, 920 140, 920 140, 920 140, 920 140, 920 140, 920 140, 920 140, 920 140, 920 140, 920 140, 920 140, 920 140, 920 140, 920 140, 920 140, 920 140, 920 140, 920 140, 920 140, 920 140, 920 140, 920 140, 920 140, 920 140,	
Owners	
Colored farm operators, total. 1,735 2,835 1,580 2,246 4,654 1,285 3,886 4,745 568 600 1,146 10 5 5 5 5 5 5 5 5 5	1, 647 790 110
Owners	747
White farm operators, total 38, 201 59, 006 33, 988 57, 818 92, 011 80, 859 61, 652 88, 828 10, 008 156 167 168 168 168 168 168 168 168 168 168 168 168 168 168 168 168 168 168 168 168 168 168 168 168 168 168 168 168 168 168 168 168 168 168 168 168 168 168 168 168 168 168 168 168 168 168 168 168 168 168 168 168 168 168 168 168 168 168 168 168 168 168 168 168 168 168 168 168 168 168 168 168 168 168 168 168 168 168 168 168 168 168 168 168 168 168 168 168 168 168 168 168 168 168 168 168 168 168 168 168 168 168 168 168 168 168 168 168 168 168 168 168 168 168 168 168 168 168 168 168 168 168 168 168 168 168 168 168 168 168 168 168 168 168 168 168 168 168 168 168 168 168 168 168 168 168 168 168 168 168 168 168 168 168 168 168 168 168 168 168 168 168 168 168 168 168 168 168 168 168 168 168 168 168 168 168 168 168 168 168 168 168 168 168 168 168 168 168 168 168 168 168 168 168 168 168 168 168 168 168 168 168 168 168 168 168 168 168 168 168 168 168 168 168 168 168 168 168 168 168 168 168 168 168 168 168 168 168 168 168 168 168 168 168 168 168 168 168 168 168 168 168 168 168 168 168 168 168 168 168 168 168 168 168 168 168 168 168 168 168 168 168 168 168 168 168 168 168 168 168 168 168 168 168 168 168 168 168 168 168 168 168 168 168 168 168 168 168 168 168 168 168 168 168 168 168 168 168 168 168 168 168 168 168 168 168 168 168 168 168 168 168 168 168 168 168 168 168 168 168	184 184 459
Owners	
Managers	8, 426
Owners	3, 414 60 4, 95
Managers	778 144
White farm operators, total. 32, 320 41, 883 22, 200 32, 679 74, 167 20, 629 47, 403 68, 023 74, 406 80, 023 16, 018 22, 246 20, 583 24, 111 67, 722 20, 529 47, 093 68, 023 74, 011 62, 020 75 110 101 101 101 101 101 101 101 101 10	623
Owners. 15,018 22,246 20,583 24,111 67,722 20,629 47,633 68,023 5,856 Managers. 115 200 80 129 101 56 45 111 3,266 Colored farm operators, total. 7,683 9,914 4,389 5,325 7,331 2,612 4,719 8,573 4,686 Cowners. 903 1,408 1,107 1,726 4,597 1,266 3,331 5,573 4,586 45 Managers. 7 18 7,718 8,428 3,244 3,596 2,725 1,342 1,383 3,214 1,197 ALABAMA White farm operators, total. 98,487 31,235 20,567 21,501 43,785 14,490 29,295 46,186 5,075 Owners. 10,083 14,113 12,437 15,543 38,863 11,690 27,173 42,404 28,186 6,075 43,116 43,785 14,490 29,295 <td></td>	
Managers. 115 200 80 129 101 69 45 111 3,80 Tenants. 17,187 19,131 8,537 8,439 6,344 3,488 2,886 6,274 3,206 Owners. 903 1,468 1,107 1,726 4,597 1,266 3,831 5,354 458 Managers. 7 18 7 6 9 4 5 5 5 5 1,466 1,4597 1,266 3,831 5,354 458 458 458 458 5 7 1,266 3,831 5,354 458 1,107 1,726 4,597 1,266 3,831 5,354 458 1,107 1,726 4,597 1,266 3,831 5,354 458 1,107 1,726 4,597 1,266 3,831 5,354 458 1,119 1,119 1,119 1,119 1,119 1,119 1,119 1,119 1,119 1,119 1,1119 1,1119	6, 39- 2, 41:
Colored farm operators, total. 7, 623 9, 914 4, 858 5, 323 7, 331 2, 612 4, 719 8, 573 6, 652 6, 671 1, 726 4, 597 1, 266 3, 331 5, 354 455 6, 718 8, 428 3, 244 3, 596 2, 725 1, 342 1, 383 3, 214 1, 197 ALABAMA White farm operators, total. 26, 487 10, 683 14, 113 12, 437 15, 554 38, 863 11, 690 27, 173 42, 404 2, 811 6, 802 8, 623 5, 844 4, 812 2, 746 2, 665 3, 717 2, 221 6, 654 4, 812 2, 746 2, 665 3, 717 2, 221 6, 654 4, 812 2, 746 2, 665 3, 717 2, 221 6, 718 6, 718 6, 718 6, 718 6, 718 6, 718 6, 718 6, 718 6, 718 6, 718 6, 718 6, 718 6, 718 6, 718 6, 718 6, 718 6, 718 6, 718 6, 718 6, 718 6, 718 6, 718 6, 718 6, 718 6, 718 6, 718 6, 718 6, 718 6, 718 6, 718 6, 718 6, 718 6, 718 6, 718 6, 718 6, 718 6, 718 6, 718 6, 718 6, 718 6, 718 6, 718 6, 718 6, 718 6, 718 6, 718 6, 718 6, 718 6, 718 6, 718 6, 718 6, 718 6, 718 6, 718 6, 718 6, 718 6, 718 6, 718 6, 718 6, 718 6, 718 6, 718 6, 718 6, 718 6, 718 6, 718 6, 718 6, 718 6, 718 6, 718 6, 718 6, 718 6, 718 6, 718 6, 718 6, 718 6, 718 6, 718 6, 718 6, 718 6, 718 6, 718 6, 718 6, 718 6, 718 6, 718 6, 718 6, 718 6, 718 6, 718 6, 718 6, 718 6, 718 6, 718 6, 718 6, 718 6, 718 6, 718 6, 718 6, 718 6, 718 6, 718 6, 718 6, 718 6, 718 6, 718 6, 718 6, 718 6, 718 6, 718 6, 718 6, 718 6, 718 6, 718 6, 718 6, 718 6, 718 6, 718 6, 718 6, 718 6, 718 6, 718 6, 718 6, 718 6, 718 6, 718 6, 718 6, 718 6, 718 6, 718 6, 718 6, 718 6, 718 6, 718 6, 718 6, 718 6, 718 6, 718 6, 718 6, 718 6, 718 6, 718 6, 718 6, 718 6, 718 6, 718 6, 718 6, 718 6, 718 6, 718 6, 718 6, 718 6, 718 6, 718 6, 718 6, 718 6, 718 6, 718 6, 718 6, 718 6, 718 6, 718 6, 718 6, 718 6, 718 6, 718 6, 718 6, 718 6, 718 6, 718 6, 718 6, 718 6, 718 6, 718 6, 718 6, 718 6, 718 6, 718 6, 718 6, 718 6, 718 6, 718 6, 718 6, 718 6, 718 6, 718 6, 718 6, 718 6, 718 6, 718 6, 718 6, 718 6, 718 6, 718 6, 718 6, 718 6, 718 6, 718 6, 718 6, 718 6, 718 6, 718 6, 718 6, 718 6, 718 6, 718 6, 718 6, 718 6, 718 6, 718 6, 718 6, 718 6, 718 6, 718 6, 718 6, 718 6, 718 6, 718 6, 718 6, 718 6, 718 6, 718 6, 718 6, 718 6, 718 6, 718 6, 7	3, 94
White farm operators, total 21, 412 28, 365 16, 229 16, 245 17, 266 27, 255 18, 342 18, 356 38, 317 38, 321 38, 321 38, 321 38, 321 38, 321 38, 321 38, 321 38, 321 38, 321 38, 321 38, 321 38, 321 38, 321 38, 321 38, 321 38, 321 38, 321 38, 321 38, 321 38, 321 38, 321 38, 321 38, 321 38, 321 38, 321 38, 321 38, 321 38, 321 38, 321 38, 321 38, 321 38, 321 38, 321 38, 321 38, 321 38, 321 38, 321 38, 321 38, 321 38, 321 38, 321 38, 321 38, 321 38, 321 38, 321 38, 321 38, 321 38, 321 38, 321 38, 321 38, 321 38, 321 38, 321 38, 321 38, 321 38, 321 38, 321 38, 321 38, 321 38, 321 38, 321 38, 321 38, 321 38, 321 38, 321 38, 321 38, 321 38, 321 38, 321 38, 321 38, 321 38, 321 38, 321 38, 321 38, 321 38, 321 38, 321 38, 321 38, 321 38, 321 38, 321 38, 321 38, 321 38, 321 38, 321 38, 321 38, 321 38, 321 38, 321 38, 321 38, 321 38, 321 38, 321 38, 321 38, 321 38, 321 38, 321 38, 321 38, 321 38, 321 38, 321 38, 321 38, 321 38, 321 38, 321 38, 321 38, 321 38, 321 38, 321 38, 321 38, 321 38, 321 38, 321 38, 321 38, 321 38, 321 38, 321 38, 321 38, 321 38, 321 38, 321 38, 321 38, 321 38, 321 38, 321 38, 321 38, 321 38, 321 38, 321 38, 321 38, 321 38, 321 38, 321 38, 321 38, 321 38, 321 38, 321 38, 321 38, 321 38, 321 38, 321 38, 321 38, 321 38, 321 38, 321 38, 321 38, 321 38, 321 38, 321 38, 321 38, 321 38, 321 38, 321 38, 321 38, 321 38, 321 38, 321 38, 321 38, 321 38, 321 38, 321 38, 321 38, 321 38, 321 38, 321 38, 321 38, 321 38, 321 38, 321 38, 321 38, 321 38, 321 38, 321 38, 321 38, 321 38, 321 38, 321 38, 321 38, 321 38, 321 38, 321 38, 321 38, 321 38, 321 38, 321 38, 321 38, 321 38, 321 38, 321 38, 321 38, 321 38, 321 38,	1, 65
ALABAMA White farm operators, total 28, 487 11, 235 20, 567 21, 501 43, 785 14, 490 29, 295 46, 188 5, 075 10, 083 14, 113 12, 437 15, 534 38, 863 11, 690 27, 173 42, 404 2, 811 120 193 107 103 110 54 56 65 43 17 22 17 17 18 110 10 10 10 10 10 10 10 10 10 10 10 10	23
Managers	1, 420
Managers. 120 193 107 103 110 54 56 65 65 65 43 Tenants. 10, 284 16, 929 8, 923 5, 844 4, 812 2,746 2, 666 3, 717 2, 221 Colored farm operators, total. 21, 412 28, 885 18, 333 15, 672 23, 979 9, 522 14, 457 22, 378 2, 783 Managers. 1 40 4 24 11 7 4 22, 573 2, 663 MISSISSIPPI White farm operators, total. 21, 943 20, 487 16, 161 13, 973 35, 350 11, 537 24, 313 36, 787 4, 556 Owners. 9, 252 10, 342 10, 858 10, 601 32, 822 9, 739 23, 063 34, 628 2, 726 Managers. 210 235 10, 858 10, 601 32, 822 9, 739 23, 063 34, 628 2, 726 Managers. 12, 461 9, 890 5, 114	7, 22
Owners. 1, 928 2, 673 2, 500 3, 403 6, 545 2, 508 7, 607 6, 653 6, 635 6, 647 Managers. 19, 483 25, 652 13, 820 12, 245 14, 423 6, 977 7, 446 13, 299 2, 683 MISSISSIPPI White farm operators, total. 21, 943 20, 467 16, 161 13, 973 35, 850 11, 587 24, 313 36, 787 4, 558 Owners. 9, 252 10, 342 10, 858 10, 601 32, 822 9, 739 23, 083 34, 628 2, 726 Managers. 210 235 189 106 147 83 64 70 25 Tenants. 12, 481 9, 890 5, 114 3, 266 2, 881 1, 715 1, 166 2, 963 1, 778 Colored farms operators, total. 43, 978 47, 732 24, 759 21, 981 29, 980 18, 244 16, 688 26, 470 5, 452 Managers. 12 60 18 30 17 89 9, 988 12, 588 814 Tenants. 40, 829 43, 979 20, 972 18, 282 17, 016 9, 327 7, 689 13, 859 4, 635 <td>7, 226 2, 006 21 5, 198</td>	7, 226 2, 006 21 5, 198
Tenants	8, 145
MISSISSIPFI White farm operators, total. 21, 943 20, 467 16, 161 13, 973 35, 850 11, 587 24, 313 36, 787 4, 556 0 10, 858 10, 601 32, 822 9, 739 23, 083 34, 628 2, 726 10, 858 10, 601 32, 822 9, 739 23, 083 34, 628 2, 726 10, 858 10, 601 32, 822 9, 739 23, 083 34, 628 2, 726 12, 851 12, 481 9, 890 5, 114 3, 266 2, 881 1, 715 1, 166 2, 083 1, 778 12, 481 9, 890 15, 144 3, 266 2, 881 1, 715 1, 166 2, 083 1, 778 1, 778 1, 166 2, 083 1, 778 1, 778 1, 166 2, 083 1, 778 1, 778 1, 166 2, 083 1, 778 1, 778 1, 166 2, 083 1, 778 1, 778 1, 166 2, 083 1, 778 1, 778 1, 778 1, 778 1, 778 1, 778 1, 778 1, 778 1, 778 1, 778 1, 778 1, 778 1, 778 1, 778 1, 778 1, 778 1, 778 1, 778 1, 778 1, 778 1, 778 1, 778 1, 778 1, 778 1, 778 1, 778 1, 778 1, 778 1, 778 1, 778 1, 778 1, 778 1, 778 1, 778 1, 778 1, 778 1, 778 1, 778 1, 778 1, 778 1, 778 1, 778 1, 778 1, 778 1, 778 1, 778 1, 778 1, 778 1, 778 1, 778 1, 778 1, 778 1, 778 1, 778 1, 778 1, 778 1, 778 1, 778 1, 778 1, 778 1, 778 1, 778 1, 778 1, 778 1, 778 1, 778 1, 778 1, 778 1, 778 1, 778 1, 778 1, 778 1, 778 1, 778 1, 778 1, 778 1, 778 1, 778 1, 778 1, 778 1, 778 1, 778 1, 778 1, 778 1, 778 1, 778 1, 778 1, 778 1, 778 1, 778 1, 778 1, 778 1, 778 1, 778 1, 778 1, 778 1, 778 1, 778 1, 778 1, 778 1, 778 1, 778 1, 778 1, 778 1, 778 1, 778 1, 778 1, 778 1, 778 1, 778 1, 778 1, 778 1, 778 1, 778 1, 778 1, 778 1, 778 1, 778 1, 778 1, 778 1, 778 1, 778 1, 778 1, 778 1, 778 1, 778 1, 778 1, 778 1, 778 1, 778 1, 778 1, 778 1, 778 1, 778 1, 778 1, 778 1, 778 1, 778 1, 778 1, 778 1, 778 1, 778 1, 778 1, 778 1, 778 1, 778 1, 778 1, 778 1, 778 1, 778 1, 778 1, 778 1, 778 1, 778 1, 778 1, 778 1, 778 1, 778 1, 778 1, 778 1, 778 1, 778 1, 778 1, 778 1, 778 1, 778 1, 778 1, 778 1, 778 1, 778 1, 778 1, 778 1, 778 1, 778 1, 778 1, 778 1, 778 1, 778 1, 778 1, 778 1, 778 1, 778 1, 778 1, 778 1, 778 1, 778 1, 778 1, 778 1, 778 1, 778 1, 778 1, 778 1, 778 1, 778 1, 778 1, 778 1, 778 1, 778 1, 778 1, 778 1, 778 1, 778 1, 778 1, 778 1, 778 1, 778 1, 778 1, 778 1, 778 1, 778 1, 778 1, 778 1, 778 1, 778 1	327 3 2, 815
Owners. 9, 252 10, 342 10, 858 10, 601 32, 822 32, 683 34, 628 27, 726 32, 683 34, 628 27, 726 32, 683 34, 628 27, 726 32, 683 34, 628 27, 726 32, 683 34, 628 27, 726 32, 683 34, 628 32, 726 32, 683 34, 628 32, 726 32, 683 34, 628 32, 726 32, 683 34, 628 32, 726 32, 683 34, 628 32, 726 32, 683 34, 628 32, 726 32, 683 34, 628 32, 726 32, 683 34, 628 32, 683 32, 628 32, 628 32, 628 32, 628 32, 628 32, 628 32, 628 32, 628 32, 628 32, 628 32, 628 32, 628 32, 628 32, 628 32, 628 32, 628 32, 628 32, 628 32, 628 32, 628 32, 628 32, 628 32, 628 32, 628 32, 628 32, 628 32, 628 32, 628 32, 628 32, 628 32, 628 32, 628 32, 628 32, 628 32, 628 32, 628 32, 628 32, 628 32, 628 32, 628 32, 628 32, 628 32, 628 32, 628 32, 628 32, 628 32, 628 32, 628 32, 628 32, 628 32, 628 32, 628 32, 628 32, 628 32, 628 32, 628 32, 628 32, 628 32, 628 32, 628 32, 628 32, 628 32, 628 32, 628 32, 628 32, 628 32, 628 32, 628 32, 628 32, 628 32, 628 32, 628 32, 628 32, 628 32, 628 32, 628 32, 628 32, 628 32, 628 32, 628 32, 628 32, 628 32, 628 32, 628 32, 628 32, 628 32, 628 32, 628 32, 628 32, 628 32, 628 32, 628 32, 628 32, 628 32, 628 32, 628 32, 628 32, 628 32, 628 32, 628 32, 628 32, 628 32, 628 32, 628 32, 628 32, 628 32, 628 32, 628 32, 628 32, 628 32, 628 32, 628 32, 628 32, 628 32, 628 32, 628 32, 628 32, 628 32, 628 32, 628 32, 628 32, 628 32, 628 32, 628 32, 628 32, 628 32, 628 32, 628 32, 628 32, 628 32, 628 32, 628 32, 628 32, 628 32, 628 32, 628 32, 628 32, 628 32, 628 32, 628 32, 628 32, 628 32, 628 32, 628 32, 628 32, 628 32, 628 32, 628 32, 628 32, 628 32, 628 32, 628 32, 628 32, 628 32, 628 32, 628 32, 628	4,010
Managers. 210 235 189 106 147 83 64 70 70 52 Tenants. 12, 481 9, 890 5, 114 3, 266 2, 881 1, 715 1, 166 2, 683 1, 778 Colored farms operators, total. 43, 978 47, 732 24, 759 21, 881 29, 930 18, 244 16, 686 26, 470 5, 452 Owners. 3, 137 3, 693 3, 769 3, 693 12, 897 3, 909 8, 988 12, 588 814 Managers. 12 60 18 30 17 8 9 23 3 Tenants. 40, 829 43, 979 20, 972 18, 282 17, 016 9, 327 7, 689 13, 859 4, 635	4, 974 1, 600
Colored farms operators, total 43, 978 47, 732 24, 759 21, 981 29, 930 18, 244 16, 686 26, 470 5, 452 0	60
Owners. 3, 137 3, 693 3, 769 3, 669 12, 897 3, 909 8, 988 12, 888 814 Managers. 12 60 18 30 17 8 9 23 3 Tenants. 40, 829 43, 979 20, 972 18, 282 17, 016 9, 327 7, 689 13, 859 4, 635 West South Central	3, 314 11, 277
West South Central 40,829 43,979 20,972 18,282 17,016 9,327 7,689 13,859 4,635	702
	10, 557
White farm operators total 26 416 24 197 10 100 01 510 41 057 15 005 00 000 7 000	7 859
White farm operators, total 26, 416 34, 187 19, 190 21, 510 41, 957 15, 065 26, 892 40, 979 5, 889 Owners 11, 085 19, 829 12, 843 17, 024 38, 312 12, 887 25, 425 38, 503 3, 321 Managers 148 191 94 81 71 34 37 49 42 Tenants 15, 183 14, 167 6, 253 4, 405 3, 574 2, 144 1, 430 2, 427 2, 526	7, 659 2, 325 45 5, 289
	4, 408
Colored farm operators, total. 16, 277 22, 728 8, 691 8, 920 11, 903 4, 902 7, 001 10, 786 2, 224 Owners. 1, 390 3, 492 1, 595 2, 661 6, 943 2, 074 4, 829 7, 043 432 Managers. 4 21 6 13 4 3 1 5 2 Tenants. 14, 883 19, 215 7, 090 6, 246 4, 996 2, 825 2, 171 3, 738 1, 790	458 32 3, 918
LOUISIANA	
White farm operators, total 15, 491 16, 875 11, 246 11, 219 27, 284 9, 143 18, 141 24, 569 3, 822 0, 608 8, 119 23, 484 7, 062 16, 422 22, 212 2, 378 159 214 105 124 153 74 79 127 43	3, 170 1, 539 51
9, 922 7, 809 4, 533 2, 976 3, 647 2, 007 1, 640 2, 230 1, 401	1, 580
Colored farm operators, total. 16, 767 19, 514 10, 818 9, 832 15, 502 6, 295 9, 207 12, 614 2, 832 000 000 000 000 000 000 000 000 000 0	8, 858 404 14 2, 941

TABLE 18.—FARM OPERATORS BY COLOR AND TENURE, BY YEARS

[Statistics for 1930 relate to April 1, and for 1920 to January 1. Corresponding data for all farm operators in Table 17. "White"

			an caning aire (file an easter or explore or easter) Africana		NUMBER 1	REPORTING Y	EARS ON F	ARM		
	ALL FARM C			_		Less tha	n 1 year			
DIVISION OR STATE, COLOR, AND TENURE			To	tg1		1930			1 76	3ar
	1930	1920	1990	1920	Total	3 months or less	4 to 11 months	1920	1930	1920
WEST SOUTH CENTRAL-Continued	- Continues on the second second second second second second second second second second second second second second second second second second second second second second second second second second second second second second second second second second second second second second second second second second second second second second second second second second second second second second second second second second second second second second second second second second second second second second second second second second second second second second second second second second second second second second second second second second second second second second second second second second second second second second second second second second second second second second second second second second second second second second second second second second second second second second second second second second second second second second second second second second second second second second second second second second second second second second second second second second second second second second second second second second second second second second second second second second second second second second second second second second second second second second second second second second second second second second second second second second second second second second second second second second second second second second second second second second second second second second second second second second second second second second second second second second second second second second second second second second second second second second second second second second second second second second second second second second second second second second second second second second second second second second second second second second second second second second second second second second second second second second second second second second second second second second second second second seco									
OKLAHOMA										
White farm operators, total	190, 929 69, 380	178, 263 83, 729	174, 391 66, 602	162, 027 80 458	51, 782 5 373	37, 166 3, 112	14, 616 2, 261	28, 813 7, 065	25, 361	34, 067
Owners Managers Tenants	779 110, 770	850 88, 684	742 107, 647	80, 458 765 80, 804	5,373 326 46,083	188 33, 866	138 12, 217	273 21, 475	4, 766 131 20, 464	9, 647 176
Colored farm operators, total	22,937	18, 725	21, 889	17, 587	6, 251	4, 996	1, 255	1, 843	3, 276	24, 244
Owners Managers	8, 334 44	9, 488 85	7,749	9, 040 83	583 13	375 8	208	435	491	3, 572 858 36
Tenants	14, 559	9, 152	14, 100	8,414	5, 655	4,613	1,042	1, 400	2, 781	2, 678
White farm operators, total		357, 249	394, 825	341, 072	100, 199	63, 811	36, 386	58, 508	56, 299	
Owners Managers	109, 879 3, 226	177, 671 2, 380	162, 187 3, 070	173, 080	12,021 1,061	6, 498 528	5, 523 533	11, 693	11, 129	63, 488 17, 418
Tenants.	296, 321	177, 198	229, 568	2, 222 165, 770	87, 117	56, 785	80, 332	46, 286	573 44, 597	475 45, 590
Colored farm operators, total	86, 068 20, 636	78, 784 23, 539	83, 088 19, 661	75, 714 23, 021	21, 121 912	14, 926 618	6, 195 294	11, 408 688	13, 273 990	15, 583
Managers. Tenants	65, 339	134 55, 111	63, 341	123 52, 570	27 20, 182	15 14, 293	5, 889	34 10, 684	11 12, 272	1, 890 21 13, 672
Mountain					,	,	, , , ,	10,001	, ., .	10,012
MONTANA		i de la companya de la companya de la companya de la companya de la companya de la companya de la companya de la companya de la companya de la companya de la companya de la companya de la companya de la companya de la companya de la companya de la companya de la companya de la companya de la companya de la companya de la companya de la companya de la companya de la companya de la companya de la companya de la companya de la companya de la companya de la companya de la companya de la companya de la companya de la companya de la companya de la companya de la companya de la companya de la companya de la companya de la companya de la companya de la companya de la companya de la companya de la companya de la companya de la companya de la companya de la companya de la companya de la companya de la companya de la companya de la companya de la companya de la companya de la companya de la companya de la companya de la companya de la companya de la companya de la companya de la companya de la companya de la companya de la companya de la companya de la companya de la companya de la companya de la companya de la companya de la companya de la companya de la companya de la companya de la companya de la companya de la companya de la companya de la companya de la companya de la companya de la companya de la companya de la companya de la companya de la companya de la companya de la companya de la companya de la companya de la companya de la companya de la companya de la companya de la companya de la companya de la companya de la companya de la companya de la companya de la companya de la companya de la companya de la companya de la companya de la companya de la companya de la companya de la companya de la companya de la companya de la companya de la companya de la companya de la companya de la companya de la companya de la companya de la companya de la companya de la companya de la companya de la companya de la companya de la companya de la companya de la companya de la companya de la companya de la companya de la companya de l					1			
White farm operators, total Owners Managers	46, 311 34, 332	56, 614 49, 266	44, 340 32, 847	55, 512 48, 547	3, 991 1, 547	1, 978 617	2, 013 930	3, 046	4, 282	4, 378
Managers. Tenants	510 11,469	889 6, 439	463 11,030	798 6, 167	100 2, 844	1, 317	56 1, 027	1, 613 250	2,078	2, 490 149
Colored farm operators, total	1, 184	1, 063	1, 041	887	50	21	29	1, 183 22	2, 118	1,734
Owners. Managers.	1, 021	985 10	885	813	32	10	22	12	85 49	62 46
TenantsIDAHO	159	68	152	63	18	11	7	7	36	16
White farm operators, total	40, 976	41, 598	38, 936							
Owners Managers	30, 044 597	34, 284 758	28, 403	40, 197 33, 292	5, 495 2, 210	3, 179 1, 091	2, 316 1, 119	5, 169 3, 378	4, 097 2, 013	5, 468 3, 529
Tenants	10, 335	6, 556	9, 980	6, 212	176 3, 109	106 1, 982	70 1, 127	1, 580	1,995	152 1, 782
Colored farm operators, total	698 468	508 363	664 444	396 265	68 12	54 9	14	24	54	52
Managers Tenants	6 224	145	214	131	1 55	1 -		8	23	15
WYOMING					00	33	11	16	31	37
White farm operators, total	15,748 12,018	15, 579	15,001	15, 155	1, 921	1, 184	787	1, 175	1, 527	1, 914
Managers Tenanta	295 3, 435	13, 290 377 1, 922	11, 501 275 3, 315	12, 994 348	798 56	370 32	428 24	771 100	781	1, 244 76
Colored farm operators, total	263	169	248	1, 813	1, 067	782	285	804	704	594
Owners	177	123	166	111 90	34 5	29	5	3	24	18 5
Tenants	85	46	82	21	29	25	4	2	16	13
COLORADO White farm operators, total	59, 855							Ì		
Owners	28, 215 836	59, 381 45, 043	56, 549 36, 162	58, 278 44, 315	9, 455 2, 789	7, 131 1, 684	2, 324 1, 105	5, 817 3, 168	6, 628 2, 556	9, 305 4, 764
Tenants	20, 304	13, 464	779 19,608	13, 130	238 6, 428	5, 303	94 1, 125	252 2,397	186 3, 931	161 4,380
Celored farm operators, total	601 211	553 248	585 206	548	128	101	25	45	80	131
Managers Tenenta	288	6 299	206 2 377	246	26 1	11	15	10	14	28 3
NEW MEXICO			411	291	99	89	10	34	68	100
White farm operators, total	28, 059	97, 969	26, 507	26, 714	4, 339	2, 951	1, 388	1, 526	2, 868	0.010
Managers Tenants	21, 451 334 6, 274	24, 113 431	20, 122 307	23, 163 409	1,686	850 55	836	855 108	1, 500	2,919 1,721 84
Colored farm operators, total		3, 425	6,078	3, 142	2, 557	2,046	511	563	1, 311	1, 114
Dwiefs	3, 345 3, 289	1, 875 1, 643	2, 305 2, 251	1, 197 1, 127	80 38	41 20	19 18	9	67 54	35 24
· 學問語語表別心 如果如果我从心外非知知人也也知识也是她的知识的人们也不会不是是他们也不	56	230	54	69	22	21	i		13	ii
ARIZONA White farm operators, tetal	10.000				į.					
) where Managers	10, 226 7, 556	9, 329 7, 316	9, 662 7, 135	8, 896 7, 050	1, 767 769	1, 046 345	721 424	1, 388	1, 287	1, 456
enants.	2, 185	1, 713	430 2, 097	263 1, 583	134 864	79 622	55 242	789 80 519	757 78	878 65
Colored farm operators, total	3, 953 3, 738	646	2, 523	601	146	55	91	519 18	452	513 84
lanagers enauts	3, 788 69 146	583 5	2, 316 67	511	74 20	21 7	53	4	129 68	54 30 3
· 一一个四个四个个个人的一个人的一个人的一个人的一个人的一个人的一个人的一个人的一个人的一个人	140	88	140	85	52	27	13	12	22 39	21

ON FARM, BY DIVISIONS AND STATES: 1930 AND 1920-Continued

includes Mexicans and Hindus. "Colored" includes Negroes, Indians, Chinese, Japanese, and all other nonwhite races]

	H		NUMBER RE	PORTING YEA	ARS ON FARM	r-continued				
	2 to 4	years	5 to 0	7700 70		10 years	and over		NUMBER REPORTING ON FA	G YEARS
DIVISION OR STATE, COLOR, AND TENURE	2 10 1	years	5 to 9	years		1930				
	1930	1920	1930	1920	Total	10 to 14 years	15 years and over	1920	1930	1920
WEST SOUTH CENTRAL—Continued OKLAHOMA										
White farm operators, total	31, 783 9, 796	42, 515 18, 602	22, 787 10, 752	23, 077 15, 032	42, 678 35, 315	17, 021	25, 657 22, 856	33, 555 30, 112	6, 538	11, 286
Managers Tenants	165 21, 822	210 23, 703	11, 968	71 7, 974	53 7, 310	12, 459 33 4, 529	22, 836 20 2, 781	30, 112 35 3, 408	3, 378 37 3, 123	8, 271 85 7, 880
Colored farm operators, total	4, 116 1, 077	4, 849 1, 865	2, 878 1, 340	2, 907 1, 955	5, 373 4, 258	1, 929	8, 444 2, 943	4, 366	1, 048	1, 188
Managers Tenants	3, 028	29 2, 955	1, 525	5 947	1, 111	1, 315 3 611	500	8, 927 5 434	585 4 459	448 2 738
TEXAS					•					
White farm operators, total Owners Managers	72, 812 21, 850	82, 259 36, 115	58, 832 30, 230	51, 611 33, 148	106, 683 86, 957	38, 979 27, 586	67, 704 59, 371	85, 211 74, 706	14, 601 7, 692	16, 177 4, 591
Tenants.	50, 284	612 45, 582	28, 192	316 18, 147	19, 378	169 11, 224	179 8, 154	240 10, 265	156 6, 753	158 11, 428
Colored farm operators total	17, 880 2, 298	21, 258 4, 228	11, 196 2, 855	11, 095 4, 460	19, 618 12, 606	7, 088 3, 334	12, 535 9, 272	1 6, 372 11, 755	2, 975 975	8,070 518
ManagersTenants	25 15, 557	16, 991	8, 328	6, 618	7, 002	3, 744	3, 258	12 4, 605	1, 998	2, 541
Mountain				ĺ		ļ				
MONTANA White farm operators, total	7, 617	18, 450	6 101	20, 321	01 000	- 101	. 14 045	11 000		
Owners	4, 228 107	13, 924 219	6, 484 4, 521	20, 321 19, 514 116	21, 966 20, 473 90	7, 121 6, 399 37	14, 845 14, 074 53	11, 322 11, 006	1, 971 1, 485 47	1, 102 739 91
Tenants	3, 282	2, 307	1, 883	691	1, 403	685	718	252	439	272
Colored farm operators, total Owners Managers	148 113	193 168	18 6 156	205 192	572 585	185 165	387 370	405 395	1 43 186	176 172
Tenants	85	21	29	11 11	3 84	19	15	10	7	3
IDAHO White farm operators, total	7, 087	10, 210	6, 067	R 495	16, 190	6, 401	9, 789	10, 920	2,040	1, 401
Owners	4, 377 103	8, 091 178	4, 519 105	8, 435 7, 700 91	15, 284 80	5, 822 42	9, 462 38	10, 594 61	1, 641 44	992
Colored form operators total	2, 607	1,941	1, 443	644	826	537	289	265	355	344
Colored farm operators, total Owners Managers	142 87 3	87 44	127 81 1	110 79	273 241 1	101 87 1	172 154	128 119	34 24	112 98
Tenants	52	43	45	31	31	13	18	4	10	14
WYOMING White farm operators, total Owners.	2,806	5,005	2, 233	3, 348	6, 604	2, 813	3,791	3, 715	657	424
Owners Managers Tenants	1,842	4, 306 92	1,771 53	3, 109 45	6, 309 64	2, 645 28	3, 664 36	3, 564 35	517 20	286 29 109
Colored farm operators, total	904	607	409 49	192 27	231 96	140 84	91 62	116 30	120 15	109
Owners	25	27	39	25	89	31	58	30	ii	33
Tenants COLORADO	20	4	10	2	7	3	4		8	25
White farm operators, total	10, 229	18, 116	8, 742	11, 831	21, 500	9, 121	12, 379	13, 209	2, 808	1, 103
Owners	5, 174 172 4, 883	13, 616 232 4, 268	5, 986 126 2, 630	10, 338 101 1, 392	19, 657 107 1, 736	7, 939 60 1, 122	11,718 47 614	12, 429 87 693	2, 053 57 , 696	728 41 834
Colored farm operators, total	137	198	103	121	139	88	71	48	18	10
Owners Managers Tenants	27 1	87 2	33 70	81	106	49	57	40		2 8
NEW MEXICO	109	109	10	40	33	19	14	8	11	8
White farm operators, total	4, 075 2, 734	7, 191 6, 123	4, 052 3, 411	5, 467 5, 080	11, 178 10, 791	3, 512 3, 316	7, 661 7, 475	9, 611 9, 384	1, 552 1, 329	1, 255 950
Managers Penants	54 1, 287	123 945	51 590	53 334	333	21 175	28 158	41 186	27 196	22 283
Colored form operators total	209	122	308	177	1, 661 1, 652	398	1, 263	854	1, 040	678
Owners	200	115 1 6	307	176	1, 652	394	1, 258	806 48	1,038	516 1 161
ARIZONA	a		1	1	3			213	- 1	101
White farm operators, total	1, 937 1, 376	2, 559 2, 087	1, 550 1, 293	1,865 1,722	3, 121 2, 940	1, 485 1, 322	1,686 1,618	1, 828 1, 574	558 421	433 200
Managers	98 463	2, 087 73 399	64 193	31 112	56 125	33 80	23 45	14 40	49 88	37 130
Colored farm operators, total	230 177	158 115	393 378	101 94	1, 625 1, 619 2	488 465	1, 157 1, 154	272 268	1,480 1,422	45 42
Managers	19	43	0/9	1	1,019	1 2	1, 104	1	1, 422	3

TABLE 18.—FARM OPERATORS BY COLOR AND TENURE, BY YEARS

[Statistics for 1930 relate to April 1, and for 1920 to January 1. Corresponding data for all farm operators in Table 17. "White"

					NUMBER B	REPORTING Y	EARS ON FA	RM		
	ALL FARM OF		to an increase of a decision of the Principle of the State of the State of the State of the State of the State of the State of the State of the State of the State of the State of the State of the State of the State of the State of the State of the State of the State of the State of the State of the State of the State of the State of the State of the State of the State of the State of the State of the State of the State of the State of the State of the State of the State of the State of the State of the State of the State of the State of the State of the State of the State of the State of the State of the State of the State of the State of the State of the State of the State of the State of the State of the State of the State of the State of the State of the State of the State of the State of the State of the State of the State of the State of the State of the State of the State of the State of the State of the State of the State of the State of the State of the State of the State of the State of the State of the State of the State of the State of the State of the State of the State of the State of the State of the State of the State of the State of the State of the State of the State of the State of the State of the State of the State of the State of the State of the State of the State of the State of the State of the State of the State of the State of the State of the State of the State of the State of the State of the State of the State of the State of the State of the State of the State of the State of the State of the State of the State of the State of the State of the State of the State of the State of the State of the State of the State of the State of the State of the State of the State of the State of the State of the State of the State of the State of the State of the State of the State of the State of the State of the State of the State of the State of the State of the State of the State of the State of the State of the State of the State of the State of the State of the State of the State of the Stat			Less tha	n 1 year		1 20	
pryistor or state, color, and tenure			Tot	a.i		1930			1 ye	ar
	1930	1990	1990	1920	Tetal	3 months or less	4 to 11 months	1920	1930	1920
Mountain-Commund UTAH	WHAT Perfectly part for first and approximate the second					- The second second second second second second second second second second second second second second second second second second second second second second second second second second second second second second second second second second second second second second second second second second second second second second second second second second second second second second second second second second second second second second second second second second second second second second second second second second second second second second second second second second second second second second second second second second second second second second second second second second second second second second second second second second second second second second second second second second second second second second second second second second second second second second second second second second second second second second second second second second second second second second second second second second second second second second second second second second second second second second second second second second second second second second second second second second second second second second second second second second second second second second second second second second second second second second second second second second second second second second second second second second second second second second second second second second second second second second second second second second second second second second second second second second second second second second second second second second second second second second second second second second second second second second second second second second second second second second second second second second second second second second second second second second second second second second second second second second second second second second second second second second second second second second second second second second second sec				
White farm operators, total Owners Managers.	28, 591 23, 246 230	25, 2 48 22, 340 293	24, 521 21, 383 205	24, 236 21, 718 267	1, 547 ; 834 34	857 350 20 487	690 484 14 192	1, 019 736 48 235	1, 929 1, 270 21	2, 552 1, 805 58
Tenanto Colored farm operators, total Owners. Managers.	5,115 568 362	2, 613 414 239 3	2, 933 465 263	2, 351 379 217 2	679 27 7	18 3	9 4	6 3	638 28 7	689 48 11
Tenants	206	17-2	202	160	20	15	5	3	21	37
White farm operators, total Owners Managers Temants	3, 191 2, 492 221 418	2, 944 2, 491 167 286	2, 992 2, 381 208 403	2, 501 2, 401 149 251	302 121 54 127	145 53 18 74	157 68 36 53	243 166 29 48	276 154 34 88	271 197 23 51
Colored farm operators, total Owners. Managers. Tenants.	911 275 6 27	919 208 1 10	278 246 6 26	216 206 1 9	18 9 1 8	9 4	9 5 1 3	1 1	17 13	6 5
Pacific Washington										
White farm operators, total Owners. Managers. Temants	60, 555 56, 778 1, 051 11, 726	65, 922 52, 184 1, 159 11, 679	66, 597 54, 328 979 11, 290	63, 882 51, 479 1, 096 11, 307	6, 743 3, 595 234 2, 914	3, 159 1, 397 143 1, 619	3, 584 2, 198 91 1, 295	8, 361 5, 389 330 2, 636	5, 699 3, 402 160 2, 137	6, 912 4, 129 197 2, 586
Colored farm operators, total Owners. Managers Tensnis.	1, 949 810 187 352	1, 206 517 9 740	1, 253 734 179 339	1, 215 485 9 721	90 21 22 47	57 9 20 28	88 12 2 19	98 18 4 71	189 41 34 64	181 36
OREGON	-									
White farm operators, tetal Owners Managers Tenants	84, 470 44, 079 815 9, 576	49, 633 39, 505 908 9, 220	\$3, 345 42, 294 766 9, 285	48, 649 38, 858 856 8, 935	6, 463 3, 341 223 2, 899	2, 425 1, 109 113 1, 203	4, 038 2, 232 110 1, 696	6, 513 3, 972 235 2, 306	5, 027 3, 055 122 1, 850	5, 182 3, 163 188 1, 831
Colored farm operators, total Owners. Managers. Tenants.	693 412 27 214	578 358 8 207	651 418 27 206	546 340 8 198	40 15 4 21	21 6 2 13	19 0 2 8	42 21 3 18	47 18 6 23	63 16 2 45
CALIFORNIA							_			
White farm operators, total Owners Managers. Tenants	130, 204 101, 989 5, 886 22, 329	111, 184 86, 337 4, 800 20, 047	122, 993 96, 272 5, 349 21, 381	108, 558 84, 739 4, 526 19, 287	18, 045 6, 054 1, 056 5, 935	5, 225 2, 141 454 2, 630	7, 820 3, 913 602 3, 305	16, 397 10, 251 1, 148 4, 998	11, 771 6, 556 873 4, 342	12, 422 7, 830 751 3, 841
Colored farm operators, total	5,472	8, 486 1, 243 149 5, 094	5, 040 1, 352 1, 779 1, 909	6, 271 1, 216 143 4, 912	829 104 324 401	314 47 92 175	515 57 232 226	1, 075 99 37 939	888 105 311 417	1, 148 105 28 "1, 015

ON FARM, BY DIVISIONS AND STATES: 1930 AND 1920-Continued

includes Mexicans and Hindus. "Colored" includes Negroes, Indians, Chinese, Japanese, and all other nonwhite races]

			NUMBER REI	PORTING YEA	RS ON FARM	-continued				
	9 to 4					10 years	and over		NUMBEI REPORTING ON FA	YEARS
DIVISION OR STATE, COLOR, AND TENURE	2 to 4 s	years	5 to 9	years		1930				
	1930	1920	1930	1920	Total	10 to 14 years	15 years and over	1920	1930	1920
MOUNTAIN—Continued UTAH										
White farm operators, total Owners. Managers. Tenants	3, 636 2, 792 58 786	4, 974 4, 114 78 782	3, 950 3, 459 41 450	4,798 4,368 47 383	13, 459 13, 028 51 380	4, 38 6 4, 152 18 216	9,073 5,876 33 164	10, 993 10, 695 36 262	2,070 1,863 25 182	912 622 26 264
Colored farm operators, total. Owners	97 40	134 46 2 86	119 66	86 55	194 143	77 51	117 92	105 102	103 99	35 22 1 12
NEVADA	87	86	.53	31	51	26	25	3	4	12
White farm operators, total Owners Managers	474 331 45 98	725 588 43 97	487 406 27 54	713 653 28 32	1, 453 1, 369 48 36	559 519 19 21	894 850 29 15	846 797 26 23	199 111 13 15	143 90 18 35
Colored farm operators, total Owners. Managers. Tenants	36 29 2 5	64 56 1	40 35 1	65 65	167 160 2 5	56 53 2	111 107	80 79	33 32	8 2
Расине							1	•	•	1
WASHINGTON							·			
White farm operators, total	10, 809 7, 928 226 2, 655	13, 856 9, 782 263 3, 791	13, 246 11, 071 178 1, 997	13, 841 11, 637 175 1, 529	30, 100 28, 332 181 1, 587	11, 355 10, 329 81 945	18, 745 18, 003 100 642	21, 432 20, 542 125 765	2, 958 2, 450 72 436	1, 140 705 63 372
Colored farm operators, total	227 82 52 93	372 76 2 294	201 104 30 67	275 119 3 153	595 486 41 68	218 155 26 27	377 331 15 31	294 236 58	97 76 8 13	51 32 19
OREGON					Ì					
White farm operators, total Owners. Managers Tenants Tenants	8, 270 6, 042 168 2, 060	10, 296 7, 287 207 2, 802	9,664 8,129 115 1,420	10,651 9,186 165 1,300	22, 921 21, 727 138 1, 056	8, 303 7, 632 67 604	14, 618 14, 095 71 452	16, 057 15, 250 111 696	2, 125 1, 785 49 291	984 647 52 285
Calored farm operators, total	90 36 9 45	127 52 1 74	145 71 1 73	117 76 1 40	329 278 7 44	118 86 4 28	211 192 3 16	197 175 1 21	32 24 8	27 18
CALIFORNIA										·
White farm operators, total Owners. Managers. Tenants	20, 948 14, 582 1, 294 5, 072	24, 464 17, 488 1, 205 5, 771	25, 628 21, 165 1, 047 3, 411	23, 863 20, 205 802 2, 856	51, 606 47, 915 1, 070 2, 621	21, 302 19, 265 535 1, 502	30, 304 28, 650 535 1, 119	31, 406 28, 965 620 1, 821	7, 211 5, 717 546 948	2, 632 1, 598 274 760
Colored farm operators, total	1, 292 174 511 607	2,259 239 33 1,987	875 212 342 321	1,018 290 33 695	1, 211 757 291 163	508 220 189 99	703 537 102 64	771 483 12 276	432 165 103 164	215 27 6 182

TABLE 19.—PER CENT DISTRIBUTION OF FARM OPERATORS BY COLOR AND TENURE, BY YEARS ON FARM; DIVISIONS AND STATES:

[Statistics for 1930 relate to April 1, and for 1925 and 1920 to January 1. All percentages based on figures in Tables 17 and 18. See notes

		- Annexamen				P	EE CE	NT DIST	Ributi	ON OF	TENUI	EE CLAS	srs, n	Y TERM	OF 00	CUPAN	ICY					
			Leas	than 1	year		TO SERVE PORTON		<u> </u>	***********							10) years	and o	ver		
	DIVISION OR STATE, COLOR, AND TENURE		1930					1 year		2 t	o 4 yes	ırs	5 t	0 9 yea	rs		Total			0 14 Brs	15 ye	ears over
		Total	a mos. or less	to li mos.	1925	1920	1930	1925	1920	1930	1925	1920	1930	1925	1920	1930	1925	1920	1930	1925	1930	1925
1	UNITED STATES									[1								
1 2 3 4	All farm operators Owners	16.7 5.3 24.1 31.5	2.8 13.7	4.9 2.4 10.4 8.1	29, 8	10. 6 5. 7 22. 4 18. 4	11.4 5.4 16.7 19.2	8. 7 4. 4 14. 8 15. 3	14, 4 7, 9 19, 3 25, 0	16, 8 11, 9 23, 4 23, 0	25.6	28.0	17, 3	19. 5 23. 7 16. 4 13. 1	17. 4 19. 2 16. 3 14. 6	18, 4	48, 2 13, 5	50.0 14.1	18, 2 18, 2 8, 9 6, 7	8. 5 11. 8 5. 5 8. 4	42, 6 9, 5	36.4 8.0
5	White farm operators,	15. 8	10.6	4.9		10, 8	10. 5		13, 4	15.9		21. 2	15, 7		17, 8	42, 3		37, 2	13. 9		28. 4	
6 7 8	total	5, 3 24, 4 32, 5	2.8 14.0	2. 5 10. 4		5, 9 22, 6 19, 6	5. 4 16. 7		8. 0 19. 2 25. 2	11.9 23.2		17, 1 27, 8 30, 1	16. 7 17. 2		19. 2 16. 8 14. 7	60.6 18.4		49.8	18, 2 8, 8		42.4 9.7	
9 10 11 12	Colored farm operators, total Owners Managers Tenants	23, 3 4, 2 19, 1 28, 6	2.9 8.3	1, 2 10, 8 6, 1		12.3 2.9 16.5 15.4	4.7 17.2		20. 3 7. 5 20. 9 24. 6	11.7 27.1		29. 7 17. 1 31. 8 33. 9	15, 5 18, 3		15. 4 18. 7 17. 1 14. 3	28. 7 63. 8 18. 2 12. 6		22. 4 53. 8 13. 7 11. 8	10.9		14. 9 46. 1 7. 3 6. 2	
1	GEOGRAPHIC DIVISIONS]				
13 14 15 16	NEW ENGLAND All farm operators Owners Managers Tenants	4.2	1.4 1.0 4.4 5.6	3. 2 9. 4	6. 6 5. 2 16. 5 27. 2	6.7 5.5 14.8 17.1	12.6	4.7 11.8	5, 3	10. 7 20. 3	17. 7	14, 4 26, 7	19.3 22.0	20. 9 21. 2 20. 5 16. 4	20.3	60.9 31.3	51.1 25.6	56, 4 25, 3	16. 4 16. 9 12. 6 10. 3	10. 6 10. 9 9. 2 5. 3	41. 4 44. 0 18. 8 11. 8	38. 1 40. 2 16. 3 8. 2
	MIDDLE ATLANTIC																					
17 18 19 20	All farm operators Owners Managers Tenants	4.3 19.3	1.9 11.2	3. 1 2. 4 8. 2 6. 4	9, 5 6, 0 24, 5 26, 4	7. 1 5. 1 17. 1 13. 7	16, 7	5.0 14.0		11. 4 22. 1	20. 9 19. 4 24. 7 28. 6	14.7	19. 4 17. 7	20.9 21.5 18.9 17.6	19. 2 19. 4 19. 1 18. 6	24. 2	48.1 17.9	46. 3 54. 8 18. 9 17. 1	16. 2 17. 3 10. 7 10. 6	10. 2 11. 1 7. 1 5. 4	\$7. 8 42. 6 13, 6 10, 1	36, 9
	EAST NORTH CENTRAL																					
21 22 23 24	All farm operators. Owners Managers Tenants	4.4	2.3 15.9	2. 1 10. 5	91.9	7. 3 5. 2 23. 0 11. 8	17.8	4.1 16.5	20.7	23.4	16. 7	15.4 28.4	15. 4 15. 4	21.7 22.9 15.4 18.7	19. 2 18. 9 15. 2 20. 2	65. 2 17. 1	51, 3 11, 1	53.8 12.7	16. 2 18. 4 8. 0 10. 8	12.0 4.3	9, 1	39.4 6.8
	WEST NORTH CENTRAL																			•		
25 26 27 28	All farm operators Owners Managers Tenants	19.3 4.7 33.7 23.1	23, 1	1. 8 10. 6	18.8 4.5 40.1 28.5	30. 5	17. 3	3.7 16.7	12. 8 7. 6 23. 3 22. 4	10.8 22.2	15.7 22.2	16.3 25.2	14.1	11.8	18. 6 19. 2 11. 7 17. 8	65.7 13.4	51.3 9.1	51.5 9.3	6.2	9. 4 12. 7 3. 9 4. 3	7.2	38. 6 5. 2
29	SOUTH ATLANTIC All farm operators	18,7	14. 5		21, 2	11.1	16.0			10.0		,,,			10.0						05.0	
30 31 32	Owners Managers Tenants	4.6	2.8 10.4	1.8 7.8	6. 1 25. 5	4.3 16.8	5. 0 15. 8	4. 1 13. 7	7. 4 18. 4	11. 4 25. 8	90. 6 17. 0 27. 7 25. 1	30.5	201.9	18.9	16. 0 17. 9 19. 4 13. 6	62, 3 19, 3	81. 9 50. 9 14. 2 8. 4	14.9	11. 6 17. 2 10. 1 5. 8	7.7 11.4 5.9 3.2	25, 6 45, 1 9, 2 5, 6	8.8
23	White farm operators,	17.6	13. 2				11. 2			15.4	19. 8	19.8	15.0	18, 8	16. 2	40.8	35. 5	39. B	12. 3	8.4	28, 5	27. 2
34 35 36	Owners. Managers Tenants	4.8 18.1 37.3	2.9 10.1 29.2	7.9	6, 2 25, 2 41, 4	4.6 17.1 21.8	5, 1 15, 7 20, 4	13.7	18.1	26.0	17.3	15, 8 30, 5	17. 1 21. 1	21.9 19.0	17. 7 19. 5	19, 2	50.3 14.3 7.4	39. 8 54. 9 14. 9 10. 0	17.0 10.0 5.1	11, 2 5, 9 2, 9	44. 4 9. 1 4. 6	39. 1 8. 3 4. 5
38 39 40	Colored farm operators, total Owners. Managers Tenants EAST SOUTH CENTRAL	3.5 20.1	2.5 15.0	1.0 5.1	5.6 28,9	2.7 14.4	4, 1 18, 4	2.9 12.9	6.8 21.5	10.3 22.8	15.5 26.6	16. 1 31. 1	15.0 16.8	21.9 17.5	18. 7 18. 0	67.0 21.9	54, 0 14, 0	55, 7 15, 1	9. 7 18. 0 12. 2 6. 7	6, 2 12, 1 5, 8 3, 6	49.0	16. 8 41. 9 8. 1 6. 0
41 42 43 44	All farm operators Owners. Managers Tenants	6.1 22.4	13.6	2.5 8.8	7. 3 25. 3	6, 1 17, 8	6. 1 16. 4	4. 7 13. 5	10.1 20.8	13.2	18.3 28.0	16, 6 30, 8	14. 3 17. 4 18. 8 11. 9	22. 9	17. 2 16. 6	57.1 19.3	46. 8 15. 5	49.9 14.0	10, 5 17, 4 10, 5 5, 1	10. 6 6. 6	8.7	20.4 36.2 8.9 4.6
45 46 47	White farm operators, total Owners Managers	6.3	3.7	2.7	7.3	6, 5	6, 2	4.9	10.4	13. 3	18.4	20, 5 16, 7	14.0	17, 5 23, 1	14. 8 17. 2	34, 5 56, 6	30.7		II			23. 4 35. 7 8. 4 3. 1
48	Tenants	22.8 41.8			25. 6 46. 1	18.3 24.4	16. 6 21. 7	13. 4 17. 7		23, 2 20, 3	27. 9 22. 7	30. 5 26. 7	18. 6 9. 6	18, 3 8, 3	16. 6 10. 4	18.8	14, 9	13, 7 7, 8	10. 3 3. 7	6.5 2.1	8. 5 2. 9	8.4 3.1
49 50 51 52	Colored farm operators, total. Owners. Managers Tenants	4.3	3. 1 10. 4	1.2 5,2	30. 2 6. 7 20. 8 35. 1	3.0 13.7	4. 9 12. 7	3. 1 15. 0	8. 2 20. 8	13. 2 18. 7	17.0 29.2	16, 0 33, 4	16.5 23.9	21, 2 12, 5	17. 9 16. 3	61. (29. 1	52.6	20.9 55.0 16.1	8, 5 17, 3 14, 9	4.7 11.1 7.5 3.8	12, 2 43, 7 14, 2 6, 4	12.4 41.0 15.0 6.4

¹ See text discussion.

AND PER CENT DISTRIBUTION OF FARM OPERATORS, BY YEARS ON FARM, BY COLOR AND TENURE; BY 1930, 1925, AND 1920

									PE	R CE	T DIS	TRIBU						s, by 1					ites on	***				***********		Ī
A	ll far	m	R	eporti	ing		Less 1	than :	1 year													10 ye	ars an	d ove	r					
0]	perato	ors	year	total			1930					1 yea	r	21	to 4 ye	ars	51	to 9 ye	ears		Tota	1		o 14 ars		ears over		repo rs on		
1930	1925	1920	1930	1925	1920	To- tal	mos, or less	to 11 mos.		1920	1950	1925	1920	1980	1925	1920	1930	1925	1920	1930	1925	1920	1930	1925	1930	1925	1930	1925	1920	
100. 0 56. 7 0. 9 42, 4	100. 0 60. 7 0. 6 38, 6	100, 0 60, 9 1, 1 38, 1	100, 0 56, 3 0, 9 42, 8	100. 0 60. 8 0. 6 38. 6	100.0 61.7 1.0 37.2	100. 0 17. 8 1, 3 80. 9	100, 0 13, 6 1, 0 85, 4	100. 0 27. 7 1. 8 70. 4	100, 0 20, 3 1, 0 78, 6	100. 0 33. 2 2. 2 64. 6	100, 0 26, 6 1, 3 72, 1	100. 0 30. 9 1. 1 68. 0	100. 0 34. 0 1. 4 64. 6	100. 0 40. 1 1. 2 58. 7	100. 0 51. 3 0. 8 48. 0	100.0 47.0 1.3 51.7	100. 0 60. 4 1. 0 38. 6	100. 0 73. 6 0. 5 25, 9	100, 0 68, 0 1, 0 31, 1	100. 0 86. 4 0. 4 13. 2	100. 0 90. 2 0. 3 9. 5	100. 0 88. 1 0. 4 11. 5	100.0 77.6 0.6 21.8	100. 0 84. 3 0. 4 15. 2	100.0 90.8 0.8 8.9	92.3	66.2 1.4	57.8 1.0	100. 0 36. 2 2. 0 61. 8	2 3
62.6 1.0		1.2	62, 3 1, 0		100.0 67.9 1.2 30.9		16.6 1.3	31.7 2.0		38, 7 2, 5			100, 0 40, 3 1, 7 58, 0	100. 0 46. 8 1. 4 51. 8		100.0 54.7 1.5 43.8	1.0		73.4	0.4		100. 0 90. 9 0. 4 8. 7	100. 0 81. 4 0. 6 18. 0		92.9		1.6		2.5	6
100. 0 22. 1 0. 3 77. 5		100. 0 24. 0 0. 2 75. 2	100. 0 21. 6 0. 3 78. 0		100. 0 25. 2 0. 2 74. 6		0.2	0.7		100.0 5.9 0.3 93.8	0.3		9.3	11.6 0.4		14.5 0.2	100. 0 23. 2 0. 4 76. 3		100.0 30.6 0.3 69.2	58. 2 0, 3		100.0 60.6 0.1 39.3	100.0 43.1 0.4 56.4		100.0 67.2 0.2 32.6		100. 0 34. 8 0. 5 64. 7		100, 0 14, 1 0, 3 85, 6	10
100. 0 91. 3 2. 4 6. 3	100. 0 92, 9 1, 5 5, 6	100. 0 89. 5 8, 1 7, 4	100. 0 91. 3 2. 3 6. 4	100. 0 92. 9 1. 5 5. 6	100. 0 89. 8 3. 0 7. 2	100. 0 70. 9 5. 8 23. 2	100, 0 66, 3 7, 4 26, 3	100. 0 72. 5 5. 3 22. 2	100. 0 73. 3 3. 8 22. 9	100. 0 74. 7 6. 6 18. 7	100, 0 76, 2 5, 0 18, 8	100. 0 80. 5 3. 3 16. 2	100. 0 73. 5 6. 0 20. 6	100. 0 83. 7 4. 0 12. 3	100. 0 89. 7 2. 1 8. 1	100. 0 81. 8 5. 0 13. 2	100. 0 91. 2 2. 6 6. 2	100. 0 94. 2 1. 5 4. 4	100. 0 89. 7 3. 3 7. 0	100. 0 96. 3 1. 3 2. 4	100.0 97.7 0.8 1.5	100, 0 96, 1 1, 4 2, 4	100.0 94.2 1.8 4.0	100. 0 95. 9 1. 3 2. 8	100. 0 97. 1 1. 0 1. 8	100. 0 98. 2 0. 7 1. 2	100. 0 92. 0 3. 1 4. 8	100, 0 91, 3 2, 8 5, 9	100, 0 77, 8 7, 0 15, 2	13 14 15 16
100. 0 83. 6 1. 7 14. 7	100. 0 83. 1 1. 1 15. 8	100. 0 76. 9 2. 3 20. 7	100. 0 83. 5 1. 7 14. 8	100, 0 83, 1 1, 1 15, 8	100. 0 77. 3 2. 8 20. 5	100. 0 52. 9 4. 7 42. 4	100. 0 43. 2 4. 9 51. 8	100, 0 64, 8 4, 4 30, 8	100. 0 53. 0 2. 8 44. 3	100. 0 55. 2 5. 4 39. 4	100, 0 59, 6 4, 0 36, 3	100. 0 62. 8 2. 3 34. 9	100. 0 51. 6 4. 1 44. 2	100, 0 70, 9 2, 7 26, 4	100. 0 77. 1 1. 3 21. 7	100. 0 61. 8 3. 5 34. 7	100. 0 83. 9 1. 5 14. 6	100. 0 85. 7 1. 0 13. 3	100.0 77.9 2.2 19.8	100.0 93.5 0.8 5.7	100. 0 94. 7 0. 5 4. 8	100.0 91.5 0.9 7.6	100.0 89.2 1.1 9.7	100, 0 90, 9 0, 7 8, 4	100, 0 95, 4 0, 6 4, 0	100. 0 96. 0 0. 4 3. 7	100. 0 85. 9 2. 5 11. 7	100. 0 83. 4 1. 2 15. 4	100. 0 64, 2 4, 8 30. 9	17 18 19 20
100. 0 71. 8 0. 9 27. 8	0.6	1, 2	0. 9				100. 0 26. 5 2. 3 71. 3	100. 0 48. 4 3. 0 48. 6	100. 0 35. 3 1. 9 62. 9	100. 0 51. 1 3, 8 45, 1	100. 0 41. 1 2. 0 57. 0	100. 0 43. 5 1. 5 55. 0	100. 0 45. 3 2. 4 52. 4	100. 0 52. 4 1. 4 46. 1	100. 0 61. 9 0. 8 37. 3	100, 0 54, 4 1, 7 43, 9	100. 0 68. 3 0. 8 30. 8	100. 0 77. 1 0. 4 22. 4	100.0 69.9 0.9 29.1	100.0 89.0 0.3 10.7	100,0 91.7 0.2 8.1	100. 0 88. 9 0. 4 10. 7	100.0 81.1 0.4 18.4	100, 0 85, 1 0, 3 14, 7	100.0 92.6 0.2 7.2	100. 0 93. 9 0. 1 6. 0	100, 0 78, 0 1, 1 20, 8	76. 4 1. 1	100. 0 53. 9 4. 1 42. 0	22 23
100.0 59 £ 0.7 39.9	100. 0 61. 7 0. 5 37. 8	100.0 64.8 1.0 34.2	100. 0 59. 1 0. 7 40. 2	100. 0 61. 7 0. 5 37. 8	100. 0 65. 2 0. 9 33. 9	100. 0 22. 5 1. 8 75. 7	100. 0 18. 7 1. 7 79. 6	100. 0 32. 6 2. 1 65. 3	100. 0 20. 3 1. 4 78. 2	100. 0 39. 7 3. 2 57. 1	100.0 20.0 1.2 69.8	100. 0 27. 5 1. 0 71. 5	100. 0 38. 9 1. 7 59. 4	100. 0 38. 7 0. 9 60. 4	100. 0 46. 0 0. 5 53. 5	100.0 47.8 1.1 51.1	100. 0 52. 7 0. 6 46. 8	100, 0 69, 6 0, 3 30, 1	100, 0 67, 0 0, 6 32, 4	100. 0 85. 0 02 14. 8	100, 0 90, 6 0, 1 9, 3	100, 0 89, 5 0, 2 10, 2	100. 0 73. 7 0. 8 26. 0	100, 0 82, 8 0, 2 17, 0	100. 6 90. 8 0. 2 9. 0	100, 0 93, 5 0, 1 6, 4	100.0 67.3 1.0 81.7	100, 0 04, 3 0, 8 34, 9	100, 0 48, 4 3, 4 48, 2	25 26 27 28
48, 1	44.5	46.8	48.7	44, 4	45. 5	86.7	100. 0 9. 8 0. 6 89. 6		0.7	1.0	100. 0 20. 4 1. 0 78. 6	100, 0 25, 9 0, 9 73, 2	100. 0 25. 4 1. 0 73. 7	100. 0 34. 2 1. 3 64. 5	100. 0 45. 3 0. 7 53. 9	100, 0 36, 6 1, 1 62, 3	100.0 56.5 1.1 42.3	0.6	100, 0 60, 2 1, 0 38, 8	100, 0 84, 6 0, 4 14, 9	100.0 88.0 0.2 11.7	100.0 85.2 0.4 14.4	100. 0 75. 0 0. 7 24. 3	0.4	100.0 89.0 0.3 10.7	0.24	100.0 62.0 1.6 36.4	0.6	1.3	81
60, 4 1, 1 38, 4	65. 5 0. 7 33. 8	l i	60. 0 1. 1 38. 9	65. 5 0. 7 33. 8	66.4 1,1 32.5	16, 4 1, 1 82, 4	0. 8 86. 2	1.9 71.2	1, 0 76, 6	1.8 68.6	1, 5 71. 0	1. 2 63. 9	30. 2 1. 4 62. 4	45.1 1.8 53.0	1.0 41.8	51. 2 1. 7 47. 1	68. 2 1. 5 30. 3	78. 4 0. 8 20. 9	72.8 1.8 25.9	90, 2 0, 5 9, 3	92.7 0.3 7.0	91. 5 0. 4 8. 1	100.0 53.0 0.9 16.2	87.6 0,5 11,9	93.4 0.3 6,3	94, 2 0, 2 5, 5	69. 9 1. 9 28. 2	05. 4 0. 7 88. 8	35.8 1.9 62.3	34 35 36
100. 0 27. 0 0. 2 72. 9	100, 0 29, 8 0, 1 70, 1	100, 0 26, 7 0, 2 73, 0	100. 0 26. 7 0. 2 73. 1	100. 0 30. 0 0, 1 69. 9	100. 0 27. 6 0. 2 72. 2	100. 0 4. 3 0. 1 95. 5	100, 0 3, 8 0, 1 96, 1	100. 0 6. 8 0. 2 92. 9	100, 0 6, 0 0, 1 93, 9	100. 0 5. 8 0. 3 93. 9	100. 0 7. 3 0. 2 92. 5	100. 0 8. 7 0. 2 91. 1	100. 0 9. 6 0. 3 90. 1	100, 0 13, 5 0, 2 86, 3	100, 0 20, 4 0, 1 79, 4	100, 0 15, 6 0, 3 84, 1	100. 0 27. 0 0. 2 72. 8	100. 0 41. 3 0. 1 58. 6	100. 0 33. 3 0. 3 66. 4	100. 0 64, 1 0. 1 35. 8	100.0 70.6 0.1 29.3	100, 0 63, 9 0, 2 35, 9	100, 0 49, 5 0, 2 50, 8	100, 0 59, 1 0, 1 40, 8	100.0 71.9 0.1 28.0	100. 0 74. 8 0. 1 25. 1	100. 0 34. 7 0. 3 65. 1	100, 0 24, 1 0, 2 75, 7	100. 0 13. 2 0. 3 86. 5	87 38 39 40
. 1		1 1	1 .	i ·		11 1	1 1		í . I	1					1								100.0 72.2 0.3 27.6				-			
- 1) I	ŀ		{	ll i	1 1		1 1					1	I		ľ						100. 0 85. 2 0. 8 14. 4			1	! 1			
15. 8 (3) 84. 2	100. 0 17. 2 (1) 82. 8 Less t	100. 0 18. 1 0. 1 81. 8 han o	100. 0 15. 0 (2) 84. 4 ne-ter	100. 0 17. 5 (2) 82. 5 th of	100. 0 18. 6 0. 1 81. 2 1 per	100. 0 2. 9 (2) 97. 0 cent.	100. 0 2. 7 (3) 97. 2	3.6 (³) 96.3	100. 0 3. 9 (³) 96. 1	100, 0 4, 5 0, 1 95, 3	100, 0 4, 4 (²) 95, 6	100. 0 4. 6 0. 1 95. 4	100. 0 7. 3 0. 1 92. 5	100. 0 8. 6 (2) 91. 3	100, 0 11, 4 0, 1 88, 5	9, 7 0, 1 90, 1	100. 0 17. 1 0. 1 82. 8	100. 0 24. 9 (²) 75. 1	100. 0 21. 7 0. 1 78. 1	100, 0 46, 0 0, 1 53, 9	100.0 53.1 0.1 46.8	100. 0 49. 0 0. 1 50. 9	100.0 31.9 0.1 68.0	100. 0 41. 5 0, 1 58. 5	100. 0 55. 8 (²) 44. 2	100. 0 57. 5 0. 1 42. 5	100. 0 20. 6 0. 1 79. 3	100. 0 10. 7 (²) 89. 3	100, 0 8, 3 0, 2 91, 5	49 50 51 52

AGRICULTURE

Table 19.—PER CENT DISTRIBUTION OF FARM OPERATORS BY COLOR AND TENURE, BY YEARS ON FARM; DIVISIONS AND STATES,

(Statistics for 1930 relate to April 1, and for 1925 and 1920 to January 1. All percentages based on figures in Tables 17 and 18. See notes

			g rahkonne winagyrin maar oo kistiin mys hou	nan in ana til Promor som ton Harrist Sagnifer i nag a ya nin	ng galandin dalam saga		er ce	er dist	rib ut	ION OF	TENUI	RE CLA	sses, b	Y TERI	d OF O	CCUPAN	YCY			***************************************	- Translation	
			Less	than 1	year		and more than	have the responsable				************					10	years	and o	ver		
	Division or STATE, Color, And Tenure	bitted angere (Milya), grabajus	1930	magayanag a lg mi dippy, g _{ala} gin di	to the section of the	Tillian - Vitabili		l year		2 t	o 4 yes	ırs	5 t	o 9 yea	ırs		Total		10 t	o 14 ars	15 y and	ears over
•		Total	3 mos. or less	4 to 11 mos.	1925	1920	1930	1925	1920	1939	1925	1920	1930	1925	1920	1930	1925	1920	1930	1925	1930	1925
	GEOGRAPHIC DIVI- SIONS—Continued																					
	West South Crutral																					
1 2 3 4	All farm operators Owners Managers Tenants	26. 7 7. 3 32. 5 38. 0	4. 1 17. 4	3. 2 15. 1	9.9 35.2	6. 7 24. 6	6. S 13. Z	11, 0 5, 0 13, 8 15, 2	22.0	13. 9 23. 1	17. 6 24. 1	21. 1 29. 1	17. 3 13. 6	24. 5 14. 6	18. 7 13. 8	54.7 12.6	43, 1 12, 3	10. 5	6.2	10.9	16. 0 37. 2 6. 3 3. 7	32. 2 8. 0
5 6 7	White farm operators, total Owners. Managers. Tenants	26. 7 7. 6 32. 8 40. 7	17. 8 4. 2 17. 5 28. 0	3. 5 15. 3	10. 2 35. 4	7. 2 25. 1	7, 0 18, 4	16.7 5.2 13.9 15.4	19. 1 10. 8 21. 7 29. 0	14. 0 22. 9	20. 3 17. 9 23. 8 22, 3	21. 2 28. 7	13. 8 17. 6 13. 5 11. 0	24.7 14.7	14. 8 18. 6 13. 9 10. 2	12, 5	42.0 12.2	42.1	17. 5 6. 2	10.8 4.3	36. 2	7. 9
9 10 11 12	Colored farm operators, total Owners Managers Tenants	26. 7 5. 1 26. 3 31. 8	20. 2 3. 5 14. 6 24. 1	1. 6 11, 6	8. 1 31. 5	3. 0 17. 9	5. 3 11. 6		21, 9 8, 5 26, 2 26, 6	21.7 12.7 28.3	22.7 14.8 30.6	31, 1 20, 1 32, 9	13. 8 15. 1 18. 2	22.6 12.1	14. 9 19. 0 13. 5 13. 4	61. 8 15. 7	16. 9 51. 2 14. 5	20. 1	8, 0 17, 6	4.6 11.2	12.7	12, 3 40, 0 9, 7
13 14 15 16	Mountain All farm operators Owners Managers Tenants	6. 6 27. 6	15. 3	3. 3 12. 2	5. 5 34. 9	5. 9 28. 6	6. 8 17. 1	7, 8 4, 2 13, 1 17, 7	12, 1 8, 5 20, 5 31, 3	14, I 21, 8	16.8 23.4	27. 2 27. 7	15. 9 16. 8	32.3 14.7	27. 0 13. 6	56. 6 16. 7	41. 1 13. 9	31. 4 9. 6	20.0	16, 0 5, 2	36.6	19, 8 25, 1 8, 7 2, 0
20	Pacific	20. 3	.4440.1	0.2	31.1	AG, U	20.2	17. 1	61.0	240.50	20.2	D4. 8	10. 9	11, 0	11.0	5 , 0	4. (0, 4	0.4	2.7	3.8	2,0
17 18 19 20	All farm operators Owners Managers Tenants	19. 9 6. 7 20. 5 27. 5	4. 5 2. 4 9. 1 12. 8	4.3 11.5	12.0 7.3 28.5 33.1	11, 2 26, 6	9,4 6.7 16.6 19,9	8, 1 5, 9 15, 3 18, 0	11, 3 8, 6 16, 8 20, 9	14. 8 24. 9	24. 4 28. 0	19.7 25.8	20. 9 18. 9	26. 2 16. 6	17, 8	50, 9 19, 1	36. 2 11. 6	37. 1 13. 1	16.8 19.3 9.9 7.2	12. 5 5. 5		23. 6 6. 1
	NEW ENGLAND MAINE																					
21 22 23 24	All farm operators Owners Managers Tenants	4.0	4.3	3.1	4.6 20.8	4, 4 18, 3	4, 4 16, 5	4.6 4.2 12.5 15.3	5, 5 4, 8 13, 1 19, 4	10. 3 20. 4	16.4 27.3	13. 5 30. 0	17. 1 20. 4	19.8 20.8	16. 5		55. 1 18. 7	60. 6 22. 1	15. 9 11. 7	10. 7 6. 5	48. 1 48. 2 14. 8 10. 7	44.4 12.2
98	NEW HAMPSHIRE																					
25 26 27 28	All farm operators Owners Managers Tenants VERMONT	5. 3 4. 4 11. 7 18. 6	1.8	4.3 3.5 9.0 15.1	5.1 14.4	5. 5 13. 2	12.3	5.4 4.7 12.4 17.3	6. 2 5. 2 13. 6 19. 0	10. 8 18. 1	17.8 26.1	14. 1 27. 6	18.4 23.2	20.8 23.5	17. 7 19. 8	34. 6	51. 6 23. 5	57. 5 25. 8	17.0	10. 5 8. 5	42.3 44.6 19.0 13.2	41.2 15.0
29 30 31 32	All farm operators Owners Managers Tenants	8, 7 6, 1 23, 1 20, 1	1.3	6, 4 4, 8 16, 0 19, 2	6.1	24. 8	5. 9 15. 7	6, 6 5, 3 20, 5 17, 9	8. 2 6. 4 15. 4 20. 9	11, 6	18, 8 18, 0 24, 9 26, 1	17. 0	19.2	24. 8 16. 5	19. 8 15. 8	57. 1 19. 5	46. 3 12. 1	49, 2 17, 6	18, 0 10, 2	11, 3 5, 7	39. 1 9. 8	35. 1 6. 4
	MASSACHUSETTS																		J		"-	0.0
33 34 35 36	All farm operators Owners Managers Tenants	4. 0 3. 3 30. 5 11. 7	1. 1 0. 8 3. 9 3. 5	3.0 2.5 6.5 8.1	6.7 5.4 12.7 28.3	5. 2 12. 4	5. 5 4. 8 9. 8 14. 6	5.7 5.1 8.4 14.3	6. 2 5. 2 11. 8 15. 5	11. 9 10. 8 19. 8 23. 2	19, 1 18, 6 23, 3 26, 7	16. 1 14. 5 24. 5 81. 0	21.7 21.7 22.1 22.0	21. 5 22. 7	20. 0 19. 9 23. 3 19. 0	59. 4 37. 8	49.4	55, 2 28, 0	16. 3 16. 7 13. 3 11. 8	11. 8 12. 1	42.7 24.5	38. 1 20. 9
37 38 39 40	RHODE ISLAND All farm operators Owners Managers Temants	8. 4 2. 7 7. 6 7. 8	1. 1 0. 9 3. 3 2. 0	1.8 4.3	6. 9 4. 6 11. 4 15. 9	4.1 2.0 7.1 9.3	4. 8 2. 8 13. 0 9. 8	5. 9 4. 3 15. 3 12. 3	6, 1 4, 1 15, 7 13, 6	12. 1 9. 8 13. 0 27. 6	20. 0 17. 8 29. 5 31. 5	12.7	22. 6 22. 1 25. 0 25. 6	18 7	19. 1 18. 6 21. 7 20. 8	57. 0 61. 7 41. 3 29. 8	54. 6 23. 9	54. 6 61. 7 29. 3 26. 0	15, 9 16, 3 15, 2 13, 0	9.8 10.4 6.8 7.8	41. 1 45. 4 26. 1 16. 8	89. 1 44. 8 17. 0 11. 8
41 42 43 44	CONNECTICUT All farm operators Owners. Managers Tenants	4.4 3.5 11.5 13.3	4. 5	6.9	8. 7 5. 5 17. 4 20. 6	6, 7 5, 8 12, 9 13, 8	& 8 4. 4 11. 3 14. 1	5.6 4.9 11.3 14.7	6.8 5.6 12.4 17.3	10.2	20, 2 19, 3 27, 8 30, 1	15, 8 13, 8 27, 2 30, 8	21. 6 21. 4 25. 7 23. 3	21. 8 17. 8	20. 9	30. 8	49.1	51. 0 55. 3 26. 5 19. 9	17, 4 17, 8 11, 7 13, 6	10. 5 10. 9 8. 9 5. 8	40, 1 42, 6 19, 2 14, 4	35.9 38.2 16.8 9.4
	Middle Atlantic NEW YORK																	, 7				7 301
45 46 47 48	All farm operators Owners	7. 1 4. 7 19. 3 21, 3	1. 9 10. 1	2. 8 9. 2	9. 4 6. 2 22. 4 28. 1	7. 6 5. 6 17. 6 14. 6	6, 8 5, 1 16, 3 17, 4	6, 5 5, 6 12, 3 14, 9	8, 8 6, 0 15, 6 20, 4	11, 1 21, 5	24.7	27. 8	18. 8 18. 9 17. 5 17. 8	20. 9 21. 6 19. 0 17. 0	19, 4 19, 8 18, 8 18, 0	25.4	42.6 47.8 21.5 13.3	46, 1 53, 8 20, 8 16, 8	16. 2 17. 3 11. 4 10. 2	10. 4 11. 2 7. 5 5. 6	88, 1 42, 9 14, 0 10, 6	82.2

AGE, YEARS ON FARM, AND DAYS OF OTHER OCCUPATION

AND PER CENT DISTRIBUTION OF FARM OPERATORS, BY YEARS ON FARM, BY COLOR AND TENURE; BY 1930, 1925, AND 1920—Continued

			1			1					R CEN	T DIST	MIBU.	HON (JF DOX	UPAN	UT UE		, BY T	THE UT										
A. op	ll fari erato	n rs	R year	oport s on tota	farm,	-	Less than 1 year			1	l year		2 to	4 y61	ars	5 te	9 ye	ars		Total	10 yea	10 t	o 14	15 y	cars		repor s ou (
						- - -	1	a nos.	4 to	1925	1920	T000	1005	1000			1000	1000	1005	1600			1920	уе 1930			1925	toan	1925	1990
980	1925	1920	1930	1920	1920		al	or (nos.			1930	1925	1920	1880	1925	1920	1890	1925	1920		1923	1920	1000	1020	1500			1020	
37. 2 0. 5	100. 0 40. 1 0. 1 59.	46. 6 0. 8	36.	40. 0.	0 100, 5 47, 3 0, 2 51.	5	0. 6	0, 5	0.9	0.3	100. 0 20. 7 0. 8 78. 6	0.6	18, 2	20.0	0.0	100, 0 34, 1 0, 3 65, 5	00. 3	100. 0 46, 5 0. 5 53. 0	0.3	0.5							100, 0 86, 9 0, 2 12, 9		0.4	100. 0 27. 0 0. 8 72. 2
.00. 0 42. 8 0. 6 56. 6	45.	9: U.1	42. 0.	3 45. 6 0.	0 100. 8 54. 4 0. 8 45.	2 1 6 1	00, 0 12, 1 0, 8 87, 1	100, 0 9, 9 0, 6 89, 5	100. 0 16. 6 1. 1 82. 3	100. 0 15. 1 0. 4 84. 5	100. 0 23. 8 0. 9 75. 3	100. 0 20. 5 0. 8 78. 7	100. 0 22. 2 0. 5 77. 3	100, 0 30, 6 0, 7 68, 7	100. 0 32. 9 0. 8 66. 4	100. 0 40. 4 0. 4 59. 2	100. 0 47. 4 0. 7 51. 9	100. 0 53. 9 0, 6 45. 5	100. 0 69. 6 0. 3 30. 0	100.0 68.3 0.6 31.2	100. 0 84. 2 0. 3 15. 5	100. 0 88. 1 0, 2 11. 7	0.2	100. 0 74. 8 0. 4 24. 8	100.0 82.0 4 0.3 17.7	3 0,	0.2	0.8	0.8	00.1
19. 4 0. 1	21.	9 25.	6 19. 2 0.	11-21.	0 100 8 26 1 0 1 73	.0 10 .2 .7	00. 0 3. 6 0. 1 96. 3	100. 0 3. 3 0. 1 96. 7	100. 0 4. 8 0. 1 95. 1	100. 0 5. 2 0, 1 94. 8	100. 0 6. 2 0. 2 93. 3	100. 0 5. 8 0. 1 94. 3	100. 0 5. 8 0. 1 94, 1	100. 0 10. 2 0. 2 89. 6	100. 0 11. 1 0. 1 88. 8	100, 0 14, 2 0, 1 85, 7	100, 0 16, 9 0, 2 82, 9	100. 0 21. 8 0. 1 78, 1	100, 0 35, 2 (1) 64, 8	100. 0 33. 6 0. 1 66. 4	100. 0 57. (0. 1 42. (100. 0 66. 1 (1) 33. 9	100. 0 64. 4 0. 1 35. 5	100. 0 42. 1 0. 1 57. 1	100. (53. ; 0. ; 8 46. ;	0 100. (3 66. (1) 7 33	100, 0 70, 8 (1) 5 29, 2	100. 0 28. 1 0. 1 71. 8	100.0 25.3 (¹) 74.8	100. 0 15. 2 0. 8 84. 3
100. (74. : 1. : 24. :	100. 1 76. 5 1. 4 22.	0 100. 8 83. 0 1. 2 15.	0 100. 73. 7 1. 4 25.	0 100 5 76 5 1 0 22	0 100 6 83 0 1 4 15	.0 10 .4 .6	00, 0 37, 3 3, 1 59, 6	100, 0 28, 9 2, 7 68, 4	100. 0 52. 3 3. 8 43. 9	100. (30. 1 2. 1 66.	100. 0 59. 1 5. 5 8 35. 4	100. (48. (49. (100. 0 5 44. 2 4 1. 8 0 54. 0	100. (2 58. (2. 2. 2. 38. (100. 0 60. 3 1. 0 37. 6	100. 0 68. 7 1. 2 30. 0	100, 0 80, 8 1, 6 17, 6	100. 0 75. 8 1. 6 22. 6	100. 0 90. 2 0. 5 9. 2	100. (92. 0. 6.	100. (3 94. 5 9 0. (8 5.)	100.0 2 96.1 5 0.1 2 3.1	100. 0 96. 4 0. 6 2 3. 6	100. (90. 0. 8.	0 100. 9 94. 7 0. 3 4.	0 100. 9 96. 4 0. 7 3.	0 100. 0 1 97. 2 5 0. 4 4 2. 2	100. (83. (2. (14. (100. (83.) 2.1 13.	100. 0 70. 3 4. 3 4. 25. 3
. 3.	8) 3.	0 100. 3 76. 1 3. 6 20.	on b.	10) 0	. 01 -2	. 1011	00, 0 48, 3 6, 8 44, 9	100, 0 42, 0 7, 4 50, 6	100.0 52.0 6.4	100. 3 49. 5 7. 9 43.	100. 6 5 60. 1 2 5. 4 1 33.	100.0 8 56. 4 6. 8 37.	0 100, 0 0 59, 1 4 5, 8 6 34, 1	100.6 5 59. 3 4.3 3 36.	100. 0 1 69. 3 6 25. 3	100. 0 79. 1 3. 4 17. 5	100. 0 68. 0 3. 3 28. 3	100, (81, 1 3, 4 14, 1	100. 0 88. 6 2. 1 7 9. 1	100. 84. 2. 3 13.	0 100. 3 93. 4 1. 3 5.	0 100. 2 95. 6 1. 2 3.	0 100. 0 6 93. 6 1 1. 2 8 5. 2	100. 90. 2. 7.	0 100. 2 03. 2 1. 7 4.	0 100. 9 95. 5 1. 6 3.	0 100. (2 96. 1 3 0. 4 6 2. 4	100. 79. 6. 14.	0 100. 5 79. 6. 1 4.	0 100, 60, 1 7 32.
100, 94. 1. 4.	0 100. 2 95. 3 0. 5 3.	0 100. 9 94. 7 1. 4 4.	0 100. 2 94. 6 1. 2 4	0 100 2 97 3 (6	0. 0 100 5. 9 9 9. 7	0.01 1.4 1.6	100. 0 76. 8 4. 1 19. 1	100. (81. 3 4. 9 13. 8	100. 75. 9 3. 20.	100. 78. 9 2. 6 18.	0 100. 9 79. 6 5. 5 14.	0 100. 8 77. 6 3. 6 18.	0 100, 8 86, 8 1, 4 11,	0 100. 9 82. 8 3. 2 14.	0 100, 1 88, 8 2, 1 9,	0 100. 0 3 93. 8 3 1. 1 4 5. 0	100.4 89. 3.1	100. 1 94. 3 1. 6 4.	0 100, 1 4 96, 5 0,	100. 94. 1. 4.	0 100. 1 98. 5 0. 3 1.	0 100. 0 98. 5 0. 5 0.	0 100. 0 9 98. 3 2 0. 6 9 1.	100. 3 96. 0 0. 1 2.	0 100. 4 98. 9 0. 6 1.	0 100. 0 98. 4 0. 6 1.	0 100. (5 99. 4 0. 1 0.	100. 94. 1. 3.	0 100. 6 94. 9 1. 5 3.	0 100. 6 81. 5 4. 9 13.
100, 92, 2, 5,	0 100 3 94 4 0 3 4	. 0 100. . 4 90. . 7 2. . 8 6.	0 100 6 92 7 2 7 5	0 100 2 9 4 4	0. 0 100 4. 5 9 0. 7	0. 0 1 1. 0 2. 6 6. 4	100. 0 75. 7 5. 3 19. 0	100, 0 76, 4, 19,	1	1	1	1	1	1	1	0 100. 3 92. 7 1. 0 6.	100. 0 84. 1 4. 9 11.	0 100. 1 91. 6 3. 3 5.	0 100. 5 95. 0 0. 6 3.	0 100. 5 90. 8 2. 6 6.	0 100, 5 96, 9 1, 6 2.	0 100. 3 98. 4 0. 3 1.	0 100. 4 96. 4 1. 3 2.	0 100. 7 94. 2 2. 0 3.	0 100. 0 96. 2 0. 7 2.	0 100. 6 97. 6 1. 7 1.	0 100. 2 98. 1 0. 7 0.	100. 93. 2. 9 4,	0 100. 3 93. 5 0. 2 5.	0 100. 9 76. 7 5. 4 18.
100. 88. 1. 9.	0 100 4 89 9 1 7 9	. 0 100. . 6 86 . 1 2 . 3 11	0 100 4 88 0 1 6 9	0 10 4 8 9	0. 0 10 9. 6 8 1. 1 9, 8 1	0. 0 6. 6 1. 9 1. 5	100. 0 62, 3 5. 0 32. 7	100, 51, 5, 42,	0 100. 9 66. 8 4. 3 29.	0 100. 0 64. 7 3. 3 32.	0 100. 0 70. 3 4. 8 25.	0 100. 3 72. 6 4. 1 23.	0 100, 1 71, 1 3, 8 25,	0 100. 4 67. 4 3. 2 29.	0 100, 3 79, 5 3, 2 16.	0 100. 9 85. 5 1. 5 12.	0 100. 79. 4 2. 9 17.	0100. 8 89. 7 1. 5 8.	0 100. 9 93. 8 0. 4 5.	0 100. 3 88. 8 1. 9 9.	0 100. 8 96. 6 0. 6 2.	0 100. 5 97. 7 0. 8 2.	0 100. 3 95. 3 0. 4 3.	0 100. 8 94. 7 1. 5 4.	0 100. 2 95. 1 0. 7 4.	6 100. 4 97. 6 0. 0 2.	0 100. 5 97. 5 0. 0 1.	0 100. 9 89. 2 3. 9 7.	0 100. 4 87. 2 2. 4 10.	0 100. 2 74. 7 6. 1 19.
100. 90. 3, 5,	0 100 6 92 7 2 6 4	.0100 .3 87 .9 5	0 100 8 90 1 8	. 0 10 . 7 9 . 7	0. 0 10 2. 4 8 2. 9 4. 8	0. 0 8. 0 5. 0 7. 0	100. 0 74. 1 9. 5 16. 3	100, 67, 13, 19,	0 100. 2 76. 8 8. 0 15.	0 100. 6 74. 0 5. 4 20.	0 100. 4 75. 5 10. 2 14.	0 100. 0 78. 1 6. 9 15.	0 100. 4 83. 6 4. 0 12.	0 100. 73. 3 9. 1 17.	0 100. 1 82. 4 6. 5 11.	0 100. 8 89. 2 3. 1 6.	0 100. 8 79. 5 7. 7 13.	0 100. 0 90. 6 3. 4 5.	0 100. 5 93. 7 3. 7 3.	0 100. 3 87. 1 5. 7 6.	0 100. 6 94. 8 2. 6 2.	0 100. 7 96. 5 2. 8 1.	0 100. 5 94. 0 2. 5 2.	0 100. 4 92. 7 3. 9 4.	0100. 9 94. 0 3. 1 2.	0 100. 5 95. 1 2. 4 2.	0 100. 4 97. 2 1. 3 1.	0 100, 2 90, 7 4, 2 5.	0 100. 0 90. 6 4. 3 5.	0 100. 0 76. 5 9. 5 13.
100 84 3 12	0 100 5 83 0 4 5 12	. 0 100 1.4 79 1.5 5 1.1 15	. 0 100 . 5 84 . 0 2	.010 .3 8 .9	0, 0 10 3, 5 7 4, 5 2, 0 1	0, 0 9, 6 5, 0 5, 4	100. 0 66. 4 6. 5 27. 1	100. 67. 8. 23,	0 100. 6 65. 8 5. 5 28.	0 100. 8 61. 5 8. 8 30.	0 100. 2 56. 3 8. 6 35.	0 100 4 66 6 8 0 26	0 100. 0 61. 0 11. 0 27.	0 100 0 53 8 12 2 34	0 100. 67. 8 3. 2 29.	0 100. 8 74. 2 6. 0 19.	0 100. 3 62. 7 8. 0 29.	0 100. 8 82. 1 3. 1 14.	0 100. 3 82. 3 4. 4 12.	0 100 5 77 8 5 8 16	0 100. 5 91. 7 2. 8 6.	0 100. 2 93. 1 2. 7 4.	0 100. 1 90. 2 2. 7 7.	0 100. 0 86. 7 2. 3 10.	0 100. 7 88. 8 3. 5 8.	.0100 .0 92 .1 1	0 100. 9 94. 9 2. 2 3.	0 100, 4 88, 0 3, 6 8,	0 100. 6 79. 5 20.	0 100. 3 75. 6. 7 18.
100 90 3 6	. 0 100 . 6 9 . 1 2	0. 0 100 1. 5 86 1. 1 4 1. 4 8	. 0 100 . 8 90 . 7	0. 0 10 0. 6 9 1. 1	0. 0 10 1. 5 2. 1 6. 4	0. 0 7. 0 4. 6 8. 3	100. 0 72. 7 8. 1 19. 2	100. 67. 10. 2 22.	0 100, 0 75, 3 7, 8 17.	0 100 4 74 1 5 5 19	0 100. 8 74. 5 8. 7 16.	0100 7 78 8 6 5 17	0 100 3 79 7 4 0 16	0 100 0 70 2 8 8 21	0 100. 6 82 3 5	0 100. 4 87. 7 2. 9 9.	0 100. 6 75. 9 8. 5 16.	0 100. 8 89. 0 3. 3 6.	0 100. 6 92. 7 1. 8 5.	0 100 3 87 8 4 9 8	. 0 100. . 1 95 . 9 1. . 0 3.	0 100 3 96 7 1 1 2	0 100. 7 94. 2 2. 1 3.	0 100 3 93 4 2 3 4	. 0 100 . 0 94 . 1 1 . 9 3	. 0 100 . 7 96 . 8 1 . 5 2	.0 100. 3 97. 5 1. 3 1.	0 100. 3 91. 0 4. 7 4.	0 100. 1 90. 4 3. 5 6	0 100. 7 78. 0 8. 3 12.
100	. 0 10 i. 1 8	1. 0 100 1. 7 78	. 0 10 3. 5 8	5. 1 8	00, 0 10 34, 7	00. 0 78. 9. 2. 2	100. (55. 8	100, 8 47,	0 100 0 64 7 4	0 100 0 55	.0 100 .2 58	. 0 100 . 7 62	. 0 100 2. 5 65 3. 8 2	. 0 100 . 2 53	, 0 100 i. 0 73 i. 8 2	. 0 100. . 7 80. . 7 1.	0 100 2 64 4 3	0 100 9 85 4 1	.0 100 .8 87 .5 1	0 100	0.0100 0.4 94	. 0 100 . 2 95	. 0 100. . 0 92. . 6 1.	0 100 1 90 0 1	. 0 100 1. 5 91). 0 100 5 95	. 0 100. . 7 96. . 6 0, . 7 3.	0 100 1 86 5 2	.0100 .7 86 .6 1	. 0 100. . 2 63. . 5 5

AGRICULTURE

Table 19.—PER CENT DISTRIBUTION OF FARM OPERATORS BY COLOR AND TENURE, BY YEARS ON FARM; DIVISIONS AND STATES: 1930,

[Statistics for 1930 relate to April 1, and for 1925 and 1920 to January 1. All percentages based on figures in Tables 17 and 18. See notes

-		BLISTR								ion of												
		operation and the	Less	than 1	year		·			*****							1() years	and o	ver		-
	DIVISION OR STATE, COLOR, AND TENURE		1930					l year		2 t	o 4 yes	λrs	5 t	o 9 yea	rs	-	Total			o 14 ars	15 y	ears over
		Total	mos. or less	to 11 mos.	1925	1920	1980	1925	1920	1990	1925	1920	1980	1925	1920	1930	1925	1920	1980	1925	1930	1925
	Middle Atlantic—Contd. NEW JERSEY																					
1 2 3 4	All farm operators Owners	4. 2 12. 6	1.7 6.5	2.5	9. 8 7. 4 23. 4 20. 8	6.8 5.4 15.7 10.1	15. 2	6. 9 5. 8 12. 4 12. 4	9, 7 6, 7 16, 1 18, 4	13. 5	94. 1 22. 7 27. 4 30, 9	15. 2 28. 6	22.8	20. 9 21. 1 22. 8 19. 8	21. 0 21. 2 21. 5 20. 2	54, 2 31, 7	43.0 14.0	51. 5 18. 1	16. 2 17. 2 13. 6 11. 8	l 11. 3	32. 6 37. 0 18. 1 11. 7	21 7
	PEN NSYLVANIA																					İ
5 67 8	All farm operators Owners Managers Tenants	6. 6 4. 0 20. 9 18. 8	2.0 13.3	7. 7	9. 4 5. 7 27. 3 26. 0	6.7 4.5 17.0 13.6	4. 7 17. 4	6. 7 4. 9 16. 6 14. 7	8.9 5.9 17.4 18.7	11. 3 23. 3	18. 7	29. 1	19.4	20. 9 21. 6 17. 8 17. 7	18.8 18.8 18.8 18.9	60.6	49.1 14.2	56. 2	17. 4 9. 3	11. 0 6. 3	43. 2	38. 1 7. 9
	EAST NORTH CENTRAL																					
9 10	All farm operators	9.4	6.6	2. 8	11.0	6. 8	8. 1	7. 8	11.0	14. 3	20.0	20.4	16, 8	20. 8	18, 6	51, 8	41.0	43. 1	16.0	10, 0	35.3	81.0
11 12	Owners Managers Tenants	4. 5 23. 6	2.5 13.6	2.0 10.0	5.7 24.7	4, 9 19, 1	4. 8 17. 4	4. 6 16. 2	7. 1 20. 4	11. 0 22, 1	24, 1	15, 2 29, 9	16. 5 15. 8	21, 7 19, 4	18. 2 15. 8	63. 1 21. 1	50. 8 15. 6	54. 6 14. 8	18. 0 9. 7	11, 5 5, 3	45. 1 11. 4	39. 3 10. 2
	INDIANA	22.0	17. 5	4.8	20, 9	10.9	16. 9	14. 9	20, 1	245, 2	27. 9	32. 5	17. 8	18.4	19. 7	19. 9	12.9	16. 8	10. 8	5. 6	9.8	7. 3
13 14 15 16	All farm operators. Owners. Managers. Tenants.	4.9	2.8 18.5	9. 2	E 4	7. 2 4. 8 22. 5 11. 7	8, 8 5, 0 18, 7 17, 3	7.4 4.3 17.2 14.8	12. 1 7. 5 21. 8 21. 5	15. 0 11. 3 23. 3 23. 3	16. 0	20.4 14.9 30.6 31.7	15. 5 15, 0 14, 9 16, 6	20, 2 21, 5 14, 1 17, 4	17.8 17.3 13.5 19.0	49, 7 63, 8 15, 5 18, 7	9.7	42, 5 55, 5 11, 6 16, 1	14.8 17.2 7.7	9. 5 11. 2 3. 1 5. 4	34, 9 46, 7 7, 7	\$1.2 41.6 6.6 7.0
	illinois										21.0	72.			20.0	10	12.3	10. 1	<i>5.</i> 1	U. ¥	2.0	7.0
17 18 19 20	All farm operators. Owners Managers Tenants	3. 9 27. 7	2.5 19.9	7. 88	19.4 4.7 33.3 22.4	6.6 3.7 23.7 9.8	8. 8 4. 0 18. 2 14. 8	7. 6 3. 7 17. 6 12. 7	11, 8 6, 1 25, 4 17, 6	16. 1 9. 7 25. 4 24. 0	20, 9 14, 9 25, 6 28, 9	20.7 13.0 28.1 30.5	16.5 14.3 14.7 19.4	20. 5 20. 3 14. 0 20. 9	19.7 17.5 13.1 22.8	48. 1 68. 1 14. 0 23. 4	38, 6 56, 3 9, 4 15, 1		15. 0 17. 2 6. 1 12. 4	10. 0 12. 1 4. 6	33.1 50.9 7.9	28.7 44.2 4.9
	michigan																20. 2	10, 2]		3.0
21 22 23 24	All farm operators Owners Managers Tenants	4. 8 25, 2	2. 2 12. 6	3. 6 2. 6 12. 7 8. 8	9.4 5.6 21.7 29.6	7.0 5.2 22.6 14.6	7. I 4. 9 15. 3 18. 4	6. 1 4. 2 15. 9 16. 4	9. 3 6. 4 18. 6 22. 0	18.4 11.3 25.2 23.9	19.8 18.2 26.0 27.9	19. 9 16. 2 28. 7 32. 8	16. 3 16. 4 16. 4 16. 0	21. 8 22. 7 15. 4 15. 9	20.0 20.6 17.1 17.2	62.7 17.8	43.1 49.2 11.0 10.3	13.0	17.6 8.6	11.0 12.3 4.4	39.0 45.1 9.2	82.1 37.0 6.5 5.8
	WISCONSIN										,					11.0	10.0	10, 0	<i>9</i> . 1	2.0	0.1	0.0
25 26 27 28	All farm operators Owners Managers Tenants	3.8 27.5	1. B 13. 7	2. 4 13. 7	7.8 4.0 83.4 27.6	28.0	19.4	5. 5 3. 4 14. 6 16. 5	7.9 6.1 15.1 18.6	19.0 8.9 20.6 25.4	18. 5 16. 5 25. 0 29. 4	17. 2 24. 6	15. 4 14. 6 15. 3 18. 6	25.9 27.4 15.5 17.8	20. 2 20. 6 17. 0 18. 0	68. 5 17. 2	48.7 11.4	48. 9 15. 2	19. 5 21. 7 8. 1 10. 4	11.3 12.6 4.2	39. 0 46. 8 9. 1	31.0 36.1 7.3 4.6
	WEST NORTH CENTRAL							ĺ								20.0	0,0		10.1	• •	ا	•
	MINNESOTA	9.0												,								
29 30 31 32	All farm operators Owners Managera Tenants	29.7	1.6	2, 2 14, 2	9. 1 3. 7 32. 7 23. 3	8.7 6.0 25.3 16.4	17. 4	7. 2 3. 4 16. 9 17. 0	9.6 6.1 19.0 20.0	14.6 9.5 19.5 25.7	26.0	26.6	14.3 16.3	24. 4 26. 7 14. 5 18. 6	20. 8 21. 9 16. 2 17. 8	51, 9 68, 2 17, 1 17, 0	49.7 10.0	39.7 49.8 13.0 9.7	17.8 20.4 8.8 10.6	10. 5 13. 1 3. 9 3. 8	34, 6 47, 8 8, 8 6, 4	27.6 36.6 6.2 3.7
33	IOWA	10.5	11.2	1 0	14.0	7. 8	9. 7		10 %													
33 34 35 36	Ali farm operators Owners Managers Tenants	37. 5 20. 6	21.1	6.4	14.0 4.2 44.7 25.5	29.1	4, 1 19, 2	8.4 3.4 18.4 14.2	7. 1 28. 3	20, 2	19.9	16.0 24.5	16.1 13.0 11.6 19.6	22, 1 24, 8 9, 1 18, 9	20. 0 20. 5 10. 4 19. 6	68. 7 11. 6	51.8 7.9	52, 4 7, 6	20.0	9.6 13.6 3.1 4.8	48.7	38, 2
27	MISSOURI All farm operators	18.1	11.7	4.4	17 K		10 1			11.0	40.0											
37 38 39 40	Managers Tenants	31.3	3.4 18.3	2. 6 13. 0 7. 6	17. 8 5. 9 37. 6 41. 2	11. 5 6. 9 28. 2 16. 5	10. 1 5. 5 17. 2 18. 4	8.0 4.3 14.7 15.6	9. 3 21. 4	12.0 24.7	19.3 16.8 26.2 24.3	15.3	12.9	19, 3 22, 9 12, 1 11, 8	16.6 17.3 12.6 15.1	61.7 13.9	50. 1 9. 4	51. 2 10. 2	17.8 6.9	8.4 11.1 8.5 3.0	44.0 7.1	29. 0 5. 9
41	NORTH DAKOTA All farm operators	农 和	9.0	K o	10.6	9, 0	8. 8			ا من												
42 43 44	Owners Managers Tenants SOUTH DAKOTA	31.56	1.4 1.4 14.1 6.3	13.0	10.2 3,2 37.6 22.9	9, 0 4, 3 37, 7 21, 8	5. 1 17. 2	8.7 3.0 14.5 19.5	9, 5 5, 4 19, 2 21, 1	16.6 11.5 27.7 25.8	20. 5	21. 5 17. 3 23. 2 33. 6	15.7 12.8 12.8 21.0	21, 9 23, 4 16, 5 19, 2	17.7 18.4 9.7 15.8	49, 3 66, 9 15, 7 17, 9	60. 5 10. 8	54.6	14. 0 16. 2 6. 5 10. 2	9.7 12.8 4.6 8.7	35. 3 50. 7 9. 2 7. 7	82.6 47.6 6.3 4.7
45 46 47	All farm operators Owners Managers Tenants	11. 4 4. 3 37. 0	8. 2 2. 7 25, 8	8, 2 1, 6 11, 2	4. 30	10. 5 5. 6 40. 5	10. 5 4. 7 15. 3 17. 4	9. 1 3. 4 21. 9	14. 0 8. 5 21. 6 23. 9	18.0 11.0 21.9	15.0	23.7 18.3	16. 6 14. 3 13. 0	22.9 26.9	20. 3		50. 8	33. 3 47. 4	16. 2 20. 9	10, 5 15, 3	27. 8 44. 8	21. ó 85. 0
48 !	Tensuts	19.8	14.6	11. 2 5. 1	27. 5	18.7	17. 4	16. 9	23. 9	26. 5	31. 4	20. 9 33. 8	18. 0 19. 4	9. 7 17. 5	9. 0 15. 8	12.8	5. 9	8. 0 7. 8	20. 9 7. 0 10. 7	3. 1 8. 7	5. 8 6. 3	2.8 2.9

AGE, YEARS ON FARM, AND DAYS OF OTHER OCCUPATION

AND PER CENT DISTRIBUTION OF FARM OPERATORS, BY YEARS ON FARM, BY COLOR AND TENURE; BY 1925, AND 1920—Continued

										PE	R CEN	T DIST	RIBU	TION)r occ	UPAN	CY GR	ours	BYT	ENUR	E							· · · · ·	******		
	l) far		уе	ers (ortin on in	ıg rm,		Less (han	1 year			1 yea		2 t	0 4 ye	ars	5 t	0 9 ye	ars			10 ye	<u> </u>					repor		
or	erato)FB	_		otal		₁	1930		_				ī		1			·			Total			to 14	and	ears over		1		!
980	1925	1920	195	30 1	1925	1920	To- tal	mos. or less	to 11 mos		1920	1980	1925	1920	1980	1925	1920	1980	1925	1920	1930	1925	1920	1980	1925	1980	1925	1930	1925	1920	
00. 0 81, 8 2. 6 15. 6	100. (82. 7 1. 4 15. (100. (73. 1 4 3. 3 9 23, (100 7 81 3 2	0. 0 1 1. 8 2. 5 5. 7	00. 0 82. 7 1. 4 15. 9	100. 0 74. 0 3. 2 22. 8	100. 0 55. 4 5. 2 39. 4	100.0 43.3 5.1 51.6	100. 68. 5. 25.	0 100. 0 9 62. 8 3. 3 9 34. 0	100, 0 58, 7 7, 5 33, 8	100. 0 61. 5 5. 4 33. 1	100, 0 69, 1 2, 4 28, 5	100.0 51.2 5.4 43.4	100.0 71.9 3.2 24.9	100, 0 78, 0 1, 5 20, 4	100. 0 57. 4 4. 7 37. 9	100. 0 82. 6 2. 4 15. 6	100, 0 83, 5 1, 5 15, 0	100.0 74.8 3.2 21.9	100.0 90.8 1.6 7.6	100. 0 92. 8 0. 5 6. 7	100. 0 88. 7 1. 4 10. 0	100. 0 86. 4 2. 1 11. 4	100.0 89.1 1.6 9.5	100. 0 92. 9 1. 4 5. 6	100.0 94.3 0.3 5.5	100, 0 83, 3 3, 9 12, 8	100, 0 80, 2 2, 9 16, 9	100, 0 63, 4 6, 5 30, 1	
00. 0 82. 5 1. 6 15. 9	100. 6 81. 0. 6 17.	100. 0 75. 1 2. 21.	0 100 9 82 2 1	0. 0 1 2. 4 1. 6 6. 0	00. 0 81. 7 0. 9 17. 4	100. 0 76. 2 2. 2 21. 6	100.0 49.7 4.9 45.3	100. 0 40. 3 5. 1 54. 6	100. 65. 4. 30.	0 100. 0 0 49. 3 8 2. 6 2 48. 1	100. 0 51. 0 5. 4 43. 6	100, 0 56, 7 4, 0 39, 3	100, 0 59, 6 2, 2 38, 2	100.0 50.4 4.2 45.4	100.0 68.3 2.7 29.0	100.0 73.9 1.0 25.0	100, 0 59, 8 3, 4 36, 9	100. 0 82. 3 1. 4 16. 3	100. 0 84. 5 0. 8 14. 8	100.0 76.0 2,2 21.8	100.0 93.3 0.6 6.0	100.0 94.7 0.3 5.0	100. 0 91. 3 0. 8 7. 9	100. 0 88. 8 0. 9 10. 6	100. (90. (0. (8. 1	100, 0 95, 4 0, 5 4, 1	100. 0 96. 0 0. 2 3. 8	100. 0 85. 5 2. 1 12. 5	100. 0 81. 9 0. 8 17. 3	100. 0 65. 0 4. 4 20. 6	
00, 0 72, 9 0, 8 28, 3	100, 74, 0, 25,	0 100. 69. 4 1. 5 29.	0 100 3 7: 2 0 5 20	0. 0 1 2. 6 0. 8 6. 5	00. 0 74. 0 0. 4 25. 5	100, 0 69, 7 1, 1 29, 1	100. 0 85. 0 2. 1 62. 9	100. (27. 8 1. 70.	100. 51. 3. 45.	0 100. 0 8 38. 5 0 1. 0 3 60. 5	100. 0 50. 1 3. 2 46. 6	100. (43. 2 1, 8 55. (100. (c) 47. (c) 6. (c) 52. (d)	100. () 44. 8) 2. 1 (53. (100.0 55.8 1.3 42.9	100. 0 63. 8 0. 5 35. 7	100. 0 52. 0 1. 7 46. 3	100. 0 71. 2 0. 8 28. 0	100. 0 77. 0 0. 4 22. 6	100. 0 68. 2 1. 0 30. 8	100.0 89.4 0.3 10.3	100, 0 91, 8 0, 2 8, 1	100. 0 88. 2 0. 4 11. 4	100.0 82.0 0.2 17.5	100. 0 85. 3 0. 3 14.	100.0 92.7 0.3 7.0	100. 0 93. 9 0. 1 6. 0	100. 0 78. 9 1. 0 20. 0	100. 0 77. 9 0. 9 21. 3	100.0 51.7 3.3 45.0	1
89, 1 0, 8	70.	0 100. 2 66. 6 1. 2 32.	0 10 9 6 1 0 3	0. 0 8. 9 0. 8 0. 3	100. 0 70. 0 0, 7 29. 4	100.0 67.1 1.1 31.8	100, 0 31, 0 2, 1 67, 0	100. (25. : 1. : 72. :	100. 44. 2. 53.	0 100. 0 5 31. 1 3 1. 8 2 67. 0	100. 0 44. 8 3. 4 51. 8	100. (39. (1.) 59. (100.6 40.6 7 1.4 58.4	100, 0 0 41, 0 5 1, 9 5 56, 4	100.0 51.7 1.3 47.0	100.0 57.6 0.8 41.6	100. 0 49. 0 1. 6 49. 4	100.0 66.6 0.8 32.6	100. (74. ; 0. ; 25. ;	100.6 65.3 0.1 2 33.4	100.0 88.3 0.3 11.4	100. 0 90. 9 0. 2 9. 0	100. 0 87. 7 0. 3 12. 0	100.0 79.1 0,4 19.1	100, 83, 10, 16,	100.0 92.0 2 0.2 5 7.8	100, 0 93, 3 0, 1 6, 6	100. 0 75. 3 0. 9 23. 8	100.0 77.5 0.6 21.9	100.0 55.1 3.6 41.3	
55. 1 1. 43.	57.	0 100. 2 55. 8 1. 0 42,	9 5 4	1.0	100. 0 57. 1 0. 8 42. 1	100. 0 56. 1 1. 4 42. 6	100, 0 20, 6 2, 6 76, 8	100. 17. 2. 80.	100. 32. 4 3. 5 64.	0 100.0 1 21.1 1 2.1 7 76.0	100. 0 31. 1 4. 1 63. 1	100. 25. 2. 73.	100.0 28.0 1.0 70.	100. 30. 30. 31. 66.	100.0 5 33.8 1 1.8 5 65.0	100.0 5 40.7 5 1.0 0 58.3	100. 0 35. 3 1. 9 62. 8	100. (3 48. 1 0. 9 51. 1	100. (56. 7 0, (42.	100. (7 49. 8 0. 1 8 49. 9	100, 0 78, 5 0, 3 2 21, 2	100.0 83.4 0.2 16.4	100.0 80.1 0.3 19.6	100. 63. 0. 36.	0 100. 69. 1 0. 2 30.	0 100. 0 7 85. 2 4 0. 2 7 14. 6	100.0 88.1 0.1 11.7	100. 0 66. 8 1. 4 31. 8	100.0 62.2 1.8 36.0	100. 0 46. 5 5. 1 48. 5	
100. 83. 0. 15.	0 100. 6 84. 9 0. 5 15.	0 100. 2 81. 6 1. 1 17.	0 10 1 8 2 7 1	00. 0 33. 5 0. 9 15. 6	100. 0 84. 2 0. 6 15. 1	100.0 81.5 1.1 17.4	100.0 49.9 2.8 47.3	100. 42. 2. 55.	0 100. 0 59. 6 3. 4 37.	0 100. 3 50. 1 2. 6 47.	0 100. 2 60. 1 3. 7 36.	100. 57. 1. 40.	0 100. 5 57. 9 1. 6 40.	0 100. 8 56. 6 2. 5 41.	0 100. 4 70. 3 1. 4 27.	0 100.4 77.4 7 0.1 9 21.4	100. 0 8 68. 0 1. 1 29.	100.0 5 83. 7 0.1 7 15.	100. 88. 0. 11.	0 100. 4 84. 5 1. 1 15.	0 100. 0 1 94. 8 0 0. 3 0 5. 0	100. 0 96. 2 0. 2 3. 6	100. 0 94. 5 0. 3 5. 2	100. 90. 0. 8.	0 100, 7 93, 5 0, 8 6.	0 100. 0 8 96. 4 3 0. 2 1 8. 4	100, 0 97, 1 2 0, 1 2 2, 8	100. 0 86. 8 1. 1 12. 1	100. 0 84. 2 1. 2 14. 6	100. 0 59. 9 3. 9 36. 3	
80. 0.	9 83. 9 0.	0 100, 9 84, 6 1, 5 14,	3 8	0. 9	0.6	N 84. 6	3.4	100. 32, 4 3. 63.	0 100 9 51 4 8 7 45	0 100. 4 43. 3 2. 3 54.	0 100. 0 68. 5 8. 5 28.	0 100. 1 49. 8 2. 1 48.	0 100. 4 52. 6 1. 0 46.	0 100. 0 64. 6 2. 4 32.	0 100. 9 59. 3 1. 7 38.	0 100. 8 74. 5 0. 7 24.	0 100. 7 74. 8 1. 5 24.	0 100. 2 76. 5 0. 1 22.	0 100, 8 89, 9 0, 8 10.	0 100. 0 86. 4 1. 6 12.	0 100. (5 94. 0 0. 4 5.	100. 0 96. 0 3. 3.	100.0 95.8 0.4 2 8.7	100. 89. 0. 9.	0 100. 9 94. 4 0. 8 5.	0 100. 0 2 96. 1 2 0. 1 6 3.	100, 0 97, 8 2 0, 1 0 2, 8	100. (84.) 1. 14.	100. 0 80. 6 1. 2 18. 3	4.8	3
100. 68. 0. 31.	0 100 3 72 6 0 1 27	0 100 5 74 4 0 1 24	. 0 10 . 4 6 . 9	00, 0 68, 1 0, 6 31, 3	100. 0 72. 4 0. 4 27. 5	0 100. 6 1 74. 8 4 0. 9 2 24.	0 100. 8 28. 9 1. 4 69.	0 100. 8 23. 8 1. 4 75.	0 100 2 35 8 1 0 63	, 0 100. , 1 29. , 9 1. , 0 69.	0 100. 1 51. 4 2. 5 46.	0 100. 8 33. 5 1. 2 65.	0 100. 4 34. 1 0. 4 64.	0 100, 8 47. 9 1. 2 50.	0 100. 7 44. 7 0. 6 55.	0 100. 1 56. 7 0. 2 43.	0 100. 4 57. 5 1. 1 41.	0 100. 3 61. 1 0. 6 38.	0 100. 0 79. 6 0. 4 20.	0 100. 1 78. 2 0. 6 20.	0 100. 5 89. 7 0. 8 10.	0 100. 6 94. 2 0. 3 5.	0 100. 0 5 93. 8 1 0. 3 4 5. 9	100. 80. 0. 19.	0 100. 5 90. 8 0. 2 9.	0 100. 1 94. 1 0. 8 5.	0 100. 1 96. 1 0, 8 3.	100. 74. 0. 7 25.	0 100. 1 74. 8 0. 1 24.	55. 0 55. 0 2. 8 42. 1	1
100. 51. 0. 47.	0 100 8 54 9 0 3 44	. 0 100 . 5 57 . 8 1 . 7 41	.011	00. 0 51. 5 0. 9 47. 6	100. 54. 0. 44.	0 100. 5 57. 8 1. 7 41.	0 100. 4 17. 2 2. 5 79.	0 100, 7 16. 8 2. 5 81.	0 100 3 31 5 5 2 63	0.0100. .8 16. i.1 2. i.2 81.	0 100, 2 28, 5 4, 3 67.	0 100. 6 21. 1 1. 8 76.	0 100. 8 22. 8 1. 4 76.	0 100. 1 29. 7 2. 2 67.	0 100. 9 29. 3 1. 9 69.	0 100. 1 37. 0 0. 8 62.	0 100. 1 39. 7 1. 3 59.	0 100. 3 41. 2 0. 6 57.	0 100. 5 61. 7 0. 9 38.	0 100. 3 58. 3 0. 4 40,	0 100. 8 79. 6 0. 6 19.	0 100. 8 87. 2 0. 9 12.	0 100. 0 8 85. 0 2 0. 13.	100. 65. 2 0. 34.	0 100. 4 77. 3 0. 8 22.	0 100. 5 87. 2 0. 3 12.	0 100. 8 91. 2 0. 0 8.	0 100. 5 61. 2 1. 3 37.	0 100. 2 58. 2 0. 5 41.	0100. (2 44. 1 8 4. 3 0 51. 3	D 1 3 7
100. 64. 0. 84.	0 100 6 66 6 8 32	. 0 100 . 9 70 . 4 0 . 6 28	0. 0 1 0. 4 0. 9 0. 8	00. 0 64. 3 0. 6 35. 2	100. 66. 0. 32.	0 100. 9\ 70. 4 0. 6\ 28.	0 100. 8 23. 8 1. 4 74.	0 100 9 18 2 0 9 80	0 100 8 37 9 3	0. 0 100 7. 5 22 1. 7 0 1. 7 76	0 100. 5 49. 9 2. 6 48.	0 100 6 35 4 1 0 63	0 100 1 35 0 0 9 63	0 100 6 46 8 1 6 51	0 100. 8 48. 3 0. 9 50	0 100. 7 58. 9 0. 3 41.	0 100, 4 54, 6 1, 1 44.	0 100. 4 66. 1 0. 5 32	0 100 7 79 5 0 8 20	0 100 7 73 3 0 0 25	0 100. 6 90. 6 0. 8 9.	0 100. 7 93. 2 0. 1 6.	0 100. 4 91. 1 0. 5 8.	0 100. 7 83. 2 0. 1 16.	0 100 4 88 8 0 3 11	0 100. 0 94. 2 0. 8 5.	0 100. 0 95. 1 0. 8 4.	0 100. 75. 1 1. 9 23.	0 100. 5 67. 0 0. 6 32.	0 100. 0 49. 1 4 2. 1 6 48. 1	0 8 1 2
100 64 0 35	0 100 3 65 6 (), 0 100 5, 2 73), 5 3 1, 4 26), 0 1 3, 3 1, 1 5, 6	00. 0 64. 2 0. 6 35. 2	100. 2 65. 3 0. 2 34.	0 100. 1 73. 5 1. 4 25.	0 100. 7 28. 0 1. 3 69.	0 100 3 28 9 2 8 69	0 10 3 2 6 7	0. 0 100 3. 3 20 1. 5 1 0. 3 77	0 100 7 34 7 4 6 60	0 100 8 33 3 1 9 65	. 0 100 . 4 22 . 0 0 . 6 76	0 100 3 41 8 2 9 56	0 100 9 44 1 1 0 54	.0 100 3 38 .0 0 .7 61	0 100. 2 59. 6 1. 2 39.	0 100 4 52 1 0 5 47	0 100 3 69 5 0 3 30	0 100 5 76 4 0 2 22	. 0 100. . 8 87. . 6 0.	0 100. 0 93. 2 0. 8 6.	0 100. 1 95. 1 0. 8 4.	0 100 2 74 2 0 6 25	0 100 2 86 3 0 5 13	0 100, 6 92, 2 0, 2 7,	0 100. 1 95. 2 0. 7 4.	0 100. 0 65. 1 0. 9 33.	0 100. 9 69. 7 0. 4 29.	0 100. 5 51. 7 4. 8 43.	0668
100 54 0	. 0 100 . 8 55	0. 0 100 3. 0 69 0. 4). 0 I	100. (54. (0 100. 8 58. 5 0.	0 ₁ 100. 0 64. 4 1.	0 100. 4 20. 0 1.	0 100 6 18 7 1	. 0 10 . 3 2	0. 0 100 6. 6 17 1. 9 1 1. 5 81	. 0 100 . 7 34 . 8 3	. 0 100 . 3 24 . 8 0	.0 100 .8 21	0 100 9 39	. 0 100 . 3 33 . 5 0	. 0 100 . 4 39	0 100 9 49	.0 100 .7 47	.0 100 .0 68 .4 0	. 0 100 . 1 70 . 2 0	.0 100 1 82 .5 0	0 100. 4 91. 2 0	0 100. 3 91. 1 0.	0 100 6 70 2 0	0 100 3 85 2 0	0 100. 1 89. 1 0.	0 100. 6 94. 1 0. 3 5	0 100. 3 60. 1 0. 6 28	0 100. 7 60. 8 1. 5 38.	0 100. 6 51. 0 4. 3 44.	0208

Table 19.—PER CENT DISTRIBUTION OF FARM OPERATORS BY COLOR AND TENURE, BY YEARS ON FARM; DIVISIONS AND STATES:

[Statistics for 1930 relate to April 1, and for 1925 and 1920 to January I. All percentages based on figures in Tables 17 and 18. See notes

***************************************			***************************************		***************************************	1	PER CE	NT DIE	ELECT	ion of	TENU	RE CLA	eera, e	Y TERI	N OF O	CUPAI	NCY			-1. '		
	,		Loss	than I	year	SP-MANUAL COMMENT	 	***************************************		***************************************	***************************************	etekani niliya					10) years	and o	ver		
	division or state, color, and tenure		1930			***************************************		1 year		2 t	o 4 yea	irs	5 t	o 9 ye:	ırs		Total			o 14 ars	15 y and	ears over
		Total	mos. er less	4 to 11 mos.	1925	1920	1930	1925	1920	1930	1925	1920	1980	1925	1920	1930	1925	1920	1930	1925	1980	1925
1 2 3 4	WEST NORTH CENTRAL—Con. NEBRASKA All farm operators. Owners. Managers Tenants KANSAS	4.3 34.6 18.9	3.6 27.8	0.7	4.7 40.7	7. 3 4. 2 31. 6 10. 8	9. 5 4. 4 14. 2 15. 1	8. 5 3. 5 13. 5 14. 1	26. 1	24, 1	15. 5 22. 2	24. 8 17. 8 24. 2 33. 9	17. 2 14. 0 13. 3 20. 7	27.0	11. 2	43, 6 66, 3 11, 8 19, 4	11.5	1 !	17. 4 22. 5 5. 4 11. 9			1
5 6 7 8	All farm operators Owners Managers Tenants South Atlantic	12. 6 4. 8 32. 6 22. 6	8. 5 2. 9 20. 3 15. 8	1. 9 12. 3	40.3	5. 4 31. 7	4.9 17.8	17. 3	7. 1 23. 2	16.8 10.9 21.2 23.5	15. 9 20. 0	15. 6 25. 7	15. 0 15. 0	13. 5	18. 0 10. 4	13. 4	52. 5 8. 9	37. 1 53. 9 9. 0 13. 1	15. 1 18. 6 6. 2 10. 5	9. 3 12. 4 3. 8 5. 2	29. b 45. 8 7. 2 8. 2	25. 8 40. 1 5. 1 5. 5
9 10 11 12	DELAWARE All farm operators Owners Managers Tenants	4. 5 31. 3 20. 5	7. 6 2. 6 25. 6 15. 9	5.6	34. 7	10. 0 5. 2 17. 5 17. 1	5.3 12.5	8.6 5.3 12.5 14.4	12.6 7.6 21.9 20.0	17, 8 12, 8 23, 8 26, 8	19.5	16. 8 28. 5	19. 0 19. 0 20. 0 19. 1	23. 0 18. 1	20.6 17.5	43, 5 58, 5 12, 5 17, 0	45. 7 13. 9	49.8 14.6	17.3 7.5	11.8	29. 4 41. 3 5. 0 8. 4	33. 9
13 14 15 16	White farm operators, total. Owners. Managers Tenants.	10, 2 4, 6 30, 8 20, 4	7. 4 2. 7 25. 9 16. 0		14.5 6.6 31.7 29.3	17. 6	11.2	8.3 5.2 11.1 14.2	12. 5 7. 7 20. 8 20. 2	17. 8 12. 6 24. 5 26. 3	22. 6 19. 5 20. 6 28. 4	22, 2 16, 7 31, 2 31, 0	19. 2 19. 0 20. 3 19. 4		19. 3 20. 6 17. 6 17. 8	44. 3 58. 4 13. 3 17. 6	83. 5 45. 6 15. 9 10. 7	49, 6 12, 8	17.3 7.7	11.8 7.9	5, 6	33, 8 7, 9
17 18 19 20	Colored farm operators, total Owners Managers Tenants	18.6 2.0 35.3 21.1	8. 9 1. 4 23. 5 14. 9	11.8		11. 6 2. 5 16. 7 17. 3	4. 2 23. 5	11.9 6.2 22.2 16.3	13. 5 6. 1 83. 2 18. 4	22. 9 14. 8 17. 6 30. 3	22. 2		17. 9 18. 4 17. 6 17. 4		18. 6 19. 9 16. 7 17. 7	34.9 60.6 5.9 13.2	47.8	33.3	5.0	7. 4 11. 5		
21 22 23 24	MARYLAND All farm operators Owners Managers Tenants	8. 2 3. 9 22. 2 18. 6	5, 4 2, 0 15, 8 13, 6	1. 8 6. 4	28.7	7, 8 4, 7 18, 0 14, 3	16.0	7.4 4.6 12.0 14.7	10.8 6.9 17.2 19.7	15. 9 11. 5 22. 0 27. 1	21. 0 17. 9 24. 9 29. 4	20. 4 15. 4 30. 9 31. 7	18. 5 17. 8 19. 1 20. 3	18.6	19, 1 19, 4 19, 7 18, 4	49.3 62.1 20.7 17.5	48, 8 15, 8	53. 5 14. 3	18. 2 10. 3	9.7 11.7 7.3 4.6	10.3	8.5
25 26 27 28	White farm operators, total Owners Managers Tenants	8. 0 4. 0 22. 0 18. 7	8, 2 2, 1 14, 8 13, 7	2.8 1.9 7.2 5.0	11. 8 6. 1 27. 5 27. 8	7. 7 5. 0 18. 5 14. 0	16. 1	7. 3 4. 8 12, 3 14. 3	10.6 7.1 16.7 19.4	15. 5 11. 6 21. 5 26. 7	21. 0 18. 1 25. 2 29. 2	20. 2 15. 5 30. 9 31. 6	18.7 18.0 19.2 20.6	19. 4	19. 3 19. 5 19. 5 18. 9	50, 1 61, 6 21, 3 18, 0	38. 7 48. 3 15. 5	42, 2 53, 0 14, 4	16.0 18.3 11.0	10, 0 11, 7 6, 8	34.1 43.4 10.3	28. 7 36. 5
29 30 31 32	Colored farm operators, total Owners Managers Tenants	9, 8 2, 8 23, 9 18, 2	22. 2	1.7		8. 4 2. 9 14. 0 15. 9	15.4	8. 3 3. 5 8. 9 16. 1	12. 2 5. 6 20. 8 21. 3	18.7 10.7 25.6 28.8	21. 4 16. 1 22. 8 30. 0	22, 2 14. 7 30. 8 32. 4	17, 2 15, 6 18, 8 19, 2	11. 9	21.0	43. 8 66. 5 16. 2 15. 4	35.7 52.7	39, 5 57, 9 14, 0	12.9 17.4 6.0	8. 3 11. 4 10. 9	30. 8 49. 2 10. 3	27. 5 41. 3 6. 9
33 34 35 36	DISTRICT OF COLUMBIA All farm operators Owners	2.0 1.7 4.2	1.0	1. 0 1. 7	9. 5 8. 2	7. 3 4. 2 14. 3 9. 5	10.8 5.2 30.0 8.2	5. 0 6. 8 2. 8	4.7 5.3	10. 8 6. 9 5. 0 25. 0	11.7 11.0 9.1 13.9	14. 7 7. 1	225 OH	20. 0 12. 3 9. 1 38. 9	18. 1 14. 7 42. 9 17. 9	57. 8 69. 0 40. 0	60. 8 69. 9 81. 8 36. 1	48.7 61.1 35.7	14.7 12.1 20.0 16.7	6.7 4.1 18.2	43, 1 56, 9 20, 0 29, 2	54, 2 65, 8 63, 6
37 38 39 40	White farm eperators, total Owners Managers Tenants	2. 2 2. 0	1. 1	1.1 2.0	2. 7	8. 1 4. 7 15. 4 10. 8		5.4 7.4 3.0	5. 2 5. 8 5. 4	10.9 8.0 5.0 22.7	10.7 8.8 9.1 15.2	19. 1 12. 8 7. 7 28. 4	17. 4 16. 0 25. 0	18.8 13.2 9.1		57. 6 68. 0 40. 0 50. 0	62. b	49.7 61.6	16. 3 14. 0 20. 0 18. 2	6, 3 2, 9	41. 3 54. 0	56. 8 67. 6
41 42 43 44	Colored farm operators, total Owners Managers Tenants		~**** ***** *****							10, 8 50. 0	25, G 40, O	40. 0 33. 3 50. 0	30, 0 25, 0		20, 0 11, 1	60, 0 75, 0	37. 5	40, 0 55, 6		12. 5 20. 0	60. 0 75. 0	
45 46 47 48	VIRGINIA All farm operators Owners. Managers Terants	8. 6 3. 4	5. 0 1. 6	8. 6 1. 8 8. 4	10. 2 4. 1 22. 2	8.6	8. 7 4. 2 15. 4	7. 0 3. 8 13. 5 16. 3	10.6 6.4 15.4 23.0	14.5 9.8 24.6	19. 5 15. 8 27. 4 30. G	18. 1 13. 6 30. 3 31. 0	16.4 16.1 20.3 17.0	19. 4 21. 0 20. 2	37.3	51. 8 66. 5 24. 4 16. 0	43. 9 55. 4 16. 6		14.4 17.0 13.1 8.1	9.9 11.8 7.1		34. 0 48. 5 9. 5
49 50 51 52	White farm operators, total Owners Managers Tenants	15.5	4. 9 1. 7 6. 8 14. 1	3. 8 1. 9 8. 4 8. 9	9. 8 4. 3 22. 9 28. 3	7. 0 4.3 16.6 15.9	8. 4 4. 4 15. 2 19. 8	7. 1 4. 2 13. 4 16. 9	10. \$ 6. 6 15. 6 22. 9	14.0	19.5 16.5 27.4 29.4	17. 5 13. 7 30. 2 30. 1		19.6 21.1 20.0	17. 3 17. 6 20. 0 16. 4	52, 8 65, 3 24, 4 15, 4	44.0	47. 9 57. 8 18. 3	14.8 17.1 12.8 8.0	9.9 11.5 7.1	97 5	84, 1 42, 4 9, 2
	Colored farm operators, total Owners Managers Tenants Less than one-tenth of 1 per cen	2. 4 16. 2 18. 1	1, 2 8, 1 12, 1	8. 1 8. 1 6. 0	11. 9 2. 4 11. 8 26. 6	5. 4 1. 9 10. 8 12. 2	9, 6 3, 3 17, 6 19, 6	6.9 2.6 15.8 15.3	11.7 6.6 19.9 23.2	16.0 9.0 25.7 27.3	19.6 13.6 27.6 21.1	19, 8 13, 1 31, 7 32, 6	- 1	18. 8 20. 4 23. 7	17 9	50. 5 71. 8 25. 7 17. 2	43, 4 60, 1 21, 1	45.7 62.0 17.2				

AND PER CENT DISTRIBUTION OF FARM OPERATORS, BY YEARS ON FARM, BY COLOR AND TENURE; BY 1930, 1925, AND 1920—Continued

									P	RR CE	NT DIS	TRIB	UTION					PS, BY						31						T
	All fa				rting n farn		Less	than	1 yea	ır	-	1			4 - 4			· · · · ·				10 ye	ars an	d ove	er .	//				-
	perat	LOFS		to			1930	0				1 yes	ır	2	to 4 y	ears	5	to 9 y	cars		Tota	1		to 14 sars	15 and	years l over		t repe irs on		
1980	192	5 192	198	19	25 19	20 To	3 mor l or less	11		1920	1	1925	1920	1986	1925	1920	1930	1925	1920	1930	1925	1920	1930	1925	1930	1925	1930	1925	1920	-
100. (52.) 0. (47.)	0 100. 1 53. 8 0. 1 46.	0 100. 1 56. 5 1. 4 42.	0 100 0 51 1 0 9 47	0 100 8 53 8 0 5 46	. 0 100 . 0 56 . 5 1 . 5 42	. 0 100. . 2 19. . 0 2. . 8 78.	0 100, 3 17, 5 2, 80,	0 100. 6 9 31. 8 1 5. 8 1 62.	0 100. (8 16. ; 8 1. 4 8 81. (0 100. 0 7 32. 3 4 4. 3 63. 4	100, 0 23, 7 1, 2 75, 2	100, 0 21, 9 0, 8 77, 3	100. (32. (1. 7 65. 7	100. 0 31. 3 1. 0 67. 7	100, 0 36, 4 0, 5 63, 1	100. 6 40. 8 1. 6 58. 5	100. 6 42. 1 0. 6 57. 1	0 100. 0 6 61. 0 9 8. 7	100. 0 55. 5 0. 6 43. 9	100. (78. 0. : 21.	100. 0 85. 2 0. 2 1 14. 6	100. 0 83. 6 0. 2 16. 2	100. 0 67. 1 0. 2 32. 7	100. 0 74. 4 0. 4 25. 2	100. (86. 4 0. 2 13. 4	100.0 89.8 0.1 10.1	100. 0 60. 6 1. 2 38. 2	100. C 59. 4 1. 4 39. 8	100. (43. ; 4. ; 52. ;	1 1 2 3 4 4
100.0	100. 57.	0 100. 4 58. 4 0.	0 100. 7 56. 9 0.	0 100 8 57	0 100 3 59 4 0	0 100	0 100. 8 19. 5 1, 7 79.	0.100.4	1.00								1				1		l]	!	1	!	100. 0 65. 3 0. 8	100. 0 62. 7 0. 7	100. (45. 2	5 6 7
							0 100.6 4 22.6 2 5.5 4 72.1																							
82. 2	34. 0	37.	32,	7 0. 6 34.	7 1. 1 36.	5. 9 65.	2 70. 8	3.0 51.3	1. 5 68. 9	2. 5 64. 1	2. 1 59. 0	0. 9 58. 3	2. 3 59. 5	2.4 49.7	0.6 43.0	2. 0 51. 6	1. 8 33. 0	0.7 28.2	1.3 32.9	0. 5 13, 0	0.8	0. 5	0. 9 20. 2	0. 6 16. 1	90. 2 0. 3 9. 5	90.9 0.2 8.9	74. 9 0. 6 24. 4	69. 7 0. 5 29. 7	39.7 2.0 58.2	14 15 16
			11 .			ш.	100. 0 7. 2 5. 8 7 87. 0								- 1	- 1	1			.55		. н		1		- 1			,	
100. 0 71. 3 2. 2 26. 5	100. 0 71. 7 1. 9 26. 4	100. 0 68. 5 2. 6 28. 6	100. 71. 2. 26.	0 100. 1 71. 2 1. 7 26.	0 100. 7 69. 9 2, 4 28.	0 100, 6 0 83, 6 5, 1 4 60, 4	100. 0 26. 8 6. 4 66. 8	100, 0 46, 7 5, 0 48, 3	100, 0 34, 9 4, 5 60, 6	100. 0 42. 0 5. 9 52. 1	100. 0 1 41. 3 4. 3 54. 4	100. 0 44. 7 3. 1 52. 2	100.0 44.1 4.1 51.9	100. 0 51. 5 3. 0 45. 4	100. 0 60. 9 2. 3 36. 8	52. 0 3. 9 44. 1	100. 0 68. 5 2, 3 29. 3	100.01 77.6 1.7 20.7	00. 0 1 70. 0 2. 6 27. 4	00. 6 89. 6 0. 9 9. 5	100, 0 1 91, 4 0, 8 7, 8	00. 0 88. 4 0. 9 10. 7	100. 0 1 82. 8 1. 4 15. 8	100, 0 86, 1 1, 4 12, 5	00. 0 92. 8 0. 7 6. 5	100, 0 93, 2 0, 6 6, 3	100, 0 75, 7 2, 0 22, 4	100.0 73.3 1.8 24.9	00.0 47.3 5.6 47.1	21 22 23 24
100. 0 73. 5 2. 2 24. 3	100. 0 73. 4 2. 0 24. 6	100. 0 70. 2 2. 7 27. 2	100. 73. 2. 24.	100. 73. 2 2. 5 24.	0 100, 4 70, 0 2, 7 26,	0 100.0 7 36.6 5.9 7 57.4	100. 0 29. 2 6. 2 64. 6	100. 0 50. 3 5. 6 44. 1	100.0 37.5 4.6 57.9	100. 0 45. 4 6. 2 48. 4	100. 0 1 44. 8 4. 5 50. 7	00, 0 48, 2 3, 3 48, 5	100. 0 47. 0 4. 1 48. 9	100, 0 54, 9 3, 0 42, 2	100. 0 1 63. 3 2. 4 34. 3	00. 01 54. 2 4. 0 41. 8	00.0 70.8 2.2 27.0	100, 0 1 78, 8 1, 8 19, 4	00. 0 1 71. 2 2. 6 26. 2	00. 0 90. 3 0. 9 8. 8	100. 011 91. 6 0. 8 7. 6	00. 0. 1 88, 9 0, 9 10. 2	00.01 83.7 1.5 14.8	00.01 86.3 1.4 12.3	00. 0 1 93. 3 0. 7 6. 0	00. 0 1 93. 4 0. 6 6. 0	00. 0 1 77. 2 2. 1 20. 7	00. 0 1 74. 8 1. 7 23. 5	00. 0 48. 6 6. 0 45. 4	25 26 27 28
		ı	11	1		11	100, 0 14, 0 7, 4 78, 6			ł				1	,		1	- 1		ł	1	- 11		- 7	- 1	- 11		. 4	- 1	
							100. 0 100. 0																							33 34 35 36
							100, 0 100. 0	100. 0	100. 0	100. 0 1 28. 6 14. 3 57. 1	00. 0 1 27. 3 54. 5 18. 2	00. 0 1 83. 8	100. 0 1 55. 6 44. 4	100. 0 1 40. 0 10. 0 50. 0	00.01 50.0 8.3 41.7	00. 0 1 33. 3 8. 0 63. 6	00.01 50.0 31.3 18.8	00.01 42.9 4.8 52.4	00. 0 1 41. 9 16. 1 41. 9	00. 0 64. 2 15. 1 20. 8	00. 0 1 68. 6 12. 9 18. 6	00, 0 1 61, 6 5, 8 32, 6	00.01 46.7 26.7 26.7	00, 0 1 28, 6 28, 6 42, 9	00. 0 1 71. 1 10. 5 18. 4	00.0 1 73.0 1 11.1 15.9	00. 01	00. 0 1 44. 4 38. 9 10. 7	00. 0 45. 5 45. 5 9. 1	37 38 39 40
10, 2	55, 3	100, 0 45, 0 5, 0 50, 0	20.0	37. 8	50.0							- 1	i	.00.0		62. 5	33. 3 1	.00.0	50.0			7. 5						00. 0		41 42 43 44
							100. 0 22. 7 1. 2 76. 1																							45 46 47 48
							100. 0 25. 7 1. 5 72. 8																							49 50 51 52
0. 2 38. 2	66. 1 0. 2 33. 8	64. 8 0. 4 84. 8	61, 5 0, 2 38, 3	100, 0 65, 8 0, 2 84, 0	100, 0 65, 4 0, 4 34, 2	100, 0 17, 7 0, 4 81, 9	100, 0 13, 8 0, 3 80, 0	100, 0 1 24, 8 0, 5 74, 7	.00, 0 1 19, 6 0, 2 80, 2	00. 0 10 22. 6 0. 8 76. 6	00. 0 10 21. 3 5 0. 4 78. 4 7	00. 0 1 24. 6 0. 4 75. 1	00, 0 1 81, 4 0, 7 67, 9	00. 0 1 84. 5 0. 3 65. 2	00. 0 1 45. 7 0. 2 64. 1	00. 0 1 43. 2 0. 6 56. 2	00, 0 1 55, 7 0, 2 44, 2	00. 0 10 71. 3 (0. 2 28. 5 2	00. 0 10 65. 7 8 0. 5 83. 8	00, 0 1 6. 8 0, 1 13. 1	00. 0 10 91. 1 8 0. 1 8. 8	0. 0 10 8. 7 0. 2	00, 0 10 75, 6 8 0, 8 24, 1	00. 0 10 34. 9 1 0. 1 15. 0	00. 0 1 00. 9 (1) 9. 1	00.01 92.9 0.1 7.0	00, 0 1 63, 9 0, 2 35, 9	00. 0 1 76. 7	00. 0 47. 2 0. 7	53 54 55

TABLE 19.—PER CENT DISTRIBUTION OF FARM OPERATORS BY COLOR AND TENURE, BY YEARS ON FARM; DIVISIONS AND STATES:

[Statistics for 1930 relate to April 1, and for 1925 and 1920 to January 1. All percentages based on figures in Tables 17 and 18. See notes

<u> </u>						7	er ce	NT DIST	RIBUT	ON OF	TENUI	RE CLA	BAES, B	Y TERL	0 TO	CUPAN	CY			7		
		***************************************	Less	than 1	year					.,	Overest for ProcOrtifica						10	years	and o	ver		
	division on State, Color, and Tenure		1930					l year		2 t	0 4 yes	irs	5 t	o 9 yea	rs		Total			o 14 ars	15 y and	ears over
		Total	mos. or less	to 11 mos.	1925	1920	1930	1925	1920	1930	1925	1920	1930	1925	1920	1930	1925	1920	1930	1925	1930	1925
	SOUTH ATLANTIC-Continued WEST VIRGINIA																					
1 2 3 4	All farm operators Owners Managera Tenants	8. 9 4. 3 18. 2 28. 0	2.0 9.4	2.3 8.8	9. 6 5. 5 21. 1 29. 4	8.7 15.4	7. 8 4. 9 17. 4 20. 0	4.7 14.5	9.0 6.1 15.7 24.1	10.9 22.5	18.8 17.2 28.2 26.5	27.8	17.4	19.7 19.2	17. 4 17. 4 21. 7 16. 8	53, 1 62, 4 22, 2 14, 6	52. 9 17. 0	58. 5 19. 4	15, 9 11, 6	11.1 7.1	89. 0 46. 5 10. 6 8. 0	41.8
5 7 8	White farm operators, total Owners	8. 9 4. 3 18. 4 28. 1	2.0 9.5	3. 9 2. 3 8. 9	9. 6 5. 5 21. 3	15.4	7. 8 4. 9 17. 4 20. 0	6.9		10.9 22.4	28. 3	27.7	17.4 19.6	18.9 19.8 18.9 14.4	17. 8 17. 4 21. 6 16. 8	53, 1 62, 4 22, 3 14, 5	52. 8 17. 0	19.4	11.7	9. 9 11. 0 7. 1 4. 4	39. 0 46. 5 10. 5 8, 0	35.9 41.8 9.8 7.6
10 11 12	Colored farm operators, total	2. 5	4. 6 1. 4 15, 7	1. 1	4.4	1. 5 12. 5	7. 6 5. 2 16. 7 14. 8	5. 8	6. 9	9.9	20.0	13. 5	18.5 33.3	60, 0	19. 8 20. 2 25, 0 17, 8	53. 6 63. 8 16. 7 21. 3	59. 0 20. 0	12, 5	16.6	10, 3 12, 2 4, 8	38. 9 47. 2 16. 7 12. 0	46, 8 20, 0
13 14 15 16	NORTH CAROLINA All farm operators Owners Managers Tenants	19, 6 4, 6 18, 6 34, 8	15. 5 2. 9 12. 6 28. 2	1.6	19. 9 6. 2 22. 0 36. 7	3.6	4. 8	4.1 12.1	7, 0 18, 8	11. 4 22. 4	22. 0 17. 0 31. 2 28. 0	14. 8 28. 7	17.3 21.0	22.0	16. 8 17. 7 19. 0 14. 2	21, 3	50.7 13.3	56.9	18.9	7. 6 11. 2 6. 3 3. 1	44 0	30 4
17 18 19 20	White farm operators, total. Owners. Managers. Tenants.	17. 8 4. 7 18. 9 37. 3	12.9	4. 3 1. 8 6. 0 8. 1	16.3 5.9 22.8 36.1	2.6 16.2	4.8	4.1 12.2	13. 2 6. 9 18. 7 26. 6	11. 5 21. 9	20. 6 16. 9 30. 2 27. 7	19. 6 14. 4 28. 1 80. 8	17.4 20.7	18.6 21.8 21.6 12.3	16, 3 17, 4 19, 8 13, 9	40. 6 61. 5 21. 8 9. 7	51. 2 18. 2	42. 6 57. 7 17. 2 10. 5	16.6	8. 4 11. 1 6. 3 8. 1	9.6	40.1 6.9
21 22 23 24	Colored farm operators, total	94. 3 2. 9 9. 5	4.8	0.9	29. 1 7. 7 5. 3 37. 3	13.8	4, 9 19, 0	3. 6 10. 5	20. 0 7. 5 20. 0 25. 4	19. 9 11. 1 33. 3 22. 9	25, 4 17, 8 52, 6 28, 3	33, 8	16.3 28.6	15, 8	16. 2 19. 9 12. 5 14. 6	25. 1 63. 9 9. 5 11. 9	15.8	20.0	4.8	12. 0 5, 3	4, 8	35, 5 10, 5
25 26 27 28	SOUTH CAROLINA All farm operators Owners Managers Tenants	21. 0 4. 4 19. 6 29. 6	18. 1 3. 5 14. 4 25. 8	0, 9 5, 3	24.3	3.4 18.2	14. 1 4. 6 18. 2 19. 0	3.2	19.7 8.5 19.6 26.0	10.8	22. 2 15. 8 30. 9 25. 5	16. 7 33, 0	15.2 17.5	20.0	15. 0 16. 7 17. 4 14. 0	19. 5	51. 7 13. 7	16.7	10.9 19.1 8.7 6.7	6. 1 11. 0 4. 6 3. 5	20. 2 45. 8 10. 8 6. 9	18. 0 40. 6 9, 1 6. 0
29 30 31 32	White farm operators, total. Owners. Managers. Tenants	4. 7 19. 5 36. 8	3. 6 13. 8	1.1 6.7	6. 7 24. 8	4.0	4. 9 17. 6	3.4 10.7	18, 1 9, 0 19, 1 29, 4	26, 6	29.8	21. 9 15. 7 83. 6 29. 5	14.9 17.8	17, 2 22, 8 21, 3 11, 4	14. 1 15. 7 17. 8 12. 1	85. 9 64. 4 18. 5 10. 1	51.7 13.5	34. 8 55. 6 16. 1 9. 3	18.4 7.6	10.7 4.7	24. 4 46. 0 10. 9 4. 7	41.0 8.8
33 34 36 36	Colored farm operators, total Owners. Managers. Temants.	20. 4 3. 6 20. 6 24. 8	3.2	0. 5 1. 5	29. 6 5. 8 19. 4 35. 7	11. 8 2, 3 11. 0 14. 4	18. 2 4. 0 23. 8 18. 1	10.7 2.6 16.1 12.7	20.8 7.6 21.4 24.5	22, 3 10, 5 13, 2 25, 4	94. 3 16. 7 41. 9 26. 3	30. 1 18. 7 31. 2 33. 2	15.8 16.0 14.7 15.7	16. 2 23. 3 6. 5 14. 4	15.7 18.6 17,9 14.8	26. 2 65. 9 27. 9 16. 0	51.6 16.1	52.7	10. 8 20. 6 17. 6 7. 6	5. 5 11. 8 3. 2 3. 9	15. 9 45. 8 10. 3 8. 4	13. 7 39. 8 12. 9 7. 0
37 38 39 40	GEORGIA All farm operators Owners Managers Tenants	21.3	5.1 14.4	1, 9 8. 9	9. 3 34. 4	18, 2 6, 5 21, 9 24, 3	15.0	3. 6 15. 1	9.7 21.2	18. 0 12. 3 23. 9 20. 5	19.0 16.0 24.6 20.6	17. 3 28, 4	14.8	22.6 14.8	13. 8 17. 6 16. 6 11. 7	16. 2	48. 5	22.3 48.9 11.8 8.6	8.6 17.7 8.0 4.6	5.7 11.3 4.1 2.6	15.9 42.1 8.2 4.2	16.0 37.2 6.8 4.2
41 42 43 44	White farm operators, total. Owners. Managers. Tenants	00 11	5. 2 14. 6	5. 6 2. 0 8. 7 8. 0	32.4 9.3 33.7 52.8	21. 9	15.0	15. 2	18. 9 10. 0 21. 2 27. 7	16. 2 12. 5 24. 0 18. 6	18.0 16.2 25.1 19.5	27. 6	11.6 15.1 22.1 9.1	15. 0 22. 8 14. 9 8. 2	13. 7 17. 3 17. 2 10. 0	27. 6 58. 9 15. 8 6. 5	47. 9 11. 1	27. 3 48. 5 12. 0 6. 4	17.0	6. 3 11. 2 4. 1 2. 0	18. 4 41. 3 7. 8 2. 9	36.71
45 46 47 48	Colored farm operators, total. Owners. Managers. Tenants	5. 1 25. 0	4. 1 11. 8	1. Ø 13. 2	59, 4 8, 6 42, 0 44, 4	22. 2	4.6 14.7	2.7 14.0	22, 0 7, 9 21, 2 24, 1	21.6 11.2 22.1 23.1	20, 9 14, 3 20, 2 22, 0	30. 9 17. 9 33. 9 32. 8	14. 2 13. 5 14. 7 14. 3	14.0	13.9 19.4 12.7 13.1	18.6 65.6 23.5 11.8	52. 6 8, 8	15. 4 50. 9 10. 1 10. 3	7. 4 18. 1 8. 8 5. 9	4, 5 11. 8 3. 5 3. 3	11. 2 47. 5 14. 7 5. 9	10. 4 40. 8 5. 3 5. 5
49 50 51 52	FLORIDA All farm operators. Owners. Managers Tenants.	5. 5 14. 5	2.6 6.3	6.3 2.8 8.3 13.9	14.9 7.2 18.2 42.2	7. 6 4. 7 15. 0 15. 6	11.8 6.7 15.3 22.5	8.0 5.8 14.8 15.5	13. 4 7. 8 21. 0 29. 2	17. 7 15. 8 31. 1 20. 7	22, 8 22, 6 32, 7 22, 6	22. 8 19. 0 34. 1 30. 7	17. 6 20. 6 22. 7 10. 3	21. 0 23. 9 21. 7 10. 4	19.8 22.1 20.4 12.7	87. 9 51. 7 16. 4 10. 2	33, 4 40, 5 12, 5 9, 4	46. 5 9. 4	12.4 16.0 9.2	9.5 11.3 4.9	25. 6 35. 8 7. 3	23.9 29.2 7.5 5.9
56	White farm operators, total Owners. Managers Tenants Less than one-tenth of 1 per cer	15. 9 5. 7 14. 5 42. 2	8.6 2.7 6.0 20.0	6. 6 3. 1 8. 5	14.7 7.6	8. 4 5. 3 15. 1	11.8 7.1	8. 4 6. 3 14. 9	13, 2 8, 3 20, 6	18.0 16.4		21. 8 19. 7 34. 6		21.5 24.4 21.0	20. 3 22. 6 20. 3 9. 1	36. 6 49. 2	32. 0 37. 8 12. 8	36.4 44.1 9.4				

AGE, YEARS ON FARM, AND DAYS OF OTHER OCCUPATION

AND PER CENT DISTRIBUTION OF FARM OPERATORS, BY YEARS ON FARM, BY COLOR AND TENURE; BY 1930, 1925, AND 1920—Continued

	,						Less	than	1 year												:	10 yea	rs and	i over		-			
	ll far erato			eport rs on tota	farm,	 	1930)				l year		2 te	4 ye	ars	5 to	9 ye	ars		Total			o 14 ars	15 y and		Not year	repor s on f	ting arm
930	1925	1920	1930	1928	1920	To- tal	3 mos or less	11	1925	1920	1980	1925	1920	1930	1925	1920	1930	1925	1920	1980	1925	1920	1930	1925	1930	1925	1930	1925	1930
00. 0 80. 6 0. 9 18. 6	100. 0 82. 9 0. 7 16. 3	100. 0 82. 6 1, 2 16. 2	100. 80. 0. 18.	100. 82. 0. 16.	0 100. 6 8 83. 1 7 1. 4	100. 1 38. 2 1. 7 59.	0 100. 9 32. 8 1. 3 66.	0 100. 2 47. 6 2. 2 50.	0 100. 0 5 47. 7 0 1. 6 5 50. 7	100. 0 59. 1 3. 5 37. 4	100. 0 50. 1 1. 9 48. 0	100. 0 56. 5 1. 5 42. 0	100, 0 56, 0 2, 0 42, 0	100. 0 66. 1 1. 5 32. 4	100. 0 75. 7 1. 1 23. 2	100. 0 70. 1 1. 9 28. 0	100. 0 82. 9 1. 0 16. 0	100. 0 86. 7 0. 7 12. 6	100. 0 83. 3 1. 5 15. 3	100. 0 94. 5 0. 4 5. 2	100, 0 95, 4 0, 8 4, 3	100. 0 94. 5 0. 4 5. 1	100, 0 90, 6 0, 7 8, 7	100. 0 92. 2 0. 5 7. 3	100, 0 95, 9 0, 2 3, 9	100. 0 96. 3 0. 2 3. 5	100. 0 84. 5 1. 0 14. 5	85.9 1.0	62.7
<u> </u>	100.6	 	100	0100	0 100	100	0 100. 0 32. 8 1.	0 100	0 100. 0 6 47. 8 0 1. 6 5 50. 6	100 0	100.0	100 0	100 0	100 0	100 D	100.0	100 0	100.0	100. 0	100.0	100.0	100. 0	100.0	1	100 0	100.0 96.3 0.2	100. 0	86.1 1.1	100. 0 62. 6 4. 7 82. 7
00. 0 76. 0 1. 4 22. 6	74.	100. 0 80. 0 1. 6 4 18. 8	76.	3 0.	0 100, 0 80, 7 1, 2 18,) 20. 6	22.	7 33.	0 100. 0 8 40. 4 7 59. 6	42.9	02.0	100. 0 66. 7 33. 3	100, 0 55, 1 2, 0 42, 9	100. 0 60. 0 3. 3 36. 7	100. 0 54. 2 0. 7 45. 1	100. 0 60. 9 3. 4 35. 6	100. 0 73. 6 2. 2 24. 2	100. 0 68. 6 2. 5 28. 8	100. 0 81. 4 2. 1 16. 5	100.0 90.6 0.4 9.0	100, 0 93, 8 0, 3 5, 8	100. 0 98. 4 0. 4 6. 2	100.0 85.7	100, 0 88, 7 11, 3	100. 0 92. 4 0. 5 7. 0	100.0 95.8 0.4 4.3	6.7		100. 0 78. 6 21. 4
50. 6 0 2	54.	6 56. 1	11 50.	0 100. 1 54. 2 0. 6 45.	BI 57.	0 100. 5 11. 3 0. 1 88.	0 100. 7 9. 2 0. 1 90.	0 100. 5 20. 2 0. 3 79.	0 100. 0 0 16. 9 3 0. 2 7 82. 9	100. 0 22. 8 0. 6 76. 7	100. 0 19. 3 0. 3 80. 4	100. 0 24. 6 0. 2 75. 2	100. 0 26. 7 0. 4 72. 9	100, 0 34, 6 0, 3 65, 1	100. 0 42. 5 0. 2 57. 3	100. 0 38. 5 0. 4 61. 1	100. 0 58. 1 0. 3 41. 6	100. 0 68. 0 0. 2 31. 8	100, 0 62, 8 0, 4 36, 8	100. 0 85. 4 0. 1 14. 5	100. 0 88. 8 0. 1 11. 2	100. 0 87. 4 0. 1 12. 5	100. 0 75. 4 0. 2 24. 8	0, 1	0, 1	(2)	0. 5	100. 0 51. 6 0. 1 48. 2	100, 0 30, 8 0, 8 68, 5
80. 0 0. 8	65.	0 100. 5 66. 2 0. 3 32.	59.	6 65.	0 100. 5 68. 2 0. 2 31.	100	-li	0 100	0 100 0	100.0	100.0		100.0	100 0	100.0	100 0	100 0	100.0	100.0		100.0	300 0	1	100, 0 87, 1 0, 2 12, 8	100. 0 93. 6 0. 1 6. 3	100. 0 94. 5 0. 1 5. 4	100. 0 68. 1 0. 6 81. 8	100. 0 65. 2 0. 1 84. 6	100, 0 40, 2 1, 0 58, 8
25, (1) 74, 2	27.	0.	100. 25. 1 (1) 7 74.	0 100. 4 27. (1) 6 72.	0 100. 7 30. 0. 2 69.	0 100, 3 4. 1 (1) 6 96.	0 100. 0 3. (1) 0 96.	0 100. 6 6. (1) 4 93.	0 100. 0 6 7. 3 (1) 4 92. 7	100. 0 9. 2 0. 1 90. 7	100. (1) 7. (1) 92. 4	100. 0 9. 2 (1) 90. 8	100. 0 11. 4 0. 1 88. 5	100. 0 14. 2 (1) 85. 7	100. 0 19. 4 0. 1 80. 5	100. 0 17. 9 0. 1 81. 9	100. 0 29. 0 0. 1 71. 0	100. 0 41. 3 (1) 58. 7	100. 0 37. 2 0. 1 62. 7	100. 0 64. 6 (1) 35. 4	100. 0 69. 5 (1) 30. 5	100. 0 65. 8 0, 1 34. 1	100. 0 51. 6 (¹) 48. 4	100, 0 59, 9 (1) 40, 1	100, 0 72, 3 (¹) 27, 7	100, 0 73, 5 (¹) 26, 4	100. 0 30. 8 0. 1 69. 1	100. 0 18. 8 (1) 81. 7	100. 0 14. 3 0. 3 85. 4
100. (34. (0. (65.)	5 34. 4 0.	0 100. 7 85. 2 0. 1 64.	0 100. 1 34. 4 0. 5 65.	0 100. 1 34. 4 0. 5 65.	0 100, 7 35. 2 0. 1 63.	0 100, 9 7. 4 0. 7 92.	0 100, 2 6, 4 0, 4 93	0 100. 6 11. 3 0. 1 88.	0 100. 0 2 8. 2 8 0. 3 1 91.	100. 0 2 10. 8 2 0. 4 88. 8	100. 0 11. 1 0. 4 88.	0 100. 0 2 11. 4 5 0. 2 8 88. 4	100. 0 15. 6 0. 4 84. 0	100. 0 19. 1 0. 6 80. 1	100.0 24.7 0.8 75.0	100. 0 22. 6 0. 5 76. 9	100. 0 36. 0 0. 5 68. 5	100, 0 47, 7 0, 3 52, 0	100, 0 40, 0 0, 4 59, 6	100.0 71.1 0.3 28.6	100. 6 74. 2 0. 1 25. 6	100. 0 71. 9 0. 2 27. 9	100. 0 59. 6 0, 2 40, 1	100. 0 62. 4 0. 2 87. 4	100. 0 77. 4 0. 2 23. 4	100.0 78.3 0.1 21.6	100, 0 45, 5 0, 9 53, 6	100. 0 35. 6 0. 8 64. 1	100.0 19.6 0.6 79.8
47. i	50.	4 0.	0 100. 7 47. 7 0. 6 51.	0 100. 4 50. 7 0. 9 49	0 100. 4 54. 4 0. 2 44.	0 100. 9 10. 6 0. 5 88.	0 100 4 9 7 0	0 100 4 16 6 1 1 82	0 100. 5 13. 8 0. 2 86.	0 100. 6 19. 4 0. 79.	0 100. 9 17. 8 1. 3 81.	0 100. 0 8 20. 2 0 0. 8 1 79. 3	100. 0 27. 3 0. 7 72. 0	100. 6 31. 6 1. 67.	100. 0 39. 2 0. 6	100. 0 2 39. 2 3 1. 0 2 59. 8	100. 0 53. 8 1. 0 45. 1	100. (66. 8 0. 8 82. 3	100. (61. (0. 8 38.	100. 0 85. 1 8. 0. 4 2 14. 8	100. 0 88. 1 0. 1	100. 0 87. 8 2 0. 8 5 11. 9	100. (75. (0. (23. (100. 0 79. 6 0. 3 9 20, 1	100, 0 89, 6 0, 3 10, 1	100. 0 90. 8 0. 2 9. 0	100. 0 58. 7 1. 8 39, 9	100. 0 56. 3 0. 6 43. 3	100.0 31.7 1.1 67.2
100, 20, 0, 79,	0 100. 7 20. 1 (1) 3 79.	0 100. 3 20. 0. 7 79.	0 100. 9 20. 2 0. 0 79.	0 100 5 20 1 (1 5 79	0 100. 4 21. 0 78.	0 100 4 3 2 0 4 96	. 0 100 . 6 3 . 1 0 . 3 96	. 0 100 . 6 4 . 1 0 . 3 95	0 100. 1 4. 1 (1) 8 96.	0 100. 0 4. 0 0. 0 95.	0 100. 2 5. 2 0. 6 94.	0 100. 0 8 5. 0 1 0. 1 5 94. 9	100. 0 7. 8 0. 3 92. 0	100. 9. 2 0. 90.	100.6 14.0 1 0.1	0 100. 0 18. 8 1 0. 5 0 86. 4	100. 0 20. 8 0. 1 79. 3	100. (1) 29. (1) 2 70. (1)	100. 4 25. 4 0. 5 74.	0 100. 0 5 5L 4 2 0. 1 3 48.	54. (1) 45.	0 100. 0 7 52. 3 0. 1 3 47. 6	100. 41. 0. 58.	0 100. 0 0 43. 2 2 (1) 8 56. 7	100. 0 58. 2 0. 1 41. 8	100.0 59.2 (1) 40.7	100. 0 27. 0 0. 1 72. 1	100. (3 17. (0.) 8 82. (100, 0 9, 8 0, 2 90, 0
100. 81. 0. 68.	0 100. 2 35. 6 0. 2 63.	0 100. 6 32. 6 0. 8 66.	0 100 9 30 5 0 6 68	0 100 8 35 5 0 7 63	.0 100. .7 34 .6 0	0 100 1 7 5 0 4 92	. 0 100 . 3 6 . 4 6	. 0 100 i, 6 10 i, 3 0 i, 1 88	. 0 100. . 4 9. . 9 0. . 7 89.	0 100. 5 12. 6 0. 9 87.	0 100. 1 11. 6 0. 2 87.	0 100, 6 8 12, 5 0, 7 86.	100. 0 7 16. 3 0. 5 83.	0 100. 3 21. 5 0. 78.	0 100. 0 30. 7 0. 2 69.	0 100.0 0 23.1 7 0.1 8 76.1	100. 2 36. 0. 62.	0 100. 5 55. 0 0. 5 48.	0 100. 8 43. 6 0. 7 55.	0 100.0 7 75.0 6 0.4 7 24.0	0 100.4 0 79.4 0.19.1	0 100. 0 9 74. 7 3 0. 3 8 25. 1	100. 63. 0. 36.	0 100. 0 1 70. 9 5 0. 4 4 28. 7	100, 0 81, 8 0, 8 1 8, 8	100. 0 83. 1 0. 2 16. 6	100. 0 44. 0. 54.	0 100. 2 84. 9 0. 9 05.	100. 0 15. 9 7 0. 7 2 83. 4
100. 40. 0. 58.	0 100. 7 46. 8 0. 5 52.	0 100. 6 47. 8 0. 6 51.	0 100 7 40 8 0 5 59	,0 100 .2 46 .8 0 .0 52	. 0 100 . 6 49 . 8 0	. 0 100 . 5 9 . 8 0	0.0 100 0.8 8 0.6 0), 0 100 3, 7 14), 5 1), 9 84	0.0100. 1.6 13. 1.2 0. 1.2 85.	0 100. 4 18. 8 0. 8 80.	0 100, 6 17, 9 0, 4 82,	0 100. 0 18. 8 1. 2 80.	0 100. 4 26. 2 0. 4 72.	0 100. 2 31. 9 1. 9 67.	0 100. 1 41. 1 1. 7 57.	0 100. 9 39. 1 1. 0 59.	100. 5 52. 1. 46.	0 100. 2 70. 5 0. 3 28.	0 100. 6 62. 8 1. 7 36.	0 100 6 85. 0 0. 4 13.	0 100. 7 89. 4 0. 8 10.	0 100.0 0 87.9 3 0.3 6 11.3	100. 76. 3 0. 7 22.	0 100. 1 7 83. 7 0. 6 16.	0 100. 1 1 90. 3 6 0. 3 4 9.	100.6 91.6 8 0.3 4 8.3	100. 53. 1. 45.	0 100. 7 47. 2 0. 1 51.	0 100.0 8 22.8 1.1 2 76.1
100	0 100	0 100	مرام	0 100	ماريم	100	0 100	1.00100	0, 0 100. 2, 2 3, 0, 2 0, 7, 6 96,	0 100.	0 100.	0 100.	0 100.	0 100.	01100.	0 100.	0 100.	0 100.	0 100.	0 100.	0 100.	0 100.	100.	0 100.	0 100.	100.	100.	0100.	0 100.
100. 66. 4. 28.	0 100 8 77 8 1 4 21	. 0 100 . 0 71 . 7 8 . 8 25	0 100 3 66 4 4 3 29	0.0100 0.17 0.6	0. 0 100 7. 0 72 1. 7 8 1. 4 24	0.0 100 0.5 24 0.3 7	0. 0 10 1. 2 2 4. 4 7	0. 0 100 0. 2 21 3. 3 6. 5 6	0. 0 100. 0. 7 37. 6. 0 2. 4. 4 60.	0 100. 4 44. 0 6. 6 49.	0 100. 4 87. 5 5. 1 56	0 100. 9 55. 9 3. 2 41,	0 100. 7 42. 1 5. 2 52.	0 100. 1 57. 2 8. 7 34.	0 100. 7 76. 0 2. 3 21.	0 100. 4 61. 4 5. 2 38.	0 100. 7 77. 1 5. 2 17.	0 100. 0 87. 9 1. 1 10.	0 100. 7 81. 7 3. 6 15.	0 100, 1 90, 4 2, 5 7,	0 100. 1 93. 0 0. 9 6.	0 100. 4 91. 6 0. 0 7.	0 100. 4 85. 8 3. 8 11.	0 100. 5 91. 4 0. 1 7.	0 100, 4 92, 9 1, 8 6.	0 100. 4 94. 3 0. 3 5.	0 100. 2 75. 5 7. 3 16,	0 100. 6 77. 8 4. 6 18.	0 100. 0 42. 1 4. 9 52.
1				1	1	·	. il	1	0. 0 100. 2. 6 42 7. 0 2 0. 5 54		- 1	- 1	1	- 1	1	1	1	1	1	1			-11	41.44	01100	44.00	Alton	01100	A LOA

TABLE 19.—PER CENT DISTRIBUTION OF FARM OPERATORS BY COLOR AND TENURE, BY YEARS ON FARM; DIVISIONS AND STATES:

[Statistics for 1930 relate to April 1, and for 1925 and 1920 to January 1. All percentages based on figures in Tables 17 and 18. See notes

						P	er cei	n t dist	ributi	on of	TENUE	E CLAS	sko, b	Y TERM	OF OC	CUPAN	ICX					
		***	Less	than 1	year												10	years	and o	ver		
	DIVISION OR STATE, COLOR,		1980					1 year		2 t	o 4 yes	rs	5 t	9 ye a	rs		Total		10 t		15 ye and	
		Total	3 mos. or less	to 11 mos.	1925	1920	1930	1925	1920	1930	1925	1920	1930	1925	1920	1930	1925	1920	1930	1925	1930	1925
1	SOUTH ATLANTIC—Continued FLORIDA—Continued																					
2 3 4	Colored farm operators, total Owners	13. 6 3. 8 14. 8 28. 6	2.4	1.4	15.7 4.9 12.8 20.8	5.4 1.7 13.3 8.9	11. 8 4. 8 21. 0 18. 2	2.9 12.8	5.0 27.6	10.4 22.2	15. 3	14.9 26.5	14.8	18.9 21.2 38.5 15.8	22.4	27. 2	55.6 5.1	58. 5 10. 2	12, 1 15, 4 17, 3 8, 7		81.4 51.0 9.9 11.7	5.1
	East Bouth Central Kentucky																					
5 6 7 8	All farm operators Owners Managers Tenants	5. 8 22. 8	3. 6 14. 7	2.2 8.1	\$1. 1 7. 9 \$1. 7 49. 1	5. 6 16. 9	5. 9 15. 2	8. 8 4. 9 10. 8 15. 1	11. 5 20. 2	12.6	19.7 18.8 26.9 21.5	21. 0 17. 6 29, 2 28. 0	16.6	16.0	16.4	20. 1	44.9 14.6	48.3 17.2	18. 5 11. 6	10.8 4.1	39.9	24. 6 34. 6 10. 4 3. 4
9 10 11 12	White farm operators, total Owners Managers Tenants	16. 8 5. 9 22. 9 36. 7	3.6 14.8	2.2	7.9 32.1	5.7 16.6	5. 9 15. 4	5.0 11.1	11.6 20.3	12.6 25.0	25.8	29.3	17.4 16.5	18, 9 23, 5 16, 7 8, 7	16.8	58. 2 20. 3	44.7 14.8	48.2 17.0	18. 5 11. 7	10.3 4.0	39. 7 8. 6	84. 4 10. 3
13 14 15 16	Colored farm operators, total Owners Managers Tenants	21.4	3. 1 7. 1	1.5	25, 0	8. 9 3. 4 25. 0 13. 1	7.1	3.6 6.8	10. 2 18. 8	11.6 35.7	17.8 16.0 43.8 19.3	15.9 28.1	15.0 21.4	18, 8 20, 5 6, 3 8, 0	6.3	64.0 14.3	52. 2 18. 8	53.3 21.9	17.0	10. 6 6. 3	46. 9 7. 1	21. 2 41. 5 12. 5 8. 7
	Ten nesser																					
17 18 19 20	All farm operators Owners Managers Tenants	27.3	3. 3 15.	3. 6 1 12. 2	8.4	6. 4 17. 4	17.4	4. 8 15. 1	16. 8 9, 0 20. 5 28. 2	12.7 21.2	18.6	16.3 29.3	17.8 15.1	18. 2	15, 5 17, 8 17, 6 12, 2	57.7 19.1	47.0 16.0	50.5 15.2	17.5	6.0	40.3 8.7	36.0 10.1
21 22 23 24	White farm operators, total. Owners Managers Temants	6.3	3. 1 15.	3 1 12 9	6.4 19.9	6.6 17.2	6.1	4.9 15.3	9. 2 20. 4	12.7 21.2	18. 7 30. 2	16.4	17.5	23.3 18.6	18, 0	57. 4 18. 6	46.7 15.8	15.5	17. 8 10. 8	11.0 6.8	39. 9 8. 3	35.7
25 26 27 28	Colored farm operators, total Owners Managers Tenants	24. 9 4. 9 12. 1	3. 12.	LA	41.2	3.8	5. 4 18. 2	3.2	7. 2 22. 0	12. 2 21. 2	18. 4 17. 6	15. 2 36. 0	15.0 21.2	21.2 11.8	12.0	62. 8 27. 8	52.6 17.6	55.7 10.0	7, 8 17, 9 12, 1	5, 3 11, 7	14. 1 45. 2 15. 2	14.6 40.9 17.6
	ALABAWA]		***		21.0	20.0	20. 2	91.4	125.4	11.0	10.4	10, 5	8.1		1	1	5.3	1
20 30 31 32	All farm operators Owners	22.6	4.	2 6 7 7.6	7. 6 24. 7	6.7 16.5	5. 4 14. 2	5. 1 13. 7	10. 0 20. 6	13.8 21.7	17. t	16. (32. l	17. 2 19. 9	22. 5 20. 1	18. 1 17. 7	55. 7 21. 7	47.8 14.4	27. 9 49. 1 12. 7 12. 1	9. 6 16. 4 10. 8 6. 6	6, 9 1 11, 1 5, 7 3, 1	17. 5 39. 3 10. 8 5. 9	17. 8 36. 2 8. 7 6. 0
84 85 96	White farm operators, total. Owners. Managera. Tenants.	28, 1 7, 4 23, 1	4. 14.	5 2.9	7.7 25.9	7.5 17.5	8.5 14.5	5.4 12.4	10. E 21. 6	14. 1 22. 8	17. 7 27. 4	16. 1 32. 8	17.4	22. 7 21. 1	17. 7 17. 4	54. 8 20. 8	46. 13.	80.1	١.,	l a ,	18. 5 37. 9 1 10. 4	19.6
37 38 39 40	Colored farm operators, total	18.1	3.1 9.	1.6	6.9 17.2	8.7 2.5 11.3	14.1 4.3 14.3	10.4 3.4 22.4	19. 2 7. 9 16. 1	23, 5 12, 6 4, 8	26. 0 16. 8	30.8 15.8 32.3	17. 9 16. 4	18, 0 21, 3 13, 8	17. 0 20. 2 19. 4	26, 3 62, 4 52, 4	20.4 5 51.	24. 3 7 53. 0	10,	5. 7.	15, 9 45, 8 1 19, 0	9 14.7 8 40.0 0 19.0
41 42 43 44	MISSISSIPPI All farm operators Owners Managers Penants	5.7	11.	5 2 2 3 7 6	26.0	5. 8 20. 1	6. 1 18. 0	3.8 13.6	9.3 21.7	15, 0 23, 5	17. 4 28. 2	15. 8 32.	17. 7	21.5 16.9	14.9	55.4 17.4	50. 1 16.	9 24.7 2 53.0	8.	2 4.1 5 10.0	13. 4 2 38. 9 4 7. 7	9 40.2
45	White farm operators,	28.6		7. 5	94. 5	15.6				-			1	<u> </u>			-		-	 		\ <u> </u>
46 47 48 49	Owners Managers Tenants Colored farm operators,	6.3 19.2 46.1	2.	7 2.5	7.4 25.5	6.8 22.1	6. 18. (4.1	9. 7 21. 3	23.9	17. 2	15. 8 31. 9	17.9 21.5	21.6 17.0	15. 9 14. 4	54. 1 16. 7	1 49. 15.	52.0 10.3	16.	1 9.1	7. 2	4 24.9 0 39. 3 7.9 8 3.0
80 81 52	Owners. Managers. Tenante	28. 2 4. 0 18. 2	2.5	1.2 7.0	82, 4 6, 2 13, 8 36, 4	14. 8 3. 9 11. 5 16. 9	10.6	13.6 2.8 6.9 15.3	8. 5 23. 6	14. 4 18. 2	17.7 37.9	16. 4 34. 8	17. 3	21.3 13.8	16.2	59. 1 25. 8	52. 3 27.	13. 2	7. 17. 12. 12. 6.	1 20. 1	9.4 4 41.5 7 13.6	2 41. 6 6.

AND PER CENT DISTRIBUTION OF FARM OPERATORS, BY YEARS ON FARM, BY COLOR AND TENURE; BY 1980, 1925, AND 1920—Continued

										PR	r cen	T DIST	RIBU	пом	OF .OC	UPAN	CY GE	LOUPE	, BY 1	enui	E										_
A	li (arı	31	R	eport	ing	_	L	ess tl	ian 1	year					0.4	a A mas			n D 226	a m a			10 year	rs and	lover				repor		
	erato		yeai	s on tota	farm, l		i	980	.		-		year		2 (0	1 yea	ara	D E	0 9 ye	ars	,	Total		10 t			over	year	s on fa	ırm	
1930	1995	1920	1930	1925	1920		al∥.	3 nos. or less	to 11 11 1108.	1925	1920	1980	1925	1920	1930	1925	1920	1930	1925	1990	1980	1925	1920	1930	1925	1930	1925	1980	1925	1920	
100. 0 50. 5 0. 8 48. 7	100. 0 56. 8 0. 3 42. 9	100. 0 48. 8 0. 8 50. 4	100. (50. 1 0. 1 49.	100. 56. 0. 43.	0 100, 6 49, 3 0, 1 49,	0 100 9 14 8 6 4 8	0. 0 1 4. 0 0. 8 5. 2	00, 0 14, 0 1, 1 84, 9	100. 0 14. 0 0. 4 85. 6	100. 0 17. 8 0. 3 82. 0	100. 0 16. 0 2. 0 82. 0	100.0 21.0 1.4 77.6	100.0 24.9 0.6 74.4	100. 0 17. 7 1. 6 80. 8	100, 0 31, 5 1, 0 67, 4	100. 0 43. 4 0. 5 56, 1	180. 0 31. 1 0. 9 68. 0	100, 0 49, 2 0, 8 50, 0	100, 0 63, 4 0, 7 35, 9	100. 0 54. 4 1. 0 44. 7	100.0 76.5 0.5 23.0	100. 0 81. 1 (1) 18. 8	100. 0 75. 7 0. 2 24. 1	100, 0 63, 7 1, 1 35, 2	100, 0 70, 8 29, 2	100. 0 81. 5 0. 2 18. 3	100. 0 84. 3 0. 1 15. 6	100.0 57.1 1.4 41.5	100. 0 69. 2 1. 4 29. 4	100.0 28.5 0.5 71.1	1 2 8 4
100. 0 63. 9 0. 3 35. 9	100. 0 67. 9 0, 1 32. 0	100. 0 66. 3 0. 4 33. 4	100. 03. 0. 36.	100. 67. 3 0. 2 82.	0 100. 9 67. 1 0. 0 32.	0 10 2 2 3 7	0.4	0.3	0.5	0.2	100, 0 40, 9 0, 6 58, 4	0, 8	100, 0 41, 0 0, 1 58, 9	100. 0 39. 9 0. 4 59. 7	100. 0 49. 9 0. 4 49. 7	0.1	100, 0 56, 3 0, 5 43, 2	100.0 74.2 0.3 25.5	100.0 85.1 0.1 14.9	100. 0 75. 5 0. 4 24. 2	100.0 92.2 0.1 7.7	100. 0 94. 3 (1) 5. 6	100. 0 92. 2 0. 2 7. 7	100.0 87.1 0.2 12.6	100.0 90.4 0.1 9.6	100. 0 94. 7 0. 1 5. 2	100, 0 95, 6 (1) 4, 4	0.4	0.2		5 6 7 8
64. 5 0. 3 35. 2	68. 8 0. 1 31. 1	67. 4 1 0. 4 1 32. 2	64, 0, 35.	3 68. 3 0. 5 31.	8 68. 1 0. 1 31.	4 2 4 7	2. 4 0. 4 7. 3	0. 3 81. 3	0. 5 05. 0	20. 5 0. 2 73. 4	0. 6 57. 3	0. 4 67. 5	0. 1 58. 0	0. 4 58. 3	0. 4 48. 7	0.1 34.0	0, 5 41. 7	0.3 24.8	0.1 14.3	0. 4 23. 2	0.1 7.4	(£) 5.4	0.2 7.3	0.2 12.3	0. I 9. 3	4.6	(1) 4.2	0.4 28.7	0.3 32.5	0.7 58.8	11 12
100. 0 45. 9 0. 2 54. 0	100. (46. 0. 53. (100.0 42. 1 0.3 57.0	100. 45. 0. 54.	0 100. 7 46. 2 0. 2 53.	0 100. 1 48. 2 0. 7 56.	0 10 7 1 3 1 8	00, 0 11, 7 0, 2 38, 1	100. 0 9. 1 0. 1 90. 8	100. 0 28. 5 0. 9 70. 6	100. 0 10. 7 0. 1 89. 1	100. 0 16. 7 0. 8 32. 5	100, 0 14, 2 0, 1 85, 7	100.0 20.9 0.1 79.0	100. 0 17. 9 0. 2 81. 9	100.6 29.6 0.2 70.7	100. 0 41. 4 0. 4 58. 2	100. 0 28. 6 0, 3 71. 1	100.0 52.6 0.3 47.5	100,0 68.6 0.1	100. 6 54. 1 0. 45.	100.0 83.8 0.1 16.6	100.0 88. 0. 11.	100. 0 82. 6 0. 2 17. 2	100, 0 74, 5 0, 1 25, 1	100. 0 2 82. 0 1 0. 2 7 17. 9	100.0 87.5 (1) 12.5	0 100. 0 2 90. 6 0. 1 8 9. 3	100, 0 50, 0 0, 3 49, 7	100, 0 50, 7 49, 3	100.0 18.6 0.4 81.0	13 14 15 16
100. 0 53. 5 0. 5 46. 5	100. 58. 2 0. 2 41.	0 100. 8 58. 1 0. 0 41.	100. 53. 6. 1 46.	0 100. 3 58. 2 0. 4 40.	0 100. 9 59. 1 0 0 40	0 10	00, 0 15, 9 0, 3 83, 8	100. 0 12. 1 0. 3 87. 6	100. 0 24. 1 0. 8 75. 8	100. 0 17. 4 0. 1 82. 5	100. 0 30. 1 0. 4 69. 4	100. 0 24. 3 0. 3 75. 4	100. (29. 1 0. 1 70. 7	100. (32. (2 0. (67. (100. () 39. 9 1 0. 3 5 59. 1	100. 0 52. 8 0. 2 47. 0	100. 0 46. 0 53. 5	100.4 64.6 0.5 35.	100.6 77. 8 0. 1 22.	0 100. 7 68. 0. 2 31.	100.0 88.7 0.1	100. 91. 0. 8.	100. 0 5 88. 4 1 0. 1 1 11. 4	100.0 81.1 0.1 17.1	0 100. 0 8 86. 2 0. 1 0. 1	100. 92. 0. 7.	0 100.0 1 93.5 1 0.1 6.8	100.0 58.4 0.2 41.5	100.0 58.9 0.1 46.0	100.0 32.9 0.5 66.6	17 18 19 20
100. 58. 0. 41.	8 63. 3 0.		4 58. 4 0. 2 41.	5 64 3 0 2 85	. 1 65 . 1 0 . 8 34																		0 100. 0 6 91. 4 1 0. 1 8. 4								
100. 22. 0. 77.	3 26. 1 0.	0 100. 6 25. 1 0. 8 74.	0 100 8 22 1 0 1 77	0 100 0 26 1 0 9 73	. 0 100 . 5 26 . 1 (6	. 0 1 . 8 . 1	00. 0 4. 5 (1) 95. 5	100. 0 3. 7 0. 1 96. 2	100. 8. 91.	100. 5 5. 0. 94.	0 100. 5 7. 1 0. 4 91.	0 100. 9 6. 2 0. 9 93.	0 100. 7 8. 1 0. 2 91.	0 100. 2 8. 1 0. 8 91.	0 100. 6 11. 1 0. 3 88.	0 100. 8 18. 1 (1) 1 81.	0 100, (5 14. 5 0. 5 85.	0 100. 8 25. 2 0. 74.	0 100. 4 39. 2 (1) 4 60.	0 100. 7 32. 0. 8 67.	0 100. 4 62. 1 0. 5 37.	0 100. 7 70. 1 (1) 2 29.	0 100. 0 1 62. 5 0. 1 8 37. 5	100. 48. 0. 51.	0 100. (5 59. 1 4 40. (0 100. 1 70. 0 29.	0 100. 6 6 74. 1 0. 3 25.	100. 1 27. 1 0. 72.	100.0 29.2 1 0.1 4 70.3	100. 0 14. 1 0. 2 85. 7	25 26 27 22 22
0. 64.	2 0. 7 60.	2 0.	3 0 9 65	. 2 (). 2 (). 7 5	0.8	0. 2 90. 0	0. 91.	0. 3 85.	8 0. 5 88.	2 0. 1 78.	3 0. 9 84.	2 0. 3 82.	2 0. 9 77.	3 0. 1 74.	8 O. 7 69.	2 0. 1 71.	4 0. 4 59.	3 0. 2 46.	2 0. 3 48.	8 0. 7 28.	2 0. 4 22.	_	40.	5 30.	1 21.	7 20.	55.	1 02.	77.8	Q
54.	1 48	4 43	8 54	. 5 4	3.4 4	2, 4	87.8	89.	82.	5 84.	0 74.	0 78.	8 77.	7 67.	8 61.	5 55.	2 54.	2 39.	0 24.	9 27.	2 11.	7	0 100. 6 5 91. 1 1 0. 4 8.	J 15.	10.	"	1 "	1		7	9 3: 3 3: 9 3:
1 57	/ 1 0	. 0 100 . 3 18 . 1 0 . 7 81			0. 0 10 7. 3 1 0. 1 2. 7 8		100. 0 4. 0 (¹) 95. 9	100. 3. (1) 96.	0 100. 9 4. 0 95.	0 100. 4 4. (1) 6 95	0 100. 7 5. 0. 2 94.	0 100. 2 4. 2 (1) 6 95.	0 100. 8 5. 0 94	0 100. 7 7. 1 0. 2 92	0 100 5 9 1 (1 3 91	0 100. 0 11. 0 88.	0 100. 1 9. 1 0. 8 90.	0 100 4 15 1 (1 4 84	0 100 4 20 0 79	0 100 4 21 1 0 5 78	0 100. 7 39. 2 (1) 1 60	0 100 8 43 0 1 56	0 100. 9 40. 1 0. 1 59.	0 100 5 26 1 0 4 78	0 100. 7 35. 1 (1) 3 64.	0 100 3 48 (1) 6 51	0 100. 5 47. 0. 5 52.	0 100. 1 23. 1 6. 8 76.	0 100. 7 16. 1 83.	0 100. 0 4 10. 6 89.	0 3' 4 8 1 3' 5 4
0	. 0 100 . 5 31 . 3 (8	1.3	. 4	0.3	2.110	0.4	100. 0 6. 0 0. 2 93. 8	100. 5. 2 0. 8 94.	0 100 0 8 2 0 9 90	0 100 8 7 4 0 8 91	0 100 9 13 2 0 9 86	0 100 4 9 5 0 2 89	0 100 8 10 3 0 8 89	. 0 100 . 2 16 . 3 0 . 5 82	, 0 100 . 7 18 . 4 0 . 9 80	.0100 .8 23 .3 0 .9 76	0 100 4 20 3 0 3 79	0 100 6 35 4 0	,0100 .7 48 .5 0 .7 51	0 100 5 39 3 0 2 59	.0100 .7 09 .4 0	0 100 5 77 2 0 2 22	.0 100. 1 74. 2 0. .7 25.	0 100 6 55 2 0 2 44	. 0 100. . 1 65. . 4 0. . 6 84.	0100 5 78 4 0 0 21	0 100. 2 80 2 0. 6 19	0 100. 6 35. 1 0. 3 64	0 100. 4 18. 5 0. 1 81.	0 100. 4 14. 3 0. 3 85.	0 4 2 4 5 4
							100. 0 11. 4 0. 8 88. 1	0 100. 4 9. 5 0. 1 90.	0 100 4 16 4 0 2 82	, 0 100 . 5 17 . 7 0 . 8 81	. 0 100 . 5 27 . 6 1 . 9 71	. 0 100 . 3 22 . 0 0 . 8 77	0 100 24 0 24 0 74	0 100 0 31 0 8 0	1. 0 100 1. 6 42 1. 9 1 3. 6 50	1.0 100 1.2 50 1.0 0 1.9 48	1. 0 100 1. 9 50 1. 8 1 3. 3 48	0 100 0 5 67 1 3	1, 0 100 7, 2 80 1, 2 0 1, 6 19	0, 0 100 0, 0 78 0, 6 (0 0, 4 23	0. 0 100 5. 9 91 0. 8 0 1. 4 8	. 0 100 . 6 93 . 4 0	0. 0 100. 0. 5 94. 0. 8 0. 0. 2 5.	0 100 1 84 2 0 7 14	0.0 100 1.4 89 0.7 0 1.9 10	0 100 1 94 7 0	0.0100 0.994 0.3 0	0 100 7 59 2 1 1 39	0 100 8 47 1 1 0 51	0 100. 6 32. 0 1. 5 66-	022
100	2.4 1	0. 0 10 2. 9 1	0. 0 10 4. 4 1 0. 1	0. 0 10 2. 3	0. 0 10 13. 2	00. 0 15. 0 0. 1	100. (2. ((¹)	0 100. 0 1. (1)	0 100 8 2	0 100 8 2	0 100 5 8	0 100	0 100	0 100	0 100	0, 0 100 7, 1 8	0. 0 100 3. 7 7	0.0100). 0 100 5. 2 21 0. 1 (1). 0 100 1, 8 10 1) (1. 0 100 1. 7 43 1. 1 (3	. 0 100 . 1 50). 1 (0. 0 100 0. 1 47. 0 0 9. 9 52	. 0 100 . 6 25 . 1 (0. 0 100 0. 5 36 0. 1 0 0. 4 68	. 0 100 . 2 50 . 1 (0. 0 100 3. 9 55 0. 1 (1 5. 1) 44	0 100 i. 4 14 i. 6 84	0 100 9 7 1 1 (1 0 92	0 100. 1 6. 1 0 8 93	022

TABLE 19.—PER CENT DISTRIBUTION OF FARM OPERATORS BY COLOR AND TENURE, BY YEARS ON FARM; DIVISIONS AND STATES:

[Statistics for 1936 relate to April 1, and for 1925 and 1920 to January 1. All percentages based on figures in Tables 17 and 18. See notes

					- tengroni di		PER CE	NT DIS	trib ut	ion or	TENU	RE CLA	SSICS, I	T TER	M OF O	CCUPAI	NCY					
			Less	than 1	year												10) years	and c	ver		
	division or state, color, and tenure		1930					l year		21	lo 4 ye	ars	51	to 9 ye:	ars		Total		10 t	o 14 ars	15 y and	ears over
		Total	mos, or less	4 to 11 mass.	1925	1920	1930	1925	1920	1930	1925	1980	1980	1925	1920	1930	1925	1920	1930	1925	1930	1925
	West South Central Arkansas																	-				
1 2 3 4	All farm opérators Owners Managars Tenants	30. 0 8. 2 25. 8 42. 6	22, 8 4, 7 16, 8 33, 2	3.6	9. 0 39. 3	7. 7 19. 6	7, 2 18, 8	11. 4 5. 5 14. 6 15. 9	11.7 25.8	18. 2 14. 6 25. 8 20. 3	18.6	21. 2 32. 2	16.9	11.8	17.9 14 3	53.0 12.7	42.0 9.8	41. 5 8. 2	6.3	10.4	85. 5 6. 4	81.6
5 6 7 8	White farm operators, total	8.7	4.8 17.0	2. 9 9. 0	29. 3	20.6	14. 8 7. 4 19. 0 21. 5	15.1	25. 5	16. 8 14. 9 26. 0 18. 5	19.2 24.5	32.0	17. 3 16. 5	11.5	17. 9 13. 6	12.5	9.6	8.2	9. 6 17. 4 6. 0 2. 6	10. 4 4. 4	34. 3 6. 5	30, 3 5, 2
10 11 12	Colored farm operators, total Owners Managers Tenants LOUISIANA	81. 4 5. 0 19. 0 35. 8	26. 9 3. 8 9. 5 30. 7	1. 2 9. 5	5.7	2.5 9.5	5. B 14. 8	18. 1 8. 0 7. 9 15. 2	28. 6	19.0	14.8 23.7	33, 5 23, 4 33, 3 36, 3	11. 2 14. 5	11. 5 24. 2	17.8 20.6	62. 6 19. 0	52.7 13.2	15. 9 47. 2 7. 9	6.3 18.8 14.3	3, 5 10, 8 2, 6	9, 1 43, 8 4, 8	9.8 41.9
13 14 15 16	All farm operators Owners Managers Tenants	5. 3 17. 0	9.9	2. 6 7. 1	6. 4 22. 3	3.4 14.7	17, 0	3, 8 11, 1	8, 5 18, 1	13.5 25.4	23.7	28. 2 19. 6 31. 3 34. 7	16.5	20, 2	18.1 17.8	27. 6 59. 0 24. 1 12. 5	49.6 22.7	28. 8 50. 4 18. 1 12. 6	17.6	6. 3 10, 5 6. 0 3. 5	17. 7 41. 3 12. 6 6. 3	39. 1 16. 7
17 18 19 20	White farm operators, total Owners Managers Tenants	5, 6 17, 1	2.7 10.0	2. 9 7. 1	6.6 22.6	14.3	14. 2 6. 3 17. 6 21, 5	11.6	8.7 17.8	18. 5 13. 4 24. 9 23. 1	16.3 22.6	24.0 19.8 31.2 31.5	18, 4 16, 4 16, 5	18.8 24.3 20.9	16, 0 18, 2 18, 1	32. 5 58. 3 24. 0	\$1. 9 48. 8 22. 2	35.0 49.7	10.9 17.5 11.6	7.4 10.6 5.9	21. 6 40. 8	24. 5 38. 2 16. 3
21 22 23 24	Celored farm operators, total Owners Managers Tenants	23. 5 4. 3 15. 7 25. 5	2.6 7.8	1. 7 7. 8	5. 9 16. 7	17.9	5. 1 9. 8	2.8	7.5 20.5	23. 6 13. 7 31. 4 25. 3	15.3 40.0		17.6	16.9		21. 9 61. 6 25. 5	17.7 53.1 80.0	21. 5 53. 8 14. 1	8.9 17.9 9.8	4. 9 9. 8 6. 7	13. 0	12. 8 43. 2 23. 3
25 26 27 28	OKLAHOMA All farm operators Owners. Managers. Temants	8.1 43.4	4.7 25.1	3.3 18.3	9.6 44.5	8.4 33.1	14.6 7.1 17.3 19.1	10.6 4.7 16.9 14.6	11.7 25.0	22.5	18.6	26.4 22.9 28.2	18, 1 16, 4	16. 2 26. 3 12. 7 9. 2	14. 5	24. 5 53. 7 7. 3	18.6 39.8 7.3	21 1		5.7 11.8	14.0	12. 9 28. 4
20 30 31 32	White farm operators, total Owners Managers Tenants	99, 7 8, 1 43, 9 42, 8	4.7 25.3	3. 4 18. 6	44.8		14. 5 7. 2 17. 7 19. 0	10.7 4.8 17.3 14.8	21, 0 12, 0 23, 0 30, 0	18, 2 14, 8 22, 2	20, 3 19, 7 18, 4	26. 2 23. 1 27. 5 29. 3	18. 1 16. 3 9. 0 11. 1	16, 4 26, 7 12, 6	14, 2 18, 7 9, 3	24. 5 53. 5 7. 1	18.4	20, 7	9, 8 18, 9	5, 8 11, 4 3, 0		12.7 28.1 4.8
33 34 35 36	Colored farm operators, total Owners Managers Tenants	28. 6 7. 5 32. 5 40. 1	4.8 20.0	2.7 12.5	84. 8 11. 8 50. 0 51. 7	4. 8 9. 6	18.0 6.3 10.0 19.7	8. 0 4. 1 12. 7	20, 4 9, 5 43, 4 31, 8	18.8 13.9 27.5 21.5	20.8 19.3 25.0 21.8	27, 7 20, 6 34, 9 35, 1	18. 1 17. 3 20. 0 10. 8	14.9 22.7 16.7 9,1	16, 6 21, 6 6, 0 11, 3	24. 5 54. 9 10. 0	20. 5 42. 0 8. 3	24, 9 43, 4		5. 7 10. 6	15.7	14.8
37 38 39 40	All farm operators Owners Managers Tenants	26.4 7.1 34.5 36.0	3.9 17.2	3. 2 17. 3	33. 0 11. 6 34. 8 45. 2	16.8 6.3 26.1 26.1	14. 6 6. 7 18. 5 19. 4	11. 9 5, 1 13. 3 15. 2	19, 0 9, 8 21, 2 27, 1	19. 0 13. 3 22. 3 22. 5	91. 1 16. 5 26. 0 24. 1	94. 8 20. 6 27. 8 28. 6	14.7 18.2 13.4 12.5	15.8 23.5 14.4 9.9	15.0 19.2 14.2 11.3	26. 4 54. 8 11. 3 9. 0	20.4 43.2 11.5 5.7	24. 4 44. 1 10. 7 6. 8	5.5	11.0	16. 8 37. 7 5. 8 3. 9	32. 2
41 43 43	White farm operators, total Owners. Managers. Tenante	25. 4 7. 4 34. 6 37. 9	16. 2 4. 0 17. 2 24. 7	9, 2 3, 4 17, 4 13, 2	31. 8 11, 9 35. 0 46. 2	26.1	14. 8 6. 9 18. 7 19. 4	11. 1 5. 4 13. 0 15. 3	18. 6 10. 1 21. 4 27. 5	18. 4 13. 5 22. 1 21. 9	90. 8 16. 9 25. 8 23. 7	24. 1 20. 9 27. 5 27. 5	14.9 18.6 13.4 12.3	15.6 23.8 14.6 9.6	15. 1 19. 2 14. 2 10. 9	27. 0 53. 6 11. 3 8. 4	20. 9 42. 0 11. 6 5. 3	25. 0 43. 2 10. 8 6. 2		5, 9 10, 9 4, 2	17. 1 36. 6	15. 0 31. 1 7. 5
45 46 47 48	Celored farm operators, total Cowners Managers Tenants	25, 4 4, 6 21, 4 31, 9	18. 9 8. 1 17. 4 22. 6	7. 5 1. 5 14. 0 9. 8	83. 8 9. 0 29. 5 41. 7	15. 1 3. 0 27. 0 20. 3	16.0 5.0 12.8 19.4	11. 9 3. 2 22. 7 14. 6	20, 6 8, 2 17, 1 26, 0	21. 5 11. 7 29. 1 24. 6	22. 4 13. 0 31. 8 25. 5	28. 1 18. 4 31. 7 32. 3	13. 5 14. 5 15. 1 13. 1	13.6 21.4 9.1 11.2	14.7 19.4 18.8 12.6	23. 6 64. 1 11. 6 11. 1	18. 2 53. 4 6. 8 7. 0	21. 6 51. 1 9. 8 8. 8	8. 5 17. 0	4.9 12.2 4.5 2.6	15.1	13. 3 41. 2 2. 3
	Mountain Montana			i				1										3, 3	5.0		- 1	
49 50 51 52	All farm operators. Owners Managers. Tensuts. Less than one feuth of 1 per cent	8.0 4.7 21.4 21.1	4.4 1.9 9.4 11.9	4. 5 2. 8 12. 0 9. 2	9. 8 3. 6 31. 4 31. 2	5. 4 3. 3 31. 4 19. 1	9, 6 6, 3 18, 4 19, 3	6. 5 3. 0 13. 2 19. 0	7. 9 5. 1 18. 5 28. 1	17. 1 12. 9 22. 9 29. 7	14. 1 10. 3 23. 4 27. 2	29. 5 28. 5 27. 6 37. 4	14, 7 18, 9 17, 3 17, 1	31, 4 36, 2 18, 1 15, 0	36.4 89.9 14.6 11.8	49, 7 62, 3 19, 9 12, 9	38. 1 46. 9 13. 8 7. 7	20. 8 23. 1 7. 9 4. 2	16. 1 19. 5 8. 1 6. 3	22. 3 27. 2 6. 8 5. 6	33.6 42.8 11.8 6.6	19. 8 7. 1

AND PER CENT DISTRIBUTION OF FARM OPERATORS, BY YEARS ON FARM, BY COLOR AND TENURE; BY 1930, 1925, AND 1920—Continued

		-							PE	R CEN	T DIS	rribu	TION (OF OC	CUPAR	CY G1	lours	, BY T	ENUE	E										
	ll fari	m		porti			Less t	han 1	year								- 4					10 yea	rs and	iover	:		Not	repor	ting	
	erato		year	s on f total			1930					l year		21	o 4 ye	ars	5 [o 9 ye	ars		Total			o 14 ars	15 y and	ears over		s on 1		
1930	1925	1920	1930	1925	1920	To- tal	3 mos. or less	to 11 mos.	1925	1920	1930	1925	1920	1930	1925	1920	1930	1925	1920	1930	1925	1920	1930	1925	1930	1925	1930	1925	1920	
100.0 36.7 0.3 63.0	43.0	100. 0 48. 4 0. 3 51. 8	100, 0 86, 4 0, 5 63, 3	100. 0 43. 0 0. 2 56. 7	100. 0 19. 8 0. 3 49. 9	100. 0 10. 0 0, 2 89, 8	100. 0 7. 4 0. 2 92. 4	100. 0 18. 0 0. 3 81. 6	100. 0 11. 6 0. 3 88, 1	100. 0 25. 2 0. 4 74. 4	100, 0 15, 5 0, 3 84, 3	100. 0 20. 7 0. 4 79. 0	100. 0 26. 8 0. 4 72. 8	100. 0 29. 2 0. 4 70. 4	100. 0 40. 3 0. 3 59. 3	100. 0 41. 0 0. 4 58. 7	100. 0 51. 8 0. 4 47. 9	100. 0 71. 4 0. 2 28. 4	100. 0 64. 7 0. 3 35. 0	190. 0 83. 9 0. 1 15. 9	100. 0 89. 1 0. 1 10. 8	100. 0 88. 0 0. 1 11. 9	100, 0 74, 9 0, 2 24, 9	100. 0 83. 6 0. 2 16. 2	100. 0 89. 3 0. 1 10. 6	100.0 91.1 0.1 8.8	100. 0 46. 3 0. 5 53. 2	100, 0 42, 6 0, 3 57, 0	100, 0 23, 1 0, 6 76, 3	1 2 3 4
100. 0 47. 7 0. 4 52. 0	100. 0 53. 2 0. 4 46. 4	100. 0 60. 7 0. 4 38, 9			1						-	1		1						1			i	1	1				100. 0 30. 4 0. 6 69, 1	5 6 7 8
(1)	100. 0 17. 5 0. 1 82. 5	21.3 0.1	(14.	17.	1 22.0	(+)	(1)	100, 0 3, 7 0, 1 96, 3	0,1	4.8 0.1	3.6	100. 0 4. 0 (1) 95. 0	100, 0 7, 6 0, 1 92, 3	100. 0 8. 5 (3) 91, 4	100, 0 11, 9 0, 1 88, 0	100. 0 15. 4 0. 1 84. 5	100, 0 18, 4 0, 1 51, 6	100. 0 36. 8 0. 1 63. 1	100, 0 29, 8 0, 1 70, 0	100, 0 58, 0 (1) 42, 0	100. 0 69. 1 0. 1 30. 8	100, 0 65, 3 (1) 34, 7	100. 0 42. 3 0. 1 57. 6	100. 0 54. 5 (1) 45. 4	100. 0 69. 0 (1) 31. 0	100. 0 74. 3 0. 1 25. 7	0.1	0.1	100. 0 10. 4 0. 7 88. 9	9 10 11 12
100. 0 32. 9 0. 5 56. 6	39. 6 0. 4	100. 0 42. 3 0. 6 57. 1	82. 0.	39. i	8 42, 9 4 0, 6	7. 9 0. 3	100. 0 6. 4 0. 3 93. 3	100, 0 10, 4 0, 4 89, 3	100. 0 11. 0 0. 4 88. 7	100. 0 15. 6 0. 9 83. 5	100. 0 12. 8 0. 6 86. 8	100. 0 14. 4 0. 4 85. 3	100. 0 21. 1 0. 6 78. 8	100. 0 21. 0 0. 8 78. 8	100. 0 28. 5 0. 4 71. 1	100, 0 29, 8 0, 7 69, 5	100, 0 36, 9 0, 5 62, 6	100. 0 53. 3 0. 4 46. 3	100, 0 47, 5 0, 6 51, 9	100, 0 69, 2 0, 4 30, 4	100. 0 77. 1 0. 3 22. 5	100. 0 75. 0 0. 4 24. 6	100. 0 57. 8 0. 8 42. 3	100, 0 66, 8 0, 4 2 33, 3	100. 0 75. 9 0. 3 2 23. 8	100. 0 80. 6 0. 3 19. 1	100. 0 44. 1 0. 7 55. 2	0.6	100. 0 29. 8 1. 0 89. 2	15
48. 7 0. 8 50. 6	58.7 0.6 40.6	36.0	48, 0. 51,	0 58. 8 0. 2 40.	7 63.7 6 1.0 7 35.8	II.	100. 0 10. 1 0. 6 89. 3	1	1	i .	1	1	1	ŀ	1	į .	1	į.	ı		E 4	1 1	11	1	1	i i	H	58.4 1.8 89.8	1 1	20
160, 0 14, 2 0, 1 85, 7	100. 0 16. 1 0. 1 83. 0	0 100, 0 1 17, 7 1 0, 1 9 82, 1	100. 14. 0. 85.	0 100. 0 16. 1 0. 9 83.	0 100. (8 18. (1 0. : 7 81. 8	100. 0 2. 7 0. 1 97. 8	100. 0 2. 6 (1) 97. 6	100. (2. § 0. ; 97. (100.0 3.5 (1) 96.4	100. 0 4. 1 0. 3 95. 6	100. (4. 3 (¹) 95. 3	100. (3. ((1) 96.	100. (7. 1 0. 1 92. 7	100. 0 8. 1 0. 1 91. 8	100. 0 9. 7 0. 1 90. 2	100. 0 10. 2 0. 1 89. 7	100.0 14.2 0.1 85.8	100.0 22.1 (1) 77.5	100. 0 19. 1 0. 1 80. 8	100.0 39.5 0.1 60.4	100, 0 48, 8 0, 1 51, 1	100. 0 45. 1 0. 1 54. 8	100. 0 28. 2 0, 1 71. 6	0 100, 0 3 33, 0 1 0, 1 5 67, 0	100. 0 47. 1 0. 1 52. 8	100. 0 54. 8 0. 1 45. 1	100. 0 19. 7 0. 1 80. 2	100. 0 10. 0	100. 0 12. 0 0. 4 87. 6	21 22 23 24
38.	1 41.	3 0.4	37. 5 0.	6 41.	0 100.0 0 49.3 2 0.7 49.	10.8	100. 0 8. 3 0. 8 91. 3	100, 6 15, 6 0, 1 83, 4	0 100. 0 3 11. 8 9 0. 3 5 88. 2	100. 0 24. 8 0. 8 74. 6	100. 18. 0. 81.	100.0 18.0 0.0 2 81.1	100, 0 27, 0 4 0, 0 2 71,	100. (30. 1 3 0. 1 5 69. 1	100.0 39.7 0.2 60.1	100. 0 43. 2 0. 8 56. 3	100.0 47.1 0.5 52.0	100. 0 66. 4 0. 2 3 83. 4	100, 0 65, 4 0, 8 34, 3	100. 0 82. 4 0. 1 17. 4	100. 0 87. 8 0. 1 12. 4	100. 0 89. 8 0. 1 10. 1	100.0 72. 0.2 27.	/ BU. (0 100. 0 88. 3 1 0. 1 0 11. 3	1 20.0	0. 5	0.4	100. 0 29. 9 1 0. 7 69. 4	27
38. 0. 61.	3 40. 4 0. 2 58.	8 <i>5</i> 1.	37. 5 0. 2 61.	8 40. 4 0. 7 58.	9 49. 3 0. 9 49.	89.	8. 6 0. 6 0 91.	1 16. 5 0. 1 88.	5 11. 1 9 0. 8 6 88. 8	24. 4 0. 9 5 74.	18. 0. 5 80.	8 18. 5 0. 7 81.	28. 4 0. 3 71.	3 30. 5 0. 2 68.	5 0. : 60.	43. 2 0. 4 1 55. 8	5 0. 6 52.	3 0. 5 33.	0.3 34.	3 0. 1 6 17.	0.	0. 1	73. 0, 26.	2 81.4 2 0. 6 18.	0 89. 1 0. 8 10.	90.1	51. 0. 47.	45.8 5 0.1 5 53.	100. 0 8 29. 1 5 0. 8 7 70. 1	30 31 32
	1		1	1	1	II .	1	1	1	1	1		} .		1	1		1		1	1	1	N .	1	1 .		1		0 100. 0 9 37. 7 0. 2 1 62. 1	
60.	9 60.	4 53,	81.	3 60.	4 52	4 88.	4 80.	80,	1 80.	4 81.	81.	1 81.	70.	1/2.	0 00.	B 00.	102	- 00.	-	-	-		1-	1=	7-	-	1-	1-	0 100, 0 6 26, 8 3 0, 9 1 72, 6	1
																													0 100. 0 2 28. 4 4 1. 0 4 70. 0	
100. 24. 0. 75.	0 100. 0 24. 1 0. 9 75.	0 100, 3 29. 1 0. 7 70.	0 100. 9 23. 2 0. 0 76.	0 100, 7 24, 1 0, 2 75,	0 100. 1 30. 1 0. 8 69.	0 100. 4 4. 2 0. 4 95.	0 100. 3 4. 1 0. 6 95.	0 100. 1 4. 1 0. 8 95.	0 100. 7 6. 2 (1) 1 93.	0 100. 4 6. 0. 5 93.	0 7. 3 0. 7 92.	5 6. 1 0. 5 93.	0 100. 6 12. 1 0. 3 87.	1 12. 1 0. 7 87.	9 14. 1 0. 0 85.	0 19. 1 0. 9 79.	9 25. 2 0. 9 74.	5 37. 1 (1) 4 62.	9 40. 0. 1 59.	2 64. 2 0. 6 35.	3 70. 1 (1) 7 29.	7 71. 0. 3 28.	8 47. 1 0. 1 52.	1 59. 1 0. 9 40.	8 74. 1 (1) 2 26.	0 74. (1) 0 25.	8 32. 0. 2 67.	8 30. 1 0. 2 69.	0 100. 3 16. 1 0. 6 82.	9 4 4 4 8 4
100. 74.	0 100. 4 77. 1 0. 5 21.	0 100. 4 87. 8 1. 9 11.	0 100 2 74 6 1 3 24	0 100 3 77 0 0 6 22	0 100. 8 87. 8 1. 0 11.	0 100. 5 39. 4 2. 0 58.	0 100. 1 31. 5 2, 5 66,	0 100. 4 46. 2 2. 4 50.	0 100. 6 28. 7 2. 6 69.	0 100. 0 53. 4 8. 6 38.	0 100. 0 48. 2 2 8 49	0 100. 7 34 0 1 3 63	0 100. 8 57. 6 39.	0 100. 2 55 4 1. 5 42	0 100. 9 56. 4 1. 7 42	0 100. 4 84. 8 1. 3 14.	0 100. 7 70. 3 1. 0 28.	0 100. 1 89. 2 0. 7 10.	0 100. 1 96. 4 0. 5 3.	0 100. 0 93. 6 0. 4 6.	0 100. 2 95. 4 0. 4 4.	0 100. 3 97. 3 0. 4 2.	0 100. 2 89. 5 0. 2 9	0 100. 8 94. 5 0. 6 5.	0 100. 2 94. 2 0. 5 4.	0 100. 8 96. 4 0. 8 2.	0 100, 8 76, 3 2, 9 21,	0 100. 7 82. 2 1. 1 15.	0 100. 8 71. 8 7. 3 21.	0 4 3 5 5 5 5

TABLE 19.—PER CENT DISTRIBUTION OF FARM OPERATORS BY COLOR AND TENURE, BY YEARS ON FARM; DIVISIONS AND STATES:

[Statistics for 1930 relate to April 1, and for 1925 and 1920 to January 1. All percentages based on figures in Tables 17 and 18. See notes

		efficience; papers	Less t	hap 1	vear	1		and the second second second second second second second second second second second second second second second second second second second second second second second second second second second second second second second second second second second second second second second second second second second second second second second second second second second second second second second second second second second second second second second second second second second second second second second second second second second second second second second second second second second second second second second second second second second second second second second second second second second second second second second second second second second second second second second second second second second second second second second second second second second second second second second second second second second second second second second second second second second second second second second second second second second second second second second second second second second second second second second second second second second second second second second second second second second second second second second second second second second second second second second second second second second second second second second second second second second second second second second second second second second second second second second second second second second second second second second second second second second second second second second second second second second second second second second second second second second second second second second second second second second second second second second second second second second second second second second second second second second second second second second second second second second second second second second second second second second second second second second second second second second second second second second second second second second s	1			1				y	10	years a	nd ov	er		
Andready and second	DAVESION OR STATE, COLOR, AND TENURE	er teltugundanun a	1930				1	l year		2 t	o 4 yes	rs	5 to	9 yes	18		Total		10 to		15 y	ears over
-		Total	mos. er less	4 to 11 mos.	1925	1920	1930	1925	1920	1950	1925	1920	1930	1925	1920	1930	1925	1920	1930	1925	1930	192
-	MOUNTAIN-Continued		***************************************																			
	IDAHO												1									
	All farm operators Owners Managers Tenants	14. 9 7. 7 31. 7 31. 0	8, 2 3, 8 19, 1 19, 9	5. 9 3. 9 12. 5 11. 2	15, 6 5, 9 44, 0 43, 4	12, 8 10, 1 30, 4 25, 2	7. 1 15. 9	14. 5	13. 6 10, 6 21. 9 28. 7	18. 8 15. 5 19. 0 26. 1	18, 9 16, 9 20, 2 24, 6	25.7	15.9 19.0	32.0 11.0	13.1	14. 5	40, 8 10, 8	31.9 8.8	16.4 20.5 7.7 5.4	12. 0 15. 4 3. 9 2. 0	25. 2 83. 3 6. 8 8. 0	25 6 1
1	WYOMING							i														
1	All farm operators. Owners. Managers. Tenants.	20.0	1 11 2	8.7	11, 2 4, 6 21, 6 40, 5	7.7 5.9 28.7 16.7	15.5	6. 7 3. 9 8. 6 19. 1	12, 7 9, 5 21, 8 33, 1	18.6 16.0 21.8 27.2	19.9 18.6 23.8 26.0	33. 1 26. 4	19.3	22.7	22. 1 24. 0 12. 9 10. 6] 23.8	23.2	24. 5 27. 5 10. 1 6. 3	18.6 22.9 10.2 4.2	10. 9 12. 9 5. 4 1. 9	25. 1 31. 9 18. 1 2. 8	17
	COLORADO								i													
	All farm operators. Owners. Managers. Tenants.	16. 8 7. 7 30. 6 32. 7	12, 7 4, 7 18, 6 27, 0	4. 1 3. 1 12. 0 5. 7	37.4	30.2	17.4	13.7	19.5	14. 3	20.5 23.6	81. 1 30. 8 27. 9 32. 6	16.6 16.1	33. 5 13. 5	23.4 12.0	54.3 13.7	34.9 11.8	10.4	7.7	4,4	21. 8 32. 4 6. 0 3. 1	H :
	NEW MEXICO																					
-	All farm operators Owners Managers Tenants	15. 3 7. 7 31. 3 42. 1	10, 4 3, 9 17, 9 33, 7	3.8	6.7 27.8	3. 5 26. 3	18.6	4.6	7. 2 20. 5	13.1 17.6	24.0	25. 7 30. 2	15.1 16.6 16.6 9.6	27.4 15.3	12. 8	55.6 16.0	43.6 21.8	10.0	13.6 16.6 6.8 2.9	7.4	9.	l I
	ARIZONA											1									1	
	All farm operators Owners Managers Tenants	15. 7 8. 6 31. 0 40. 8	9, 6 3, 6 17, 2 29, 0	5. (13.)	7 18.2 9.4 7 39.4 9 45.5	14.6 10.7 1 20.9 7 31.8	20.1	9.1 6.2 15.2 18.5	15, 9 12, 0 25, 4 32, 0	16.4 23.8	22.9	7) 227. 3	13.7	30. 9 8. 8	24.0) 11.7	2 30. (7 9. (20.0 24.4 5.6 2.6	15. 6 18. 9 6. 8 3. 7	10. 9 18. 9 2. 7 1. 5	28. 29. 4. 2.	1 1
1	HATU	1						1					1					1				
-	All farm operators Owners Managera Tenants	. 16.6	1.6	2. 3 6. 4	5. 6 8 25. 3	3.4 3 17.8	5. 1 10. 1	3.9 16.9	8. 3 21. 6	13.1 28.3	16.1	19. (5 2 9.)	16.8 20.0	27. 2	19.1 2 20.1 1 17.1 7 16.1	54.6 2 60.8 5 24.9 5 13.5	8 47.0 9 13.3	3 13.4	17.9 19.4 8.8 7.7	11.8	36. 3 41. 16. 5 6.	4 8 1 8
	nevada																			.		١.
The second second	All farm operators Owners Managers Tenants	9. 4. 25. 31.	4. 2. 8. 18.	7 5. 2 2. 4 17. 4 13.	8 4,1 3 26.1	8 6, 2 19, 8 18,	4 6.	4.8 9 7.8	7. 1 15. 3	13.	7 18.1 0 25.1	2 24. 2 29.	7 16.8 3 13.1	32.	2 27. 6 18.	5 58. 7 23.	2 40. 4 20.	9 30.7 1 38.6 6 17.5 7 9.5	18.8 21.8 9.8 5.1	13. 14. 11. 3.	1 30. 1 36. 2 13. 7 4.	4 6 4
	Pactric				1						-		1			1 .	12		,	1		
	WASHINGTON					0 10		. "	10		00	9 01	9 10	94	0 20	0 45	2 23	4 88	17.	111.	0 28.	2
	All farm operators Owners Managers Temants	6, 22, 28,	1 2 1 14 5 14	6 4. 1 8. 2 11.	6. 0 35. 3 32.	8 10. 8 30. 2 22.	4 6. 8 16. 5 18.	3 5.1 8 15.1 9 16.1	8.0 17.1 22.	9 14. 8 24. 7 23.	5 23. 0 22. 6 27.	0 19. 4 24. 8 34.	0 20. 0 18. 0 17.	25. 0 15. 7 16.	7 22. 0 16. 9 14.	6 52. 1 19. 0 14.	3 39. 2 11. 2 6.	0 40. 7 11. 6 6,	0 19. 3 9. 8 8.	12. 2 7. 4 8.	5 33. 3 0. 4 5.	8
	OREGON		1.		1			1 .											0 15.	11	A 08	
	All farm operators Owners Managers Tenants	28.	64 14.	例 14.	1 28.	8 27.	8 9. 7. 5 16. 4 19.	2 5, 1 16, 7 18,	16.	1 14. 2 22. 5 22.	8 94. 2 23. 3 24. 2 28.	9 31. 4 18. 7 24. 5 31.	1 14.	61 18.	5 21. 4 23. 2 19. 8 14.	2 18.	5 39. 3 12.	2 39. 2 13.	4 18. 0 9.	1 18. 0 6. 7 8.	2 33. 7 9.	3 9
	CALIFORNIA	16.		9 .	10	9 15			1,	8 17.	4 26.	1 23.	3 20.	7 24.	7 01	7 41.	3 28.	8 00	0 17	0 10	6 24	2
i	All farm operators Owners Managers	6.	3 3.	7 11.	12. 1 7. 7 27.	5 12. 4 25.	0 6. 4 16. 5 20.	8 8. 8 6, 6 15.	9. 16.	2 15. 7 25. 1 24.	1 25.	6 20.	6 21.	9 27.	3 23.	8 49.	9 33.	3 34. 5 13.	0 17. 3 20. 5 10. 7 6.	0 12. 2 5.	3 29. 1 8.	9

AND PER CENT DISTRIBUTION OF FARM OPERATORS, BY YEARS ON FARM, BY COLOR AND TENURE; BY 1930, 1925, AND 1920—Continued

									PE	R CEN	T DIS	TRIBU	TION	OF OC	CUPAI	CY G	ROUPS	, BY	en u	RE										
Α'	ll farr	n		porti			Less t	han 1	year													lo yea	rs and	i over			Not	repoi	ting	
	erato		year	s on f total	arm,		1930					l year		2 t	0 4 ye	ars	5 to	o 9 ye	ars		Total			o 14 ars	15 y and			rs on i		
1980	1925	1920	1930	1925	1920	To- tal	mos. or less	4 to 11 mos.	1925	1920	1930	1925	1920	1930	1925	1920	1980	1925	1920	1920	1925	1920	1980	1925	1980	1925	1930	1925	1920	
100. 0 73. 2 1. 4 25. 3	100. 0 74. 4 1. 3 24. 4	100. 0 82. 3 1. 8 15. 9	100. 0 72. 8 1. 4 25, 7	100. 0 74. 2 1. 2 24. 5	100. 0 82. 7 1. 7 15. 6	100. 0 39. 9 3. 2 56. 9	100, 0 34, 0 3, 3 62, 7	100. 0 48. 2 3. 0 48. 8	100. 0 28. 3 3. 4 68. 3	100. 0 65. 2 4. 1 80. 7	100. 0 49. 0 2. 1 48. 8	100. 0 41. 5 2. 2 56. 8	100. 0 64. 3 2. 8 33. 0	100, 0 61, 8 1, 5 36, 8	100. 0 66. 6 1. 3 32. 1	100. 0 79. 0 1. 7 19. 8	100. 0 74. 3 1, 7 24. 0	100, 0 89, 8 0, 5 9, 7	100. 0 91. 0 1. 1 7. 9	100. 0 94. 3 0. 5 8. 2	100. 0 96. 7 0. 4 2. 9	100. 0 97. 0 0. 6 2. 4	100. 0 90. 9 0, 7 8, 5	100. 0 95. 4 0. 4 4. 2	100. 0 96. 5 0. 4 3. 1	100, 0 97, 5 0, 4 2, 1	100. 0 80. 3 2. 1 17. 6	100, 0 82, 6 4, 1 13, 8	100. 0 72. 0 4. 3 23. 7	1 2 3 3 4
1.8	1.2	100, 0 85, 1 2, 4 12, 5	1.8	1.2	2.3	100. 0 41. 1 2. 9 56. 1	100. 0 30. 8 2. 6 66. 5	100, 0 57, 8 3, 2 38, 9	100, 0 32, 9 2, 3 64, 8	100. 0 65. 6 8. 5 25. 9	100. 0 50. 9 2. 7 46. 4	100. 0 47. 1 1. 6 51. 3	100. 0 64. 6 3. 9 31. 4	100. 0 65. 5 2. 1 32, 4	100. 0 75. 2 1. 5 23. 4	100, 0 86, 0 1, 8 12, 1	100, 0 79, 3 2, 3 18, 4	100. 0 93. 5 0. 8 5. 7	100. 6 92. 9 1. 3 5. 8	100.0 95.5 1.0 2.6	100. 0 96. 6 1. 0 2. 5	100.0 96.0 0.9 3.1	ii 1. (Ŋ 0.€	0.9	1.2	3. 1	1.5	100. 0 66. 5 6. 0 27. 8	0 7
100. 0 64. 1 1. 4 34. 5	100, 0 68, 1 1, 0 30, 9	100, 0 75, 6 1, 5 23, 0	100. 6 63. 7 1. 4 35. 6	100, 0 68, 0 1, 0 31, 0	100.0 75.8 1.4 22.8	100. 0 29. 4 2. 5 68. 1	100. 0 23. 4 2. 0 74. 6	100, 0 47, 7 4, 0 48, 3	100. 0 23. 7 2. 1 74. 2	100. 0 54. 2 4. 3 41. 5	100. 0 88. 3 2. 0 59. 6	100. 0 38. 2 1. 6 60. 2	100. 0 50. 8 1. 7 47. 5	100, 0 50, 2 1, 7 48, 2	100. 6 63. 0 1. 1 35. 9	100. 0 74. 8 1. 3 23. 9	100, 0 68, 0 1, 4 30, 5	100, 0 86, 5 0, 5 13, 0	100. 0 87. 2 0. 8 12. 0	100.0 91.3 0.5 8.2	100. 0 94. 7 0. 5 4. 8	100.0 94.1 0.7 5.3	100. (86. (0. 7 12. (100. 0 93. 3 0. 4 6. 3	100, 0 94, 6 0, 4 5, 0	100.0 95.6 0.5 3.9	100. (72. (2. (25. 1	100. (78. 2 2. 1 24.	100. (55. (8. 7 30. 7	0 9 0 10 7 11 7 12
78.8	82. I 0. 8	100. 0 86. 3 1, 5 12, 2	77.7	82, 0	100.0 87.0 1.5 11.5	100. 0 39. 2 2. 2 58. 6	100, 0 29, 1 1, 8 69, 1	100, 0 60, 7 2, 9 36, 4	100. 0 37. 2 1. 3 61. 4	100. 0 56. 1 7. 0 36. 9	100. 0 52. 9 1. 9 45. 1	100. 0 56. 3 1, 1 42. 6	100. 0 59. 1 2. 8 38. 1	100.0 68.5 1.3 30.3	100. 0 80. 8 1. 0 18. 2	190. 0 85. 3 1. 7 13. 6	100. 0 85. 3 1. 2 13. 6	100. 0 94. 0 0. 5 5, 5	100. 0 93. 1 0. 9 8. 9	100.0 97.0 0.4 2.7	100. 0 97. 5 0. 4 2. 1	100. 0 97. 4 0. 4 2. 2	100. (94. (0. 4. (100. 0 96. 4 0. 8 3. 3. 3	100. 0 97. 9 9. 3	100.0 97.9 0,4 1.7	91.3	100. (83. (6 12.	100.0 75.8 0 1.5 23.6	0 13 8 14 2 18 0 16
100. 0 79. 7 3. 9 16. 4	100, 0 75, 7 2, 7 21, 5	100. 0 78. 9 3. 1 18. 1	100. (77. (4, 18.	100. (75. 7 2. (21. (100. 0 79. 6 2. 8 17. 6	100, 0 44, 1 8, 1 47, 9	100. 0 33. 2 7. 8 58. 9	100. 0 58. 7 8. 4 32. 9	100. 0 39, 5 5, 5 55, 0	100. 0 50. 5 5. 7 37. 8	100. 0 58. 3 7. 1 84. 7	100.0 51.4 4.2 44.4	100, 0 60, 1 4, 5 35, 4	100. 0 71. 7 5. 4 22. 9	100. 0 74. 4 3. 0 22, 6	100.0 81.0 2.7 16.3	100. 0 86. 0 3. 5 10. 5	100. 0 92. 0 0. 8 7. 2	100. (92. 4 1. 6	100.0 96.1 1,2	100. 0 96. 2 1. 0 2. 8	100. 0 96. 9 0. 8 2. 3	100. 6 93. 6 1. 1 4. 1	100. 6 96. 2 0. 6 3. 1	100.0 97.5 0,8 1.7	100, 0 96, 2 1, 3 2, 5	100.0 92.7 2.6 4.7	100. 77. 77. 15.	0100. 0 64. 4 7. 27. 8	0 17 4 18 7 19 8 20
100. 0 86. 9 0. 8 12. 2	100, 0 88, 8 0, 8 11, 1	100.0 88.0 1.2 10.6	100. (86. (0. 12.	0 100. 6 3 88. 6 8 0. 3 5 11. 3	100. 0 88. 8 1. 1 10. 2	100.0 53.4 2.2 44.4	100, 0 40, 3 2, 3 57, 4	100, 0 69, 8 2, 0 28, 2	100, 0 50, 4 1, 0 48, 6	100. 0 72, 1 4, 7 23. 2	100, 0 65, 3 1, 1 2 33, 7	100. 0 64. 4 1. 1 34. 6	100, 0 69, 8 2, 2 27, 9	100. 0 75. 9 1. 6 22. 6	100, 0 81, 8 0, 4 17, 8	100.0 81.4 1.6 17.0	100. 0 86. 6 1. 0 12. 4	100. 0 94. 1 0. 3 5. 6	100. 0 90. 6 1. 0 8. 8	100, 0 96, 5 0, 4 3, 2	100, 0 98, 4 0, 1 1, 4	100. 0 97. 3 0. 2 2. 4	100. 6 94. 5 0. 4 5. 4	100. 0 97. 2 0. 2 2. 6	100. 0 97. 6 0. 4 2, 1	100. 0 98. 9 0. 1 1. 1	100. 0 90. 3 1, 2 8, 6	100.0 91.7 0.6 7.7	100. 6 68. 6 2. 6 29. 1	21 22 23 23 24
100, 0 80, 8 6, 6 12, 9	100. 0 89. 2 2. 9 7. 9	100, 0 85, 3 5, 3 9, 4	100. 80. 6. 13.	0 100. 6 3 88. 7 5 3. 6 1 8. 7	100. 0 7 86. 4 5. 6 8 8. 6	100. 0 40. 6 17. 2 42. 2	100. 0 37. 0 11. 7 51. 8	100, 0 44, 0 22, 3 33, 7	100, 0 56, 5 10, 4 7 33, 1	100. 0 68. 4 11. 9 19. 7	100, (57, (11, (31, 4	100. 0 65. 0 8. 4 1 31. 6	100, 0 72, 9 8, 3 18, 8	100.0 70.1 9.2 20.5	100, 6 84, 5 3, 9 11, 9	100.0 81.3 5.6 13.1	100. 0 83. 7 5. 3 11. 0	100. 0 95. 5 2. 6 2. 8	100.0 92.3 3.6 4.1	100, 0 94, 4 3, 1 2, 1	4 90. 4	2,8	3.4	2. 5	2.9	1. 2	7.6	2.1	12.	8 27
100, 0 81, 2 1, 1 17, 0	100.0 82.4 1.4 16.4	100.0 1 79.6 3 1.8 3 18.7	100. 81. 1. 17.	0 100. (2 82. 7 1. 1 16.	0 100. 0 4 79. 8 8 1. 3 8 18. 4	100. 0 52. 9 8. 7 43. 3	100. 0 43. 7 5. 1	100.0 61.1 2.6 36.1	100, 0 49, 5 4, (3 46, 5	100. 0 64. 0 4. 0 32. 0	100. (59. (3. 37.	100. 0 61. 0 2. 6 36. 4	100, 0 58, 7 2, 8 1 38, 4	100. 0 72. 0 2. 1 24. 0	100. 0 79. 1 1. 1 19. 1	100. 0 69. 4 1. 9 28. 8	100. 0 83. 1 1. 5 15. 8	100. 0 87. 8 0. 8 11. 4	100.0 86.3 1.4	100.0 93.9 0.3 5.4	100. 0 96. 3 0. 4 3. 2	100.0 95.6 0.6 3.8	100. 0 90. 0 0. 9 8. 4	100, 0 94, 1 0, 8	100.0 95.9 0.6	100. 0 97. 4 0. 2 2. 3	100. 0 82. 7 2. 0 14. 7	100. (81. (2.) 16. (100. 0 61. 9 5. 3 32. 8	29 30 31 31 32
100. (80. 1 1. 17. 1	100. 0 7 82. 5 1. 8 16.	0 100. 0 1 79. 4 1 1. 1 8 18. 1	100. 80. 1. 17.	0 100. 6 82. 5 1. 9 16.	0 100. 0 0 79. 1 1. 9 18.	100. 0 51. 6 3. 4 34. 9	100. (45. (4, 1	100. 0 55. 2. 42.	100. 0 2 51. 3 8 2. 6 0 46. 3	100. 0 60. 9 3. 0	0 100, 6 60, 6 2, 5 36.	100, 0 57. 3 5 40.	100. 0 7 61. 1 2 2. 1 36.	100. (2 72.) 7 2. 1 1 25. 1	100. (79. 1. 1. 1. 19. 1	100.0 70.4 2.6 3 27.6	100. 0 83. 6 1. 2 15. 2	100. 0 88. 8 0. 9	100. (86. (1. (100.0 94.6 0.6 4.7	100. 0 96. 5 0. 4 3. 1	100, 0 94, 9 0, 7 4, 4	100. (91. 1 0. 8 7. (100.0 94.7 0.6 4.6	100.0 96.3 0.5	100. 0 97. 4 0. 3 2. 3	100. 0 83. 9 2, 2 13. 9	100. (84. (2. 3 13.	100. 0 65. 8 5. 1 29. 1	0 33 34 1 35 1 36
100. 76. 5, 18.	0 100. 8 80. 7 4. 0 14.	0 100. 4 74. 9 4. 7 21.	0 100. 4 76. 2 5. 4 18.	0 100. 2 80. 6 4. 2 14.	0 100. 5 74. 8 4. 7 21.	100. 0 44. 4 1 9. 1 45. 3	0 100, (1 39, 1 9 9, 1 7 50, (100. 47. 10. 42.	0 100, (6 49, 1 0 10, 1 4 40, 2	100. (59. : 8. : 34. (0 100. 2 52. 8 9. 37.	0 100. 8 59. 4 8. 8 32.	0 100. 1 4 58. 6 5. 0 35. 1	0 100. 5 66. 7 8. 8 25.	100.0 78.1 5.1	0100.6 8 66.3 4 4.6 3 29.6	100.0 80.3 5.5 14.1	100. 0 7 88. 9 2 3. 1 1 7. 8	100. 82. 3. 14.	100.0 1 92.1 2.6 5.1	100.0 2 94.7 2.0 3.4	100, 0 91, 5 2, 6 6, 8	100. 0 89. 1 3. 7. 2	100.0 93.4 2.1 4.5	100.0 94.1 2.1 3.8	100. 0 95. 5 1. 7 2. 8	100. 0 77. 0 8. 2 14. 8	100. (77. 4 5 8. (5 14. (100. 0 1 57, 1 9, 8 33. 1	0 37 1 38 8 39 1 40

TABLE 20.—CROPPERS IN THE SOUTH, CLASSIFIED BY YEARS ON FARM AND COLOR, WITH PER CENT DISTRIBUTION, BY DIVISIONS AND STATES, 1930

						NUMBE:	R						PE:	R CENT	DIST	RIBUT	ION B	Y YE	RS OI	V FAR	M I
				Alle Section Control Control Control Control Control Control Control Control Control Control Control Control Co	Repor	ting ye	ars on fa	rin	M 441111 0.40***********************************			years	Less t	than 1	year				10 yes	ırs an	10
DIVISION AND STATE	pers		Less	than 1 y			9.7.8	years	10 yea	rs and		reporting on farm		hs or	months		ars	ars		years	and
·	All croppers	Total	Potal	Imonth: or less	t to 11 menths	1 year	2 to 4 years	5 to 9 ye	Tetal	10 to 14 years	15 years and over	Not rep	Total	3 months less	4 to 11 m	1 year	2 to 4 years	5 to 9 years	Total	10 to 14 years	15 vears
							ALL CRO	PPERS													
The South	776, 278	758, 805	825, 46 6	252, 742	72, 724	166, 848	155, 649	64, 910	41, 015	23, 909	17, 106	22, 390	43. 2	33, 5	9, 6	22. 1	20. 6	8, 6	5. 4	3, 2	
Eographic divisions: South Atlantic East South Central	244, 658 280, 981	237, 537 272, 801	97, 197 115, 027	80, 500 88, 292			49, 996 58, 427	23, 1 <i>5</i> 7 23, 1 <i>7</i> 5	15, 287 14, 242	8, 683 8, 445	6, 604 5, 797	7, 121 8, 180	40. 9 42. 2	83, 9 32, 4	7.0 9.8	21, 8 22, 7		9. 7 8. 5	8. 4 5. 2	3, 7 3, 1	
West South Central	250, 639		113, 242		29, 292			18, 578			4, 705		48. 5	1			19.4	7.6	4.7	2.8	
Delaware Maryland District of Columbia	225 1, 646	221 1, 565	66 840	47 228	19 112		1	30 258	22 158	14 90	8 68	4 81	29. 9 21. 7	21. 3 14. 6	8.6 7.2	24. 4 23. 3		13. 6 16. 5	10. 0 10. 1	6. 3 5. 8	
Virginia	17, 253 1, 834 69, 091	18, 647 1, 779 66, 680	4, 509 641 27, 951	2, 902 404 23, 630	237	409	380	2, 235 214 6, 167	1, 677 135 4, 124	974 70 2, 341	703 65 1,783	606 55 2, 411	27. 1 36. 0 41. 9	17. 4 22. 7 35. 4	9.7 13.3 6.5	23. 6 23. 0 22. 0	21.4	13, 4 12, 0 9, 2	10, 1 7, 6 6, 2	5. 9 3. 9 3. 5	
South Carolina Georgia Florida		98, 361	17, 677 43, 990 2, 0 °3	15, 549 36, 260 1, 490	7,730	20, 938	19, 142	4, 981 8, 939 833	3, 576 5, 352 243	1,978	1,598	1,285	37. 1 44. 7 43. 7	36, 9	7.9	21.8 21.3 24.8	19. 5	10. 5 9. 1	7. 5	4, 2 3, 1 2, 6	
AST SOUTH CENTRAL: Kentucky Tannessee		2			5, 294	11, 236		2, 192 3, 822	1, 538 2, 244		637 941	1, 023 1, 875	43. 3 43. 9	35. 8 33. 0		24. 5 23. 2		7. 5 7. 9	5, 3 4, 6	3. 1 2. 7	
Alabama Mississippi VEST SOUTH CENTRAL:	135, 293	131,600	51, 685		12, 509	30, 191	30, 480	5, 259 11, 902	3, 118 7, 842				46. 3 39. 3						4. 9 5. 6	2.9 3.3	
Arkansas Louisiana Oklahoma Texas	75, 034 49, 428 21, 055 105, 122	47, 826 20, 494	35, 449 18, 586 12, 585	12, 382 10, 088	6, 206 2, 447	10, 445 3, 986	10, 618 2, 758	4, 581 4, 646 822	393	1,884 261	132	1, 602 561	48. 5 88. 9 61. 2	25. 9 49. 2	13.0 11.9	21.8 19.4	22. 2 18. 5	4.0	7. 4 1. 9	2. 1 8. 9 1. 3	
. 1440	100, 122	102, 101	46, 670	82, 121	14, 549			8, 529		3, 102	2,041	3,015	45.7	31, 5	14.2	20.6	20. 8	8.4	5, 0	3,0	
	i i	1		ı	}		WHITE	CROPPE	RS	1			1 1	1					1 1	i	<u> </u>
The South	383, 381	872, 345	189, 520	144, 977	44, 54\$	80, 925	64, 694	23, 768	15, 438	8, 218	5, 220	11, 086	50. 9	38, 9	12.0	21, 7	17. 4	6.4	8, 6	2, 2	_
South Atlantic East South Central West South Central	120, 487 130, 742 132, 152	126, 928	65, 541	49, 887		28, 431	21, 625 21, 478 21, 591	8, 780 7, 475 7, 518	5, 203 4, 003 4, 232	2, 454			47. 6 51. 6 53. 2	39. 1 39. 3 38. 4		22, 0 22, 4 20, 8			4. 5 3. 2 3. 3	2.7 1.0 2.1	١.
OUTH ATLANTIC: Delaware	165 1,049	162 995	.53 246	41 168			82 270	18 162	18 91	10 50	8 41	8 54	32, 7 24, 7	25. 3 16. 9			19.8 27.1			6, 2 5, 0	
District of Cohambia Virginia West Virginia	1,811	10, 083 1, 756	2, 954 634	1, 846 401				1, 316 211	936 131	560 67	876 64	878 55	29. 3 86. 1	18. 3 22. 8	11. 0 13. 8	23, 8	25.0	13, 1	9, 3	5. 6 3. 8	
North Carolina South Carolina Georgia	17, 893 51, 404	50, 063	15, 418 8, 233 26, 443	12, 686 7, 212 22, 214	1, 021	3, 892	6, 329 3, 274	2, 539 1, 239 3, 104	1, 588 780 1, 559	950	638 296 613	1, 150 475	46. 5	38, 3 41, 4	8. 2 5. 9	21. 9 22. 3	19, 1	12. 0 7. 7 7. 1 6. 2	7. 5 4. 8 4. 5 3. 1	2, 9 2, 8 1, 9	
Florida	8, 423 27, 134	26, 216	1, 614 11, 681		2, 107			191 1, 893	100 1, 266	44 772	56			36.4	12.6	24.4		5, 8		1,3	
Tennessee		36, 659	15, 823 20, 463 17, 774	15, 764	4, 699	7, 725		2, 272 1, 926 1, 384	1, 260 881 596	743 850 889	517 881 207	1, 184 908 809	55.8	34. 3 43. 0	13.7 12.8	22, 9 21, 1		7. 0 5. 3	3. 9	2.8 1.5 1.2	
Arkansas Louisiana Oklahoma	17, 214	16, 721	16, 898 8, 271 10, 151	13, 388 5, 478 8, 082	2, 793	3, 801	3, 959 2, 068 2, 027	1, 054 940 576	489 641 274	821 890 189	168 251	791 498	49. 5		16.7	22.7		5.6	1, 7 3, 8	2, 3	
Texas	68, 874	,	83, 064			13, 555	12, 537	4, 943	2,828		85 1.075	410 1,947					12, 6 18, 7	3. 6 7. 4	1.7 4.2	1. 2 2. 6	

TABLE 20.—CROPPERS IN THE SOUTH, CLASSIFIED BY YEARS ON FARM AND COLOR, WITH PER CENT DISTRIBUTION, BY DIVISIONS AND STATES, 1930—Continued

[Statistics approximately comparable with 1920 are available in Tables 15, 17, 19, and 22 of Chapter VI, Volume V of 1920 Census Reports. "White" includes Mexicans and Hindus. "Colored" includes Negroes, Indians, Chinese, Japanese, and all other nonwhite races.]

												OULIOI I									===
					. 1	UMBER	;						PER	Cent	DIST	eibut	on B	Y YE.	ARS O	n var	м 1
					Repor	ting yes	ers on fa	ırm				years	Less t	han 1	year				10 yes	rsand	i over
DIVISION AND STATE	ers		Less	than 1 y	ear		23	Z	10 yea	rs and	over	reporting on farm		S OF	onths		ži.	r.s		ears	Brad
	All croppers	Total	Total	3 months or less	4 to 11 months	l year	2 to 4 years	5 to 9 years	Total	10 to 14 years	15 years and over	Not repo		3 months less	4 to 11 months	1 year	2 to 4 years	5 to 9 years	Total	10 to 14 years	15 years over
		<u>'</u> !				co	LORED	CROPPE	RS		,		<u>!</u>	.,L	'			· · ·			
The South	892, 897	381, 543	135, 946	107, 765	28, 181	85, 923	90, 955	41, 142	27, 577	15, 691	11, 866	11, 354	35. 8	28. 2	7.4	22. 5	23. 8	10.8	7, 2	4, 1	3. 1
GEOGRAPHIC DIVISIONS: South Atlantic East South Central West South Central	124, 171 150, 239 118, 487	120, 631 145, 873 115, 039	49, 486		11,081	33, 499	36, 949	15, 700		5, 991	4, 248	3, 540 4, 366 3, 448	33.9	26. 3	7.6	21. 7 23. 0 22. 8	25. 3		7.0	4.6 4.1 3.6	2,9
SOUTH ATLANTIC: Delaware Maryland	60 597	59 570	13 94	6 60	7 84	13 139	17 174	12 96	4 67	4 40	27	1 27	22, 0 16, 5			22.0 24.4		20. 8 16. 8			
District of Columbia Virginia West Virginia North Carolina South Carolina Georgia	49, 450	33, 544 30, 236 48, 298	17, 547	8 10, 944 8, 337 14, 046	499 4 1, 589 1, 107 3, 501	5 7, 382 6, 515 10, 218	7, 465 7, 739	3, 742	2, 796	1, 494	1,302	233 1, 261 810 1, 152 56	31. 2 36. 3	13. 0 32. 6 27. 6	17.4 4.7 3.7 7.2	22.0 21.5	17, 4 22, 3 25, 6 22, 6	13. 0 10. 8 12. 4 12. 1	7.6 9,2 7.9	6.3 13.0 4.1 4.9 4.4 5.8	4.8 3.4 4.3 3.4
Fiorida	1, 393 3, 116 16, 559 27, 572 102, 992	3, 011 15, 868 26, 886	978 5,629 8,968 33,911	280 877 4, 803 6, 943 25, 782	101 826	5, 621	690 3, 913 6, 727	299 1, 550 3, 838	272 984 2, 237	129 560 1, 283	143 424 954	105 691 686	32. 5 35. 5 33. 4		3, 4 5, 2 7, 5	25. 6 23. 9 20. 9	22. 9 24. 7	9. 9 9. 8	9. 0 6. 2 8. 3	4.8	4.7 2.7 3.5
WEST SOUTH CENTRAL: Arksnsas Louisiana Oklahoma Texas		31, 105 4, 409	10, 317	6, 904 2, 006	3, 413 378	6, 644 929	7, 550 731	3, 706 246	119	72	1, 394 47	1, 109 151	33. 2 54. 1	22, 2 45. 5	11.0 8.6	21, 4 21, 1	20, 6 24, 3 16, 6 23, 4	11.9 5.6	9.3 2.7	2.7 4.8 1.6 3.8	4.8 1.1

¹ All percentages based on number of croppers reporting number of years on farm.

DAYS OF OTHER OCCUPATION

The question carried on the 1930 schedule relating to days of other occupation was confined to the number of days the operator worked for pay in 1929 at jobs not connected with the farm operated. Thus, the number of days of work performed off the farm by those operators who were self-employed would be excluded; therefore, the results do not represent the total number of days which farm operators spent off their farms in an effort to obtain additional income. It should also be pointed out that farming operations of a very large number of these operators were only incidental and supplemental to a wide range of other occupations, particularly near large cities.

Those operators who reported days of other occupation are shown in 8 specified groups with the number of days of employment reported, while those who gave the answer "None", or who failed to answer the question, are separately grouped under "Operators not reporting days of other occupation."

Table 21 is presented in an effort to give some idea as to the number who worked only a few days off their farms, and the number who were really part-time farmers. Of the 6,288,648 farm operators at this census, 1,902,898, or 30.3 per cent, reported 189,868,388 days of work for pay in 1929 at jobs not connected with the farms they operated. This was an average of 100 days per farm. Of the farm operators in 1930, about 1 out of every 8 spent less than 50 days off the farm in gainful employment in 1929; about 1 out of every 12 spent from 50 to 149 days, and a like propor-

tion spent 150 or more. Of those who worked off their farms, 14 per cent each reported 250 days or over, and the total days for this group represented 42.5 per cent of all days farm operators were gainfully employed off their farms in 1929. In the group 250 days and over the average number of days spent off the farm was 302.

A higher proportion of the farm operators in the New England States spent some time off their farms in other employment in 1929 than in any other geographic division; the lowest proportion for the divisions was reported in the West North Central; the percentages for the two divisions being, respectively, 44.7 and 23.6. Among the States the range varied from a high of 49.4 in both Maine and Vermont to a low of 17.7 in Nebraska. The average number of days varied from 145 in the Pacific division to 81 in both the West North Central and West South Central divisions, while among the States the average number of days varied from 189 in Rhode Island to 46 in North Dakota.

Table 22 presents the number of days of other occupation by color and tenure of operator. Information is not available for the number of operators reporting in each color and tenure class. Of the days of other occupation, 65.7 per cent were reported by owner-operators, 0.7 per cent by managers, and 33.6 per cent by tenants. Therefore, considering the proportion of farmers in each tenure class, it appears that the practice of working off the farm is more prevalent among owners than either managers or tenants.

Table 21.—DAYS OF OTHER OCCUPATION OF FARM OPERATORS, WITH PER CENT DISTRIBUTION, BY SPECIFIED GROUPS, FOR THE UNITED STATES, 1929

[Statistics for divisions and States in Table 23]

OPERATORS NOT REPORTING DAYS OF OTHER OCCUPATION PER CENT DISTRIBUTION OPERATORS REPORTING DAYS OF OTHER OCCUPATION All farm Number of operators GROUI Operators Average number of days reporting days of other Per cent of all Number of Number of Number Per cent operators Total occupation Total 6, 288, 648 1, 902, 898 30. 3 189, 868, 388 100 100.0 4, 385, 750 69 7 100.0 6, 243, 742 10, 657, 622 12, 351, 723 9, 924, 608 20, 028, 067 23, 279, 486 26, 727, 302 80, 655, 778 516, 102 228, 068 217, 032 118, 427 183, 080 143, 485 129, 400 267, 304 Under 25 days. 8.2 5.3 1.9 2.3 2.3 4.3 12 32 57 84 109 17. 2 11. 4 6. 2 9. 6 7. 5 10. 5 12. 3 14. 1 42. 5 150 to 199 days_____ 250 days and over

AGE, YEARS ON FARM, AND DAYS OF OTHER OCCUPATION

431

TABLE 22.—DAYS OF OTHER OCCUPATION IN 1929 REPORTED BY FARM OPERATORS, BY COLOR AND TENURE, WITH PER CENT DISTRIBUTION, FOR THE UNITED STATES

[Statistics for divisions and States in Tables 24, 25, 26, and 27. "White" includes Mexicans and Hindus. "Colored" includes Negroes, Indians, Chinese, Japanese, and all other nonwhite races.]

	NUMBEI	COF DAYS OF OCCUPATION	OTHER		ENT DIS BY T				OF DAYS OF OCCUPATION	OTHER		INT DIST BY TE	
TENURE	All farm operators reporting	White	Colored	All farm opera- tors report- ing	White	Col- ored	TENUER	All farm operators reporting	White	Colored	All farm operators reporting	White	Col- ored
Total Owners Full owners Part owners	189, 868, 388 124, 762, 674 110, 395, 766 14, 360, 908	169, 742, 179 118, 022, 564 105, 069, 954 12, 952, 610	20, 126, 209 6, 740, 110 5, 325, 812 1, 414, 298	100. 0 65. 7 58. 1 7. 6	69. 5 61. 9	100. 0 33. 5 26. 5 7. 0	Managers Tenants Cash Other	1, 383, 034 63, 722, 680 19, 387, 021 44, 335, 639	1, 334, 788 50, 384, 827 16, 706, 166 33, 678, 661	48, 246 13, 337, 853 2, 680, 855 10, 656, 998	0. 7 33. 6 10. 2 23. 4	0. 8 29. 7 9. 8 19. 8	0. 2 66, 3 13, 3 53, 0

AGRICULTURE

TABLE 23.—DAYS OF OTHER OCCUPATION OF ALL FARM OPERATORS, WITH PER

-			and constitutions and the con-	THE PARTY NAMED IN	Priis I de la complete de la complete de la complete de la complete de la complete de la complete de la comple		OPR	eatoes ri	eport	ING DA	YS OF OTH	ER O	CUPATIO	מס	·	г —		
- PARTICIPATION OF THE PERSON OF THE PERSON OF THE PERSON OF THE PERSON OF THE PERSON OF THE PERSON OF THE PERSON OF THE PERSON OF THE PERSON OF THE PERSON OF THE PERSON OF THE PERSON OF THE PERSON OF THE PERSON OF THE PERSON OF THE PERSON OF THE PERSON OF THE PERSON OF THE PERSON OF THE PERSON OF THE PERSON OF THE PERSON OF THE PERSON OF THE PERSON OF THE PERSON OF THE PERSON OF THE PERSON OF THE PERSON OF THE PERSON OF THE PERSON OF THE PERSON OF THE PERSON OF THE PERSON OF THE PERSON OF THE PERSON OF THE PERSON OF THE PERSON OF THE PERSON OF THE PERSON OF THE PERSON OF THE PERSON OF THE PERSON OF THE PERSON OF THE PERSON OF THE PERSON OF THE PERSON OF THE PERSON OF THE PERSON OF THE PERSON OF THE PERSON OF THE PERSON OF THE PERSON OF THE PERSON OF THE PERSON OF THE PERSON OF THE PERSON OF THE PERSON OF THE PERSON OF THE PERSON OF THE PERSON OF THE PERSON OF THE PERSON OF THE PERSON OF THE PERSON OF THE PERSON OF THE PERSON OF THE PERSON OF THE PERSON OF THE PERSON OF THE PERSON OF THE PERSON OF THE PERSON OF THE PERSON OF THE PERSON OF THE PERSON OF THE PERSON OF THE PERSON OF THE PERSON OF THE PERSON OF THE PERSON OF THE PERSON OF THE PERSON OF THE PERSON OF THE PERSON OF THE PERSON OF THE PERSON OF THE PERSON OF THE PERSON OF THE PERSON OF THE PERSON OF THE PERSON OF THE PERSON OF THE PERSON OF THE PERSON OF THE PERSON OF THE PERSON OF THE PERSON OF THE PERSON OF THE PERSON OF THE PERSON OF THE PERSON OF THE PERSON OF THE PERSON OF THE PERSON OF THE PERSON OF THE PERSON OF THE PERSON OF THE PERSON OF THE PERSON OF THE PERSON OF THE PERSON OF THE PERSON OF THE PERSON OF THE PERSON OF THE PERSON OF THE PERSON OF THE PERSON OF THE PERSON OF THE PERSON OF THE PERSON OF THE PERSON OF THE PERSON OF THE PERSON OF THE PERSON OF THE PERSON OF THE PERSON OF THE PERSON OF THE PERSON OF THE PERSON OF THE PERSON OF THE PERSON OF THE PERSON OF THE PERSON OF THE PERSON OF THE PERSON OF THE PERSON OF THE PERSON OF THE PERSON OF THE PERSON OF THE PERSON OF THE PERSON OF THE PERSON OF THE PERSON OF THE PERSON OF THE PERSON	DIVISION AND STATE	All farzn	Allo	perat	ors reportin	g	Un	der 25 day	s	25	to 49 days	3	50	to 74 days	; r	75	to 99 day	ys
	HITIGUR AND BIAIN	operators	Number of opera- tors	Fer cent of all oper- ators	Number of days	Av- erage mun- ber of days	Num- ber of opera- tors	Number of days	Av- erage num- ber of days	ber of opera- tors	Number of days	Av- erage num- ber of days	Num- ber of opera- tors	Number of days	Av- erage num- ber of days	Num- ber of opera- tors	Number of days	
-	United States	6, 288, 648	1, 902, 998	30. 3	189, 565, 365	100	516, 102	6, 243, 742	12	328, 068	10, 657, 622	32	217, 032	12 351,728	57	118, 427	9, 924, 608	8
	GEOGRAPHIC DIVISIONS:	124 666										ļ						
	New England Middle Atlantic	124, 925 357, 603	55, 877 124, 644				9, 196 28, 934	109, 789 319, 376	12 11		207, 995 489, 753	33 32			57 57	3, 150		
I	East North Central	966, 502					83, 995	930, 768	11		1, 255, 646	32			57		542, 242 1, 176, 825	
	West North Central	1, 112, 755	262, 477				106, 276		11		1, 410, 909	32			57	12,043	1, 016, 522	2
į	South Atlantic	-7 - 0 (0)	336, 110				69, 024	876, 326	13	56, 552	1, 812, 167	32	41,057		56	22, 394	1, 854, 491	1
1	East South Central West South Central						90, 516		13			82	46, 713		58	24, 041	1, 989, 102	2
1	Mountain	1, 103, 134 241, 314	322, 311 80, 630	29. 2 33. 2			94,300		13			83	44, 645		58		2, 024, 959	
	Pacific	261, 733	97, 416		9, 407, 509 14, 107, 047			218, 324 193, 789	12 12		408, 821 382, 493	33 33	8, 722 9, 114	511,717 528,901	59 58		,	
1	NEW ENGLAND:				14,20,1,021	-	Trig (SI/U)	100,100		11,016	902, 300		0, 113	020, 801		0,100	525, 008	5 -
	Maine	39,006	19, 253	49. 4	2, 492, 298	129	8,475	41, 587	12	2, 389	77, 965	83	1, 903	108, 213	57	1, 121	92, 894	
1	New Hampshire	14, 906	7,071		984, 240			12, 104	12		27, 803		653	37, 156	57	419	92, 894 35, 046	
1	Vermont	24, 898	12, 294		1, 592, 017	129	2, 544	30, 807	12		55, 313	33	1, 158	65, 571	57	632	52, 309	
ĺ	Massachusetts	25, 598	9,852				1 -,	13, 955	12	768	25, 562	33	715	41, 325	58	576	49, 216	
1	Rhode Island Connecticut	3, 322 17, 195	987	29.7	186, 206			1,060	12		2, 575		71	3,994	56	31	2, 677	
	Middle Atlantic:	17,190	6, 420	37. 3	1, 028, 119	160	866	10, 276	12	580	18, 777	32	468	26, 601	57	871	31, 291	Ų
1	New York	159, 806	49,036	30.7	6, 286, 869	128	11, 281	125, 744	11	6,037	195, 438	82	4, 445	252, 730	57	2, 517	211, 176	1
ļ	New Jersey	25, 378	5, 891				903	10, 431	12		19, 207	33	509	29, 108	57	2, 317	27, 011	
١	Pennsylvania	172, 419	69, 717	40.4	8, 345, 109	120	16,750	183, 201	11		275, 108	32			57	3, 656	304, 055	
l	EAST NORTH CENTRAL:	****												,		•	,	1
١	Ohio Indiana	219, 296 181, 570						183, 004	11	8, 268	266, 217	32	5, 677	316, 133	56	2, 988	248, 291	
١	Illinois	214, 497	51, 581					171, 196 212, 079	12 11	.,	252, 095	32	5, 594	316, 133	57	2,918		
1	Michigan	169, 272					18, 559	191, 197	10		264, 105 251, 490	32 33	4, 878 5, 483	275, 740 314, 593	57 57	2, 340 3, 435		
١	Wisconsin	181, 767	44, 781					173, 292	11	6, 783	221, 739	33	4, 099		57	2, 427	287, 340 203, 169	
I	WEST NORTH CENTRAL:										•		.,	,	- '	_,,	200, 100	1
l	Minnesota	185, 255 214, 928			1			188, 319	11	6, 859	224, 259	33	3, 778	216, 681	57	2, 210	186, 859	
1	Missouri	255, 940					16, 618 21, 611	178, 796 250, 225	11	5, 892	190, 893	32	8, 175	181, 503	57	1, 475	124, 194	
1	North Dakota	77, 975			835, 969			119, 478	12 10	,	418, 196 77, 960	32 32	8, 792 1, 095	498, 821	57	4, 286		
ł	South Dakota	83, 157					7, 851	83, 478	11	2, 641	85, 481	32	1, 350	63, 450 78, 667	58 58	524 664	44, 568 56, 476	
1	Nebraska	129, 458	22, 859			71	11, 285	117, 399	10		121,048	32	1,801	103, 697	58	793	67, 658	
	Kausas	166, 042	51, 071	30.8	4, 029, 409	79	21,306	240, 231	11	9, 127	293, 072	32	4, 695	207, 406	57	2, 141	180, 909	
l	Delaware	9, 707	2,911	30. O	200 000										1			l
ı	Maryland						502 2, 508	6, 254 29, 005	12 12	487	15, 090	31	893	21, 635	55	173	14, 296	
1	District of Columbia	104	20				2,000	28, 000 54	18	1, 819	59, 091	32	1, 398	77, 157	55	810	66, 255	
1	Virginia	170, 610	69, 471				10, 775	134, 712	13	9, 162	290, 772	32	7, 925	72 440, 186	72 56	4,400	862, 886	ŀ
İ	West Virginia	82, 641	39, 503				6,003	75, 982	13		161, 123	32	4, 221	234, 263	55	2, 536	206, 442	
1	North Carolina	279, 708	78, 371			93	18, 287	233, 041	13	14, 881	473, 073	82	10, 776	603, 342	56	5, 712	472, 142	
l	Georgia	157, 931 255, 598					11, 125	143, 572	13	10,099	328, 097	32	6, 673	380, 873	57	3, 887	325, 277	
	Flerida	58, 966	18, 815				17, 933 1, 888	228, 870 24, 826	. 13		418, 593	32	7, 707	432, 869	56	8, 676	305, 388	
1	EAST SOUTH CENTRAL:				, some o 1943	1	a, 400	4×, 000	. 10	2, 011	66, 328	83	1, 963	111, 422	57	1, 200	101, 805	l
	Kentucky	240, 499			8, 804, 404		17, 652	232, 397	13	15, 678	501, 957	32	12, 297	678, 233	55	6, 314	516, 427	-
	Tennessee	245, 657			8,644,011	94	21, 159	281, 561	13	18, 066	583, 129	32	12, 508	697, 224	56	6, 857	561, 730	
1	Alabama Mississippi	257, 395 312, 663	74, 493 92, 213				22, 213	289, 542	13		544, 924	83	10,000	568, 911	57	5,009	419, 720	
	West South Central:	, 000	66, AIJ	40. 0	v, m1, V US	72	29, 492	407, 177	14	23, 325	763, 526	33	11,908	688, 319	58	5, 861	491, 225	
ĺ	Arkansas	242, 234	77, 266		5, 707, 907	74	22,067	288, 246	12	17, 895	588, 962	33	11 000	800	-		488 545	!
ı	Louisiana	161, 448	48, 097	29.8	3 , 885, 251	81	11,729	161, 398	14		391, 547	88	11, 809 7, 696	680, 117 448, 527	58 58	5, 666 4, 530	477, 016 385, 358	
ı	Oklahoma Teras	208, 866	61,605		5,089,808		21, 439	256, 432	12	11, 789	882, 973	32	7,098	409, 624	58	3, 789	323, 991	
١	Mountain:	495, 480	135, 343	27.3	11, 576, 635	86	39, 065	500, 691	13	28, 355	932, 820	83	18, 042	1,041,309	58	9, 896	838, 599	
ľ	Montana	47, 495	14, 202	29. 9	1, 331, 826	94	4, 501	53, 837	12	9 500	00.000		1					
l	Idaho	41,674	15, 848	36. 8	1, 626, 626		4, 027	49, 144	12	2, 522 2, 689	82, 952 88, 109	83 33	1, 482	87, 275	59	984	84, 787	
	Wyoming	16,011	4,858		550, 99G	113	1,014	12, 406	12	836	27, 829	33	1, 736 562	101, 653 83, 145	59 59	1,068 885	91, 928 33, 814	
	Celerade	59, 956	17, 228		1, 984, 432	115	4, 396	52,044	12	2, 506	81, 831	83	1, 730	101, 070	58	1, 260	109, 287	
	Arizona.	31, 404 14, 173	9, 895 4, 465		1, 340, 404	185	1, 177	14,910	13	1, 299	42,620	83	1, 170	68, 772	59	1,009	88, 037	
	Utah	27, 159	18,687		747, 480 1, 704, 044	167 131	453 2, 275	5, 797 28, 596	13	466	15, 548	33	428	25, 055	59	318	27, 580	
	Nevada	8, 442		28. 7	121,701	123	162	2, 090	13 13	1,957 169	64, 293	33	1, 481	86, 861	59	1,047	90, 442	
1	PACIFIC:				1		-50	-4 000	+ 3	708	5, 639	33	133	7, 886	59	81	7, 151	
	Washington	70, 904		42.0	4, 101, 906	128	5, 368	64, 110	12	3, 472	115, 119	33	2, 678	155, 583	58	1,904	161, 463	
	Oregon	55, 153 135, 676	25, 155 42, 511	45. 6	8, 120, 200	124	5, 242	64, 175	12	3, 446	113, 843	33	2, 490	143, 569	58	1,689	143, 134	
		LOG. D/Bir	42.511	A1. 34	6, 884, 941	162	5, 246	65, 504	12	4,660	153, 531	33			~~		~ y ~ ~ * j	

All percentages based on number of farm operators reporting days of other occupation.

CENT DISTRIBUTION, BY SPECIFIED GROUPS, BY DIVISIONS AND STATES, 1929

		OPERA	TORS R	PORTING D	AYS OF	OTH ER	OCCUPATION	0 0-0 0	ntinued			OPERA						7-0-2		M		_
101	0 to 149 da	ys	15	0 to 199 da	ys	20	0 to 249 da	ya	250	days and o	ver	NOT REING DAY	occu-	Pi		T DISTE PECIFIE					¥	
Num- ber of opera- tors	Number of days	Av- erage num- ber of days	Num- ber of opera- tors	Number of days	Av- erage num- ber of days	Num- ber of opera- tors	Number of days	Av- erage num- ber of days	Num- ber of opera- tors	Number of days	Av- erage num- ber of days	Number of opera- tors	Per cent of all opera- tors	Un- der 25 days	25 to 49 days	50 to 74 days	75 to 99 days	100 to 149 days	199	200 to 249 days	250 days and over	1
183, 080	20, 028, 067	109	143, 485	23, 279, 486	162	129, 400	26, 727, 362	207	267, 204	80, 655, 778	302	4, 885, 750	69.7	27.1	17. 2	11.4	6. 2	9. 6	7. 5	6 , B	14.0	1
6, 213 12, 873 25, 604 18, 556 88, 909 35, 906 27, 900 7, 262 9, 857	2, 033, 124 4, 195, 866	111 110 110 110 108 108 110 113	29, 925	3, 880, 054 2, 358, 078 4, 795, 738 3, 636, 451 2, 754, 531	163 163 164 160 160 163 166 165	5, 954 12, 232 20, 726 12, 126 28, 195 20, 961 14, 315 5, 505 9, 386	2, 538, 530 4, 299, 063 2, 516, 218	208	14, 080 25, 461 43, 623 30, 772 50, 054 33, 042 30, 484 14, 392 25, 396	7, 619, 002 13, 091, 965 9, 425, 438	298 299 300 306 297 298 308 313	69, 048 232, 959 690, 097 850, 278 722, 358 714, 586 780, 823 161, 284 164, 317	55. 3 65. 1 71. 4 76. 4 68. 2 67. 3 70. 8 66. 8 62. 8	16. 5 23. 2 30. 4 40. 5 20. 5 26. 0 29. 3 22. 5 16. 3	11. 4 12. 1 14. 0 16. 6 16. 8 21. 2 21. 7 15. 5 11. 9	8.9 9.1 9.3 9.4 12.2 13.4 13.9 10.9	5. 6 5. 2 5. 1 4. 6 0. 7 6. 9 7. 4 7. 7 6. 3	11. 1 10. 3 9. 3 7. 1 11. 6 10. 3 8. 7 9. 1 10. 1	10. 6 9. 7 8. 6 5. 5 6. 5 5. 3 9. 4 10. 3	10. 7 9. 8 7. 5 4. 6 8. 4 6. 0 4. 4 6. 9	9.5 9.5 18.0	3 4 5 6 7 8
2, 252 843 1, 224 1, 148 91 655	247, 361 92, 855 134, 602 132, 190 10, 197 71, 831	110 110 110 115 112 110	2, 164 840 1, 133 955 117 740	351, 194 136, 482 183, 736 158, 453 19, 238 119, 986	162 162 162 166 164 162	2, 073 815 1, 096 1, 111 109 750	428, 517 168, 895 227, 591 232, 322 22, 971 155, 750	207 207 208 209 211 208	3, 876 1, 627 2, 810 3, 375 402 1, 990	1, 144, 567 473, 899 842, 088 1, 019, 314 123, 494 593, 607	295 291 300 302 307 298	19, 753 7, 835 12, 604 15, 746 2, 335 10, 775	50. 6 52. 6 50. 6 61. 5 70. 3 62. 7	18.0 14.4 20.7 12.2 9.0 13.5	12. 4 12. 1 13. 8 7. 8 7. 8 9. 0	9.9 9.2 9.4 7.3 7.2 7.3	5. 8 5. 9 5. 1 5. 8 3. 1 5. 8	11.7 11.9 10.0 11.7 9.2 10.2	11. 2 11. 9 9. 2 9. 7 11. 9	10, 8 11, 5 8, 9 11, 3 11, 0 11, 7	20. 1 23. 0 22. 9 34. 3 40. 7 31, 0	12 13 14 15
4, 810 622 7, 435	532, 153 68, 227 817, 720	110 110 110	4, 350 593 7, 183	711, 193 96, 251 1, 164, 032	163 162 162	4, 732 592 6, 908	983, 011 122, 283 1, 433, 236	208 207 207	10, 858 1, 774 12, 829	3, 275, 424 537, 053 3, 806, 525	302 303 297	110, 770 19, 487 102, 702	69. 3 76. 8 59. 6	23. 0 15. 3 24. 0	12. 3 9. 9 12. 2	9, 1 8, 6 9, 2	5. 1 5. 4 5. 2	9.8 10.6 10.7	8. 9 10. 1 10. 3	9. 7 10. 0 9. 9	30. 1	18
6, 304 5, 828 4, 465 5, 664 8, 843	679, 282 577, 996 494, 384 630, 376 433, 264	108 108 111 111 113	5, 914 5, 854 3, 664 5, 091 3, 321	958, 687. 950, 591 591, 413 830, 682 548, 681	162 162 161 163 165	5, 748 4, 481 2, 843 4, 841 2, 813	1, 187, 070 924, 099 588, 101 1, 010, 170 589, 623	207 206 207 209 210	12, 815 9, 882 6, 302 9, 539 5, 085	3, 833, 910 2, 960, 471 1, 926, 124 2, 831, 331 1, 540, 129	299 300 306 297 303	155, 653 125, 481 162, 916 109, 061 136, 986	71. 0 69. 1 76. 0 64. 4 75. 4	25, 0 25, 3 36, 7 30, 8 36, 6	13. 0 14. 0 15. 9 12. 8 15. 1	8,9 10,0 9,5 9,1 9,2	4.7 5.2 4.5 5.7 5.4	9.9 9.5 8.7 9.4 8.6	9.3 10.4 7.1 8.4 7.4	9.0 8.0 5.5 8.0 6.3	17.6 12.2 15.8	21 22 23
3, 223 2, 615 6, 870 669 793 1, 117 3, 269	360, 522 286, 637 746, 289 75, 008 87, 871 122, 402 354, 395	112 110 109 112 111 110 108	2, 837 2, 069 5, 113 585 657 817 2, 335	466, 142 342, 028 830, 058 97, 246 108, 746 134, 496 379, 362	164 165 162 166 166 165 162	2, 011 1, 863 4, 461 414 566 722 2, 089	420, 450 389, 001 919, 667 86, 858 119, 066 140, 629 431, 547	209 209 206 210 210 207 207	3, 999 5, 323 10, 697 872 1, 193 2, 579 6, 109	1, 209, 729 1, 635, 415 3, 255, 399 271, 401 369, 622 801, 385 1, 882, 487	303 307 304 311 310 311 308	142, 940 176, 498 181, 857 59, 971 67, 442 106, 599 114, 971	77. 2 82. 1 71. 1 76. 9 81. 1 82. 3 69. 2	41.1 41.7 28.4 63.4 50.0 49.4 41.7	16. 2 15. 3 17. 4 13. 5 16. 8 16. 4	8.9 8.3 11.9 6.1 8.6 7.9 9.2	5. 2 3. 8 5. 7 2. 9 4. 2 3. 5 4. 2	7.6 6.8 9.3 3.7 5.0 4.9 6.4	6.7 5.4 6.9 3.2 4.2 3.6 4.6	4.8 4.8 6.0 2.3 3.6 3.2 4.1	9.5 13.9 14.4 4.8 7.6 11.3	27
353 1, 734 3 9, 300 5, 210 8, 827 5, 380 5, 608 2, 488	37, 016 187, 367 322 993, 615 566, 223 945, 201 590, 095 603, 692 272, 335	105 108 107 107 109 107 110 108	293 1, 524 7, 381 4, 805 5, 915 4, 104 3, 650 2, 253	47, 929 245, 060 1, 180, 093 772, 298 938, 636 668, 113 581, 997 361, 612	164 161 160 161 159 163 159 161	221 1, 536 7, 601 4, 220 5, 519 8, 242 3, 770 2, 086	45, 187 816, 467 1, 551, 828 869, 115 1, 125, 612 667, 527 772, 298 427, 660	204 206 204 206 204 206 205 205	489 3, 060 13 12, 927 7, 498 8, 454 4, 974 7, 713 4, 926	146, 491 917, 194 4, 330 3, 794, 231 2, 218, 900 2, 487, 414 1, 468, 799 2, 324, 155 1, 489, 800	300 300 333 294 296 294 295 301 302	6, 796 28, 814 84 101, 139 43, 138 201, 337 108, 447, 192, 452 40, 151	70. 6 66. 7 80. 8 59. 3 52. 2 72. 0 68. 7 75. 3 68. 1	17. 2 17. 4 15. 0 15. 5 15. 2 23. 3 22. 5 28. 4 10. 0	16. 7 12. 6 13. 2 12. 7 19. 0 20. 4 20. 7 10. 7	13. 5 9. 7 5. 0 11. 4 10. 7 13. 7 12. 2 10. 4	5.9 5.6 6.3 6.4 7.3 7.9 5.8 6.4	12. 1 12. 1 15. 0 13. 4 13. 2 11. 3 10. 9 8. 9 18. 2	10. 1 10. 6 10. 6 12. 2 7. 5 8. 3 5. 8 12. 0		16. 8 21. 3 65. 0 18. 6 19. 0 10. 8 10. 1 12. 2 26. 2	38 39
12, 213 10, 429 6, 375 6, 889	1, 315, 028 1, 117, 902 695, 600 749, 851	108 107 109 109		1, 171, 599 1, 184, 182 655, 091 675, 579	159 160 161 162	6, 929 6, 354 3, 995 3, 683	1, 414, 277 1, 299, 185 818, 848 755, 063	204 204 205 205	10, 025 9, 991 6, 138 6, 888	2, 974, 486 2, 969, 098 1, 837, 561 2, 067, 168	297 297 296 300	158, 011 153, 223 182, 902 220, 450	64. 1 62. 4 71. 1 70. 5	19. 9 22. 9 29. 8 32. 0	17. 7 19. 5 22. 4 25. 3	13. 9 13. 5 13. 4 12. 9	7. 1 7. 4 6. 7 6. 4	13.8 11.3 8.6 7.5	8,3 7.6 5.5 4.5	7.8 6.9 5.4 4.0	11. 3 10. 8 8. 2 7. 5	41 42 43 44
7, 815 8, 769 4, 562 12, 254	801, 515 417, 832 498, 703 1, 347, 587	110 111 109 110	8, 882 2, 491 3, 473 7, 094	624, 506 410, 269 568, 454 1, 151, 302	161 165 164 162	3, 480 1, 882 2, 848 6, 105	715, 080 386, 967 585, 093 1, 257, 152	205 206 205 206	5, 152 4, 193 6, 607 14, 532	1, 531, 565 1, 283, 358 2, 064, 538 4, 507, 175	297 306 312 310	165, 068 118, 348 142, 261 360, 146	68, 1 70, 2 69, 8 72, 7	28. 6 24. 4 34. 8 28. 9	23. 2 24. 5 19. 1 21. 0	15. 3 16. 0 11. 5 13. 3	7, 3 9, 4 6, 2 7, 3	9, 5 7, 8 7, 4 9, 1	5.0 5.2 5.6 5.2	4.5 3.9 4.6 4.5	6. 7 8. 7 10. 7 10. 7	45 46 47 48
1, 119 1, 235 481 1, 554 1, 133 439 1, 196 105	127, 503 138, 646 54, 628 174, 600 130, 756 50, 067 133, 758 12, 009	114 112 114 112 115 114 112 114	1, 070 1, 204 478 1, 531 1, 407 500 1, 251 107	177, 336 198, 686 80, 019 254, 483 237, 362 83, 067 207, 694 17, 919	166 165 167 166 169 166 166 167	722 916 343 1,176 853 424 1,022	152, 052 192, 871 71, 820 247, 148 180, 048 88, 921 213, 709 10, 415	211 211 209 210 211 210 209 213	1, 802 2, 473 759 3, 085 1, 847 1, 437 2, 808 181	566, 584 765, 589 237, 829 963, 969 577, 899 451, 455 878, 691 58, 592	314 310 313 312 313 314 313 324	23, 293 26, 326 11, 153 42, 718 21, 509 9, 708 14, 122 2, 455	70. 1 63. 2 69. 7 71. 2 68. 5 68. 5 52. 0 71. 3	31. 7 26. 2 20. 9 25. 5 11. 9 10. 1 17. 5 16. 4	17. 8 17. 5 17. 2 14. 5 13. 1 10. 4 15. 0 17. 1	10.4 11.3 11.6 10.0 11.8 9.6 11.4 13.5	6.9 7.0 7.9 7.8 10.2 7.1 8.0 8.2	7. 9 8. 0 9. 9 9. 0 11. 5 9. 8 9. 2 10. 6	7.5 7.8 9.8 8.9 14.2 11.2 9.6 10.8	5.1 6.0 7.1 6.8 8.6 9.5 7.8 5.0	12. 7 16. 1 15. 6 17. 9 18. 7 32. 2 21. 5 18. 3	49 50 51 52 53 54 55
8, 033 2, 669 4, 155	345, 659 299, 574 465, 421	114 112 112	3, 294 2, 454 4, 313	545, 561 403, 691 708, 261	166 165 164	3, 237 2, 163 3, 986	685, 077 455, 382 832, 697	212 211 209	6, 764 5, 002 13, 630	2, 029, 334 1, 496, 832 4, 209, 367	300 299 309	41, 154 29, 998 93, 165	58. 0 54. 4 68. 7	18, 0 20, 8 12, 3	11.7 13.7 11.0	9. 0 9. 9 9. 3	6. 4 6. 7 6. 1	10, 2 10, 6 9, 8	11.1 9.8 10.1	10.9 8.6 9.4	22. 7 19. 9 32. 1	57 58 59

Table 24.—DAYS OF OTHER OCCUPATION IN 1929 REPORTED BY FARM OPERATORS, BY TENURE, BY DIVISIONS AND STATES

DIVISION AND STATE		and the state of the state of the state of the state of the state of the state of the state of the state of the state of the state of the state of the state of the state of the state of the state of the state of the state of the state of the state of the state of the state of the state of the state of the state of the state of the state of the state of the state of the state of the state of the state of the state of the state of the state of the state of the state of the state of the state of the state of the state of the state of the state of the state of the state of the state of the state of the state of the state of the state of the state of the state of the state of the state of the state of the state of the state of the state of the state of the state of the state of the state of the state of the state of the state of the state of the state of the state of the state of the state of the state of the state of the state of the state of the state of the state of the state of the state of the state of the state of the state of the state of the state of the state of the state of the state of the state of the state of the state of the state of the state of the state of the state of the state of the state of the state of the state of the state of the state of the state of the state of the state of the state of the state of the state of the state of the state of the state of the state of the state of the state of the state of the state of the state of the state of the state of the state of the state of the state of the state of the state of the state of the state of the state of the state of the state of the state of the state of the state of the state of the state of the state of the state of the state of the state of the state of the state of the state of the state of the state of the state of the state of the state of the state of the state of the state of the state of the state of the state of the state of the state of the state of the state of the state of the state of the state of the state of the state of t	Owners				Tenants	-
	Total	Allowners	Full owners	Part owners	Managers	All tenants	Cash	Other
United States.	189, 868, 388	194, 762, 674	110, 395, 766	14, 366, 908	1, 883, 034	63, 722, 680	19, 387, 021	44, 385, 6
EOGRAPHIC DIVISIONS:								
Now England.	7, 955, 217	7, 276, 166	6, 960, 877	315, 289	75, 314	603, 737	467, 809	185,1
Middle Atlantic	15, 544, 549	13, 492, 197	12, 864, 381	627,816	102, 919	1, 949, 433	1, 232, 846	716,
East North Central	28, 906, 990	22, 731, 928	20, 242, 412	2, 489, 516	140, 999	6, 034, 063	2, 817, 448	3, 216,
West North Central	21, 348, 440	13, 009, 380	10, 584, 443	2, 424, 937	134, 871	8, 204, 189	3, 443, 185	4, 761,
South Atlantic	36, 463, 415	23, 314, 152	20, 621, 032	2, 693, 120	306, 807	12, 842, 456	4, 004, 153	8, 838,
East South Central	29, 876, 520	15, 474, 789	13, 398, 913	2, 075, 876	76, 918	14, 324, 813	2, 937, 451	11, 387,
West South Central	26, 258, 701	10, 342, 810	8, 582, 836	1,759,974	144, 300	15, 771, 591	2, 419, 573	13, 352,
Mountain	9, 467, 509	7, 293, 450	6, 211, 228	1,082,222	102, 547	2, 011, 512	811, 886	1, 199,
Pacific	14, 107, 047	11, 827, 802	10, 929, 644	898, 158	298, 359	1, 980, 886	1, 252, 870	728,
VEW ENGLAND:								
Maine	2, 492, 298	2, 312, 498	2, 245, 783	66,715	14, 684	165, 116	130, 428	. 34,
New Hampshire	984, 240	904, 069	859, 274	44,795	9, 116	71, 055	56, 595	14,
Verment	1, 592, 017	1, 417, 140	1, 347, 170	69, 970	19, 929	154, 948	112, 408	42
Massachusetts	1, 672, 337	1, 541, 481	1, 461, 594	79, 887	19, 128	111,728	85, 380	26
Rhode Island	186, 206	160, 299	152,086	8, 213	1, 466	24, 441	20, 252	4
Connecticut	1,028,119	940, 679	894, 970	45, 709	10, 991	76, 449	62,746	18
New York	6, 286, 869	5, 582, 053	5, 252, 588	299, 465	49, 525	685, 291	455, 470	229
New Jersey	40			27, 593	9, 688	106, 558	76, 856	
Pennsylvania.	909, 571	793, 325	765, 732			1, 157, 584		29
AST NORTH CENTRAL:	8, 348, 109	7, 146, 819	6, 846, 061	300, 758	43, 706	1, 107, 084	700, 520	457
		2 422 442		405 550		1 400 000	mno ma4	~~
Obio.	7,672,804	6, 153, 443	5, 667, 685	485, 758	28, 272	1, 490, 879	788, 564	702
Indiana.	6, 393, 709	4, 789, 294	4, 125, 994	663,300	26, 920	1, 577, 495	601, 072	978
Ilitools.	4, 548, 343	2, 952, 939	2, 402, 871	\$50, 568	28, 340	1, 567, 064	638, 012	929
Michigan	6, 347, 179	5, 486, 815	4, 983, 246	503, 569	33, 629	826, 735	424, 299	402
Wisconsin	3, 945, 16 5	3, 349, 437	3, 063, 116	286, 321	23, 838	571,890	865, 501	206
EST NORTH CENTRAL:	l l		1					
Minnesota	3, 272, 961	2, 523, 374	2, 171, 245	352, 129	12, 265	737, 322	437, 541	299
Iowa	3, 328, 467	1, 970, 211	1, 668, 648	201,663	28, 277	1, 329, 879	824,847	505
Missouri	7, 274, 513	4, 499, 269	3, 833, 310	665, 959	3 5, 856	2, 739, 388	1, 019, 338	1,720
North Dakota	835, 969	491, 080	289, 418	201, 662	9, 207	335, 682	74, 240	261
South Dakota	989, 407	522, 000	344, 635	177, 365	7, 095	460, 312	163, 345	296
Nebraska	1, 617, 714	849, 123	661, 652	187, 481	19,904	748, 677	285, 877	462
Kansas	4,029,409	2, 154, 213	1, 615, 535	588, 678	22, 267	1, 852, 929	637, 997	1, 214
OUTH ATLANTIC:					,			,
Delaware	222, 898	236, 311	223, 402	12,909	3, 059	94, 528	37, 401	. δ
Maryland	1, 897, 596	1, 548, 957	1, 456, 148	92,809	10, 903	337, 736	149,011	189
District of Columbia	4, 778	2, 885	2,785	100	575	1, 318	1,058	100
Virginia	8, 748, 320	6, 838, 352	6,061,941	776, 411	37, 301	1,872,670	585,716	1, 286
West Virginia	5, 104, 346	4,017,782	3, 713, 969	303, 813	17, 868	1,068,696		42
North Carolina	7, 278, 461						639, 800	
South Carolina	4, 572, 853	4, 575, 381 1, 812, 578	3,819,986	755, 395	16, 689	2, 686, 391	854,632	2, 881
Georgia			1, 484, 416 2, 052, 860	328, 162	15, 307	2,744,468	1, 034, 544	1,70
Florida	5,607,862	2, 325, 494 1, 956, 412	2,052,860 1,805,525	272,684	36,087	8, 306, 281	848, 914	2, 457
AST SOUTH CENTRAL:	2, 855, 798	1, 900, 412	1, 500, 825	150, 887	169, 018	730, 368	853, 077	377
	o ema ama	g 480 etc.		401 15				
Kentucky	8, 804, 404	5, 438, 221	4,757,047	681, 174	16, 684	8, 349, 499	621, 126	2, 72
Tennessee.	8, 644, 011	4, 976, 064	4, 304, 697	671, 367	18, 683	3, 649, 264	508, 071	3, 14
Alabama	5, 830, 197	2, 336, 529	1, 905, 785	430, 744	19, 183	8, 474, 485	1, 215, 270	2, 25
Mississippi Veet South Central:	6, 597, 908	2, 723, 975	2, 431, 884	292, 591	22, 368	8, 851, 565	592, 984	3, 25
Arkanam	5, 707, 007	2, 221, 108	1, 894, 975	426, 133	10 505	0 000 000	,,,,,,,	n .en
Louisiana	3, 885, 251	1, 598, 935			10, 587	8, 875, 862	445, 217	2, 93
Oklahoma	5, 089, 808		1, 436, 229	162, 706	19, 460	2, 266, 856	428, 288	1, 83
Texas	.,	1, 881, 440	1, 442, 904	488, 536	25, 184	3, 183, 184	746, 907	2, 43
OUNTAIN:	11, 576, 695	4, 541, 327	3, 808, 728	732, 599	89, 119	6, 946, 189	799, 161	6, 14
Montain:	g some more		1			1	{	
	1, 331, 826	960, 747	722, 210	288, 537	15, 703	855, 876	142, 192	21
Idaho	1,626,626	1, 242, 235	1, 086, 540	155, 695	21, 793	362, 598	167, 619	19
Wyoming	550, 996	423, 858	349, 241	74,617	3, 831	123, 307	54,981	68
Colorado	1, 984, 432	1, 372, 884	1, 155, 166	217, 718	21, 031	590, 517	217, 105	37
New Mexico	1, 349, 404	1, 078, 297	954, 313	123, 984	9, 710	252, 397	69, 632	18
Arizona	747, 480	607, 424	535, 485	71,939	19, 120	120, 936	67, 107	5
Utah	1, 704, 044	1, 503, 292	1, 311, 605	191, 687	8, 582	192, 170	85, 144	107
Nevada	121, 701	104, 713	96,068	8, 045	2, 777	14, 211	8, 106	
ACIFIC:			1	5,545	7,,,,	13,411	0, 100	
Washington	4, 101, 906	3, 531, 932	3, 294, 777	237, 155	82, 093	F97 001	020 000	18
Oregon.	3, 120, 200	2, 581, 720	2, 315, 920		28, 544	537, 881 529, 936	352, 323 355, 086	17

TABLE 25.—DAYS OF OTHER OCCUPATION IN 1929 REPORTED BY WHITE FARM OPERATORS, BY TENURE, BY DIVISIONS AND STATES

["White" includes Mexicans and Hindus]

		NUMBER OF I	DAYS OF OTHER (OCCUPATION OF	WHITE FARM (PERATORS REP	ORTED BY-	
DIVISION AND STATE	Total		Owners				T'enants	
	1 0081	All owners	Full owners	Part owners	Managers	All tenants	Cash	Other
United States	169, 742, 179	118, 022, 564	105, 069, 954	12, 952, 610	1, 334, 758	50, 384, 827	16, 706, 166	83, 678, 661
GEOGRAPHIC DIVISIONS:	j							
New England	7, 941, 786	7, 264, 580	6, 950, 208	314, 372	75, 314	601, 892	466, 814	135, 078
Middle Atlantic	15, 468, 291 28, 752, 257	13, 430, 765 22, 623, 308	12, 805, 902 20, 149, 690	624, 803 2, 478, 618	101, 873 140, 797	1, 935, 653 5, 988, 152	1, 223, 541 2, 796, 400	712, 112 8, 191, 752
West North Central	21, 037, 266	12, 850, 873	10, 449, 535	2, 401, 338	183, 914	8, 052, 479	3, 416, 307	4, 636, 172
South Atlantic	28, 212, 785	19, 629, 835	17, 730, 274	1,899,561	294, 011	8, 288, 939	2, 737, 104	5, 551, 835
East South Central	24, 215, 215	14, 159, 566	12, 398, 382	1, 761, 184	74, 437	9, 981, 212	1, 961, 638	8, 019, 574
West South Central	21, 054, 291	9, 302, 119	7, 779, 165	1, 522, 954	138, 133	11, 614, 039	2, 078, 493	9, 535, 546
Mountain	9, 139, 662 13, 920, 626	7, 048, 640 11, 712, 878	5, 980, 253	1, 068, 387	101, 597	1, 989, 425	803, 641 1, 222, 228	1, 185, 784
	10, 920, 020	11, (12, 8/8	10, 826, 485	886, 393	274,712	1,933,036	1, 222, 228	710, 808
New England: Maing	2, 490, 622	2, 310, 822	2, 244, 357	66, 465	14,684	165, 116	130, 428	84, 688
New Hampshire	983, 586	903, 645	858, 850	44, 795	9, 116	70, 825	56, 365	14, 460
Vermont	1, 589, 869	1, 415, 542	1, 345, 894	89, 648	19, 929	154, 398	112, 158	42, 240
Massachusetts	1, 668, 101	1, 537, 545	1, 458, 003	79, 542	19, 128	111, 428	85, 380	26, 048
Rhode Island	185, 234	159, 527	151, 814	8, 213	1,466	24, 241	20, 052	4, 189
Connecticut	1, 024, 374	937, 499	891, 790	45,709	10, 991	75, 884	62, 431	18, 453
New York	6, 256, 479	5, 523, 839	5, 225, 490	298, 349	49, 315	683, 825	454, 579	228,746
New Jersey	888,072	777, 320	751, 087	26, 233	9, 110	101, 642	73, 180	28, 462
Pennsylvania	8, 323, 740	7, 129, 606	6, 829, 385	300, 221	43, 448	1, 150, 686	695, 782	454, 904
EAST NORTH CENTRAL:								455 455
Ohio Indiana	7,616,821	6, 113, 139	5, 633, 176	479, 983	28, 272	1, 475, 410	778, 754 596, 983	698, 658
Illinois	6, 368, 961 4, 514, 751	4, 773, 512 2, 983, 502	4, 112, 842 2, 387, 612	660, 670 545, 890	26, 920 28, 340	1, 568, 529 1, 552, 909	634, 777	971, 546 918, 132
Michigan	6, 318, 462	5, 464, 026	4, 962, 652	501, 374	33, 427	821, 009	421, 288	399, 721
Wisconsin	3, 933, 262	3, 339, 129	3, 053, 408	285, 721	23, 838	570, 295	364, 598	205, 697
WEST NORTH CENTRAL:								
Minnesota	3, 253, 708	2, 506, 853	2, 155, 730	351, 123	12, 265	734, 590	436, 071	298, 519
Iowa	3, 323, 243	1, 967, 142 4, 448, 149	1, 665, 887	301, 255 654, 279	28, 277	1, 327, 824 2, 633, 939	823, 402 1, 009, 366	504, 422 1, 624, 573
Missouri North Dakota	7, 117, 844 820, 275	4, 446, 149	3, 793, 870 281, 230	199, 914	35, 756 9, 207	329, 924	71, 665	258, 859
South Dakota	922, 291	474, 128	300, 606	178, 520	6, 935	441, 230	158, 052	283, 178
Nebraska	1, 612, 001	845, 558	858, 487	187, 071	19, 904	746, 539	284, 907	461, 632
Kansas	3, 987, 904	2, 127, 901	1, 593, 725	534, 176	21, 570	1,838,433	633, 444	1, 204, 989
SOUTH ATLANTIC:	non roo	610 007	200 000	0.019	9.000	79, 807	32, 765	47, 042
Delaware Maryland	293, 583 1, 574, 778	210, 837 1, 315, 754	200, 924 1, 254, 710	9,913 61,044	2, 939 9, 553	249, 471	122, 881	126, 590
District of Columbia.	3,898	2, 125	2, 125	0.,0-2	575	1, 198	938	260
Virginia	6, 718, 944	5, 280, 923	4, 789, 294	491, 629	35, 383	1, 402, 638	470, 106	932, 532
West Virginia	5, 073, 184	3, 994, 180	3, 692, 216	801, 964	17, 503	1,061,501	635, 413	426, 088
North Carolina	5, 870, 445	4, 035, 203	3, 461, 054	574, 149	15, 293	1,819,949	298, 236 312, 681	1, 528, 713 717, 849
South Carolina	2, 162, 934 4, 161, 204	1, 119, 746 1, 995, 673	963, 724 1, 786, 564	156, 022 209, 109	13, 258 34, 582	1, 029, 930 2, 130, 949	013,718	1, 517, 236
GeorgiaFlorida	2, 353, 815	1, 675, 394	1, 579, 663	95, 731	164, 925	513, 496	252, 971	260, 525
EAST SOUTH CENTEAL:	,,						Atte	
Kentucky	8, 446, 899	5, 264, 096	4, 625, 891	638, 205	16, 509	8, 166, 294	610, 540	2, 555, 754
Tennessee.	7, 739, 048	4,700,372	4, 099, 235 1, 629, 935	601, 137	18, 148	8, 020, 528 2, 094, 573	450, 776 579, 016	2, 569, 752 1, 515, 557
Alabama	4, 060, 516 8, 968, 752	1, 947, 420 2, 247, 678	1, 629, 936 2, 043, 320	817, 484 204, 358	18, 528 21, 257	2, 094, 575 1, 699, 817	321, 306	1, 378, 511
WEST SOUTH CENTRAL:	u, 800, 104	-, 211, 010	2,030,020	201,000		-, 500, 511	322,000	_, 5, 5, 5, 5, 5
Arkansas	4, 517, 021	2, 113, 093	1, 740, 383	372, 710	10, 197	2, 393, 731	375, 642	2, 018, 089
Louisians	2, 377, 834	1, 343, 430	1, 226, 280	117, 150	18, 729	1, 015, 675	239, 265	776, 410
Oklahoma	4, 611, 722	1, 724, 497	1, 321, 405	403, 092	24, 331	2, 862, 894	715, 677	2, 147, 217
Texas	9, 547, 714	4, 121, 099	3, 491, 097	630, 002	84, 876	5, 341, 739	747, 909	4, 593, 830
Mountain: Montana	1, 298, 101	930, 996	696, 363	234, 633	15, 523	351, 582	139, 837	211, 745
Idaho	1, 611, 755	1, 230, 393	1,076,916	153, 477	21, 793	359, 569	165, 902	193, 667
Wyoming	545, 636	419, 991	345, 679	74,312	3, 831	121, 814	54, 856	66, 958
Colorado	1, 973, 567	1, 366, 474	1, 149, 652	216, 822	21, 031	586, 062	216, 290	869, 772
New Mexico	1, 262, 580	1,002,584	881, 223	121, 361	9,710	250, 286	68, 877	181, 400
Arizona	647, 615	511, 074	441,800	69, 274	18, 350 8, 582	118, 191 189, 237	66, 354 83, 666	51, 837 105, 571
Utah Nevada	1, 695, 165 105, 243	1, 497, 346 89, 782	1, 306, 299 82, 321	191, 047 7, 461	2, 777	12, 684	7,859	4,828
PACIFIC:	100, 243	08,102	32,021	1,201	",""		.,	1
Washington	4, 066, 304	3, 504, 896	3, 270, 189	234, 707		531,088	347, 991	183, 097
Oregon	3, 099, 261	2, 544, 828	2, 299, 960	244, 868		526, 503	352, 478	174, 030
California	6, 755, 061	5, 663, 154	5, 256, 336	406, 818	216, 462	875, 445	521, 764	353, 681
	1	ll .	II.	1	1	1	ii .	1

Table 26.—Days of other occupation in 1929 Reported by colored farm operators, by tenure, by divisions and states

["Colored" includes Negroes, Indians, Chinese, Japanese, and all other nonwhite races]

)	UMBER OF DAYS	OF OTHER OCC	UPATION OF COL	ORED FARM	OPERATORS RE	PORTED BY-	
DIVISION AND STATE		- 100 Mart 1990 - Pi pegy and Prosent easy to the second second second second second second second second second second second second second second second second second second second second second second second second second second second second second second second second second second second second second second second second second second second second second second second second second second second second second second second second second second second second second second second second second second second second second second second second second second second second second second second second second second second second second second second second second second second second second second second second second second second second second second second second second second second second second second second second second second second second second second second second second second second second second second second second second second second second second second second second second second second second second second second second second second second second second second second second second second second second second second second second second second second second second second second second second second second second second second second second second second second second second second second second second second second second second second second second second second second second second second second second second second second second second second second second second second second second second second second second second second second second second second second second second second second second second second second second second second second second second second second second second second second second second second second second second second second second second second second second second second second second second second second second second second second second second second second second second second second second second second second second second second second second second	Owners			***************************************	Tenants	
	Total	Allowners	Full owners	Pari owners	Managers	All tenants	Cash	Other
United States.	20, 126, 200	6, 740, 110	5, 325, 819	1, 414, 298	48, 246	18, 337, 853	2, 680, 855	10, 656, 99
Geographic divisions:	į.							
New England	13, 431	11, 586	10,669	917		1,845	995 9, 305	850
Middle Atlantie	76, 238 154, 733	61, 432 108, 620	58, 419 92, 722	3, 013 15, 898	1, 046 202	13, 780 45, 911	21, 048	4, 478 24, 863
West North Central	311, 174	158, 507	134, 908	23, 599	957	151,710	26, 878	124, 832
South Atlantic	8, 250, 630	8, 684, 317	2, 890, 758	793, 559	12, 796	4, 553, 517	1, 267, 049	3, 286, 468
East South Central	5, 661, 305	1, 315, 223	1, 000, 531	314, 692	2, 481	4, 343, 601	975, 813	3, 367, 788
West South Central	5, 204, 419	1, 040, 691	803, 671	237, 020	6, 167	4, 157, 552	341, 080	3, 816, 472
Mountain	267, 847	244, 810	230, 975	13, 835	950	22, 087	8, 245	13, 842
Pacific	186, 421	114, 924	103, 159	11, 765	23, 647	47, 850	30, 442	17, 408
NEW ENGLAND: Maine	1, 676	1, 676	1, 426	250				
New Hampshire.	654	1, 676 424	1, 420 424	400		230	230	
Vermont	2, 148	1, 598	1, 276	322		550	250	300
Massachusetts	4, 235	3, 936	8, 591	345	**********	300		300
Rhode Island.	972	772	772			200	200	
Connecticut	3, 745	3, 180	3, 180			565	315	250
MIDDLE ATLANTIC:	00 000	02.014	nm 400		212	1 000	201	
New York	30, 390	28, 214	27, 098	1, 116 1, 360	210 578	1,966	891	1, 078
New Jersey Pennsylvania	21, 499 24, 309	18, 005 17, 213	14, 645 16, 676	1, 360	258	4, 916 6, 898	3, 676 4, 738	1, 240 2, 160
EAST NORTH CENTRAL:	21, 009	11,410	10,010	. 607	200	0,000	4,100	2, 100
Ohilo	55, 773	40, 304	34, 509	5, 795		15, 469	9,810	5, 659
Indiana	24, 748	15,782	13, 152	2, 630		8, 966	4, 089	4, 877
Illinois.	33, 592	19, 437	14, 759	4, 678		14, 155	3, 235	10, 920
Michigan.	28, 717	22, 789	20, 594	2, 195	202	5, 726	3, 011	2,718
Wisconsin	11, 903	10, 308	9, 708	600		1, 595	903	692
Minnesota	19, 253	16, 521	15, 515	1,008		2, 732	1, 470	1, 262
Iowa	5, 224	3, 189	2, 761	408	************	2, 055	1,445	610
Missouri	156, 669	51, 120	39, 440	11, 680	100	105, 449	9, 972	95, 477
North Dakota	15, 694	9, 936	8, 188	1,748		5, 758	3, 175	2, 583
South Dakota	67, 116	47,874	44, 029	3, 845	160	19, 082	5, 293	13, 789
Nebraska.	5, 713	3, 575	8, 165	410		2, 138	970	1, 168
Kansas South Atlantic;	41, 505	26, 312	21, 810	4, 502	697	14, 496	4, 553	9, 943
Delaware	40, 315	25, 474	22, 478	2,995	120	14, 721	4, 636	10, 083
Maryland	322, 818	233, 203	201, 438	31,765	1,350	88, 265	26, 130	62, 135
District of Columbia	880	760	660	100		120	120	
Virginia	2, 029, 379	1, 557, 429	1, 272, 647	284, 782	1,918	470, 032	115, 610	354, 423
West Virginia	31, 162	23, 602	21, 753	1, 849	365	7, 195	4, 387	2, 808
North Carolina.	1, 408, 016 2, 409, 419	540, 178 692, 832	358, 932 520, 692	181, 246	1,396	866, 442	58, 898	808, 046
Georgia	1, 506, 658	829, 821	266, 296	172, 140 43, 525	2, 049 1, 505	1,714,538	722, 463	992, 078
Florida	501, 983	281, 018	225, 862	55, 156	1, 505 4, 093	1, 175, 332 216, 872	235, 201 100, 106	940, 131 116, 766
EAST SOUTH CENTRAL:	,		want mag	20, 200	2,000	#10, 012	100, 100	210,100
Kentucky	257, 505	174, 125	131, 156	42, 969	175	183, 205	10, 586	172, 619
Tennessee	904, 963	275, 692	205, 462	70, 230	535	628, 736	57, 295	571, 441
Alabama	1,769,681	189, 109	275, 849	113, 260	660	1, 379, 912	636, 254	743, 658
Mississippi	2, 629, 156	476, 297	388, 064	88, 233	1,111	2, 151, 748	271, 678	1, 880, 070
Arkansas	1, 189, 986	208, 015	154, 592	58, 423	840	001 601	משי הם	A10 AF
Louisiana	1, 507, 417	255, 505	209, 949	45, 556	731	981, 631 1, 251, 181	69, 575 189, 0 23	912, 056 1, 062, 155
Oklahoma	478, 086	156, 943	121, 499	35, 444	853	320, 290	31, 230	289,060
Teras	2, 028, 921	420, 228	817, 631	102, 597	4, 243	1, 604, 450	51, 252	1, 553, 198
Mountain:	33, 725	an ere	Su# 51.4=				\	
Idaho	33, 725 14, 871	29, 751 11, 842	25, 847 9, 624	3,904	180	8, 794	2, 355	1, 430
Wyoming	5, 360	3, 867	3, 582	2, 218 305		8, 029 1, 493	1,717	1, 31: 1, 36:
Colorado	10,865	6, 410	3, 502	896		1, 493 4, 455	125 815	3,646
New Merico	77, 824	75, 713	73, 090	2, 623		2, 111	755	1,350
Arizona	99, 865	96, 850	93, 685	2, 665	770	2,745	753	1,99
Utah	8, 879	5, 946	5, 306	640		2, 933	1, 478	1, 45
Nevada Pacific:	16, 458	14,931	14, 347	584		1, 527	247	1,28
Washington	35, 602	27, 038	G. EPO	1				
Oregon.	20, 939	16, 892	24, 588 15, 960	2, 448 932	1,773	6, 793	4,332	2, 46
California	129, 880	70, 996	62, 611	8, 385	614 21, 260	8, 433 87, 624	2, 613 23, 497	82 14, 12
			71 C (MA)	. 0.200	21, 200	, X7 F94 S	. 22/407	14 12

TABLE 27.—PER CENT DISTRIBUTION OF DAYS OF OTHER OCCUPATION IN 1929 REPORTED BY FARM OPERATORS, BY COLOR AND TENURE, BY DIVISIONS AND STATES

[Percentages based on figures in Tables 24, 25, and 26]

				PER CE	NT DISTR	BUTION	OF DAYS	OF OTH	er occu	PATION I	REPORTE	D BY-		The break Shadows 1 of the constraint of the constraint of the constraint of the constraint of the constraint of the constraint of the constraint of the constraint of the constraint of the constraint of the constraint of the constraint of the constraint of the constraint of the constraint of the constraint of the constraint of the constraint of the constraint of the constraint of the constraint of the constraint of the constraint of the constraint of the constraint of the constraint of the constraint of the constraint of the constraint of the constraint of the constraint of the constraint of the constraint of the constraint of the constraint of the constraint of the constraint of the constraint of the constraint of the constraint of the constraint of the constraint of the constraint of the constraint of the constraint of the constraint of the constraint of the constraint of the constraint of the constraint of the constraint of the constraint of the constraint of the constraint of the constraint of the constraint of the constraint of the constraint of the constraint of the constraint of the constraint of the constraint of the constraint of the constraint of the constraint of the constraint of the constraint of the constraint of the constraint of the constraint of the constraint of the constraint of the constraint of the constraint of the constraint of the constraint of the constraint of the constraint of the constraint of the constraint of the constraint of the constraint of the constraint of the constraint of the constraint of the constraint of the constraint of the constraint of the constraint of the constraint of the constraint of the constraint of the constraint of the constraint of the constraint of the constraint of the constraint of the constraint of the constraint of the constraint of the constraint of the constraint of the constraint of the constraint of the constraint of the constraint of the constraint of the constraint of the constraint of the constraint of the constraint of the constraint of the con	
	Ow	ners		The	unts			White					Colored		
DIVISION AND STATE		nora	Man- agers	7 611	asiis	Ow	ners		Ten	ants	Ow	ners		Ten	ants
	Full owners	Part owners		Cash	Other	Full owners	Part cwners	Man- agers	Cash	Other	Full owners	Part owners	Man- agers	Cash	Other
United States	58. 1	7.6	0.7	10.2	28. 4	61.9	7. 6	0.8	9.8	19.8	26.5	7. 0	0. 2	13. 3	58. 0
GEOGRAPHIC DIVISIONS:	5m #														
New England	87. 5 82. 8	4.0	0.9	5.9 7.9	1.7	87.5	4.0	0.9	5.9	1.7	79.4	6.8		7.4	6. 3
East North Central		8.6	0.7	9.7	4.6 11.1	82.8 70.1	4.0 8.6	0.7 0.5	7.9	4.6 11.1	76. 6 59. 9	4.0 10.3	1.4 0.1	12. 2 13. 6	5. 9 16. 1
West North Central		11.4	0.6	16.1	22.3	49.7	11.4	0.6	16.2	22.0	43,4	7.6	0.3	8.6	40.1
South Atlantic	1	7.4	0.8	11.0	24. 2	62, 8	6.7	1.0	9.7	19.7	35.0	9.8	0. 2	15.4	39.8
East South Central		6.9	0.3	9.8	38. 1	51.2	7.8	0.3	8.1	33. 1	17.7	5.6	(1)	17.2	59.
Mountain		6.7 11.5	0, 5 1, 1	9,2 8,6	50.8	36, 9	7.2	0.7	9.9	45.3	15.4	4.6	0.1	6.6	73.
Pacific	77. 5	8.4	2.1	8.9	12.8 5.2	65.4 77.8	11.7 6.4	1. 1 2. 0	8.8 8.8	13.0 5.1	86. 2 55. 3	5.2 6.3	0.4 12.7	3.1 16.3	5. 2 9.
New England:						***********									
Maine	90.1	2.7	0.6	5. 2	1.4	90.1	2,7	0.6	5.2	1,4	85.1	14.9			
New Hampshire	87.8	4.6	0.9	5.8	1. 5	87. 3	4.6	0.9	5.7	1.5	64.8				
Vermont		4,4	1.3	7.1	2. 7	84.7	4.4	1.3	7.1	2.7	59.4	15.0		11.6	14.
Massachusetts	87.4 81.7	4.8	1.1	5.1	1.6	87.4	4.8	1.1	5.1	1.6	84.8	8.1			- 7.
Connecticut	87.0	4.4	0.8 1.1	10.9	2. 2 1. 3	81.7 87.1	4.4	0.8 1.1	10.8 6.1	2.3 1.3	79.4	L .		20.6 8.4	6,
MIDDLE ATLANTIC:	"""		~ -	· · · ·		67.1	2.0	4.1	0.1	1	02. 0			0. 2	٠,
New York		4.8	0.8	7.2	3.7	83. 5	4.8	0.8	7.8	3.7	89, 2	8.7	0.7	2.9	3.
New Jersey		3.0	1.1	8.4	3. 3	84, 6	3.0	1.0	8.2	3.2	68.1	6.8	2.7	17.1	5.
Pennsylvania	82.0	3.6	0.5	8.4	5. 5	82.0	3, 6	0.8	8.4	5.5	68.4	2, 2	1.1	19.4	8.
Ohio	73.9	6,3	. 0.4	10.2		740			10.0		01.0		İ	17.0	,,,
Indiana	64.5	10.4	0.4	10.3 9.4	9. 2 15. 3	74.0 64.6	6. 8 10. 4	0. 4 0. 4	10. 2 9. 4	9.1 15.3	61, 9 58, 1	10.4 10.6		17.6 16.5	10.
Illinois		12.1	0.6	14.0	20.4	52.9	12.1	0.6	14.1	20.3	43.9	13.9		9.6	32,
Michigan	78.5	7.9	0.5	6.7	6.3	78.5	7.9	0.5	6.7	6.3	71.7	7.6	0.7	10.5	9.
Wisconsin	77.6	7.3	0.6	9.3	5.2	77.6	7.8	0.6	9.3	5.2	81,6	5.0		7.6	5.1
West North Central: Minnesota	66.3	10.8					***								۱ .
Iowa		9.1	0.4	13, 4 24, 8	9. 2 15. 2	66. 3 50, 1	10, 8 9, 1	0.4 0.9	13.4 24.8	9.2 15.2	80.6 52.9	5, 2 7. 8		7.6 27.7	6.4
Missouri		9.2	0.5	14.0	23.6	53.3	9.2	0.5	14.2	22.8	25.2	7.5	0.1	6.4	60.1
North Dakota		24, 1	1.1	8.9	31. 3	84.8	24.4	1.1	8.7	31.6	52, 2	11.1		20. 2	16.
South Dakota		17.9	0.7	16.5	30.0	32.6	18.8	0.8	17.1	30.7	65.6	5.7	0.2	7.9	20.
Nebraska	40.9	11.6	1.2	17.7	28, 6	40.8	11.6	1, 2	17.7	28,6	55.4	7.2		17.0	20.
Kansas South Atlantic:	40.1	18.4	0.6	15.8	30.2	40.0	13.4	0. გ	15.9	30.2	52.5	10.8	1.7	11.0	24.
Delaware	66.9	8.9	0.9	11.2	17. 1	68.4	3.4	1.0	11.2	16.0	55.8	7.4	0.3	11.5	25.
Maryland		4.9	0.6	7.9	9.9	79.7	8.9	0.6	7.8	8.0	62.4	9.8	0.4	8.1	19.
District of Columbia		2.1	12.0	22.1	5.4	54.5		14.8	24.1	6,7	75.0	11.4		13.6	
Virginia		8.9	0.4	6.7	14.7	71.3	7.3	0. 5	7.0	13.9	62.7	14.0	0, 1	5.7	1
West Virginia	72.8 52.5	6.0	0.4	12.5	8.4	72.8	6.0	0.8	12.5	8.4	69.8	5.9	1.2	14.1	
North Carolina	32.5	10. 4 7. 2	0,2	4.9 22.6	32. 0 37. 4	59.0 44.6	9.8 7.2	0.3 0.6	5.0 14.4	26.0 33.2	25.5 21.6	12.9 7.1	0.1	4. 1 80. 0	57. 4 41. 3
Georgia	36.2	4.8	0.6	15.0	43.4	42.9	5.0	0.8	14.7	36.5	17.7	4.2	0.1	15.6	62.
Florida		5.3	5.9	12.4	13. 2	67.1	4.1	7.0	10.7	11,1	45.0	11.0	0.8	19.9	1
EAST SOUTH CENTRAL:			1									ļ			
Kentucky	54.0	7.7	0.2	7.1	81.0	54.8	7.6	0.2	7.2	30.3	36.7	12.0	(1)	3.0	
Tennessee Alabama	49.8 32.7	7.8	0.2	5.9	36.3	4	7.8	0.2	5.8 14.3	33.2 37.3	22.7	7.8 6.4	0.1	6.3 86.0	63. 42,
Mississippi		7.4	0.3	20.8 9.0	38. 8 49. 4	40. 1 51. 5	7.8 5.1	0. 5 0. 5		84.7	14.8	8.4	(1)	10.3	1
WEST SOUTH CENTRAL:		***	""	"."	1 7.7		~.	""	ł	1	1		'	~~~	""
Arkansas	33.2	7.5	0.2	7.8	51. 8	38.5	8.3	0.2	8.3	44.7	18.0	4.5	(1)	5.8	76.
Louislana	1	4.2	0.5	11.0	47. 8	51.6	4.9	0.8	10.1	32,7	13.9	3.0	(1)	12.5	,
Oklahoma	28.3	8.6	0.5	14.7	47. 9	41	8.7	0.5	15.5	46.6	25.4	7.4	0.2	6.5	1
Texas	32. 9	6.8	0.8	8.9	53, 1	36.6	6,6	0.9	7.8	48, 1	15.7	5.1	0.2	2.5	76.
Montana	54.2	17.9	1.2	10.7	16.0	53.6	18.1	1, 2	10.8	16,3	76, 6	11.6	0.5	7.0	4.
Idaho		9.6	1.8	10.3	12.0	19	9.5	1.4	10.3	12.0	64.7	14.9		11.5	8.
Wyoming	63, 4	13.5	0.7	10.0	12.4	63.4	13.6	0.7	10.1	12.3	66. 5	5.7		2. 3	25.
Colorado.	58.2	11.0	1.1	10.9	18.8	11	11.0	1.1	11.0	18.7	50.8	8.2		I	33.
New Mexico		9.2	0.7	5.2	13.6	69,8	9.6	0.8	5.5	14.4	93.9	3.4		1.0	L
ArizonaUtah	71.6	9.6	2.6	9.0	7. 2 6. 3	68. 2 77. 1	10.7	2.8 0.5	10.2	8.0 6.2	93.8 59.8	2.7 7.2	0.8	0.8 16.6	2. 16.
Nevada	77.0	11. 2 6. 6	0.5	5.0 6.7	5.0	78.2	7.1	2.6	7.5	4.6	87.2	3.5		1.5	7.
Pacific:		""		~''	""		""	~~	'''	"					"
Washington		5.8	0.8	8.6	4.5 5.6	80.4	5.8	0.7	8.6	4.5	69.1 76.2	6.9	5.0	12, 2	
Oregon	74.2	7.9	0.9	11.4		74.2	7.9	0.9	11.4	5.6			2.9	12, 5	3.

¹ Less than one-tenth of 1 per cent.