3 OR 4 COWS MILKED
NUMBER OF FARMS REPORTING FOR 1939
UNITED STATES TOTAL
789,685 OR 16.9 PERCENT OF ALL
FARMS REPORTING COWS MILKED
1 DOT = 100 FARMS
(COUNTY UNIT BASIS)
U.S. DEPARTMENT OF COMMERCE
BUREAU OF THE CENSUS

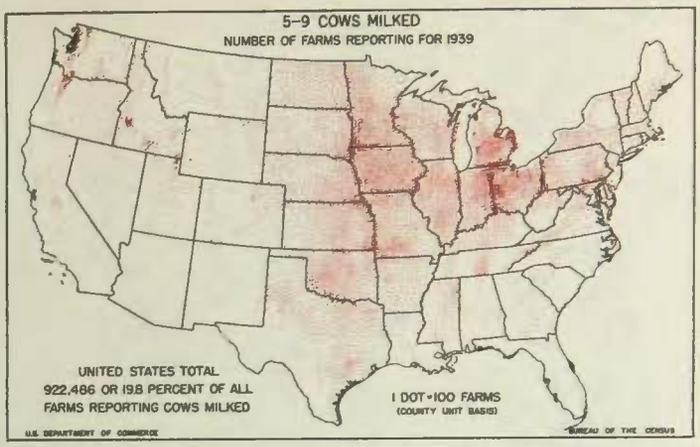
5-9 COWS MILKED
NUMBER OF FARMS REPORTING FOR 1939
UNITED STATES TOTAL
922,486 OR 19.8 PERCENT OF ALL
FARMS REPORTING COWS MILKED
1 DOT = 100 FARMS
(COUNTY UNIT BASIS)
U.S. DEPARTMENT OF COMMERCE
BUREAU OF THE CENSUS

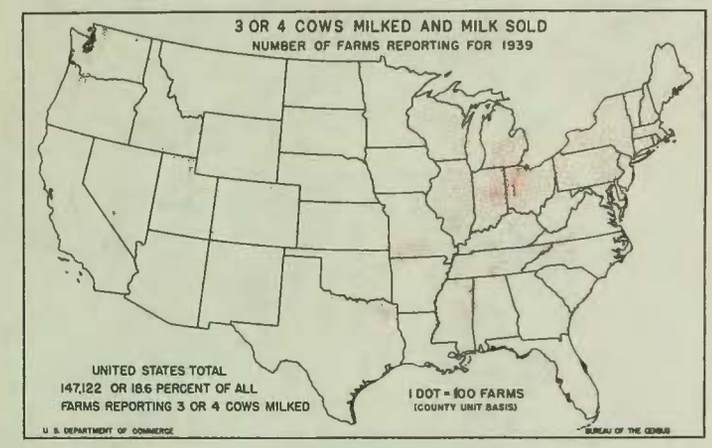
3 OR 4 COWS MILKED AND MILK SOLD
NUMBER OF FARMS REPORTING FOR 1939
UNITED STATES TOTAL
147,122 OR 18.6 PERCENT OF ALL
FARMS REPORTING 3 OR 4 COWS MILKED
1 DOT = 100 FARMS
(COUNTY UNIT BASIS)
U. S. DEPARTMENT OF COMMERCE
BUREAU OF THE CENSUS

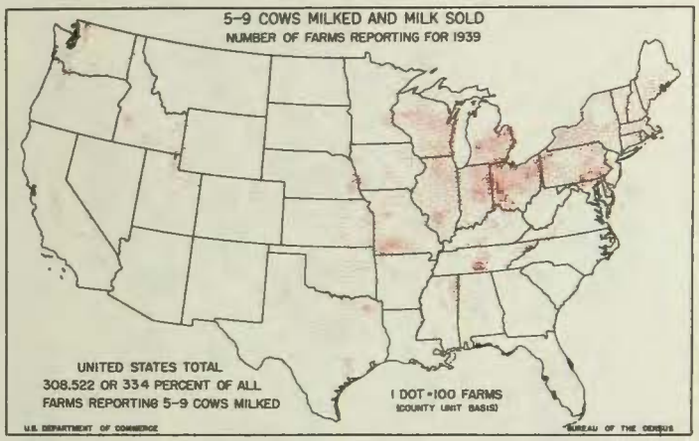
5-9 COWS MILKED AND MILK SOLD
NUMBER OF FARMS REPORTING FOR 1939
UNITED STATES TOTAL
308,522 OR 33.4 PERCENT OF ALL
FARMS REPORTING 5-9 COWS MILKED
1 DOT = 100 FARMS
(COUNTY UNIT BASIS)
U.S. DEPARTMENT OF COMMERCE
BUREAU OF THE CENSUS

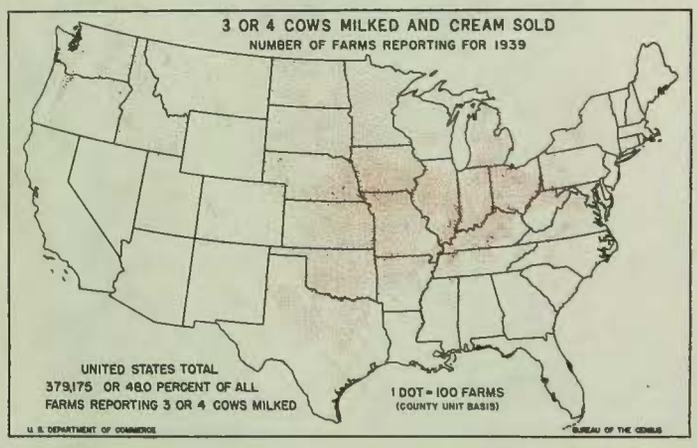
3 OR 4 COWS MILKED AND CREAM SOLD
NUMBER OF FARMS REPORTING FOR 1939
UNITED STATES TOTAL
379,175 OR 48.0 PERCENT OF ALL
FARMS REPORTING 3 OR 4 COWS MILKED
1 DOT = 100 FARMS
(COUNTY UNIT BASIS)
U. S. DEPARTMENT OF COMMERCE
BUREAU OF THE CENSUS

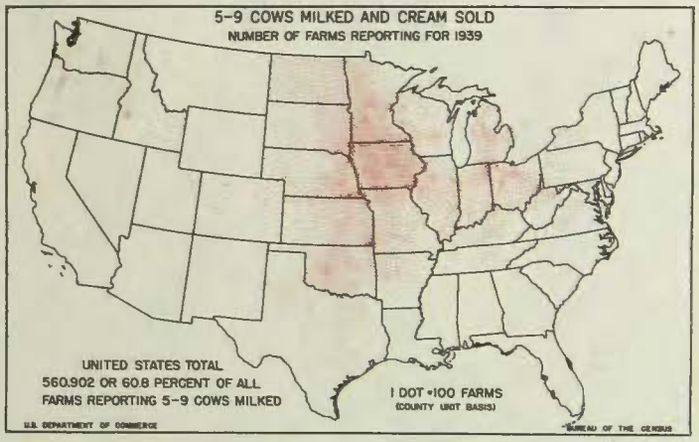
5-9 COWS MILKED AND CREAM SOLD
NUMBER OF FARMS REPORTING FOR 1939
UNITED STATES TOTAL
560,902 OR 60.8 PERCENT OF ALL
FARMS REPORTING 5-9 COWS MILKED
1 DOT = 100 FARMS
(COUNTY UNIT BASIS)
U.S. DEPARTMENT OF COMMERCE
BUREAU OF THE CENSUS

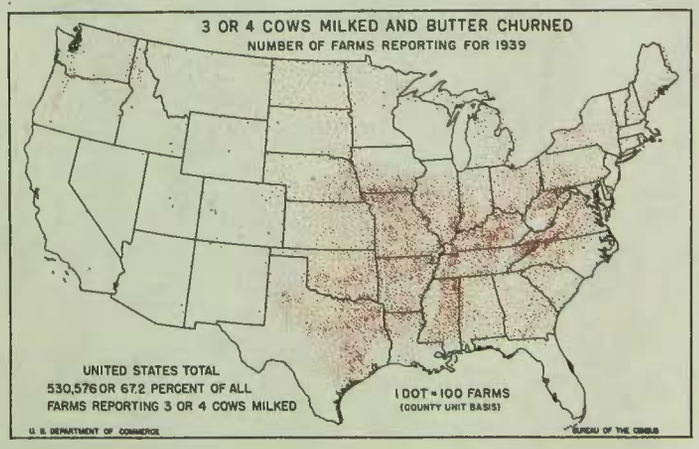
3 OR 4 COWS MILKED AND BUTTER CHURNED
NUMBER OF FARMS REPORTING FOR 1939
UNITED STATES TOTAL
530,576 OR 67.2 PERCENT OF ALL
FARMS REPORTING 3 OR 4 COWS MILKED
1 DOT = 100 FARMS
(COUNTY UNIT BASIS)
U. S. DEPARTMENT OF COMMERCE
BUREAU OF THE CENSUS

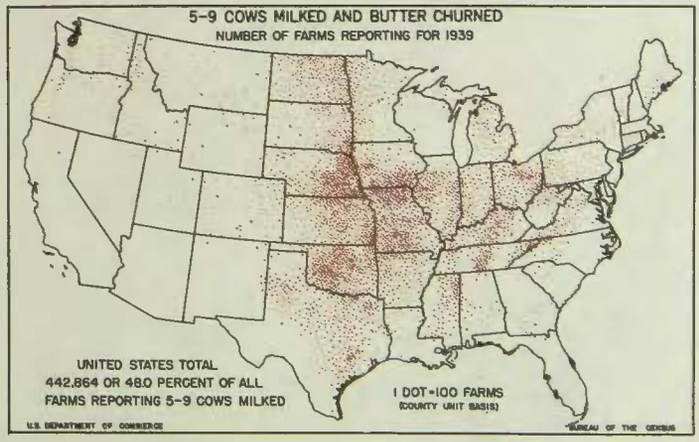
5-9 COWS MILKED AND BUTTER CHURNED
NUMBER OF FARMS REPORTING FOR 1939
UNITED STATES TOTAL
442,864 OR 48.0 PERCENT OF ALL
FARMS REPORTING 5-9 COWS MILKED
1 DOT = 100 FARMS
(COUNTY UNIT BASIS)
U.S. DEPARTMENT OF COMMERCE
BUREAU OF THE CENSUS