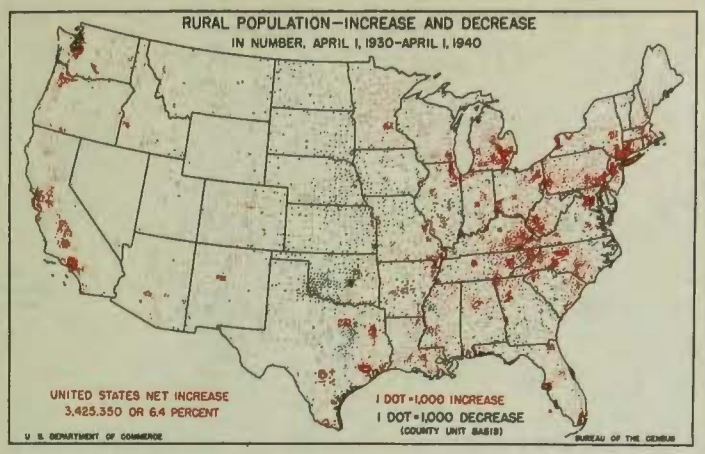
RURAL POPULATION—INCREASE AND DECREASE
IN NUMBER, APRIL 1, 1930-APRIL 1, 1940
UNITED STATES NET INCREASE
3,425,350 OR 6.4 PERCENT
1 DOT=1,000 INCREASE
1 DOT=1,000 DECREASE
(COUNTY UNIT BASIS)
U. S. DEPARTMENT OF COMMERCE
BUREAU OF THE CENSUS

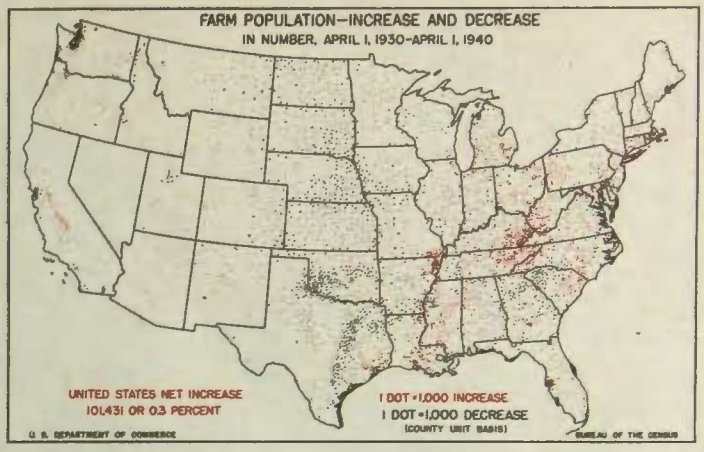
FARM POPULATION—INCREASE AND DECREASE
IN NUMBER, APRIL 1, 1930-APRIL 1, 1940
UNITED STATES NET INCREASE
101,431 OR 0.3 PERCENT
1 DOT=1,000 INCREASE
1 DOT=1,000 DECREASE
(COUNTY UNIT BASIS)
U. S. DEPARTMENT OF COMMERCE
BUREAU OF THE CENSUS

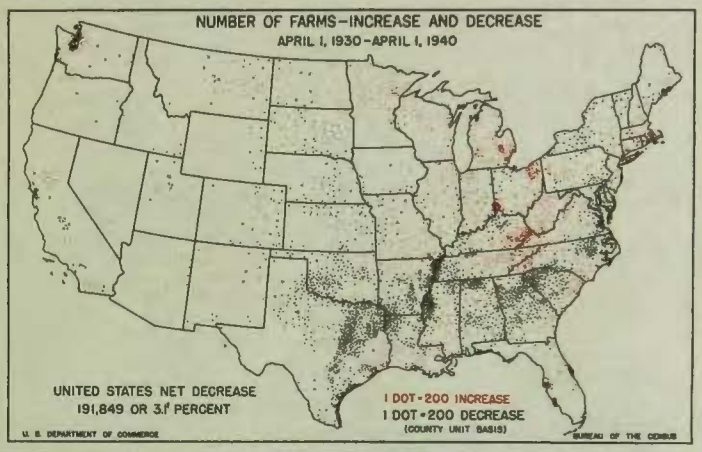
NUMBER OF FARMS—INCREASE AND DECREASE
APRIL 1, 1930-APRIL 1, 1940
UNITED STATES NET DECREASE
191,849 OR 3.1 PERCENT
1 DOT=200 INCREASE
1 DOT=200 DECREASE
(COUNTY UNIT BASIS)
U. S. DEPARTMENT OF COMMERCE
BUREAU OF THE CENSUS

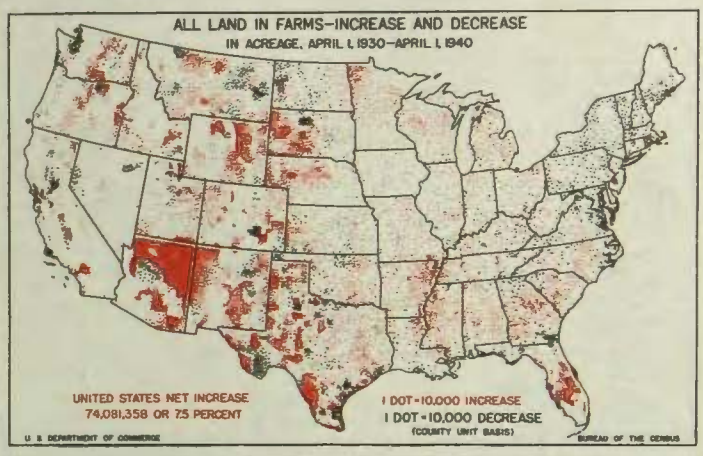
ALL LAND IN FARMS—INCREASE AND DECREASE
IN ACREAGE, APRIL 1, 1930-APRIL 1, 1940
UNITED STATES NET INCREASE
74,081,358 OR 7.5 PERCENT
1 DOT=10,000 INCREASE
1 DOT=10,000 DECREASE
(COUNTY UNIT BASIS)
U. S. DEPARTMENT OF COMMERCE
BUREAU OF THE CENSUS

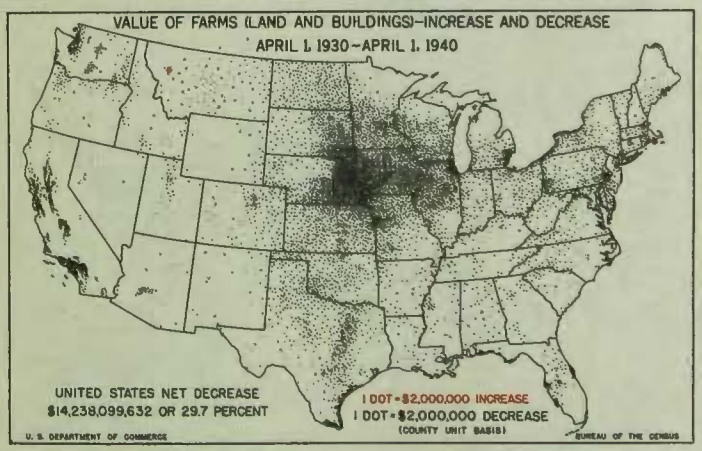
VALUE OF FARMS (LAND AND BUILDINGS)—INCREASE AND DECREASE
APRIL 1, 1930-APRIL 1, 1940
UNITED STATES NET DECREASE
$14,238,099,632 OR 29.7 PERCENT
1 DOT=$2,000,000 INCREASE
1 DOT=$2,000,000 DECREASE
(COUNTY UNIT BASIS)
U. S. DEPARTMENT OF COMMERCE
BUREAU OF THE CENSUS

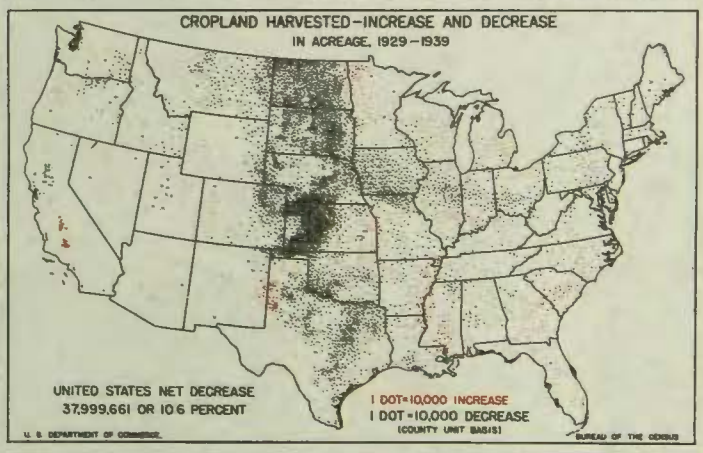
CROPLAND HARVESTED—INCREASE AND DECREASE
IN ACREAGE, 1929-1939
UNITED STATES NET DECREASE
37,999,661 OR 10.6 PERCENT
1 DOT=10,000 INCREASE
1 DOT=10,000 DECREASE
(COUNTY UNIT BASIS)
U. S. DEPARTMENT OF COMMERCE
BUREAU OF THE CENSUS

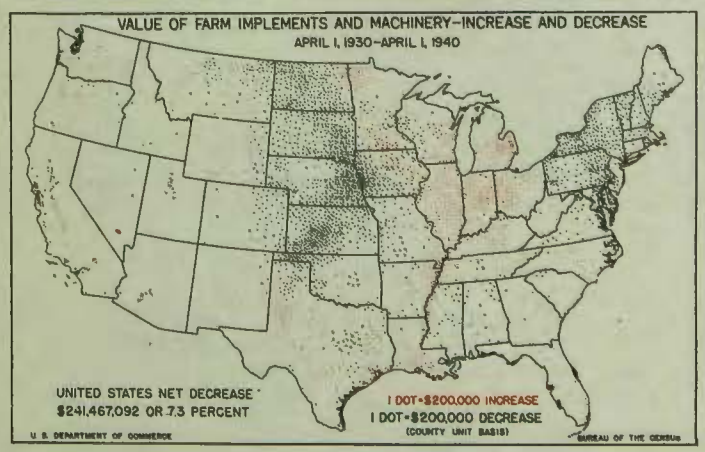
VALUE OF FARM IMPLEMENTS AND MACHINERY—INCREASE AND DECREASE
APRIL 1, 1930-APRIL 1, 1940
UNITED STATES NET DECREASE
$241,467,092 OR 7.3 PERCENT
1 DOT=$200,000 INCREASE
1 DOT=$200,000 DECREASE
(COUNTY UNIT BASIS)
U. S. DEPARTMENT OF COMMERCE
BUREAU OF THE CENSUS

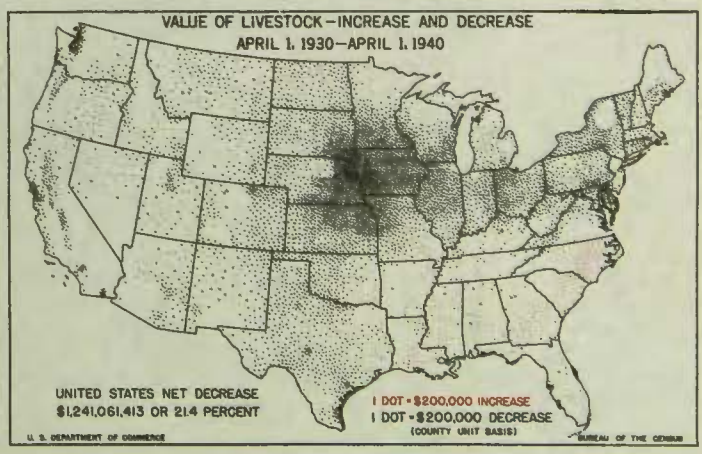
VALUE OF LIVESTOCK—INCREASE AND DECREASE
APRIL 1, 1930-APRIL 1, 1940
UNITED STATES NET DECREASE
$1,241,061,413 OR 21.4 PERCENT
1 DOT=$200,000 INCREASE
1 DOT=$200,000 DECREASE
(COUNTY UNIT BASIS)
U. S. DEPARTMENT OF COMMERCE
BUREAU OF THE CENSUS