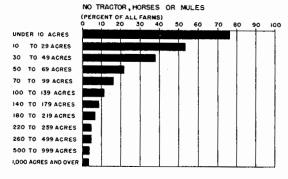
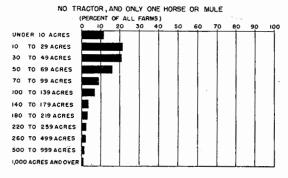
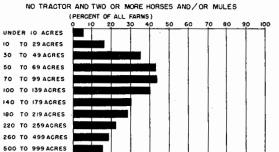
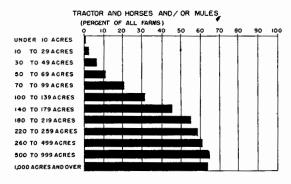
PERCENTAGE OF FARMS REPORTING SPECIFIED CLASSES OF WORK POWER, BY SIZE OF FARM, FOR THE UNITED STATES: 1945 CENSUS

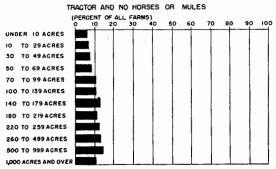




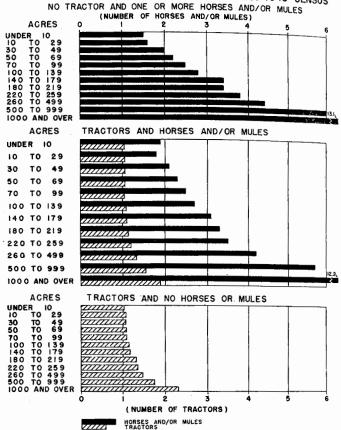




1.000 ACRES AND OVER



AVERAGE NUMBER OF HORSES AND/OR MULES AND AVERAGE NUMBER OF TRACTORS PER FARM, BY CLASS OF WORK POWER, AND SIZE OF FARM, FOR THE UNITED STATES: 1945 CENSUS NO TRACTOR AND ONE OR MORE HORSES AND/OR MULTIPLE OF TRACTOR AND ONE OR MORE HORSES AND/OR MULTIPLE OF TRACTOR AND ONE OR MORE HORSES AND/OR MULTIPLE OF TRACTOR AND ONE OR MORE HORSES AND/OR MULTIPLE OF TRACTOR AND ONE OR MORE HORSES AND/OR MULTIPLE OF TRACTOR AND ONE OR MORE HORSES AND/OR MULTIPLE OF TRACTOR AND ONE OR MORE HORSES AND/OR MULTIPLE OF TRACTOR AND ONE OR MORE HORSES AND/OR MULTIPLE OF TRACTOR AND ONE OR MORE HORSES AND/OR MULTIPLE OF TRACTOR AND ONE OR MORE HORSES AND/OR MULTIPLE OF TRACTOR AND ONE OR MORE HORSES AND/OR MULTIPLE OF TRACTOR AND ONE OR MORE HORSES AND/OR MULTIPLE OF TRACTOR AND ONE OR MORE HORSES AND/OR MULTIPLE OF TRACTOR AND ONE OR MORE HORSES AND/OR MULTIPLE OF TRACTOR AND ONE OR MORE HORSES AND/OR MULTIPLE OF TRACTOR AND ONE OR MORE HORSES AND/OR MULTIPLE OR TRACTOR AND ONE OR MORE HORSES AND/OR MULTIPLE OR TRACTOR AND OR MULTIPLE OR TRACTOR AND ONE OR MORE HORSES AND/OR MULTIPLE OR TRACTOR AND ONE OR MORE HORSES AND/OR MULTIPLE OR TRACTOR AND ONE OR MORE HORSES AND/OR MULTIPLE OR TRACTOR AND ONE OR MORE HORSES AND/OR MULTIPLE OR TRACTOR AND OR



AVERAGE ACREAGE OF CROPLAND HARVESTED PER HORSE OR MULE AND PER TRACTOR PER FARM, BY CLASS OF WORK POWER, AND SIZE OF FARM, FOR THE UNITED STATES: 1945 CENSUS

