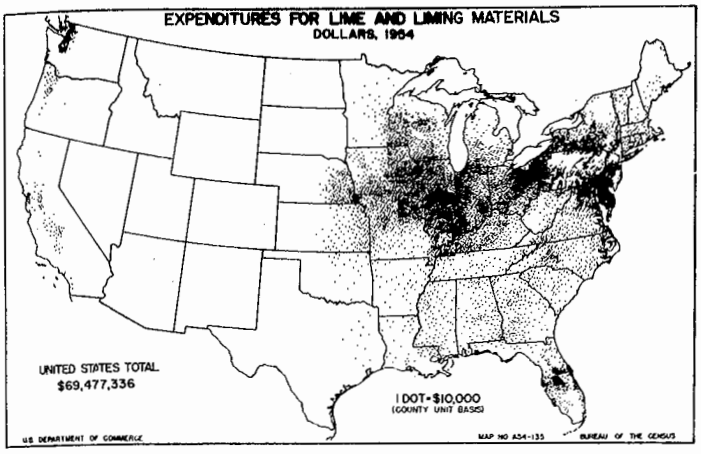
EXPENDITURES FOR LIME AND LIMING MATERIALS
DOLLARS, 1954
UNITED STATES TOTAL
$69,477,336
1 DOT=$10,000
(COUNTY UNIT BASIS)
U.S. DEPARTMENT OF COMMERCE
MAP NO A54-135
BUREAU OF THE CENSUS

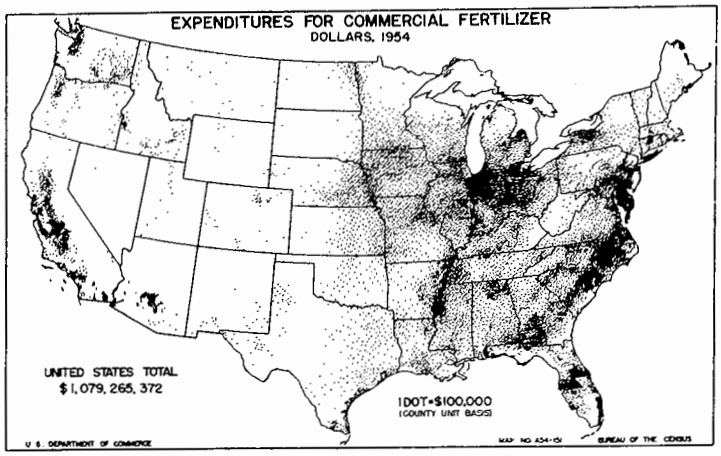
EXPENDITURES FOR COMMERCIAL FERTILIZER
DOLLARS, 1954
UNITED STATES TOTAL
$1,079,265,372
1 DOT=$100,000
(COUNTY UNIT BASIS)
U.S. DEPARTMENT OF COMMERCE
BUREAU OF THE CENSUS

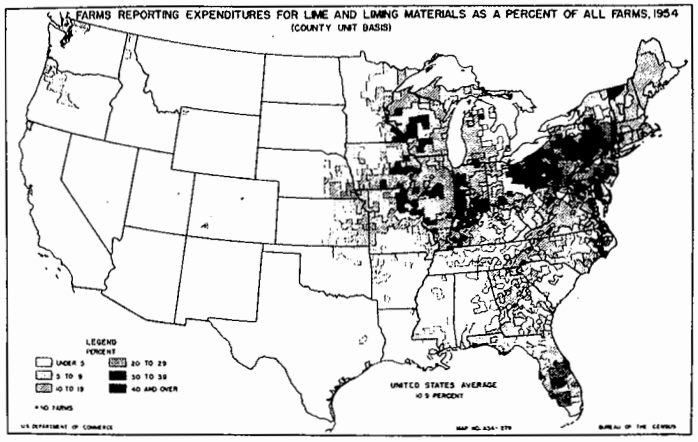
FARMS REPORTING EXPENDITURES FOR LIME AND LIMING MATERIALS AS A PERCENT OF ALL FARMS, 1954
(COUNTY UNIT BASIS)
LEGEND
PERCENT
UNDER 5
5 TO 9
10 TO 19
20 TO 29
30 TO 39
40 AND OVER
* NO FARMS
UNITED STATES AVERAGE
10.9 PERCENT

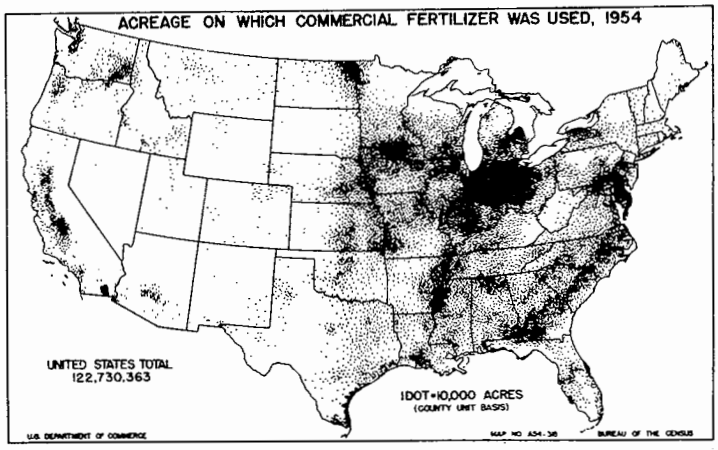
ACREAGE ON WHICH COMMERCIAL FERTILIZER WAS USED, 1954
UNITED STATES TOTAL
122,730,363
1 DOT=10,000 ACRES
(COUNTY UNIT BASIS)
U.S. DEPARTMENT OF COMMERCE
BUREAU OF THE CENSUS

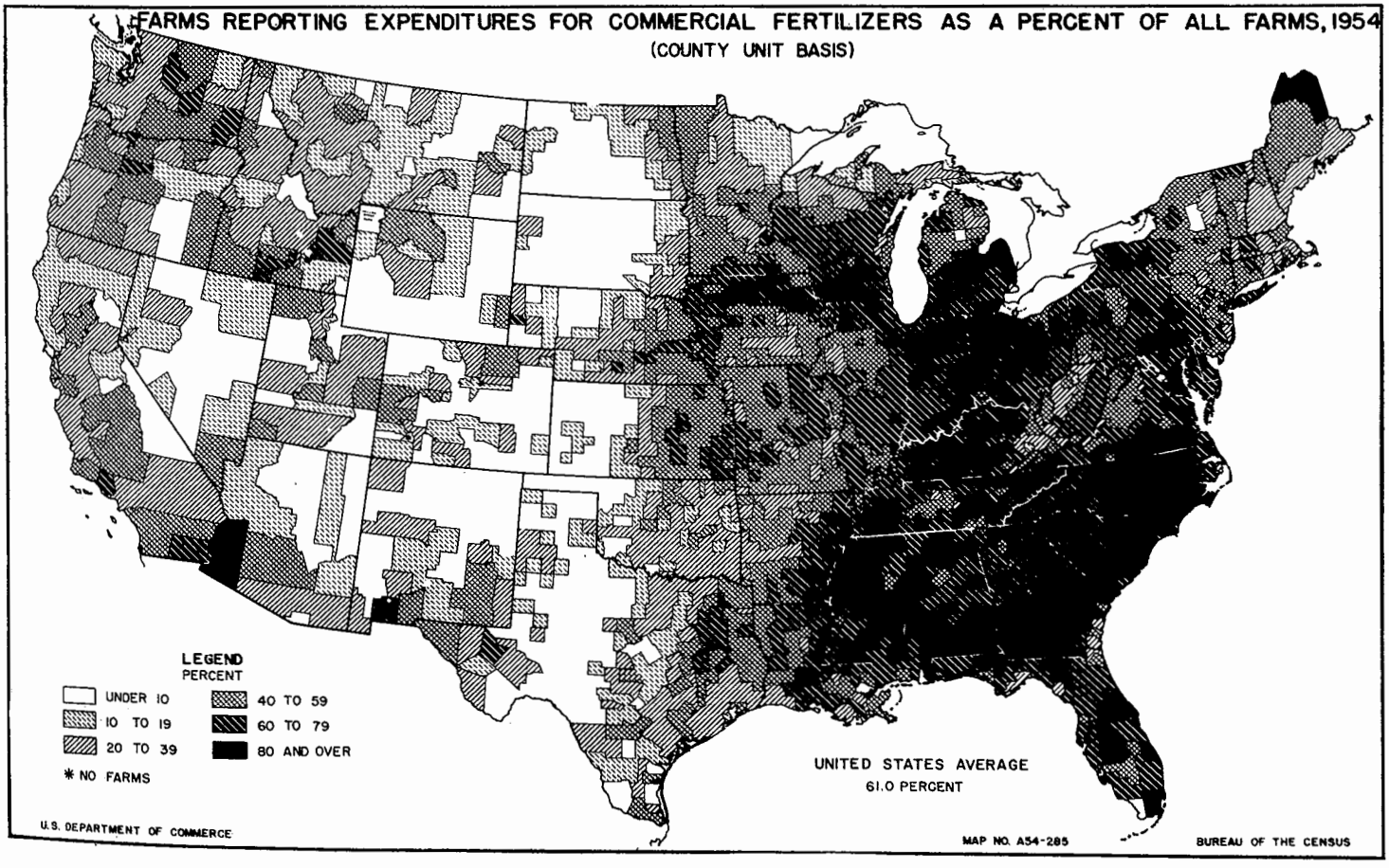
FARMS REPORTING EXPENDITURES FOR COMMERCIAL FERTILIZERS AS A PERCENT OF ALL FARMS, 1954
(COUNTY UNIT BASIS)
LEGEND
PERCENT
UNDER 10
10 TO 19
20 TO 39
40 TO 59
60 TO 79
80 AND OVER
* NO FARMS
UNITED STATES AVERAGE
61.0 PERCENT
U.S. DEPARTMENT OF COMMERCE
MAP NO. A54-285
BUREAU OF THE CENSUS