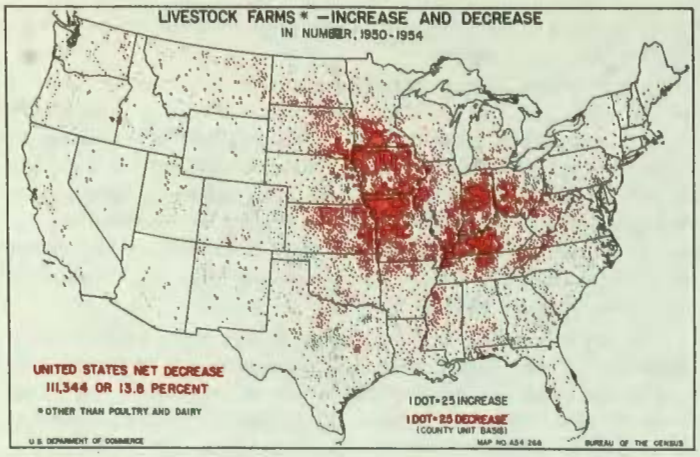
LIVESTOCK FARMS * —INCREASE AND DECREASE
IN NUMBER, 1950-1954
UNITED STATES NET DECREASE
111,344 OR 13.8 PERCENT
*OTHER THAN POULTRY AND DAIRY
1 DOT=25 INCREASE
1 DOT=25 DECREASE
(COUNTY UNIT BASIS)
U.S. DEPARTMENT OF COMMERCE
BUREAU OF THE CENSUS

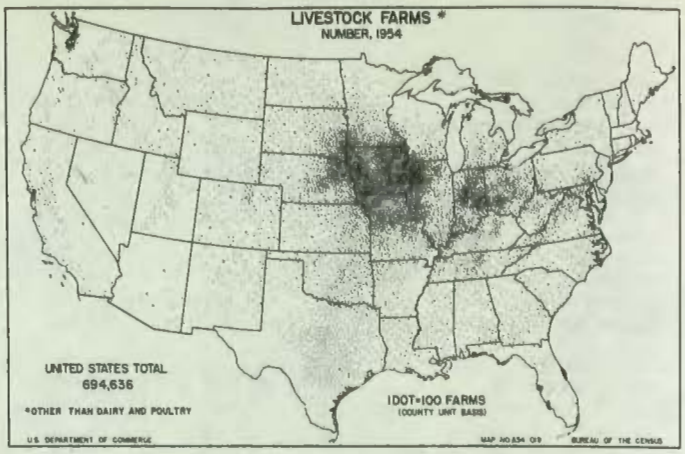
LIVESTOCK FARMS *
NUMBER, 1954
UNITED STATES TOTAL
694,636
*OTHER THAN DAIRY AND POULTRY
1 DOT=100 FARMS
(COUNTY UNIT BASIS)
U.S. DEPARTMENT OF COMMERCE
BUREAU OF THE CENSUS

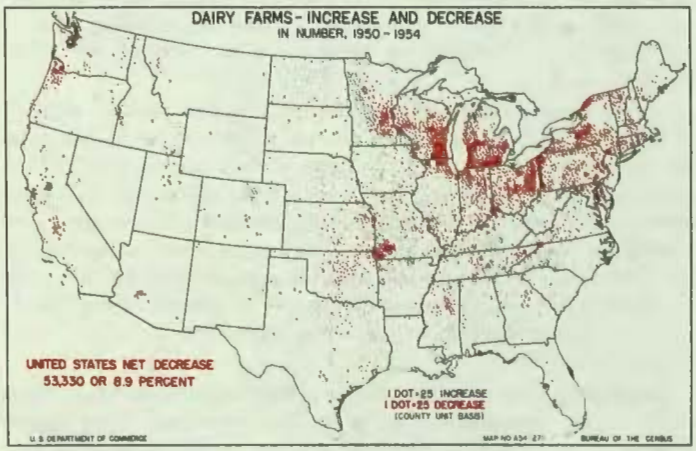
DAIRY FARMS - INCREASE AND DECREASE
IN NUMBER, 1950 - 1954
UNITED STATES NET DECREASE
53,330 OR 8.9 PERCENT
1 DOT=25 INCREASE
1 DOT=25 DECREASE
(COUNTY UNIT BASIS)
U.S. DEPARTMENT OF COMMERCE
BUREAU OF THE CENSUS

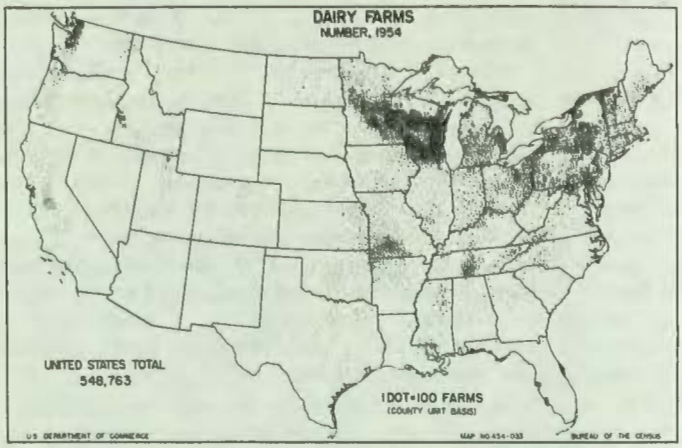
DAIRY FARMS
NUMBER, 1954
UNITED STATES TOTAL
548,763
1 DOT=100 FARMS
(COUNTY UNIT BASIS)
U.S. DEPARTMENT OF COMMERCE
BUREAU OF THE CENSUS

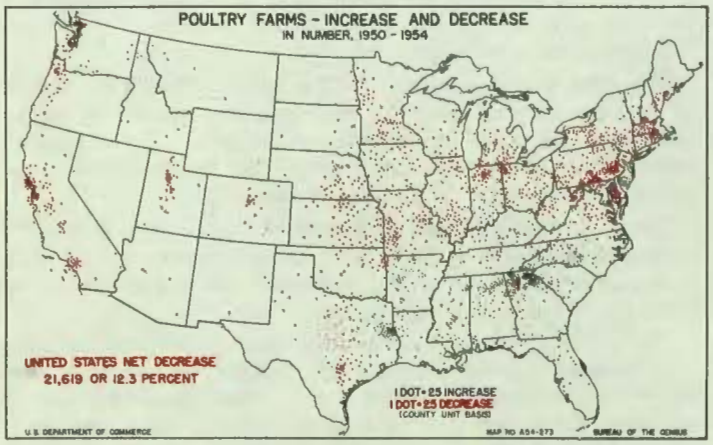
POULTRY FARMS - INCREASE AND DECREASE
IN NUMBER, 1950 - 1954
UNITED STATES NET DECREASE
21,619 OR 12.3 PERCENT
1 DOT=25 INCREASE
1 DOT=25 DECREASE
(COUNTY UNIT BASIS)
U.S. DEPARTMENT OF COMMERCE
BUREAU OF THE CENSUS

POULTRY FARMS
NUMBER, 1954
UNITED STATES TOTAL
154,257
1 DOT=100 FARMS
(COUNTY UNIT BASIS)
U.S. DEPARTMENT OF COMMERCE
BUREAU OF THE CENSUS

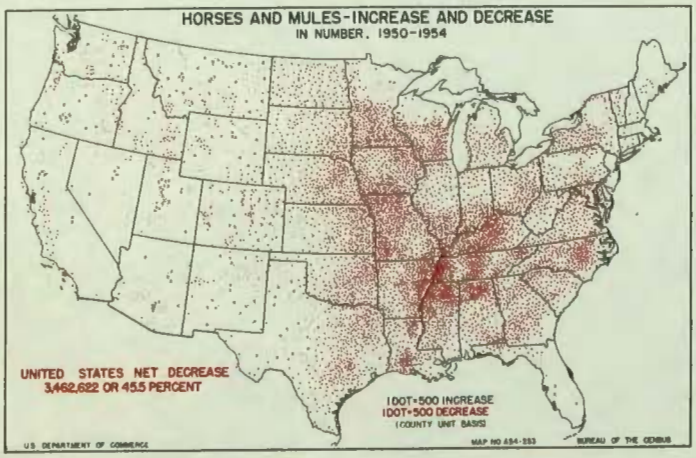
HORSES AND MULES-INCREASE AND DECREASE
IN NUMBER, 1950-1954
UNITED STATES NET DECREASE
3,462,622 OR 45.5 PERCENT
1 DOT=500 INCREASE
1 DOT=500 DECREASE
(COUNTY UNIT BASIS)
U.S. DEPARTMENT OF COMMERCE
BUREAU OF THE CENSUS

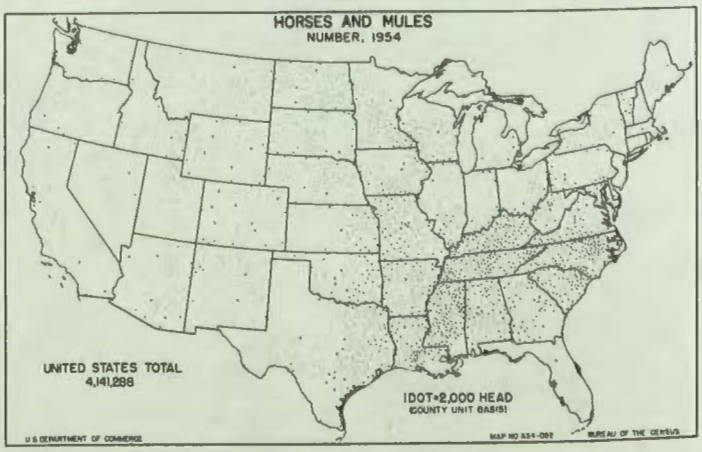
HORSES AND MULES
NUMBER, 1954
UNITED STATES TOTAL
4,141,288
1 DOT=2,000 HEAD
(COUNTY UNIT BASIS)
U.S. DEPARTMENT OF COMMERCE
BUREAU OF THE CENSUS