Appendix A. Explanatory Materials

DEFINITIONS AND EXPLANATIONS

1. HISTORY OF THE CENSUS OF AGRICULTURE

The 1969 census is the 19th nationwide census of agriculture. The first agricultural census was taken in 1840 as part of the Sixth Decennial Census. From 1840 to 1920, an agricultural census was taken every 10 years as part of each decennial census.

With increased application of scientific findings and growing use of mechanization in agriculture, farming practices were changing so rapidly that early in this century it was evident that facts collected at 10-year intervals were no longer adequate. Aware of the need for more accurate and timely information, the Congress, in 1909 (36 Stat. 10, Sec. 31), provided for a census of agriculture to be taken in 1915 and every 10 years thereafter, in addition to the census of agriculture taken at the time of the decennial census. However, the census was not taken in 1915 because of the abnormal conditions created by World War I. Beginning in 1920, a national agricultural census has been taken every five years.

2. HOW THE 1969 CENSUS OF AGRICULTURE WAS TAKEN

Enumeration Method

For the first time in a nationwide census of agriculture, farmers were asked to fill out and mail back their census forms. In earlier censuses, enumerators called on all farm operators. Beginning with the 1950 census, copies of the report form were mailed prior to the enumeration starting date and farmers were asked to fill them out and have them ready for the enumerator to pick up. The enumerators going from door to door in rural areas would pick up and review any forms that had been completed; they would also fill out or complete forms for those places classified as farms which did not have forms ready for review.

Use of the mailout/mailback approach had been considered earlier and some aspects had been included in pretests for the 1964 Census of Agriculture as well as in the evaluation surveys measuring the accuracy of the earlier censuses. A coverage check of the 1964 census was especially pertinent in the final decision to adopt the mailout/mailback method for the 1969 census. A brief description of the study, called the "EPA-IRS Match" appears on page 38 of volume III, part 7, Evaluation Surveys, of the 1964 Census of Agriculture.

The Mailing List

The starting point for the enumeration of the 1969 Census of Agriculture was a mailing list comprised of all persons and organizations that could be readily identified as associated with the direction of agricultural operations in 1969. Only the more comprehensive sets of administrative records containing information related to agricultural activities were used initially.

The list was assembled primarily from the records of other Government agencies and from the 1964 Census of Agriculture lists of addresses. Internal Revenue Service records were particu-

larly significant in developing the mailing list, since most farm operators of any importance could be identified in these records. Specifically, the IRS supplied lists of people and organizations who filed Form 1040, Schedule F (farm operators and farm landlords). The IRS also supplied lists of businesses showing, on Form 1040—Schedule C, Form 1065 (partnerships), and Form 1120S (small business corporations), that more than 50 percent of their income was from agriculture. A listing of employers of agricultural workers filing agriculture employment tax reports on Social Security Administration Form 943 was also used. The Bureau supplemented these lists with the names of Agriculture Stabilization and Conservation Service participants in the south and selected States in the remainder of the country where there appeared to be a significant number of persons with limited agricultural operations who had not filed IRS Schedule F.

The Bureau amended the basic list by conducting a precanvass early in 1969, covering about 100,000 of the larger more complex farms. The precanvass identified separate farm units of multifarm operations, farms with significant acreages in more than one county, and abnormal operations such as Indian reservations and farms operated by institutions.

The master list, constructed by merging and unduplicating the various source lists on the basis of Social Security or Employer Identification numbers, contained the names and addresses of persons or organizations associated with agricultural operations, and an indication of the size of the operation so that the Bureau could determine which of two versions of the census form to send.

Lists of specialized operations, such as nurseries and broiler operations, which might not be identified in the administrative records as associated with agricultural operations were obtained and a supplemental mailing was made to the names and addresses on these lists.

Duplicate names not identified prior to mailing were removed during office processing.

The Census Forms and Their Distribution

The regular 12-page form (A1) was sent to farms with an expected volume of sales of agricultural products in 1969, of \$2,500 or more.

A four-page form (A2) was sent to a 50-percent sample of operators whose 1969 sales were expected to total less than \$2,500. This form covered all major items—land use, crops, livestock and poultry, equipment, expenditures, and income—but omitted much of the detail found in the regular form.

Both forms are reproduced in appendix B.

Why the two forms? Emphasis in this census was placed on obtaining more detailed information for those farms with annual sales of farm products of \$2,500 or more. In 1964, the 1,817,000 farms in this group, which made up 58 percent of the total farms, accounted for more than 96 percent of the total value of all farm products sold.

It was agreed that the operators of the smaller places need not be burdened with the extensive detail required from the operators who are responsible for virtually all of our commercial farm production. Hence, the short form was developed for the operators whose 1969 sales were expected to be less than \$2,500.

The Initial Mailings

During the last week of December 1969, the report forms were mailed to all farm operators on the mailing list. Approximately 3,700,000 forms were mailed at this time—2,900,000 regular forms (A1) and 800,000 short forms (A2).

The A2 form was *not* used in Alaska and Hawaii; A1's were mailed to all names on the address list. The A1 form used in Alaska was the same as the one used in the other continental States. The A1 form used in Hawaii differed primarily in the crops section, since Hawaiian agriculture has significant differences from the mainland in the crops produced.

During the first part of 1970, lists of persons or firms filing 1969 tax returns showing agricultural operations were obtained from the Internal Revenue Service. The Bureau checked these names against the original mailing list to find individuals and organizations who had not reported agricultural operations in their 1968 income tax reports or who, for some other reason, had not been included in the December 1969 mailing. These operators were sent the appropriate regular or short form in a supplementary mailing in July 1970.

All potential farm operators who were sent the regular form, received with it a Leaflet Guide which carried on the cover a letter from the Chief of the Agriculture Division explaining the purpose of the census and asking the recipient to fill out the form and return it in the envelope enclosed. The leaflet provided descriptions and definitions for the various items in more detail than was shown on the form, as well as instructions regarding some of the more common problem situations that were anticipated and lists of what should be included or excluded in reporting the more complex items.

A reproduction of this Leaflet Guide appears in appendix B.

Potential operators who received the short form were sent the cover letter, but not the leaflet. Instructions for this relatively simple form were provided on the form itself.

It was intended that the regular form would be filled out by the operators of all farms with \$2,500 or more in sales of farm products. When recipients of the short form reported sales in 1969 substantially above this breaking point, it was necessary to go back to them for the additional detail needed for the regular form. If the recipient of the regular form reported less than \$2,500 in sales, data were tabulated for only those items which were on the short form.

Coverage of Outlying Areas

The mailout/mailback procedure was not used in taking the agriculture census in Puerto Rico, Guam, the Virgin Islands, American Samoa, and the Trust Territory of the Pacific Islands. Discussion of the methods used appears in the reports for the outlying areas.

Followup Procedures

In the United States, a reminder card dated January 10, 1970, was sent to all recipients of the regular form, urging prompt

response and expressing thanks "if your response is already in the mail."

The first followup letter was mailed early in March to all those on the original mailing list from whom we had not received either the completed form or other correspondence by February 25th.

After the first mail followup, telephone and field followup was started early in March to be sure that data were collected from the previously identified very large and/or very complex operations.

Over a period of the next three months, three other followup letters were sent to the other nonrespondents to achieve a response over the 90-percent level by July 1, 1970.

After the mailing of the fourth followup letter, data collection efforts continued, but on a selective basis. Field enumeration by personal interview was used to collect the data from non-respondents in 371 counties where response rates were below acceptable limits.

The collection of missing reports continued, as necessary, into the office processing phase. Lists of farms with substantial production of specific farm products had been obtained from various sources. These lists were used during data review as a check in counties having significant differences between the expected and the tabulated amounts of one or more agricultural products. Farms appearing on the lists for which a report was not found in the file of census reports being processed were contacted, usually by telephone. If it was determined that a farm had indeed been missed, a report was obtained.

The processing system provided for the possibility of incorporating reports as late as the final tabulation of county data for each State.

The telephone and field followup was performed either by the permanent staff of the Bureau's regional field offices assisted by staff held over from the population census enumeration or, in the case of the very large and complex agricultural operations, by Agriculture Division staff members.

3. STATISTICAL ADJUSTMENT PROCEDURES

Report forms were completed and tabulated for all the indentifiable larger places. In a few instances where the required information could not be obtained from the operator, data were obtained from secondary sources.

The smaller operations for which data were not obtained are represented in the statistics by replication of reports for farms having similar characteristics in the same county.

The majority of the farms represented by replication are among those having a total value of agricultural products sold in 1969 of less than \$2,500. For Vermont, data were imputed for about 14 percent of the State's farms, accounting for about 7 percent of the State's total value of agricultural products sold.

All report forms were subjected to a computer edit where adjustments using detailed programed specifications were made for incomplete or internally inconsistent data. The procedures provided for printouts of the computer changes for those farm reports if the change exceeded specified limits for the item. These changes were then reviewed for reasonableness by Agriculture Division staff members.

4. OFFICE PROCESSING

The reports for all farms were reviewed prior to keying the data to magnetic tape. Records for large agricultural operations, including all places of 50,000 acres or more, or having \$100,000 sales of agricultural products or more in 1969, were reviewed by a professional employee (agricultural statistician or economist). Omissions, inconsistencies, and other problems that could not be resolved by reference to other information on the report were resolved by contact (usually telephone) with the respondent. Reports for smaller operations were subjected to a clerical editing review, during which significant problems were referred to the professional analysts for solution.

During processing, the data for each report form were subjected to a detailed review which required almost the full capacity of one of the very large electronic computers. The program provided comprehensive tests and instructions which were used to correct data found to be in error or inconsistent, to supply missing data, and to make classifications of the farm necessary for tabulation of data.

5. COMPLETENESS OF THE CENSUS

Although a complete and fully accurate count of farms, farm land, and farm production is the aim of each general, nationwide census of agriculture, it has never been reached. The causes of incompleteness and inaccuracies are a part of the complex structure of America's agriculture. Among the elements involved are the large number of places to be enumerated, the variety of arrangements under which farms are operated, the continuing changes in the relationship of farm operators to the land they operate, the expiration of leases and the making or renewal of other leases, the problems of obtaining a complete unduplicated listing of all agricultural operators, the difficulties of locating and identifying places that might be farms, the absence from their farms of some farmers during the period of the mail effort and followup procedures, the opinions of some operators that some or all of their agricultural operations should not be included in the census, etc.

Preliminary results of a check of coverage in the State indicate that about 94 percent of the farms with a total value of agricultural products sold in 1969 of \$2,500 and over, are included in the census. The 1969 coverage of part-time, part-retirement, and other low-income operations is probably less complete than for 1964 and earlier censuses. These types of operations are most likely to have been missing in the administrative records used in assembling the basic mailing list. The farms included are estimated to account for more than 96 percent of the total value of agricultural production for the State.

A more detailed statement regarding the differences in coverage between the 1969 and 1964 censuses of agriculture is provided in the Introduction to volume II of the reports for the 1969 and 1964 censuses. In addition, a detailed report on coverage of the 1969 census is scheduled to be published separately.

6. COMPARABILITY OF DATA

A factor affecting comparability, in addition to those mentioned in the introduction, was the procedure for assigning a farm to a specific geographic area.

For 1964 and earlier censuses, each enumerator was assigned to enumerate all farms in a specific geographic area, and farms were allocated to the area in which their "headquarters" was located.

Each of the 1969 farms was assigned to a "most probable" county and that county name was listed on the mailing label before the form was sent to the address on the mailing list. The assignment was based upon factors such as records of the Agricultural Stabilization and Conservation Service, the location of the post office, and county of location of the majority of rural route patrons. The respondent was asked to check if all his agricultural operations were located in the county shown on the address label, otherwise to identify the "principal" county in which his agricultural operations were conducted, and to name all other counties in which he had agricultural operations. If he failed to do this correctly, and especially if the preassigned "most probable" county was incorrect, the acres in the farm may have been tabulated for a different county than in 1964 and earlier censuses. In addition, even when the respondent replied correctly, if two counties or more were involved, his concept of the principal county where his agricultural operations were located might well have differed from the location of his "headquarters" as determined by the enumerator in the earlier census

7. THE "SEE TEXT" REFERENCES AND OTHER NOTES FOR THE TABLES

Those items in the State tables which carry the note "see text" are identified in this section by being enclosed in quotation marks. Explanations and notes are shown for additional items.

Table 1

Total cropland may be overstated for 1969 as compared to earlier censuses due largely to the respondent (in most cases the farm operator) reporting his land in a different classification than that reported by the enumerators in earlier censuses.

Cropland used only for pasture and grazing may be overstated for 1969, due in part to a tendency of operators to report all pasture in replying to the first question regarding pasture (item 1b in section 3 of the regular form, and item 2 in section 5 of the short form).

"All other cropland" includes cropland used for soilimprovement crops, crop failure, cultivated summer fallow, and idle cropland.

"All other land" includes pastureland other than cropland and woodland pasture, rangeland, and land in house lots, barn lots, ponds, roads, wasteland, etc.

Table 2

Irrigation. Data on method of irrigation and source of water, along with additional irrigation data will be available in chapter 14, volume II, U.S. Summary, and in volume IV, Irrigation, 1969 Census of Agriculture.

Table 3

The 1964 and 1959 data reported in the columns headed "Negro operated farms" include the farms of all nonwhite operators.

Users may notice that data for managers are not shown separately in the report of farm operators by tenure. Discussion of this change from the 1964 and earlier reports will be found in section 8, immediately following this section.

Tenure data for 1964 and 1959 do not include farms operated by managers, and to this extent are not comparable to the 1969

figures in which the managers have been distributed according to the reported ownership of the land.

Additional information regarding farm operators will be reported in volume II. This volume will include data reporting year the operator began operation, detailed data regarding race, and average date the census form was completed.

Data on ownership of land rented from others, type of rental arrangements, and farms with grazing permits will be reported in volume II, with totals for each State.

Table 4

"Class 6 farms" have a value of farm products sold of \$50 to \$2,499 and a farm operator under 65 years of age who did not work off the farm 100 days or more in the census year.

"Part-time farms" have a value of farm products sold of \$50 to \$2,499 and a farm operator under 65 years of age who worked off the farm 100 days or more in the census year.

"Part-retirement farms" have a value of farm products sold of \$50 to \$2,499 and an operator 65 years old or over.

"Abnormal farms" include institutional farms, experimental and research farms, and Indian reservations. Institutional farms include those operated by hospitals, penitentiaries, schools, grazing associations, government agencies, etc.

"Market value of all agricultural products sold" represents the market value, before taxes and expenses, of all agricultural products sold in the census year, including livestock and poultry and their products, crops including nursery products and hay, forest products, and all miscellaneous farm products. The figures include landlords' and contractors' shares.

Table 5

Farm production expenses, total—both farms and dollars. These figures for 1969 are heavily weighted by the effect of the reporting of "all other expenditures." The 1964 and 1959 totals are reported only for the items specifically covered in all three censuses.

Commercially mixed formula feeds. Feed ingredients purchased separately which were included for 1964 and 1959 are excluded for 1969; they are reported separately for 1969 (table 14) for farms with sales of \$2,500 and over.

Commercial fertilizer. Data for 1969 include the cost of rock phosphate and gypsum; these items were not included in the 1964 or 1959 figures.

"Other agricultural chemicals" includes all herbicides, fungicides, other pesticides, growth control chemicals, and defoliants used for crops, and insecticides for livestock and poultry in the census year.

All other production expenses. This item is subject to some errors in reporting. Operators failed, in some cases, to follow the instructions as to the types of expenditures which were to be included or excluded. Obvious errors were corrected during the processing, but the dollar figures for this item should be used with caution.

Table 7

The 1964 and 1959 figures on broilers and other meat-type chickens are based on questions which had no specification regarding age.

Table 8

Farms reporting acres and quantity harvested for soybeans for beans are underreported. The format of the regular report form (the A1) provided for related crops to be grouped in one of 12 sections each of which had an introductory general question and instructions for the respondent to skip the entire section whenever he answered "No." The introductory question to section 11, where soybeans for beans should have been reported, was "Were any dry beans, dry peas, or peanuts harvested from this place in 1969?" A limited number of respondents who had harvested soybeans apparently did not classify soybeans as dry beans and skipped the entire section. Some of these reported the crop in section 23, "Other crops," while others failed to report them. In instances where there was a sizeable difference on an individual report form between the acres of cropland harvested and the sum of the acres reported for individual crops harvested, telephone calls made to check on the difference determined that it was frequently due to failure to report either soybean or hay acreages. The missing data were then obtained and the reports corrected. Consequently such underreporting tends to be limited to smaller acreages. Studies of available check data indicate the shortages to be about 5 percent or less for farms reporting and somewhat lower for acres and quantity harvested.

Hay, excluding sorghum hay. There was also underreporting for hay since the introductory general question for section 14 on the regular form which reads "Was any hay or grass silage harvested from this place in 1969?" was misunderstood in some instances. Additionally, it has always been difficult to obtain correct reporting of acreage cut for hay involving, as it frequently does, two or more cuttings from the same acreage, hay cut and seed harvested from the same acreage, or a hay crop following some other crop harvested.

"Land in orchards" includes land in bearing and nonbearing fruit orchards, citrus or other groves, vineyards, and nut trees of all ages, including land on which the fruit crop failed. It does not include acres in abandoned plantings or data for places with less than 20 fruit or nut trees.

Table 9

"All other cropland." See note for table 1.

"All other land." See note for table 1.

"Farms by type." Explanation of this classification is shown in section 8.

Livestock ranches. See classification of farms in section 8.

"Market value of all agricultural products sold." See note for table 4.

Forest products sold. As in previous censuses, the data obtained in the 1969 census relate only to the forest products cut on farms. Commercial logging, timber operations, and forest products cut and sold from nonfarm places are excluded.

"Other agricultural chemicals." See note for table 5.

"Land in orchards." See note for table 8.

Table 10

"All other land." See note for table 1.

Table 13

"Market value of all agricultural products sold." See note for table 4

"\$1 to \$2,499." In the processing, certain farms were identified whose operations would normally have a sale of farm products of \$2,500 or more, but had actual sales of less than \$2,500 in 1969. These farms are grouped with class 1-5 farms for the more detailed tabulations reported in tables 9 through 30, and are included in class 5 whenever figures are shown separately by class. They are included in the appropriate value groups having sales of less than \$2,500, in table 4.

Table 14

"Other agricultural chemicals." See note for table 5.

Hired farm labor and Contract labor. Some operators may not have clearly distinguished these two types of farm labor. Some reported expenditures for contract labor although the workers were not hired through a contractor, a crewleader, a cooperative, etc.

Number working less than 150 days. Some of these workers may have worked on more than one farm during the year, and therefore be reported by two or more operators. The number of workers reported here is likely to exceed the actual number of agricultural workers.

Table 16

"Chickens 4 months old or older" for 1964 and 1959. Note the age break at 4 months for these earlier censuses. This was changed to "3 months old or older" for the 1969 census.

Table 21

Grass silage. 1964 and 1959 figures include grass silage and hay cut green.

Soybeans for beans. See note for table 8.

All hay. See note for table 8.

"Land in orchards." See note for table 8.

Table 22

Forest products. See note for table 9.

Table 24

"All other land." See note for table 1.

Artificial drainage. Only total drained acres and number of farms having such acres are reported here. More detailed data will be available in volume II, chapter 14, Irrigation and Drainage, and in volume VI, Drainage.

Farms by type. Definitions for the various types of farms are given in section 8.

"\$1 to \$2,499." See note for table 13.

Forest products sold. See note for table 9.

Farm production expenses, total. See note for table 5.

Commercially mixed formula feeds. See note for table 5.

"Other agricultural chemicals." See note for table 5.

Hired farm labor and Contract labor. See note for table 14.

Number of persons working less than 150 days. See note for table 14.

All other production expenses. See note for table 5.

Soybeans for beans. See note for table 8.

"Land in orchards." See note for table 8.

Tables 25 to 30

See notes for table 24. The items in the left-hand margin (stub) of these tables are identical to the items in table 24, therefore the notes for this table apply to tables 25 through 30.

8. DEFINITIONS, EXPLANATIONS, AND CLASSIFICATION OF FARMS

Definitions and Explanations

For exact wording of the questions and instructions in the two census forms (A1 and A2) and in the Leaflet Guide which accompanied the A1 form, see the reproductions of these three items in appendix B.

An analysis of the questions asked in the 1969 census forms and of the data obtained will be given in volume II, General Report, Statistics by Subject, Census of Agriculture, 1969.

Definitions of items and terms which may require additional explanation as they are used in the census are presented here. In general, processing steps and procedures were designed to develop a report as fully comparable as possible with reports of earlier censuses. The more important exceptions are noted here.

Land in farms—The acreage designated in the tables as "Land in farms" consists primarily of "agricultural" land—that is, land used for crops or pasture or grazing. It also includes considerable areas of land not actually under cultivation nor used for pasture or grazing. For example, the acreage of woodland and wasteland owned or rented by farm operators as part of their agricultural operations is included as land in farms. Large acreages of land held for nonagricultural purposes were deleted in the processing steps if identified as such.

All grazing land except for open range and grazing land used under government permit was to be included as land in farms provided the place of which it was a part was a farm. Grazing land operated by grazing associations was to be reported in the name of the person chiefly responsible for conducting the business of the association. Land used rent free was to be reported as land rented from others. All land in Indian reservations used for growing crops or grazing livestock was to be included. Land in Indian reservations that was not reported by individual Indians and that was not rented to non-Indians was to be reported in the name of the cooperative group that used the land. In some instances, an entire Indian reservation was reported as one farm.

Land area—The approximate total land area of States and counties as reported for 1969 represents the land area as determined by records and calculations updated to January 1, 1970. Differences between the land area in the 1969 and 1964 reports reflect changes in the number or size of reservoirs, lakes, streams, etc.

Land in two or more counties—With but few exceptions, each farm was tabulated as being in the operator's principal county, usually the county in which he reported all or the largest proportion of his total land.

Some of the exceptions developed from a survey of large-scale farms carried out prior to the mailing of the census forms. This study identified about 1,000 operations having more than one separately reportable farm unit. For these, individual census reports were obtained for each location. Reports received showing land in noncontiguous counties, for which the data would significantly affect the county totals, were separated into two or more reports which were assigned to the appropriate counties during office processing.

Value of land and buildings—Data on the value of land and buildings are presented as totals and in terms of average per farm and average per acre. The value of land and buildings reported for the census was supposed to represent market value—that is, the price for which the land and buildings would sell at the time of the census.

The value of land in buildings for farms for which the value was not completely reported was estimated during office processing by using the average value per acre of land and buildings for farms of approximately the same size having similar characteristics in the same area.

Type of organization—The 1969 census is the first in which information was collected on the type of organization under which the farm operated. This information was collected for class 1-5 farms in response to the demand for data more descriptive of current farm organizational structure than the traditional tenure of farm operator classification. See State table 24.

Farm managers—In 1969, the term "manager" was dropped as a tenure concept because it was no longer descriptive of a distinct type of farm management. Farms of the kind that would have qualified as managed according to the 1964 definition were distributed among full owners, part owners, and tenants according to the reported ownership of the land in the place. Tables in this report showing 1964 tenure data do not include managed farms in the 1964 figures used, and to this extent the 1964 data are not comparable to the 1969 data.

Farm operator—The term "farm operator" is used to designate a person who operates a farm, either doing the work himself or directly supervising the work. He may be the owner, a member of the owner's household, a salaried manager, or a tenant, renter, or sharecropper. If he rents land to others or has land worked on shares by others, he is considered as operator only of the land which he retains for his own operation. In the case of a partnership, only one partner is counted as an operator. For census purposes the number of farm operators is the same as the number of farms.

For 1969, the respondent classified his own status by his answers to the acreage and ownership questions. Data on the characteristics of farm operators were obtained in section 38 of the report form where the operator was defined as the person in charge of the farm or ranch operation. In some cases the operator was not the individual named on the address label. Sometimes informa-

tion was reported for a family member, a partner, or an operator more closely connected with the farm or ranch operations.

In the 1964 census, the farm operator was located and defined by the enumerator who generally obtained the report from the person in charge at the farm or ranch location.

Farms or farms reporting—Figures for farms or farms reporting for a specified item represent the number of farms for which the item was reported. For example, if there were 1,922 farms in a county and 465 had chickens 3 months old and over on hand December 31, 1969, the figure for farms or farms reporting for the item "Chickens 3 months old and over" would be 465.

Value of crops harvested—Data for value of crops harvested were developed by applying estimated unit values to the operators' reports of acres or quantity harvested. Generally, harvested units of production (bushels, bales, etc.) when reported, were multiplied by State estimates of price per unit. In some instances only acres harvested were reported, and these were multiplied by State estimates of value of production per acre. A combination of the two calculations was used when only acres harvested were reported by small farms, but units of production were supplied by larger farms. The State average production price and production value per acre figures used in these calculations, were supplied by the Statistical Reporting Service of the U.S. Department of Agriculture.

For vegetables and for nursery and greenhouse products, value of sales were obtained from farm operators and used in the calculation of total value of crops harvested.

Value of livestock on farms—Data for value of livestock on farms were obtained by multiplying the number of each class of livestock or poultry on hand by the State average price for 1969 as furnished by the U.S. Department of Agriculture. The 1964 and 1959 data were developed in similar fashion.

Value of farm products sold—Data for the value of farm products sold in 1969 were obtained by direct questioning in both the regular and short forms.

This is a departure from the method used in previous censuses, in which data on value of sales were obtained by enumeration for some products and by estimation for others. A discussion of the methods used in the 1964 census will be found on pages A7 to A9 of the appendix in each State report (volume I) of the 1964 census.

Total value of farm products sold—For 1969, this item excludes income which the farm operator and members of his family received from providing hunting, fishing, picnicking, camping, boarding and lodging, or other recreational services on his farm; for 1964, the total included such income.

The total value of farm products sold does not include government payments received by farm operators for participation in wheat, feed grains, and other government programs. As indicated by the data in State table 4, farm operators receive considerable farm-related income from sources other than the farm operated. Data in State table 27 indicate, for the various economic classes of farms, the number of farms on which the farm operator received income from specified sources other than the farm operated, and the amount of such income.

Total income the farm operator and members of his family received from sources other than the farm operated is not available from the 1969 Census of Agriculture. Tabulations are being made from the 1970 Census of Population to provide such

information which may be useful in this regard in a separate report,

Differences in totals for some items—The totals given in one table for an item may differ slightly from the total given for the same item in another table because of the rounding of fractions for the several groups of farms, counties, etc.

Floating point system—In preparation for showing comparative figures from the 1964 Census of Agriculture, the 1964 published figures were keyed to magnetic tape using a floating point system. The system used provides for showing the first five digits of a number, the sixth is rounded to a five and all subsequent digits are shown as zero. Thus, the figure 17,256,423 would appear as 17,256,500. Differences from the 1964 published figures may appear in the least significant digits for any number having six or more digits as a result of using this procedure.

Classification of Farms

State table 9 presents detailed data for all farms classified by selected economic class groups; State tables 24 to 29 present detailed data for class 1-5 farms classified by tenure of operator, type of organization, age of operator, size (in acres), economic class, and type. In addition, the report contains a number of counts of farms according to various characteristics as well as frequency distribution of farms classified by size of each of the principal farm enterprises.

Farms by tenure of operator—As mentioned earlier in this section, the term "manager" as a tenure concept, is not used in the 1969 census. Information regarding managers was not obtained separately as the concept has become increasingly difficult to define and identify, especially with the change to enumeration by mail. The classifications by type of organization should provide more meaningful information. Detailed data by tenure of operator and type of organization are shown in State table 24.

The classifications of tenure as used in this census are-

- a. Full owners, who operate only land they own;
- Part owners, who operate land they own and also land they rent from others; and
- Tenants, who operate only land they rent from others, or work on shares for others.

Farms by type of organization—This is the first census of agriculture in which the classification by type of organization has been used. The classifications used are—

- a. Individual or family farms, excluding partnership and corporation,
- b. Partnership,
- c. Corporation, including family owned— With 10 or fewer shareholders, With more than 10 shareholders,
- d. Other-includes estates, trusts, cooperatives.

The farms were classified according to the information provided in section 37 on the A1 form. Thus there may be data shown for corporate farms in States where there are regulations affecting the extent to which corporations are permitted to engage in farming operations.

Many of the reports which showed "other" as the type of organization are institutional farms, Indian reservations, or other operations classified as "abnormal" and consequently are not included in the tabulations for class 1-5 farms.

Farms by size—All farms were classified by size according to the total land area established for each farm. Detailed data by size of farm are presented for class 1-5 farms in State table 26. The same classification was used for all States. According to definition, a farm is essentially an operating unit, not an ownership tract. All land operated by one person or partnership represents one farm. In the case of a landlord who has assigned land to other tenants, the land assigned to each tenant is considered a separate farm even though the landlord may consider the entire landholding as one unit in respect to supervision, equipment, rotation practice, purchase of supplies, or sale of products.

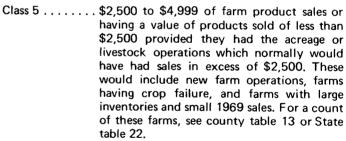
Farms by economic class—Data from the 1969 census are reported for "All farms" and for "Farms with sales of \$2,500 and over (economic classes 1 to 5)."

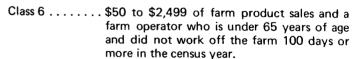
In the 1964 and earlier censuses a classification called "commercial farms" was used which included the first six economic classes; this grouping is not comparable to the "class 1-5" grouping used in the 1969 report.

To help bridge this gap, State table 9 shows data for the "class 1-6" group, in addition to data for all farms, class 6 farms, part time, part retirement, and abnormal farms.

The economic classes used in this report are defined as follows:

Class 1 , \$40,000 or more of farm product sales
Class 1a\$100,000 or more of farm product sales
Class 1b \$40,000 to \$99,999 of farm product sales
Class 2 \$20,000 to \$39,999 of farm product sales
Class 3 \$10,000 to \$19,999 of farm product sales
Class 4 \$5,000 to \$9,999 of farm product sales
Class E \$2.500 to \$4.000 of form mundust release





Part time	. \$50 to \$2,499 of farm product sales and a
	farm operator who is under 65 years of age
	and worked off the farm 100 days or more
	in the census year.

Part retirement.	. \$50 to \$2,499 of farm product sales a	nd a
	farm operator who is 65 years old or ove	er.

Abnormal	Includes institutional farms, experimental
	and research farms, and Indian reservations.
	Institutional farms include those operated
	by hospitals, penitentiaries, schools, grazing
	associations, government agencies, etc.

Large-scale farms—Farms with a value of farm products sold of \$100,000 or more (class 1a) have been designated as large-scale farms. Data for these farms classified by type of farm are presented in State table 30.

Change in the classification of farms by economic classes—The above definitions of economic classes apply to the 1964 census as well as to 1969. There was a change from 1959 to 1964 which affected only class 6 and part-time farms. Discussion of this change can be found on page A14 of appendix A of volume I of the 1964 census. In 1959, a farm was classified as class 6 if it had a value of sales of \$50 to \$2,499, the operator was under 65 years of age and did not work off the farm 100 days or more in the census year, and the income from sources other than the farm operated did not exceed the value of farm products sold. Other conditions being the same, if the income from other sources exceeded the value of farm products sold, the farm was classified as part-time.

Farms by type—The type of farm represents a description of the major source of income from farm sales. To be classified as a particular type, a farm must have sales of a particular product or group of products amounting in value to 50 percent or more of the total value of all farm products sold during the year.

The count of farms by type is shown in State table 9, for all farms, for several groups of farms with sales of less than \$2,500, and for abnormal farms. It is shown by county for class 1-5 farms in chapter 3 of section 1 of this volume.

Type-of-farm breakdowns are reported in detail for class 1-5 farms in State tables 28 and 29.

The types of farms, together with the products (value of sales reported representing 50 percent or more of total value of all farm products sold during the year) on which type classification is based, are as follows:

Cash-grain—Corn, sorghums, small grains, soybeans for beans, cowpeas for peas, dry field and seed beans and peas.

Tobacco-Tobacco.

Cotton-Cotton and cottonseed.

Other field crop—Peanuts, potatoes (Irish and sweet), sugarcane for sugar or sirup, sweet sorghums for sirup, broomcorn, popcorn, sugar beets, mint, hops, sugar beet seed, and pineapples.

Vegetable-Vegetables.

Fruit and nut-Berries, other small fruits, tree fruits, grapes, nuts, and coffee.

Poultry—Chickens, chicken eggs, turkeys, and other poultry products.

Dairy—Dairy products—milk, cream, etc. The criterion of 50 percent of total sales was modified in the case of dairy farms. A farm having value of sales of dairy products amounting to less than 50 percent of the total value of farm products sold was classified as a dairy farm, if—

- Dairy products sold accounted for more than 30 percent of the total value of products sold, and
- Milk cows represented 50 percent or more of total cows, and
- c. The value of dairy products sold plus the value of cattle and calves sold amounted to 50 percent or more of the total value of all farm products sold.

Livestock other than dairy and poultry—Cattle, calves, hogs, sheep, goats, wool, and mohair except for farms in the 17 western States, Louisiana, Florida, Hawaii, and Alaska that qualified as livestock ranches.

Livestock ranches—Farms in the 17 western States, Louisiana, Florida, Hawaii, and Alaska were classified as livestock ranches if the sales of livestock, wool, and mohair represented 50 percent or more of the total value of farm products sold, and if pastureland or grazing land amounted to 100 acres or more and was 10 times or more the acreage of cropland harvested.

General—Field seed crops, hay, grass, and silage. A farm was also classified as general if it had cash income from three or more sources and did not meet the criteria for any other type.

Miscellaneous—Nursery and greenhouse products, forest products, mules, horses, colts, ponies, fur-bearing animals, bees, honey, goat milk, and farms with no value of farm products sold. Also all institutional farms and Indian reservations.

Stability in the classification of farms by type of farm—The type of farm classification for the 1964 census was the same as in 1969. Only one minor change was made from 1959 to 1964. In the 1959 listing of miscellaneous farms, fur-bearing animals, bees, honey, goat milk, and farms with no value of farm products sold were not listed as a part of this group.

Detailed comparative data for farms classified by type of farm for 1959 may be obtained from State table 18 of volume I of the reports for the 1959 Census of Agriculture.

9. DATA BASED ON REPORTS FOR A SAMPLE OF FARMS

Published data for all farms combine the data for the 50-percent sample of small farms, weighted by "2," with the data for larger farms. Small farms are generally those with a total value of farm products sold in the year of less than \$2,500. In addition to economic class 6, they include those farms classified as part time and part retirement.

Farms orginally defined as "small" by the mailing list sources, but reporting a total value of farm products sold in 1969 of \$10,000 and over, were tabulated with a weight of "1."

For Vermont, about 23 percent of the total farms were subjected to sampling. By final census classification, about 68 percent of the small farms, as defined above, were subjected to sampling.

For economic classes 4 and 5, the percentages subject to sampling were 7 and 12 percent, respectively. The remaining farms in these economic classes as well as all farms in economic classes 1, 2, and 3 were selected with certainty.

The proportion of total value of farm products sold from farms which were represented in the census by the sample was less than 2 percent.

All of the published data are subject to sampling and/or nonsampling error. Sampling errors, in general, do not significantly affect totals since a very large proportion of the data were reported for economic classes 1 to 3 farms, for which there is no sampling error.

Nonsampling errors, resulting from incomplete coverage, response errors, processing errors, and other sources are discussed in section 10.

The sampling error for any published estimate can be approximated through the use of tables A, B, and C.

Table A indicates a "level" of sampling error for the number of farms reporting an item, and for magnitude items in broad categories for State and county tables. This table is used to determine sampling errors for State estimates.

Table B classifies each county within the State as having "high," "medium," or "low" sampling errors, for the county as a whole and for small farms within the county. This table must be consulted first to determine sampling errors for county estimates.

Table C presents the relative standard errors for estimated totals by number of farms reporting the item, according to the levels determined from tables A and B.

Table C shows percentage limits such that the chances are 68 out of 100 that the difference between an estimate based wholly or in part on a sample of farms and the figure that would have been obtained if the information had been collected and tabulated for all farms would be no more than the percentage specified. The chances are about 99 out of 100 that the difference would be less than 2 1/2 times the percentage given in table C. The percentage given in table C takes into account the fact that data for the items listed were collected for all farms with a value of farm products sold of \$10,000 or more.

The use of the tables may be illustrated by the following example: In a hypothetical State, 1,900 farms reported 5,068,000 bushels of corn harvested for grain on 62,100 acres. Table A shows that, for the State, measures for cropland harvested and for bushels of corn harvested have sampling reliability at level "1."

Since table C for our hypothetical State doesn't show a value for 1,900 farms reporting, we use straight-line interpolation to obtain a relative standard error of 7/10 percent. The standard error of the estimate of 5,068,000 bushels is then about 36,000 bushels. For the number of acres of corn harvested, the standard error is about 435 acres for an estimate of 62,100 acres. The number of farms reporting corn harvested is also a sample estimate, and its level from table A ("Farms having the item") is level "2," so that the standard error on an estimate of 1,900 farms is about 9/10 percent (using the line for 2,000 farms) or 17 farms.

At the 99-percent confidence level, the estimate of 5,068,000 bushels of corn harvested for grain may have an error of as much as 90,000 bushels (2 1/2 times 36,000) which means that the production determined in a complete census would most likely be between 4,978,000 and 5,158,000 bushels. For the number of farms reporting corn harvested, the 99-percent level corresponds to an estimate with a standard error of 42 farms, so that the number of farms actually having corn harvested is probably between 1,858 and 1,942.

Table A. Level of Sampling Reliability of State and County Totals for Selected Items

	_		State	tables	3		!			Cour	ty tables		
				E	conom	ic class	_		otal farms	l	S	imall farms	
	Total farms	Small farms	4_	5	6	Part time	Part retire- ment	High	Medium	Low	High	Medium	Low
Farms having the itemall farms	2	4	1	1	4	4	4	3	2	1	4	3	2
large farms	1	-	-	-	-	~	-	1	1	1	-	-	-
Land in farmsacres	1	5	1	3	5	5	6	5	4	3	6	5	4
Value of land and buildingsdollars	1	6	3	2	6	6	6	6	5	4	6	5	4
Owned and rented landacres	1	5	1	2	5	5	6	5	4	3	6	5	4
Croplandacres	1	6	1	2	5	5	6	5	4	3	6	5	4
Harvested croplandacres	1	5	1	2	5	5	5	5	4	3	5	4	3
Woodlandacres	1	6	1	3	6	6	6	5	4	3	6	5	4
Irrigated landacres	1	6	1	1	5	6	4	6	5	4	7	6	5
Total value of products solddollars	1	5	1	1	5	5	5	5	4	3	5	4	3
Cropsdollars	1	5	1	1	5	5	5	5	4	3	5	4	3
Forest productsdollars	1	5	1	2	5	6	5	6	5	4	6	5	4
Livestock productsdollars	1	5	1	1	5	5	5	5	4	3	5	4	3
Farm production expensesdollars,.	1	5	1	2	5	5	5	5	4	3	5	4	3
Commercial feeddollars	1	5	2	2	5	5	5	5	4	3	5	4	3
Commercial fertilizerdollars	1	5	2	3	5	6	6	6	5	4	6	5	4
Fueldollars	1	5	1	2	5	5	6	5	4	3	6	5	4
Hired labordollars	1	6	2	3	5	6	6	6	5	4	6	5	4
Machinery and equipmentnumber	1	4	1	1	4	4	4	4	3	2	4	3	2
Estimated market valuedollars	1	5	1	2	6	5	5	5	4	3	6	5	4
Livestock:													
Cattle and calvesnumber	1	5	1	1	5	5	6	4	3	2	5	4	3
llogs and pigsnumber	1	6	1	2	6	6	5	6	5	4	6	5	.1
Poultrynumber	ι	.5	2	2	6	5	5	6	5	4	6	5	4
Crops harvested:													
Cornbushels	1	4	1	1	4	4	4	5	4	3	5	4	•
Haybushels	1	5	ī	1	5	5	5	4	3	2	5	4	3
Potatoesbushels	1	6	2	2	6	6	7	7	6	5	7	6	5
										ŭ		o	3

Table B. Classification of Counties Into Sampling-Error Category

	All farms	-		Small farms	
High	Medium	Low	High	Medium	Low
Washington Windham Windsor	Bennington Caledonia Chittenden Essex Lamoille Orange Rutland	Addison Franklin Grand Isle Orleans	Addison Bennington Caledonia Chittenden Essex Franklin Grand Isle Lamoille Orange Orleans Rutland Washington Windham Windsor		

Table C. Sampling Reliability Based on Number of Farms in Sample and Level of Reliability

		Relative standard error (percent)										
	Level 1	Level 2	Level 3	Level 4	Level 5	Level 6	Level 7	Level 8	Level 9			
Number of farms for item:												
10 farms	10	13	18	24	32	43	56	75	100			
20 farms	7.1	9.0	13	17	22	30	40	53	71			
50 farms	4.5	6.0	8.0	11	14	19	25	33	45			
100 farms	3.2	4.2	5.6	7.5	10	13	18	24	32			
200 farms	2.2	3.0	4.0	5.3	7.1	9.0	13	17	22			
500 farms	1.4	1.8	2.6	3.4	4.5	6.0	8.0	11	14			
1,000 farms	1.0	1.3	1.8	2.4	3.2	4.3	5.6	7.5	10			
2,000 farms	0.7	0,9	1.3	1.7	2.2	3.0	4.0	5.3	7.1			
5,000 farms	0.5	0.6	0.8	1.1	1.4	1.9	2.5	3.3	4.5			
10,000 farms	0.3	0.4	0.6	0.8	1.0	1.3	1.8	2.4	3.2			
20,000 farms	0.2	0.3	0.4	0.5	0.7	0.9	1.3	1.7	2,2			
50,000 farms	0.1	0.2	0.3	0.3	0.5	0.6	0.8	1.1	1.4			

10. NONSAMPLING ERRORS IN THE REPORT

Errors from causes other than those related to sampling are present in any census or survey. These can arise from a variety of reasons, such as inability to obtain any response from some farmers on the mailing list, incorrect reporting, processing errors, atc.

One source of nonsampling error is present in the failure of some respondents to provide all the information requested. Special studies using a small national sample indicate that, on questions such as total value of farm products sold, the nonresponse rate may be of the order of 12 percent. It is usually possible to develop a figure for value of sales based on other entries such as production of crops, livestock sold, etc., but the figure so produced may not be as reliable as a direct report from the farmer.

There is considerable undercoverage of small farms, due to the fact that a large number of these were either not included or not identified as associated with agricultural operations in any of the administrative records and consequently were not on the final nailing list. On the other hand, some farms were on the mailing ist more than once, and while duplication was eliminated to a ery large extent in the processing, some duplication remains, articularly for new farms or farms whose ownership status ranged during the period when the list was being developed.


The total error of the census is a combination of the sampling and nonsampling errors. When the sampling errors are small, as in the case of economic classes 1 to 3 which have no sampling error, or for the whole State, for most counties, and for most magnitude items, the nonsampling error is usually the larger part of the total error.

11. AVAILABILITY OF DATA FOR AREAS OTHER THAN COUNTIES AND STATES

This report presents data only for the State and for counties within the State.

Summary data for the United States, regions, divisions, and States will be shown in volume II.

Unpublished tabulations of some of the data in State tables 24 through 29 can be obtained for State parts of 99 agricultural subregions to which the counties in the conterminous States have been allocated. A charge will be made for the cost of review for consistency and disclosure of data for individual farms. Information regarding the availability of unpublished data may be obtained by writing to the Chief, Agriculture Division, Bureau of the Census, Washington, D.C. 20233.



1969 Census of Agriculture

U.S. DEPARTMENT OF COMMERCE/Bureau of the Census

COUNTY REPORT TEXT

PLEASE KEEP THIS SHEET. It provides background information, definitions, and explanations including those for the "see text" notes in the tables.

Individual County Reports

Separate eight-page reports are published for all counties in the United States with 10 farms or more. Data are reported for the year 1969, with inventory (on place) figures as of December 31, 1969. Comparable figures from the 1964 census are also reported.

Information covering all farms in the county is presented in the first eight tables.

Information covering farms with sales of farm products in 1969 amounting to \$2,500 or more (economic classes 1 to 5) is reported in substantially greater detail in tables 9 through 26.

The same format is used for every county and State; the crop and livestock items reported in these tables are those which are relatively important in a majority of the counties in the United States.

County Data for Miscellaneous Crop and Livestock Items

Data for additional crop and livestock items, not common to a large number of counties, are reported in a separate set of county tables for each State.

State Reports (Volume I)

State totals of the data in the county reports are published for each State.

In addition, data for each State are shown in a separate report consisting of one book or more. Chapter 1 of section 1 presents findings at the State level in much more detail than is published at the county level.

County data appear in the State reports as follows:

- A limited amount of county data are reported in summary form in chapter 2 of section 1. These tables list the counties in alphabetical order and report selected items for each.
- The county data for miscellaneous crop and livestock items and the number of farms by "type of farm" for all class 1-5 farms are reported in chapter 3 of section 1.
- A complete set of county reports makes up section 2.

How the 1969 Census of Agriculture Was Taken

The Mailing List—During the last week of December 1969, the 1969 Census of Agriculture forms were mailed to a list representing, as nearly as possible, all persons and firms associated with the direction of agricultural operations in 1969. The list included land owners, tenants, renters, sharecroppers, and hired managers, but excluded hired farm laborers.

The mailing list was assembled from various administrative records including names and addresses from the 1964 Census of Agriculture, the Internal Revenue Service, the Social Security Administration, and the Agricultural Stabilization and Conservation Service.

The final list was constructed by merging and unduplicating the various source lists. Additional duplicates not identified in this process were removed during data processing. Coverage is more fully discussed in the text for volume I.

The Census Forms and Their Distribution—A standard 12-page form was sent to all operators expected to have 1969 sales of all agricultural products of \$2,500 and over.

A four-page form went to a 50 percent sample of the operators whose 1969 sales were expected to total less than \$2,500. Data in the "All Farms" tables are, consequently, subject to a small sampling variation. Tables of sampling variation will be included in volume 1.

Followup Procedures—A series of followup letters brought response to well over the 90 percent level by July 1, 1970. At this point, field followup enumeration was conducted in 370 counties having low response rates to complete the collection of data for those counties.

To insure receiving reports from all large operations, telephone and field followup was started early in March. This work was continued until reports were obtained.

Standard statistical procedures were used, when possible, to deal with inconsistencies or inadequate information in filled-out forms, including any short forms reporting sales of \$2,500 or more. When these methods were not adequate, letters and phone calls were used to secure the needed information.

A more detailed description of procedures and definitions will appear in volume I.

Comparability of Data

This is the first census of agriculture conducted primarily by mail. The mailings were made just before January 1, 1970, and the information collected was intended to cover the full year, 1969. The data collection phase lasted through September 1970.

Prior censuses were taken by enumerators; the field work for 1964 was largely completed in November and December of the census year.

These two differences (use of mail and timing) affect the comparability of data from the 1969 census with data from earlier censuses. In a number of tables, 1969 inventory figures are shown; respondents were asked to report these as of December 31, 1969. Where similar figures from the 1964 census are shown, they are as of the time of enumeration.

"Farms," defined in the 1969 census exactly as in 1964, are places on which agricultural operations were conducted at any time during the census year under the control of an individual management. Places of less than 10 acres were counted as farms if the sales of agricultural products for the year amounted, or normally would amount, to at least \$250. Places of 10 or more acres were counted as farms if the sales of agricultural products for the year amounted, or normally would amount, to at least \$50.

Farms in the top five economic classes (separately reported in tables 9 through 26) are those for which the sales of farm products in 1969 amounted, or normally would amount, to at least \$2,500. Abnormal farms are excluded.

Abbreviations and Symbols

The following abbreviations and symbols may occur in the tables.

- X Not applicable.
- NA Not available.
- Z Reported in small fractions.
- Data withheld to avoid disclosure of information for individual farms

The "See Text" References in the Tables

Table 1. "All other cropland" includes cropland used for soil-improvement crops, crop failure, cultivated summer fallow, and idle cropland.

"All other land" includes pastureland other than cropland and woodland pasture, rangeland, and land in house lots, barn lots, ponds, roads, wasteland, etc.

Table 3 for Southern States. For 1964, the data reported in the columns headed "Negro operated farms" include all nonwhite operators.

Table 4. "Class 6 farms" have a value of farm products sold of \$50 to \$2,499 and a farm operator under 65 years of age who did not work off the farm 100 days or more in the census year.

"Part-time farms" have a value of farm products sold of \$50 to \$2,499 and a farm operator under 65 years of age who worked off the farm 100 days or more in the census year.

"Part-retirement farms" have a value of farm products sold of \$50 to \$2,499 and an operator 65 years old or over.

"Abnormal farms" include institutional farms, experimental and research farms, and Indian reservations. Institutional farms include those operated by hospitals, penitentiaries, schools, grazing associations, government agencies, etc.

"Market value of all agricultural products sold" represents the market value, before taxes and expenses, of all agricultural products sold in the census year, including livestock and poultry and their products, crops including nursery products and hay, forest products, and all miscellaneous farm products. The figures include landlord's and contractor's shares.

Table 5. "Farm production expenses, total" for 1964 is the sum of specified expenditures and does not include those listed as "NA" in the table.

"Other agricultural chemicals" includes all herbicides, fungicides, other pesticides, growth-control chemicals, and defoliants used for crops, and insecticides for livestock and poultry in the census year, including any of these materials paid for by landlords, contractors, and custom operators.

Table 7. 1964 figures on sales of broilers are based on a question which had no specification regarding age.

Table 8. "Land in orchards" includes land in bearing and nonbearing fruit orchards, citrus or other groves, vineyards, and nut trees of all ages, including land on which the fruit crop failed. It does not include acres in abandoned plantings or data for places with less than 20 fruit or nut trees.

Table 9. "All other land" includes house lots, barn lots, ponds, roads, wasteland, etc.

Table 13. "Market value of all agricultural products sold." See note for table 4.

"\$1 to \$2,499." In the processing, certain farms were identified whose operations would normally have a sale of farm products of \$2,500 or more, but had actual sales of less than \$2,500 in 1969. These farms are grouped with class 1-5 farms for the more detailed tabulations reported in tables 9 through 26, and are included in class 5 whenever figures are shown separately by class. They are included in the appropriate value groups having sales of less than \$2,500, in table 4.

Table 14. "Farm production expenses, total" and "Other agricultural chemicals." See notes for table 5.

In 1964, contract labor was included with machine hire and customwork.

Table 16. See note for table 7.

Table 20, "Land in orchards." See note for table 8.

Table 24. "Land in orchards," See note for table 8.

FORM 69-A1-34

U.S. DEPARTMENT OF COMMERCE

Response to this inquiry is required by law (Title 13, U.S. Code). By the same law your report to the Census Bureau is confidential. It may be seen only by sworn Census employees and may be used only for statistical purposes. The law also provides that copies tetained in your files are immune from legal process.

CENSUS OF AGRICULTURE — 1969

Please mention the Census File Number (the ten-digit number in the upper left corner of the address label) if you write to us about this report

34

(Please correct ony error in name and address including ZIP code)

CENSUS USE ONLY 010 011 012 013

Section 1 - ACREAGE in 1969, OWNERSHIP, and LAND VALUE of there was any change in acreage operated during 1969, see Leaflet, section 1, part A.,

Please read **Z**

- Please answer the questions on this form and return it in the enclosed envelope as soon as you can, preferably not later than February 15, 1970.
- Only one report is required for your agricultural operations. If more than one report is received, please write "Extra Copy" across the top of the first page of each additional report and return it along with the report you complete.
- Please give the best answers you can Make an estimate if you do not have the actual number.
- The enclosed leaflet illustrates how to enter your answers and contains helpful information about the questions. Please read the Leaflet Introduction, then use the leaflet, as needed, while you are completing your report.

Section 1 - ACREAGE in 1969,	OWNERSHIP,	and L/	ND VALUE	1060 00	a Lantia	t naction 1 m	ort 1 .	1		Your	stimate o	f the
ing there was any ch	swaye in acrea	ye open	iceu um ing	1909, 30	c Denite	, веснов 1, р	unt A.)	Ac	res	current mo acres and ti		gs on them
		,	•				,				iors	Cents
							None	014		015		Contra
1. Land owned			<i></i>				\square			S		1
2. Land rented or leased from Federal, State, and railro	ad land, and	land u	sed rent fre	e. IDo	not inc	lude	None	016		017		§ 1
land used on a per-head b								018		S		1
3. Land rented or leased to on shares by others							None			019 S		<u> </u>
4 * 3 50	400						_	020			e the AC	
4. Total acres - Please SUBTRACT acres ren							→				Census	
5. How many acres in THIS programs such as those for							None	021	A	cres		
6. Were there any real estate on any part of the land an								022	Yes 2	─¬ No		
7. How many persons rented working land on shares.	or leased la	nd from	you in 19	69? – <i>I</i> 1	iclude ti	hose	None	023		ersons		
8. How many acres of the la		,							·			
subrent or sublease to oth	ers? - Includ	ie land	rented or l	eased t	y you w	hich	None	024				
was worked on shares by	others						<u> C</u>		A	cres		
,						Please	read					
If you rented land from or information by type of lar			he followi	ng		You may t			of this for	rm if		
	•							-		ented to sor	neone els	
			ental arrang			h Th				in 1969 on		
Ownership of land you rented from others	Acres	-	vith X oll be				ported in i			,0,		
(Account for all acres		Share	Share of livestack o	Cash	Other arrange-	Before co	ntinuing p	lease read	''SHOUL	D YOU CO	MPLET	E THIS
reported in Item 2)	<u></u>	crops	products	rent	ment	FORM?"	in Leaflet	, Section	I, Part C.			
	025	1	2	3	4	Section 2 -	LOCATION	of agricult	ural activi	tv in 1969		
 a. Individuals, partner- ships, estates 				10		1 .		•		located in	the cour	itv
	056	1	2	3	4	shown i	n the uppe	r right co	ner of the	address la	bel?	,
b. Corporations - include railroad land						No - (Complete t	his item				
rata oud tand	027	77777		3	4	1	Write nan	e and acre	s for princ	ipal county	on the fi	rst line;
c. State lands - school						Yes -	write nan	nes and a o	res for ac	lditional co inue in Rem	unties ir	Shaces
lands, etc	028			3	4	item 2 below			ne of count		ate	Åcres
 d. Indian lands — tribal or reservation, 						DEION	Principal county				033	
leased		h		ــا ا			Other					
e. Federal lands - include	029			/3 :	4		Counties				1	
leased acreage of	İ				1 .							
Taylor Grazing lands (See Leaflet)												
		<i>week</i>	enniniii	2		` '		İ				
10 1	080	1					<u> </u>	<u> </u>				
10. Any grazing permits on a per-head basis -	4.	Acres,		032 Number	of head		Tota	acres (M	ust equal a ation 1, ite	cres in	→	
Forest service,	, t ∏ Yes											
Taylor Grazing, etc.	2 No					L. LOCALIO				pal agricult		
		`			الخس	1	lownship	district, p	recinct, et	c See Lea	flet, secti	on 2.
	Geror	o conti	juing Plea	os meas		1	L					

Section 2 . I and HSI	F in 1000	· , :	
Section 3 - Land US	The purpose of this section is to distribute all acres in this place among items I through 4. Please read Leuflet, section 3, before answering item 1a.		
Reminder: If the same land	Cropland Cropland harvested - Include all land from which crops were harpested or hay was cut, and all land in orchards, citrus groves, vineyards, and nursery and greenhouse products	641	Acres
was used for two		042	- ALIVS
or more purposes, report that land	b. Cropland used only for pasture or grazing	043	Acres
only once — in the first item	c. Cropland used for cover crops, legumes, and soil-improvement grasses, but not harvested and not pastured		Acres
that applies.	d. Cropland on which all crops failed (Exception: Do not report here land in orchards	044	
	and vineyards on which the crop failed. Such acreage is to be reported in item 1a.)	045	Acres
	e. Cropland in cultivated summer fallow		Acres
	f. Cropland idle	046	Acres
	2. Woodland - Include here all woodlots and timber tracts and cutover and		
	desorested land with young timber growth.	047:	
	G. Woodland pastured	046	Acres
Please check: If the acres	b. Woodland not pastured		Acres
for item 5 do not agree	3. Other pastureland and rangeland — include here any pasture other than cropland and woodland pasture. a. Pastureland and rangeland improved by liming, fertilizing, seeding, irrigating. draining, or controlling weeds and brush	049.	Acres
with the acres shown in		050	
section 1, item 4, please read	b. Pastureland and tangefand not improved 4. All other land - Include here any land not reported above.	051	Acres
Leaflet, section 3, and check your	u. Land in house lots, barn lots, ponds, roads, wasteland, etc.	052	Acres
entries.	5. Total acres in this place - Please add the acres in items 1 through 4 and enter the total in this space	1	Total
Section 4 - Has any	LAND in this place been IRRIGATED at any time during the 5 years since January 1, 1965?		`
053			4
	omplete this section I and irripated in 1060 None	054	
Z No - Go to	1. How many acres of land in this place were irrigated at any time to 1969?		Acres
Secrion 3	2. How many acres of — a. Cropland harvested (reported in section 3, item ta) were irrigated?	055	Açres
	b. Cropland used only for pasture or grazing (renorted in section 3, ilem 1b) were imageted?	056	Acres
		057	
	c. Other pastureland (reported in section 3, item 3a) were irrigated?	058	Acres
	d. Any other lands were infigated? - Specify land use		Acres
,	Method of irrigation in 1969 3. How many acres were irrigated in 1969 by each of the following methods - III more than one	059	
	method was used on the same field the total of these acres will be greater than item 1 above. a. Sprinklers?		Acres
	b. Furrows or ditches?	060	Acres
		061	Acres
	c. Flooding?	062	Acres
	d. Subirrigation? (Water applied below ground surface, or artificial control of ground water)	· [Acres
	Source of water in 1969 4. What percent of irrigation water used in 1969 was - (Please be sure the total percentages reported	053	
	in questions a through c equal 100%. For other ways of estimating quantity of water see Leaflet, section 4.)		
	a. From a well or spring on this place?	064	Percent
	b. From a surface supply not controlled by a water supply organization (stream, drainage ditch, lake, pond, or reservoir on or adjacent to this place)?	<u> </u>	Percent
	e. From water suppliers? (Mutual, private, cooperative or neighborhood disches, trigation district, commercial company, municipal or community water system; or another farm)	065	Percent
	Give name and address of each water supplier.	Linguis	
	(Use ''Remarks,'' page 12 if more space is needed.)		
•	1		
	The state of the s		
	Estimated quantity of water used in 1969		
	5. Please estimate the quantity of water used for intigation in 1969 - (Report in the unit or units of measure most convenient for you. See Egaflet, section 4.):	Acre-fee	t Tenths
	o. Acre-feet (One acre-foot copers one acre, one loot deep).	4	10
		067	Gállons
	b. Gallons (Pumping capacity per minute X 80 minutes X hours operated in season) c. If acre-feet or gallons cannot be estimated in a or b above, give bodi inches applied and acres covered	068	Sections
	(1) Depth applied	069	Inches
	(2) Area covered	i i	Acres
			** ** 7.

Page 2

FORM 69-A1(14) (6-9-69)

Please estimate 2 No- Section 6 Section 6 Section 7 Section 7 Section 7 Section 7 Section 7 Section 7 Section 8 Section 8 Section 8 Section 8 Section 9 Section 8 Section 8 Section 8 Section 9 Section 8 Section 8 Section 8 Section 8 Section 8 Section 8 Section 8 Section 8 Section 9 Sec	Exclude drainage solely for the rem the acres drained by each of the foll same acresse as drained by more to which is independent of an organize it or other public agency which drains into the system of an or tor other public agency (led entirely by an organized drainal public agency ZER applied on PASTARELAND in 19 which crops were hardested or hay co only for pasture (reported in 16) fertilized nd (reported in 3a) fertilized.	lowing syst than one sy ed organized sge	igation was ems but	te wate	Total Total 7. See Leaflet, Si Acres at Total 775 Fe Dry	ection 5.) rifficially drain By sysince J 072 074 076 oriffizer used	ined tems install anuory 1, 19
Please estimate 2 No- Section 6 Section 7 Section 7 Section 7 Section 7 Section 7 Section 7 Section 8 Section 8 Section 8 Section 8 Section 8 Section 9 Sect	ne acres drained by each of the foll same acreage as drained by more of which is independent of an organize or or other public agency. which drains into the system of an of or other public agency. Ited entirely by an organized drainal public agency. ZER applied on PASTURELAND in 190 which crops were harvested or hay comply for pasture (reported in 16) fertilized. In deported in 3a) fertilized.	owing syst than one sy ed organized se 59?	Acre fortilis	0	Acres at Total 9771 9773 9775 Fe Dry	By sys since J 072 074 076 076	tems install
Please estimate do not include the Go to Section 7 No - Go to Section 7 Section 7 - Was continued this section 3, item 2. Other pastured section 3, item 2. Other pastured section 3, item 2. Other pastured section 3, item 2. Other pastured section 3, item 2. Other pastured section 3, item 2. Section 6 No - Go to Section 7 I. Grain or row consection 3. Cropland and a Space is crops in	the acres distinct by each of the foll same acresses as defined by more to which is independent of an organize it or other public agency. which drains into the system of an organize to other public agency. (ted entirely by an organized drains public agency. ZER applied on PASTURELAND in 190 which crops were harvested or hay comply for pasture (reported in 16) fertilized. In deported in 3a) fertilized.	chan one sy ed organized se 59? out.)	Acre fortilii	0	Total 973 975 Fe Dry	By sys since J 072 074 076 076 076 Life	tems install
do not include the Saction of the Saction of Section 1. A farm system drainage district or other section include lond from Yes - Complete this section 3. A section 7. Was controlled this section 3. A section 7. Was controlled this section 3. A section 7. Coopland used section 3. A section 7. Was controlled this section 3. A section 7. Was controlled this section 3. A section 7. Was controlled this section 1. Grain or sow concept section 8. Cropland and a section 8. Cropland and a section 8. Cropland and a space is crops su crops in only who 8-23." Section 8. Was any FIELD CORN harves Yes - Complete this section 10. Section 9. Field come the section 10. Section 9. Field come the section 10. Section 9. A commercial feel corn for 3. Field corn cut grazed (Do not in item 1 or 2. A complete this section 10. Section	which is independent of an organize or other public agency. which drains into the system of an ort or other public agency. which drains into the system of an ort or other public agency. (led entirely by an organized drainal public agency. ZER applied on PASTIRELAND in 19 which crops were hardested or hay comply for pasture (reported in 16) fertilized. In deported in 3a) fertilized.	chan one sy ed organized se 59? out.)	Acre fortilii	0	771 773 775 Fe Dry	oridizer used	
Section 9 - Was any FIELD GORN harves Yes - Complete this section No - Go to Section 8 - Was any FIELD GORN harves Yes - Complete this section No - Go to Section 9 - Field complete this section 1. Grain or row construing and and a section of the section of	which is independent of an organize it or other public agency. which drains into the system of an of the other public agency. (led entirely by an organized drainal public agency. ZER applied on PASTURELAND in 191 of the other public agency. only for pasture (reported in 16) fertilized. Ind (reported in 3a) fertilized.	organized ge	Acre fortilis	0	773 775 Fe Dry	074 076 076	
2. A farm system drainage district. 3. A system instraction of order of the district or other district or other complete this section. No - Go to Section 7 1. Cropland used section 3, item 2. Other pasturel section 3, item 2. Other pasturel section 3, item 3. Cropland and 1. Grain or row complete this section. No - Go to Section 8 2. Stripctopping section 8. Cropland and 1. Space is crops in only who section 9. Cropland and 1. Field complete this section. No - Go to Saction 9 1. Field complete this section. No - Go to Saction 9 1. Field complete one unit only of shelled corn. 2. Field corn for in one unit only of shelled corn. 2. Field corn for 3. Field corn for in one unit only in item 1 or 2. A. Commercial feel corn for 3. Field corn cut grazed (Bo not in item 1 or 2.) A. Commercial feel corn. No - Go to Saction 10 Section 10 No - Go to Saction which drains into the system of an of the other public agency. (led entirely by an organized drainal public agency. ZER applied on PASTARELAND in 191 which crops were hardested or hay comply for pasture (reported in 16) fertilized. Ind (reported in 3a) fertilized.	ge 697 cut.)	fortili:	ō	Fe Dry	076 ortifizer used		
3. A system instidistrict or other district or other Section 5 - Was any commercial FERTIS (Do not include land from Yes - Complete this section 3, item 2. Other pasture! 2. Other pasture! 2. Other pasture! 3. Complete this section 3, item Section 7 - Was CONTOUR PLANTING. Yes - Complete this section 1. Grain or row contour for section 8 - Was any FIELD GORN harves Yes - Complete this section No - Go to Section 9 1. Field cont for in one unit only who have the section of shelled corn for shelled corn for shelled corn for 3. Field corn cut grazed (Do not in item 1 or 2. Section 9 - Ware any SORGHUMS harvest Do not report sorghum sud Yes - Complete this section 1. Serghums for sharpested in or pounds 2. Sorghums for sharpested in 5 or pounds 2. Sorghums for sharpested in 5 or pounds 2. Sorghums for sharpested in 5 or pounds 2. Sorghums for sharpested in 5 or pounds	led entirely by an organized draina public agency. ZER applied on PASTURELAND in 19 which crops were hardested or hay comply for pasture (reported in 16) fertilized. In d (reported in 3a) fertilized.	69? cut.)	fortili:		Fe Dry	ertifizer used	
Section 5 - Was any commercial FERTIL (Do not include lond from Yes - Complete this section No - Go to Section 7 1. Cropland used section 3, item 2. Other pasture! section 3, item 2. Other pasture! Section 6 No - Go to Section 8 3. Cropland and 1 Space is crops su crops in only who section 9 Yes - Complete this section No - Go to Section 9 1. Field com for in one unit only of shelled corn 2. Field corn for in one unit only of shelled corn 2. Field corn for 3. Field corn for in one unit only in item 1 or 2. A. Commercial feel corn for in the corn for in the corn for in the corn for in the corn for in one unit only of shelled corn A. Commercial feel corn for in the corn	ZER applied on PASTURELAND in 191 which crops were hardested or hay coming for pasture (reported in 16) fertilized. Ind (reported in 3a) fertilized.	69? cut.)	fortili:		Dry	Lie	
Yes - Complete this section No - Go to Section 7 1. Cropland used section 3, item 2. Other pasturel section 3, item 2. Other pasturel section 3, item 2. Other pasturel section 3, item Yes - Complete this section 1. Grain or row con Go to 2. Striperopping section 8 Space is crops in only who 8-23, ' Section 8 - Was any FIELD CORN harves Yes - Complete this section No - Go to 3. Field corn for in one unit only of shelled corn 2. Field corn for 3. Field corn cut grazed (Do not in item 1 or 2. 4. Commescial feel 5. Section 9 - Ware any SORGHUMS harvast Do not report sorghums for section 10. S	only for pasture (reported in 1b) fertilized		fortili:		Dry	Lie	
No - Go to Section 7 1. Cropland used section 3, item 2. Other pasturel section 3, item Section 7 - Was CONTOUR PLANTING. Yes - Complete this section 1. Grain or row contour section 3 2. Stripcropping section 3 3. Cropland and section space in only who section 9 Yes - Complete this section No - Go to Saction 9 1. Field cont for in one unit on of shelled corn 2. Field corn for 3. Field corn for in one unit on in shelled corn 2. Field corn for 3. Field corn cut grazed (Do not in item 1 or 2. 4. Commescial feel contour for in the section of the se	1b) fertilized	se on this p	fortili:		Dry	Lie	
Go to Section 7 1. Campland used section 3, item 2. Other pastrons, item 2. Other pastrons section 3, item Section 7 - Was CONTOUR PLANTING. Yes - Complete this section 1. Grain or row contour con	1b) fertilized	se on this p	fortili:				
Section 7 1. Cropland used section 3, item 2. Other pasturel section 3, item 2. Other pasturel section 3, item 3. Complete this section 1. Grain or row complete this section 6 2. Stripcropping s 3. Cropland and g Space is crops in only who 8-23, 1 Section 8 - Was any FIELD CORN harves Yes - Complete this section No - Go to Section 9 1. Field com for in one unit only of shelled corn 2. Field corn for 3. Field corn for in one unit only of shelled corn in tiem 1 or 2. 4. Commescial feel corn for in tiem 1 or 2. 4. Commescial feel corn for in tiem 1 or 2. Section 9 - Ware any SORCHIMS harvast Do not report sorghum sud Yes - Complete this section No - Go to Section 10 1. Sorghums for sharpested in or pounds 2. Sorghums for sharpested in or pounds 2. Sorghums for sharpested in or pounds	1b) fertilized	se on this p				nths Whole	tons Te
Section 9 - Wars any FIELD Corn for in one unif on of shelled corn and item 1 or 2. Field corn for section 9 - Wars any Surghams for s	1b) fertilized	se on this p	080		078	079	1
2. Other pasturel section 3, item Section 7 - Was CONTOUR PLANTING. Yes - Complete this section 1. Grain or row contour planting in the section of Section 8. Stripcopping section 8. Cropland and grace is crops su crops in only who 8-23." Section 8 - Was any FIELD CORN harves Yes - Complete this section No - Go to 3. Field com for in one unit only shelted corn of shelted corn of shelted corn in them 1 or 2. Field corn cut grazed (Do not in item 1 or 2. A. Commescial feel corn for 3. Field corn cut grazed (Do not in item 1 or 2. A. Commescial feel corn for 3. Field corn cut grazed (Do not in item 1 or 2. A. Commescial feel corn for 3. Field corn cut grazed (Do not in item 1 or 2. A. Commescial feel corn for 3. Field corn cut grazed (Do not in item 1 or 2. A. Commescial feel corn for 3. Field corn cut grazed (Do not in item 1 or 2. A. Commescial feel corn for 3. Field corn cut grazed (Do not in item 1 or 2. A. Commescial feel corn for 3. Field corn cut grazed (Do not in item 1 or 2. A. Commescial feel corn for 3. Field corn cut grazed (Do not in item 1 or 2. A. Commescial feel corn for 3. Field corn cut grazed (Do not in item 1 or 2. A. Commescial feel corn for 3. Field corn cut grazed (Do not in item 1 or 2. A. Commescial feel corn for 3. Field corn cut grazed (Do not in item 1 or 2. A. Commescial feel corn for 3. Field corn cut grazed (Do not in item 1 or 2. A. Commescial feel corn for 3. Field corn cut grazed (Do not in item 1 or 2. A. Commescial feel corn for 3. Field corn for in one unit on the feel corn for in one unit on the feel corn for in one unit on the feel corn for in one unit on the feel corn for in one unit on the feel corn for in one unit on the feel corn for in one unit on the feel corn for in one unit on the feel corn for in one unit on the feel corn for in one unit on the feel corn for in one unit on the feel corn for in one unit on the feel corn for in one unit on the feel corn for in one unit on the feel corn for in one unit on the feel corn for in one unit on the feel corn	nd (reported in 3a) fertilized	se on this p	080		'	10	
Section 3, item Section 7 - Was CONTOUR PLANTING. Yes - Complete this section 1. Grain or row contour Section 8 2. Striptropping so 3. Cropland and go Space is crops so conjugate the section only who 8-23.". Section 8 - Was any FIELD CORN harves Yes - Complete this section No - Go to 3. Field com for in one unit only of shelled corn for 3. Field corn for 3. Field corn cut grazed (Do not in item 1 or 2. A. Commescial feel corn for in the section 9 - Ware any SORCHUMS harvest Do not report sorghum sud Yes - Complete this section No - Go to Section 10 No - Go to Section 10 L. Sorghums for section or pounds 2. Sorghums for section 10 L. Sorghums for section 10	3a) fertilized	se on this p			081	082	
Yes - Complete this section No - 1. Grain or row composed to Section 8 - 2. Stripexopping section 8. Cropland and a Space is crops such and a section 8. Was any FIELD CORN haves Yes - Complete this section 9. Field cost for in one unit only shelded corn 2. Field corn for 3. Field corn for 3. Field corn cut grazed (Do not in item 1 or 2. A. Commescial feel corn for 3. Field corn cut grazed (Do not in item 1 or 2. A. Commescial feel corn for 3. Field corn cut grazed (Do not in item 1 or 2. A. Commescial feel corn for 3. Field corn cut grazed (Do not in item 1 or 2. A. Commescial feel corn for 3. Field corn cut grazed (Do not in item 1 or 2. A. Commescial feel corn for 3. Field corn cut grazed (Do not in item 1 or 2. A. Commescial feel corn for 3. Field corn cut grazed (Do not in item 1 or 2. A. Commescial feel corn for 3. Field corn cut grazed (Do not in item 1 or 2. A. Commescial feel corn for 3. Field corn cut grazed (Do not in item 1 or 2. A. Commescial feel corn for 3. Field corn cut grazed (Do not in item 1 or 2. A. Commescial feel corn for 3. Field corn cut grazed (Do not in item 1 or 2. A. Commescial feel corn for 3. Field corn cut grazed (Do not in item 1 or 2. A. Commescial feel corn for 3. Field corn cut grazed (Do not in item 1 or 2. A. Commescial feel corn for 3. Field corn cut grazed (Do not in item 1 or 2. A. Commescial feel corn for 3. Field corn cut grazed (Do not in item 1 or 2. A. Commescial feel corn for 3. Field corn cut grazed (Do not in item 1 or 2. A. Commescial feel corn for 3. Field corn cut grazed (Do not in item 1 or 2. A. Commescial feel corn for 3. Field corn cut grazed (Do not in item 1 or 2. A. Commescial feel corn for 3. Field corn cut grazed (Do not in item 1 or 2.	TRIPCROPPING, OF TERRACING IN U	ise on this p				10	
No - Complete this section No - Complete this section Section 9 No - Complete this section No - Complete this section No -			lace in 1969	1?			
Go to Section 8 2. Stripctopping s 3. Cropland and a Space is crops su crops in only who 8-23," Section 8 - Was any FIELD CORN harve Yes - Complete this section No - Go to Section 9 1. Field cost for in one unit onl of shelled corn 2. Field corn for 3. Field corn for 3. Field corn cut grazed (Bo not in item 1 or 2. 4. Commessial fee Yes - Complete this section Yes - Complete this section No - Go to Section 10 1. Serghums for a harpesial in o or pounds 2. Sorghums for s					ľ	083	
3. Cropland and a Space Space Space Crops su crops in only who 8-23.". Section 8 - Was any FIELD CORN harves Yes - Complete this section No - Go to Section 9 1. Field cont for in one unit only sheld corn for 3. Field corn for 3. Field corn cut grazed (Do not in tiem 1 or 2. 4. Commescial feel Complete this section Yes - Complete this section No - Go to Section 10 1. Serghums for section 10 Section 10 1. Serghums for section 10 Section 10 Section 10 Section 10 Section 10 Section 10 Section 10 Serghums for section 10 Section 10	ops farmed on the contour		• • • • • • •		• • • • • • • • • • • • • • • • • • • •	084	A
Space is crops su crops in only who 8-23.". Section 8 - Was any FIELD CORN harves Yes - Complete this section No - Go to Section 9 1. Field com for in one unit only shelled corn for 3. Field corn for 3. Field corn cut grazed (Do not in item 1 or 2. A. Commescial feel corn for 2. A. Commescial feel corn for 2. A. Commescial feel corn for 3. Field corn cut grazed (Do not in item 1 or 2. A. Commescial feel corn for 3. Field corn cut grazed (Do not in item 1 or 2. A. Commescial feel corn for 3. Field corn cut grazed (Do not in item 1 or 2. A. Commescial feel corn for 3. Field corn cut grazed (Do not in item 1 or 2. A. Commescial feel corn for 3. Field corn cut grazed (Do not in item 1 or 2. A. Commescial feel corn for 3. Field corn cut grazed (Do not in item 1 or 2. A. Commescial feel corn for 3. Field corn cut grazed (Do not in item 1 or 2. A. Commescial feel corn for 3. Field corn cut grazed (Do not in item 1 or 2. A. Commescial feel corn for 3. Field corn cut grazed (Do not in item 1 or 2. A. Commescial feel corn for 3. Field corn cut grazed (Do not in item 1 or 2. A. Commescial feel corn for 3. Field corn cut grazed (Do not in item 1 or 2. A. Commescial feel corn for 3. Field corn cut grazed (Do not in item 1 or 2. A. Commescial feel corn for 3. Field corn cut grazed (Do not in item 1 or 2. A. Commescial feel corn for 3. Field corn cut grazed (Do not in item 1 or 2. A. Commescial feel corn for 3. Field corn cut grazed (Do not in item 1 or 2. A. Commescial feel corn for 3. Field corn cut grazed (Do not in item 1 or 2. A. Commescial feel corn for 3. Field corn cut grazed (Do not in item 1 or 2.	stems to control erosion			• • • • •	• • • • • • • • • • • • • • • • • • • •	085	A
Please read crops in crops in only who 8-23.". I Section 8 - Was any FIELD CORN harves Yes - Complete this section Yes - Complete this section of shelled corn for in one unit only shelled corn for 3. Field corn for 3. Field corn for 3. Field corn cut grazed (Do not in item 1 or 2. 4. Commescial feel corn for 2. The corn for 2. The corn for 3. Field corn cut grazed (Do not in item 1 or 2. The corn for 3. Field corn cut grazed (Do not in item 1 or 2. The corn for 3. Field corn cut grazed (Do not in item 1 or 2. The corn for 3. Field corn cut grazed (Do not in item 1 or 2. The corn for 3. Field corn for 3. Field corn for 3. Field corn cut grazed (Do not in item 1 or 2. The corn for 3. Field corn for 3. Field corn for 3. Field corn for 3. Field corn for 3. Field corn for 3. Field corn for 3. Field corn for 3. Field corn for 3. Field corn for 3. Field corn for 3. Field corn cut grazed (Do not in item 1 or 2. The corn for 3. Field corn for 3. Field corn cut grazed (Do not in item 1 or 2. The corn for 3. Field corn cut grazed (Do not in item 1 or 2. The corn for 3. Field corn cut grazed (Do not in item 1 or 2. The corn for 3. Field corn cut grazed (Do not in item 1 or 2. The corn for 3. Field corn cut grazed (Do not in item 1 or 2. The corn for 3. Field corn cut grazed (Do not in item 1 or 2. The corn for 3. Field corn cut grazed (Do not in item 1 or 2. The corn for 3. Field corn cut grazed (Do not in item 1 or 2. The corn for 3. Field corn cut grazed (Do not in item 1 or 2. The corn for 3. Field corn cut grazed (Do not in item 1 or 2. The corn for 3. Field corn cut grazed (Do not in item 1 or 2. The corn for 3. Field corn cut grazed (Do not in item 1 or 2. The corn for 3. Field corn cut grazed (Do not in item 1 or 2. The corn for 3. Field corn cut grazed (Do not in item 1 or 2. The corn for 3. Field corn cut grazed (Do not in item 1 or 2. The corn for 3. Field corn cut grazed (Do not in item 1 or 2. The corn for 3. Field corn cut grazed (Do not in item 1 or 2. The corn for 3. Field corn cut grazed (Do no	stureland having terraces						A
No - Go to Saction 9 1. Field cont for in one unit only shelled corn 2. Field corn for 3. Field corn cut grazed (Do not in tiem 1 or 2. 4. Commescial fee 4. Commescial fee Tes - Complete this section No - Go to Saction 10 1. Serghums for a harpested in o or pounds 2. Sorghums for a	the safety of the safety and broad on the						
Go to Saction 9 1. Field com for in one unit only of shelled corn of shelled corn 2. Field corn for 3. Field corn cut grazed (Bo not in item 1 or 2. 4. Commescial feather in the section of the secti			res exted	.(Quantity harvested		Acres
Section 9 I. Field come and only only only only only only only only		086		087		089.	
2. Field corn for 3. Field corn cut grazed (Do not in item 1 or 2. 4. Commercial fer 4. Commercial fer Section 9 - Ware any SORGHUMS harvest Do not report sorghum-sud Yes - Complete this section No - Go to Section 10 1. Sorghums for a harpested in o or pounds 2. Sorghums for a	rain – Report quantity harvested – either bushels or hundredweight			088	or Bushels	F	
3. Field corn cut grazed (Do not in item 1 or 2. 4. Commescial fee section 9 - Ware any SORGHUMS harvest Do not report sorghum-sud Yes - Complete this section No - Go to Section 10 1. Sorghums for a harpested in o or pounds 2. Sorghums for s	, , , , , , , , , , , , , , , , , , ,	090		091	Hundred Tons,	dweight 092	
grazed (Do not in item 1 or 2. 4. Commescial fee Section 9 - Ware any SORCHUMS harvest Do not report sorghum-sud Yes - Complete this section No - Go to Section 10 1. Serghums for a harpested in o or pounds. 2. Sorghums for a	ilage	093			green w	reight	
Section 9 - Ware any SORGHUMS harvast Do not report sorghum-sud Yes - Complete this section No - Go to Section 10 1. Sorghums for a harvested in o or pounds 2. Sorghums for a	or green or dry fodder, hogged or include here acres already reported						
Section 9 - Ware any SORGHUMS harvast Do not report sorghum-sud Yes - Complete this section No - Go to Section 10 1. Sorghums for a harvested in o or pounds 2. Sorghums for a		,	1	1	Fe	rtilizer used	
Section 9 - Ware any SORGHUMS harvast Do not report sorghum-sud Yes - Complete this section No - Go to Section 10 1. Sorghums for a harvested in o or pounds 2. Sorghums for a			Acre fertilis		Dry	Liq	uid or gas
Section 9 — Were any SORGHUMS harvest Do not report sorghum-sud Yes — Complete this section No — Go to Section 10 1. Sorghums for sor pounds 2. Sorghums for s	l e ≸ y e e e e e e e e e e e e e e e e e		095		Whole tons Te	nths Whole	tons Te
Do not report sorghum-sud Yes - Complete this section No - Go to Section 10 1. Sorghums for section to or pounds 2. Sorghums for section section to or pounds	ilizer used on field com		USIS		096	10 097	
Yes - Complete this section No - Go to Section 10 1. Sorghums for sor pounds 2. Sorghums for s		69? (Includ	e both grai	n and si	weet varieties.		
Go to Section 10 1. Serghums for g harpested in o or pounds 2. Serghums for a							
Go to Section 10 1. Serghums for g harpested in o or pounds 2. Serghums for a	d for any purpose from this place in 196 n crosses in this section.)	1 4-	705	. (Quantity harvested		Acres
Section 10 L. Serghums, for a harpested in o or pounds. 2. Sorghums for a				099		101	irrigated
or pounds 2. Sorghums for s		098	-	100	Bushe	is	
	n crosses in this section.) ain oc seed - Report quantity	horv	1		Pound	is	
	n crosses in this section.) aia ac seed — Report quantity e unit only — either bushels	098		109	Tons,	104	
3. Sorghums cur	n crosses in this section.) ain ac seed — Report quantity e unit only — either bushels	horv		106	graen	weight 107	
1. 1 1 1 1 1 1 1 1 1 1 1 1 1 1 1 1 1 1	n crosses in this section.) aia ac seed — Report quantity e unit only — either bushels	098		100	Tans, dry wi	eight	
	n crosses in this section.) ain ac seed — Report quantity e unit only — either bushels	102		100		109	
	n crosses in this section.) ain on seed — Report quantity e unit only — either bushels lage	098					
	n crosses in this section.) ain ac seed - Report quantity e unit only - either bushels lage	102					
	n crosses in this section.) ain on seed — Report quantity e unit only — either bushels lage	102	1			ertilizer used	
	n crosses in this section.) ain on seed — Report quantity e unit only — either bushels lage	102	Acre		Dry		quid or gas

Section 10 – Were any SMALL GRAINS harvested for grain from this place in 1969?

	1				,	Commercial fertilizer used				
No –		Acres harvested	Quantity harves ted	Acres	Acres	Dry		Liquid or gas		
Go to Section 11		ndrvested	darvested	irrigated	fertilized	Whole	Tenths	Whole	Tenth	
		113	1	4	5.	6	T	7	1	
	1. Winter wheat		Bushels	: 	l		10	,	1	
	2. Spring wheat other than durum	114	1 Bushels	4	5	6	10	7	1	
		115	1	4	5	6	1	7		
	3. Durum wheat		Bushels		i		10		1 10	
	4. Oats for grain	116	1 Bushels	4	5	6	1 10	7	1	
	g	117	1		5	6				
	5. Barley for grain		Bushels		ľ		10	,	1	
	6. Rye for grain	118	1	4	5	6	10	7	1	
	G. Rye for grant	119	Bushels	 	5		10		1	
	7. Mixed grains	119	Bushe (s		5	6	10	7	10	
		120	1	4	5	6	1	7		
	8. Flaxseed		Bushels			ļ	10	·	1	
	9. Buckwheat	121	Bushels	.]4	5	6	10	7	10	
		122	1	1	5	6	+	7	 	
	10. Proso millet		Bushels				10		1	
		123	1	4	5	6		7		
	11. Emmer and spelt		Bushels				10		! 10	
		124	1 100-1b.	4	5	6	1	7	1	
	12. Rice - Report quantity		bags	-1	1.		1 -		i	
	harvested in one unit only - either 100-lb. bags.		Bushels	.] 、	ŀ		! .		1	
	bushels, or barrels		3 or	1	1.		10		1	
			Barrels	J	† ·]	! 1	٠.	!	
		125	1	4	5	6	- /	7		
	13. Safflower		Pounds		1		10			
		126	1	4	5	6		7		
	14. Mustard seed	L	Pounds		L	1	10		1	

Section 11 - Were any DRY BEANS, DRY PEAS, or PEANUTS harvested from this place in 1969

res - Com	plete this section				1	Commercia	i fortiliza	rused	**
No		Acres harvested	Quantity harvested	Acres irrigated	Acres	Dry		Liquid or gas	
Go to Section 12				guild	fertilized	Whole tons	Tenths.	Whale	Tenths
	_	130	1	2	3	4	1	5	
	1. Soybeans for beans		Bushe/s	į.	1		10	;	10
		191	1	2	3	4	1 .	5	1
	2. Peanuts for nuts		Pounds	,			10	•	10
	3. Dry field and seed beans	132	1 1.00-1b, bags	2	3	4	10	5	10
	4. Dry lima beans	133	1 100-lb.	2	3	4	10	5	10
	5. Dry field and seed peas	134		2;	3	4	10	5	10
	2. 2.5, 2 P	135	i i	2	3	4		5	
	6. Cowpeas for dry peas		Bushelz				10		10
	7. Velvetbeans for beans	136	1 Bushels	2	3	4	10	5	1 10
		197	t Dogners	2	9	-	-	<u> </u>	1
	8. Mungbeans for beans		Pounds				10		10

Section 12 – Was any COTTON, SUGAR BEETS, POPCORN, BROOMCORN, or MINT FOR OIL harvested from this place in 1969?

Yes - Com	plete this section		i		```. [``.		Commercia	l fortiliza	r used.	
No		Acres	Quantity		Acres	Acres	Di		L (qu	
Go to Section 13		harvested	naryestau birg	irrigated	fortilized	Whole tons	Tenths	Whole tons	Tenths	
	1. Cotton	138		Bales	2	3:	*	10	.	10
	2. Sugar beets for sugar	139	1,	Tons	2	3	4	10	5	10.
	3. Sugar beets for seed	140	1	Pounds	2	3	4	10	5	10
		141	1	Paunds,	2	3	4	10	5	10
		142	1	Tone		3	4	10	5	10
		143	1	Pounds	2	8.	4:	1	5	10
	6. Mint for oil		<u> </u>	of off	<u>L</u>	<u> </u>	<u>L</u>	10		10

ection 13 – Were an	plete this section	1		1			Commo	rcial ferti	111201		
res - Com	plere inis section	Acres	Quantity harvested	Acres	ا س			Dry	- 5	Liquid	
No -		harvested (E	1101749100	in igose	Tenths	Acres fertilized	Tenths	Whole	Tenths	Whole tons	!
Go to Section 14		160	El. alead	2		3		4		5	
	1. Irish potatoes	. 10	Hundred- weight	1				4	10	5	
	2. Sweetpotatoes	161	i Busheis	2	10	3	10	•	10	1-	
		162 1		2		3	. /	4	10	5	
· · · · · · · · · · · · · · · · · · ·	3. Tobacco - all types	10	Pounds		10		. 10]		10	1	· ·
,	y HAY or GRASS SILAGE harve	sted from this place	: 10 1303;								
Yes - Com	plete this section	1 (1	e-11	1		1			1		
□No – Ga to	If two or more cuttings wer REPORT ACRES ONLY OF all cuttings.	e made from the si	ame field, tal tons of		cres rested	1	Quantit harvest		25 2	Acres irrigate	
Section 15	1. Alfalfa and alfalfa mixtu	ires for hay or deh	ydrating	171		1		dry	2		
	2. Clover, timothy, and mix	ctures of clover an	d grasses for hay .	172		1		Tor dry Tor	_		
<i>'</i>	3. Small grain hay			173		ļ. 1		dry			
	4. Lespedeza for hay			174		1		Tor dry	-		
,	5. Coastal Bermuda grass	for hay		175		1		Tor dry	1		
· · · ·	6. Wild hay			175		<u></u>		Ton dry			_
	7. Other hay - Sudan grass soybean, coupea, peanu							Tor dry	15,		
	8. Grass silage			177		1		Tor gree	ns, 2		
	9. Hay crops cut and fed g			178		1		Tor	15, 2		
	,, may tropo car and roa g.		,	• • •				g, e.	0111		
						L		Fertili			
						res lized	Di			iquid or	ga:
							Whol	. 1 =	ļ	Whole	*
				1			ton	ق ه		tons	ř
					179	11			181	tons	-
	10. Commercial festilizer u	sed on these crops	s	į.	179	11	ton	10	181	tons	
ection 15 – Were an	10. Commercial fertilizer u y FIELD SEEDS harvested from		, , , , , , , , , , , , , , , , , , , 	<u></u>	179	110	ton		181	tans	
	<u> </u>		, , , , , , , , , , , , , , , , , , , 	ion 15.)		110	ton:	<u> 10</u>	181		
, Yes - Com	y FIELD SEEDS harvested from		, , , , , , , , , , , , , , , , , , , 	ion 15.)	179 cres vested		ton	10 ed) 181	Acres Irrigate	
, ☐ Yes — Com ☐ No ∸ Go to	y FIELD SEEDS harvested from	this place in 1969?	? (See Leaflet, sect	ion 15.) A har	cres	11	ton: 80 Quantii	1 0	181	Acres	
,	y FIELD SEEDS harvested from plete this section 1. Red clover seed	this place in 1969?	? (See Leaflet, sect	ion 15.)	cres		ton: 80 Quantii	y ed Pounds, clean se Pounds,	181 2 red 2	Acres	
, ☐ Yes — Com ☐ No ∸ Go to	y FIELD SEEDS harvested from plete this section 1. Red clover seed 2. Alfalfa seed	this place in 1969?	? (See Leaflet, sect	ion 15.) A har	cres	1	ton: 80 Quantii	Pounds, clean seconds.	181 2 ed 2 ed 2	Acres	
, ☐ Yes — Com ☐ No ∸ Go to	y FIELD SEEDS harvested from plete this section 1. Red clover seed 2. Alfalfa seed 3. Lespedeza seed	this place in 1969?	? (See Leaflet, sect	ion 15.) A har 190	cres	1	ton: 80 Quantii	Pounds, clean see Pounds, clean see Pounds, clean see Pounds, clean see	2 ed 2 ed 2 ed 2	Acres	
, ☐ Yes — Com ☐ No ∸ Go to	y FIELD SEEDS harvested from plete this section 1. Red clover seed 2. Alfalfa seed 3. Lespedeza seed 4. Timothy seed	this place in 1969?	? (See Leaflet, sect	ion 15.) A her 190 191 192 193	cres	1	ton: 80 Quantii	Pounds, clean see Pounds, clean see Pounds, clean see Pounds, clean see Pounds, clean see	2 ed 2 ed 2 ed 2	Acres	
, ☐ Yes — Com ☐ No ∸ Go to	y FIELD SEEDS harvested from plete this section 1. Red clover seed	this place in 1969?	? (See Leaflet, sect	ion 15.) A har 190 191 192 193 194 195	cres	1 1 1 1	ton: 80 Quantii	Pounds, clean se Pounds, clean se Pounds, clean se Pounds, clean se Pounds, clean se Pounds, clean se Pounds, clean se	2 ed 2 ed 2 ed 2	Acres	
, ☐ Yes — Com ☐ No ∸ Go to	y FIELD SEEDS harvested from plete this section 1. Red clover seed 2. Alfalfa seed 3. Lespedeza seed 4. Timothy seed	this place in 1969?	? (See Leaflet, sect	ion 15.) A har 190 191 192 193 194 195	cres	1 1 1 1	ton: 80 Quantii	Pounds, clean se Pounds, clean se Pounds, clean se Pounds, clean se Pounds, clean se Pounds, clean se Pounds, clean se Pounds, clean se Pounds, clean se	2 ed 2 ed 2 ed 2 ed 2	Acres	
, ☐ Yes — Com ☐ No ∸ Go to	y FIELD SEEDS harvested from plete this section 1. Red clover seed 2. Alfalfa seed 3. Lespedeza seed 4. Timothy seed 5. Bromegrass seed 6. Orchardgrass seed 7. Sweetclover seed	this place in 1969?	? (See Leaflet, sect	190 And 15.) And 190 191 192 193 194 195	cres	1 1 1 1	ton: 80 Quantii	Pounds, clean see Pounds, clean see Pounds, clean see Pounds, clean see Pounds, clean see Pounds, clean see Pounds, clean see	2 2 ed 2 ed 2 ed 2 ed 2 ed 2	Acres	
, ☐ Yes — Com ☐ No ∸ Go to	y FIELD SEEDS harvested from plete this section 1. Red clover seed 2. Alfalfa seed 3. Lespedeza seed 4. Timothy seed 5. Bromegrass seed	this place in 1969?	? (See Leaflet, sect	190 And 15.) And 190 191 192 193 194 195	cres	1 1 1 1	ton: 80 Quantii	Pounds, clean ser Pounds, clea	2 2 ed 2 ed 2 ed 2 ed 2 ed 2	Acres	
, ☐ Yes — Com ☐ No ∸ Go to	y FIELD SEEDS harvested from plete this section 1. Red clover seed 2. Alfalfa seed 3. Lespedeza seed 4. Timothy seed 5. Bromegrass seed 6. Orchardgrass seed 7. Sweetclover seed	this place in 1969?	? (See Leaflet, sect	190 And 15.) And 190 191 192 193 194 195	cres	1 1 1 1	ton: 80 Quantii	Pounds, clean see Pounds, clean see Pounds, clean see Pounds, clean see Pounds, clean see Pounds, clean see Pounds, clean see Pounds, clean see	181 2 ed 2 ed 2 ed 2 ed 2 ed 2 ed 2 ed 2 e	Acres	
, ☐ Yes — Com ☐ No ∸ Go to	y FIELD SEEDS harvested from plete this section 1. Red clover seed	this place in 1969?	? (See Leaflet, sect	190 And 15.) And 190 191 192 193 194 195	cres	1 1 1 1	ton: 80 Quantii	Pounds, clean se Pounds, clean se Pounds, clean se Pounds, clean se Pounds, clean se Pounds, clean se Pounds, clean se Pounds, clean se Pounds, clean se Pounds, clean se Pounds, clean se Pounds, clean se Pounds, clean se	181 1 2 2 ed 2 ed 2 ed 2 ed 2 ed 2 ed 2 ed	Acres	
, ☐ Yes — Com ☐ No ∸ Go to	y FIELD SEEDS harvested from plete this section 1. Red clover seed	this place in 1969?	om list below. No.	190 And 15.) And 190 191 192 193 194 195	cres	1 1 1 1	ton: 80 Quantii	Pounds, clean se Pounds, clean se Pounds, clean se Pounds, clean se Pounds, clean se Pounds, clean se Pounds, clean se Pounds, clean se Pounds, clean se Pounds, clean se Pounds, clean se Pounds, clean se Pounds, clean se	181 1 2 2 ed 2 ed 2 ed 2 ed 2 ed 2 ed 2 ed	Acres	•d
, ☐ Yes — Com ☐ No ∸ Go to	y FIELD SEEDS harvested from plete this section 1. Red clover seed 2. Alfalfa seed 3. Lespedeza seed 4. Timothy seed 5. Bromegrass seed 6. Orchardgrass seed 7. Sweetclover seed 8. Other field seeds — Entoname Name	er name and No. fr	om list below. No. No. No. No. 204	ion 15.) A her 190 191 192 193 194 195 186 Name Kentucky b	cres vested	1 1 1 1 1 1 1 1 1 1 1 1 1 1 1 1 1 1 1	Quantith harvest	Pounds, clean ser Pounds, clea	181 2 ed 2 ed 2 ed 2 ed 2 ed 2 ed 2 ed 2 ed	Acres	o.
, ☐ Yes — Com ☐ No ∸ Go to	y FIELD SEEDS harvested from plete this section 1. Red clover seed 2. Alfalfa seed 3. Lespedeza seed 4. Timothy seed 5. Bromegrass seed 6. Orchardgrass seed 7. Sweetclover seed 8. Other field seeds — Entername Name	er name and No. fr No. Name 197 White clover: 198 Fescue see: 199 Chewings.	om list below. No. No. No. seed	ion 15.) A har 190 191 192 193 194 195 196 Name Kentucky b other than	cres vested	1 1 1 1 1 1 1 1 1 1 1 1 1 1 1 1 1 1 1	Quantith harvest Name Vetcithe	Pounds, clean ser Pounds, clea	181 2 ed 2 ed 2 ed 2 ed 2 ed 2 ed 2 ed 2 ed	Acres irrigate	o. 16
, ☐ Yes — Com ☐ No ∸ Go to	y FIELD SEEDS harvested from plete this section 1. Red clover seed 2. Alfalfa seed 3. Lespedeza seed 4. Timothy seed 5. Bromegrass seed 6. Orchardgrass seed 7. Sweetclover seed 8. Other field seeds — Entername Name Name Name Austrian winter peas Bahia grass seed Bentgrass seed Birdsfoot trefoil seed	er name and No. fr No. Name 197 White clover: 198 Fescue seed 199 Chewings. 100 Red.	No	hard 190 191 192 193 194 195 196 Name Kentucky b other than Lupine see Redtop see	cres vested luegrass Merion d	No. seed	Name Vetci thas All o	Pounds, clean se Pounds, clean se Pounds, clean se Pounds, clean se Pounds, clean se Pounds, clean se Pounds, clean se that seed, on heiry	161 161 161 161 161 161 161 161	Acres	o. 16
, ☐ Yes — Com ☐ No ∸ Go to	y FIELD SEEDS harvested from plete this section 1. Red clover seed	er name and No. fr Name 197 White clover: 198 Fescue seed 199 Chewings Red 101 Other 102 Other	rom list below. No. No. No. 205 and alta)207 208	har 190 191 192 193 194 195 196 Name Kentucky b other than than than the see Redtop see Ryegrass s	cres vested luegrass i Merion d d	No. seed	Name Vetcl that Whee All c (mi	Pounds, clean ser Pounds, clea	161 161 161 161 161 161 161 161	Acres irrigate irrigate N	o. 16
, ☐ Yes — Com ☐ No ∸ Go to	y FIELD SEEDS harvested from plete this section 1. Red clover seed 2. Alfalfa seed 3. Lespedeza seed 4. Timothy seed 5. Bromegrass seed 6. Orchardgrass seed 7. Sweetclover seed 8. Other field seeds — Entername Name Name Name Austrian winter peas Bahia grass seed Bentgrass seed Birdsfoot trefoil seed	this place in 1969? er name and No. fr Name 197 White clover: 198 Fescue seed: 199 Chewings. 100 Red 101 Other 102 Merion Kenture	No No No 205	hard 190 191 192 193 194 195 196 Name Kentucky b other than Lupine see Redtop see	luegrass Merion d eeds seed.	No. Seed 210 211 212 213 214	Name Vetci that Whee All c	Pounds, clean se Pounds, clean se Pounds, clean se Pounds, clean se Pounds, clean se Pounds, clean se Pounds, clean se that seed, on heiry	and the second s	Acres irrigate	o. 16
, ☐ Yes — Com ☐ No ∸ Go to	y FIELD SEEDS harvested from plete this section 1. Red clover seed 2. Alfalfa seed 3. Lespedeza seed 4. Timothy seed 5. Bromegrass seed 6. Orchardgrass seed 7. Sweetclover seed 8. Other field seeds - Enternal Name Name Name Name Name Austrian winter peas Bahia grass seed Bentgrass seed Alsike clover seed Crimson clover seed 2. Crimson clover seed	this place in 1969? er name and No. fr Name 197 White clover: 198 Fescue seed: 199 Chewings. 100 Red 101 Other 102 Merion Kenture	No No No 205	A hard 190 191 192 193 194 195 196 Name Kentucky b other than Lupine see Ryegnass so Sudan grass	luegrass Merion d eeds seed.	No. Seed 210 211 212 213 214	Name Vetci that Whee All c	Pounds, clean se Pounds, clean se Pounds, clean se Pounds, clean se Pounds, clean se Pounds, clean se Pounds, clean se that se pounds, clean se that seed, on heiry tgrass setter seed ther footbessem, co) – Write	and there are a superior of the superior of th	Acres irrigate irrigate N. N	o. 16
, ☐ Yes — Com ☐ No ∸ Go to	y FIELD SEEDS harvested from plete this section 1. Red clover seed 2. Alfalfa seed 3. Lespedeza seed 4. Timothy seed 5. Bromegrass seed 6. Orchardgrass seed 7. Sweetclover seed 8. Other field seeds - Entername Name Name Name Name Austrian winter peas Bahia grass seed Bentgrass seed Alsike clover seed Crimson clover seed 2. Crimson clover seed	this place in 1969? er name and No. fr Name 197 White clover: 198 Fescue seed: 199 Chewings. 100 Red 101 Other 102 Merion Kenture	No No No 205	A hard 190 191 192 193 194 195 196 Name Kentucky b other than Lupine see Ryegnass so Sudan grass	luegrass Merion d s seed	No. seed	Name Vetci that Whee All o	Pounds, clean se Pounds, clean se Pounds, clean se Pounds, clean se Pounds, clean se Pounds, clean se Pounds, clean se to pounds, clean se pounds, clean se to pounds, clean se to pounds, clean se pounds, clean se pounds, clean se to pounds, clean se pounds, clean se to pounds, clean se pounds,	and ther ther ther ther ther ther ther ther	Acres irrigate irrigate N. N	o. 16 17
, ☐ Yes — Com ☐ No ∸ Go to	y FIELD SEEDS harvested from plete this section 1. Red clover seed 2. Alfalfa seed 3. Lespedeza seed 4. Timothy seed 5. Bromegrass seed 6. Orchardgrass seed 7. Sweetclover seed 8. Other field seeds - Entername Name Name Name Name Austrian winter peas Bahia grass seed Bentgrass seed Alsike clover seed Crimson clover seed 2. Crimson clover seed	this place in 1969? er name and No. fr Name 197 White clover: 198 Fescue seed: 199 Chewings. 100 Red 101 Other 102 Merion Kenture	No No No 205	A hard 190 191 192 193 194 195 196 Name Kentucky b other than Lupine see Ryegnass so Sudan grass	luegrass Merion d eed s seed	No. seed	Name Vetcl that blu etc	Pounds, clean ser Pounds, clea	and ther ther there is a sile of the sile	Acres irrigate Ni2222222	o. 16 17 18
, ☐ Yes — Com ☐ No ∸ Go to	y FIELD SEEDS harvested from plete this section 1. Red clover seed 2. Alfalfa seed 3. Lespedeza seed 4. Timothy seed 5. Bromegrass seed 6. Orchardgrass seed 7. Sweetclover seed 8. Other field seeds - Entername Name Name Name Name Austrian winter peas Bahia grass seed Bentgrass seed Alsike clover seed Crimson clover seed 2. Crimson clover seed	this place in 1969? er name and No. fr Name 197 White clover: 198 Fescue seed: 199 Chewings. 100 Red 101 Other 102 Merion Kenture	No No No 205	hard 190 191 192 193 194 195 186 Name Kentucky b other than Lupine see Redtop see Ryegrass s Sudan grass Hairy vetch	cres vested luegrass Merion d eed s seed	No. seed 210 211 212 213 214 215	Name Vetci that Whee All o	Pounds, clean ser Pounds, clea	and ther ther there is a sile of the sile	Acres frrigate N	o. 16 17
, ☐ Yes — Com ☐ No ∸ Go to	y FIELD SEEDS harvested from plete this section 1. Red clover seed 2. Alfalfa seed 3. Lespedeza seed 4. Timothy seed 5. Bromegrass seed 6. Orchardgrass seed 7. Sweetclover seed 8. Other field seeds - Entername Name Name Name Name Austrian winter peas Bahia grass seed Bentgrass seed Alsike clover seed Crimson clover seed 2. Crimson clover seed	er name and No. fr No. Name 197 White clover: 198 Fescue seed: 190 Red	No No No 205	A hard 190 191 192 193 194 195 196 Name Kentucky b other than Lupine see Redtop see Redtop see Ryegrass s Sudan grass Hairy vetch	luegrass Merion d eed s seed	No. seed	Name Vetci that Whee All c (mi blu etc	Pounds, clean ser Pounds, clea	161 161 161 161 161 161 161 161	Acres frrigate N:	o. 16 17 18

	plete this section	see Leaflet, so	1		S. S. S.	imerefal ferificer used
(.) res - com	basis dus sacitan	Apres in		Apres		Dry Liguid or ga
No - Go to Section 20,		vines of all ages			Acres fertilized	Whate # Whale
on page 7	1. Land in bearing and nonbearing fruit orchards, citrus or other	290		91		289 284
	groves, vineyards, and nut trees		1 10	, 10	110	10
tion 17 - Were th	ere any NONCITRUS FRUIT TREES or GRAF	EVINES on this		Car St. A. S. S.		
Yes - Com	plote this section	*****	Trees	Number not of	ips Number of	Quantity hervested
-		Acres 240	Penth	bearing age	bearing age	
Go to	1. Apples	241	<u> </u>	0	2	Páun
Section 18	2. Peaches, clingstone	242		0	L.	S Payri
	3. Peaches, freestone	243	1 1	6	2	9 Pour
	4. Pears, Bartlett	• •	1 1	0	2	Povni
	5. Pears, other than Bartlett	244	1 1	0 1	2	3 Poun
	6. Cherries, tart	245	1 1	0	2	Poun
	7. Cherries, sweet	246	1	0	2	3 Poun
	8. Avocados (See Leaflet, section 17)		, 1	0	2	9 Poun
	9. Dates	248	; 1	0	2	3 Paun
	10. Grapes, American type	249	1	/1	2	3 Pour
	11. Grapes, European type 5. Raisin varieties - Report quantit harvested in one unit only - either		1	1	2	Tons
	tons fresh or tons dry	251	-1-	1	2	10 dry
	b. Table varieties	252	1	1	2	10 Ton's
	c. Wine varieties	259	1	/1	2	3 10 Tons
	12. Plums	254	1_1_1	0 1	2	fresh 3 Poun
	13. Prunes – Report quantity harvested in one unit only – either pounds fresh or tons dry		1	Ó		Tons dry
	14. Apricots	255	! 1	0	2	3 10 Tons
	15. Olives (See Leaflet, section 17)	256	1	0 1	2	3 10 Tons
	16. Figs - Report quantity harvested in one unit only -either pounds	257	1	1	2	3 Pound
				·		4 10 Tons
	fresh or tons dry	· · · · · · · · · · · · · · · · · · ·	,		1	10 dry
rtion 10 Ware th	Report any other noncitrus fruit trees in		ided at	the end of section	on 19.	
_	Report any other noncitrus fruit trees in are any OITRUS FRUIT TREES on this place		ided at	the end of section	on 19	dry's
_	Report any other noncitrus fruit trees in		ided at	the end of section t, section 18.)	Number of	Quantity harvested in 1968-69
Yes - Com	Report any other noncitrus fruit trees in ere any CITRUS FRUIT TREES on this place plete this section	in 1969? (Se	Leafle	the end of section to section 18.) rees of all ages Number not of bearing age		Quantity harvested in 1988-59 from bloom of 1968
Yes - Com No - Go to	Report any other noncitrus fruit trees in ere any CiTRUS FRUIT TREES on this place plete this section 1. Valencia oranges	in 1969? (Sa Acres	Leafle	the end of section 18.) rees of all ages Number not of bearing age	Number of	Guantity harvasted In 1968-69 from bloom of 1968
Yes - Com	Report any other noncitrus fruit trees in ere any CITRUS FRUIT TREES on this place plete this section 1. Valencia oranges	in 1969? (Se Agres 270	Leafle	the end of section t, section 18.) rees of all ages Number not of bearing age	Number of bearing age	Guantity harvested in 1968-69 from placem at 1968 3 Field be:
Yes - Com	Report any other noncitius fruit trees in are any CITRUS FRUIT TREES on this place plete this section 1. Valencia oranges	in 1969? (Se Agres 270	Leafle Tenth	the end of section is,) rees of of ages Number not of bearing age	Number of bearing age	Quantity harvested: In 1968-69 from bloom of 1968 Field bo Field bo
Yes - Com No - Go to	Report any other noncitrus fruit trees in ere any CITRUS FRUIT TREES on this place plete this section 1. Valencia oranges. 2. Navel oranges. 3. Temple oranges. 4. Other oranges.	in 1969? (See Acres 270 271	Ided at Leafle	the end of section is,) rees of all ages Number not of bearing age	Number of bearing age 2	Guantity harvasted in 1988-59 from bloom of 1968 3 Field bot 5 Field bot 5 Field bot 5 Field bot 5 Field bot 5
Yes - Com	Report any other noncitrus fruit trees in ere any CITRUS FRUIT TREES on this place plete this section 1. Valencia oranges. 2. Navel oranges. 3. Temple oranges. 4. Other oranges. 5. Tangerines and mandarins.	Acres 270 271 272 273	Leafle	the end of section is,) rees of all ages Number not of bearing age	Number of bearing age 2 2 2 2 2 2	Guantity harvasted In 1768-69 from bloom of 1768 Field ba Field ba Field ba Field ba
Yes - Com	Report any other noncitrus fruit trees in ere any CITRUS FRUIT TREES on this place plete this section 1. Valencia oranges. 2. Navel oranges. 3. Temple oranges. 4. Other oranges. 5. Tangerines and mandarins. 6. Tangelos	in 1969? (Sei	Ided at Leafle	the end of section is,) rees of all ages Number not of bearing age	Number of bearing age 2 2 2 2 2 2 2	Guentity harvasted In 1968-69 from bloom of 1968 Field be: Field be: Field be: Field be: Field be: Field be: Field be: Field be: Field be: Field be:
Yes - Com	Report any other noncitius fruit trees in are any CITRUS FRUIT TREES on this place plete this section 1. Valencia oranges. 2. Navel oranges. 3. Temple oranges. 4. Other oranges. 5. Tangerines and mandarins. 6. Tangelos 7. Grapefruit	in 1969? (See 270 271 272 275 274 275	Ided at Leafle	the end of section is,) rees of all ages Number not of bearing age 1 0 1 0 1 0 1 0 1 0 1 0 1 0 1 0 1 0 1	Number of bearing age 2 2 2 2 2 2 2 2 2 2 2 2 2 2 2 2 2 2 2	Guantity harvested In 1968-69 from bloom of 1968 Field box Field box Field box Field box Field box Field box Field box Field box Field box Field box Field box
Yes - Com	Report any other noncitrus fruit trees in are any CITRUS FRUIT TREES on this place plete this section 1. Valencia oranges. 2. Navel oranges. 3. Temple oranges. 4. Other oranges. 5. Tangerines and mandarins. 6. Tangelos. 7. Grapefruit 8. Lemons.	Acres 270 271 272 275 276	I Tenth	the end of section is,) rees of of ages Number not of bearing age of the end of section is, of the end of th	Number of bearing age 2 2 2 2 2 2 2 2 2 2 2 2 2 2 2 2 2 2 2	Guantity harvested In 1768-69 from bloom of 1768 Field box Field box Field box Field box Field box Field box Field box Field box Field box Field box Field box Field box
Yes - Com No - Go to	Report any other noncitrus fruit trees in are any CITRUS FRUIT TREES on this place pleie this section 1. Valencia oranges. 2. Navel oranges. 3. Temple oranges. 4. Other oranges. 5. Tangerines and mandarins. 6. Tangelos. 7. Grapefruit 8. Lemons. 9. Limes.	Acres 270 271 272 278 274 275 277	rided at Leafle	the end of section is,) reas of oll oges Number not of bearing age 0 1 0 1 0 1 0 1 0 1 0 1 0 1 0 1 0 1 0	Number of bearing age 2 2 2 2 2 2 2 2 2 2 2 2 2 2 2 2 2 2 2	Guartity harvested In 1768-69 from bloom of 1768 Field box Field box Field box Field box Field box Field box Field box Field box Field box Field box Field box Field box Field box Field box Field box Field box Field box
Yes - Com	Report any other noncitrus fruit trees in ere any CITRUS FRUIT TREES on this place plete this section 1. Valencia oranges. 2. Navel oranges. 3. Temple oranges. 4. Other oranges. 5. Tangerines and mandarins. 6. Tangelos. 7. Grapefruit 8. Lemons. 9. Limes. 10. Kumquate.	Acres 270 271 272 275 276 277 278 279	Ided at Leafle	the end of section is,) rees of all ages Number not of bearing age of o t	Number of bearing age 2 2 2 2 2 2 2 2 2 2 2 2 2 2 2 2 2 2 2	Guantity harvasted In 1968-69 from bloom of 1968 Field box
No - Go to Section 19	Report any other noncitrus fruit trees in ere any Citrus Fruit TREEs on this place plete this section 1. Valencia oranges. 2. Navel oranges. 3. Temple oranges. 4. Other oranges. 5. Tangerines and mandarins. 6. Tangelos. 7. Grapefruit 8. Lemons. 9. Limes. 10. Kumquare. Report any other citrus fruit trees in the	Acres 270 271 272 275 276 277 278 279 space provide	Ided at Leafle	the end of section 18,) rees of all ages Number not of bearing age of o o o o o o o o o o o o	Number of bearing age 2 2 2 2 2 2 2 2 2 2 2 2 2 2 2 2 2 2 2	Guartity harvested In 1768-69 from bloom of 1768 Field box Field box Field box Field box Field box Field box Field box Field box Field box Field box Field box Field box Field box Field box Field box Field box Field box
Yes - Com No - Go to Section 19	Report any other noncitrus fruit trees in ere any CITRUS FRUIT TREES on this place plete this section 1. Valencia oranges. 2. Navel oranges. 3. Temple oranges. 4. Other oranges. 5. Tangerines and mandarins. 6. Tangelos. 7. Grapefruit 8. Lemons. 9. Limes. 10. Kumquate.	Acres 270 271 272 275 276 277 278 279 space provide	Ided at Leafle	the end of section 18,) rees of all ages Number not of bearing age of o o o o o o o o o o o o	Number of bearing age 2 2 2 2 2 2 2 2 2 2 2 2 2 2 2 2 2 2 2	Guartity harvested In 1768-69 from bloom of 1768 Field box Field box Field box Field box Field box Field box Field box Field box Field box Field box Field box Field box Field box Field box Field box Field box Field box
Yes - Com No - Go to Section 19	Report any other noncitrus fruit trees in ere any Citrus Fruit TREEs on this place plete this section 1. Valencia oranges. 2. Navel oranges. 3. Temple oranges. 4. Other oranges. 5. Tangerines and mandarins. 6. Tangelos. 7. Grapefruit 8. Lemons. 9. Limes. 10. Kumquare. Report any other citrus fruit trees in the	Acres 270 271 272 278 274 275 276 277 278 278 278 278 278 278 278 278 278	Ided at Leafle	the end of section 18,) rees of all ages Number not of bearing age of o o o t	Number of bearing age 2 2 2 2 2 2 2 2 2 2 2 2 2 2 2 2 2 2 2	Guantity harvested In 1968-69 from bloom of 1968 Field bo Field bo Field bo Field bo Field bo Field bo Field bo Field bo Field bo Field bo Field bo Field bo Field bo Field bo Field bo
Yes - Com No - Go to Section 19 tion 19 - Were th Yes - Com	Report any other noncitrus fruit trees in ere any Citrus Fruit TREEs on this place plete this section 1. Valencia oranges. 2. Navel oranges. 3. Temple oranges. 4. Other oranges. 5. Tangerines and mandarins. 6. Tangelos. 7. Grapefruit 8. Lemons. 9. Limes. 10. Kumquate. Report any other citrus fruit trees in the ere any NUT TREES on this place in 1969?	Acres 270 271 272 278 274 275 276 277 278 279 280 280 Acres 280	Ided at Leafle	the end of section 18,) rees of oll ages Number not of bearing age 1 0 1 0 1 0 1 0 1 0 1 0 1 0 1 0 1 0 1	Number of bearing age 2 2 2 2 2 2 2 2 2 2 2 2 2 2 2 2 2 2 2	Quantity harvested In 1968-69 from bloom of 1968 Field box Field box Field box Field box Field box Field box Field box Field box Field box Field box Field box Field box Field box Field box Field box Field box Guantity harvested Quantity harvested
Yes - Com No - Go to Section 19 tion 19 - Were th	Report any other noncitrus fruit trees in are any CITRUS FRUIT TREES on this place plete this section 1. Valencia oranges. 2. Navel oranges. 3. Temple oranges. 4. Other oranges. 5. Tangerines and mandarins. 6. Tangerines and mandarins. 7. Grapefruit. 8. Lemons. 9. Limes. 10. Kumquate. Report any other citrus fruit trees in the see any NUT TREES on this place in 1969? plate this section 1. Walnuts, English or Persian.	Acres 270 271 272 273 274 275 276 277 278 278 278 278 278 278 278 280 281	I Tenthu	the end of section 18,) rees of all ages Number not of bearing age 1 0 1 0 1 0 1 0 1 0 1 0 1 0 1 0 1 0 1	Number of bearing age 2 2 2 2 2 2 2 2 2 2 2 2 2 2 2 2 2 2 2	Quantity harvested In 1768-69 from bloom of 1768 Field box Field
Yes - Com No - Go to Section 19 tion 19 - Were th Yes - Com No - Go to	Report any other noncitrus fruit trees in ere any CITRUS FRUIT TREES on this place plete this section 1. Valencia oranges. 2. Navel oranges. 3. Temple oranges. 4. Other oranges. 5. Tangerines and mandarins. 6. Tangerines and mandarins. 7. Grapefruit. 8. Lemons. 9. Limes. 10. Kumquats. Report any other citrus fruit trees in the ere any NUT TREES on this place in 1969? plate this section 1. Walnuts, English or Persian. 2. Almonds. 3. Pecans, improved	Acres 270 271 272 278 274 275 276 277 278 278 279 278 279 280 280 281 282	I Tenth	the end of section 18,) rees of all ages Number not of bearing age of o o t o	Number of bearing age 2 2 2 2 2 2 2 2 2 2 2 2 2 2 2 2 2 2 2	Guantity harvested In 1968-69 from bloom of 1968 Field box Founds Founds Founds Founds Founds Founds Founds Founds Founds Founds Founds Founds Founds Founds Founds
Yes - Com No - Go to Section 19 tion 19 - Were th Yes - Com No - Go to	Report any other noncitrus fruit trees in ere any CITRUS FRUIT TREES on this place plete this section 1. Valencia oranges. 2. Navel oranges. 3. Temple oranges. 4. Other oranges. 5. Tangerines and mandarins. 6. Tangerines and mandarins. 7. Grapefruit. 8. Lemons. 9. Limes. 10. Kumquate. Report any other citrus fruit trees in the ere any NUT TREES on this place in 1969? plate this section 1. Walnuts, English or Persian. 2. Almonds. 3. Pecans, improved. 4. Pecans, wild and seedling.	Acres 270 271 272 273 274 275 276 277 278 278 278 278 278 278 278 280 281	I Tenth	the end of section 18,) rees of all ages Number not of bearing age of of of of of of of of of o	Number of bearing age 2 2 2 2 2 2 2 2 2 2 2 2 2 2 2 2 2 2 2	Guantity harvested In 1968-69 from bloom of 1968 Field box Field
Yes - Com No - Go to Section 19 tion 19 - Were th Yes - Com No - Go to	Report any other noncitrus fruit trees in ere any CITRUS FRUIT TREES on this place plete this section 1. Valencia oranges. 2. Navel oranges. 3. Temple oranges. 4. Other oranges. 5. Tangerines and mandarins. 6. Tangelos. 7. Grapefruit. 8. Lemons. 9. Limes. 10. Kumquate. Report any other citrus fruit trees in the ere any NUT TREES on this place in 1969? plete this section 1. Walnuts, English or Persian. 2. Almonds. 3. Pecans, improved. 4. Pecane, wild and seedling. 5. Filberts and hazelnuts.	Acres 270 271 272 273 274 275 276 277 278 278 279 278 279 280 281 282 283	I Tenth	the end of section 18,) rees of all ages Number not of bearing age of of of of of of of of of o	Number of bearing age 2 2 2 2 2 2 2 2 2 2 2 2 2 2 2 2 2 2 2	Quantity harvested In 1968-69 from bloom of 1968 Field box Field
Yes - Com No - Go to Section 19 Section 19 - Were th Yes - Com No - Go to	Report any other noncitrus fruit trees in ere any CITRUS FRUIT TREES on this place plete this section 1. Valencia oranges. 2. Navel oranges. 3. Temple oranges. 4. Other oranges. 5. Tangerines and mandarins. 6. Tangerines and mandarins. 7. Grapefruit. 8. Lemons. 9. Limes. 10. Kumquate. Report any other citrus fruit trees in the ere any NUT TREES on this place in 1969? plate this section 1. Walnuts, English or Persian. 2. Almonds. 3. Pecans, improved. 4. Pecans, wild and seedling.	in 1969? (See Acres 270 271 272 273 274 275 276 277 278 279 Space provide See Leaflet, 6 Acres 280 281 282 288	I Tenth	the end of section 18,) rees of all ages Number not of bearing age of of of of of of of of of o	Number of bearing age 2 2 2 2 2 2 2 2 2 2 2 2 2 2 2 2 2 2 2	Quantity harvested In 1968-69 from bloom of 1968 Field bo Field b

	ly BERRIES harvested for sale from this place in 1969?	Acres harvested	Tenths	Quantity ha	rvested counds)	Acres irrigated Report tenths	Tenths
□No→		Report tenths of acres 290	اً إِ	(1 quan = 1))	,,,,,,,,,,,,,,,,,,,,,,,,,,,,,,,,,,,,,,,	of acres	ا ب
Go to Section 21	1. Strawbetries		10		Pounds		1 10
and the state of t	2. Rasoberries, red	291	10	i	Pounds	2	: 10
	3. Raspberries, black	292	10	ı	Pounds	2	10
N		293	1	Ī	100-lb.	2	10
	5. Other berries - Enter name and No. from list below	••	10	<u> </u>	barrels	2	- 10
			1 10		Pounds		10
			10		Pounds	2	10
	Name No.	. L.	1 10		7 007003		
	Name No. Name No. Hame No. Hame No. Hame No. Hame No. Hamberries and Blueberries wild. 296 Boysenberries 297 Stueberries, time 298 Currants 298	Name Gooseberries Loganberries Youngberries		300 Writ	ther berries e name abo	No 	
		-			Fertiliz		
		Acres fertilized	. 1	Dr Whole		Liquid or ga Whole	
		Report tenths of acres		tons tons	ا سو	tons	Tenth
		303		304	10	305	10
Sarting 21 - Wate an	6. Commercial fertilizer used on berries y VEGETABLES, SWEET CORN, or MELONS harvested for sale			10	1 10		10
	e crops harvested for fresh market, counting, freezing, or other pro		t, sect				
Yes — Com	plate this section			res harvested eport tenths of acres	투	Acres irrigated Report tenths of acres	Tenths
□ No ~			310	Of DCres	' <u> </u>	or acres	
Go to Section 22	1. Tomatoes		311		10		10
	2. Sweet com		312	-	10		10
	3, Cucumbers and pickles	• • • • • • • • • • • • •	313	_	10		10
	4. Watermelons		314		10		10
	5. Snap beans, bush and pole		315		10		10
	5. Dry onions	• • • • • • • • • • • • • • • • • • • •	916		10		10
	7. Lexuce and somaine		317		10		10
	8. Asparagus	• • • • • • • • • • • • • • • • • • • •	318		10		10
	9. Cantaloups, Persians, and muskmelons		319		10		10
	10 Sweet peppers, except pimientos	• • • • • • • • • • • • •			10		10
	11. Green peas		320		10		10
	12 Cabbage		921		10		10
	II. Sipash		322		10		10
	14. Sireen Lime beans	· ••••••	323		10		10
	15. Citier regarable crops - Enter name and No. from list	below			1		!
	Name	No	_		10		10
	Name	No			10		10
	None No. Nome	No. Name		No. N	ame	No	·······
	Artislickes 334 Cauliflower Beets 238 Calery Blackeyes and cities Riggolant Research converses 237 Research and chicasy 339 Research care Cartes 339 Honeyday melons 339 Honeyday melons	140 Hot peppers 141 Kale 142 Mustard green Pumpkins 143 Radishes 144 Shatlots and	18 18	346 S 347 T 348 A 349	pinach urnips il other ver (pim/entos, etc.) _ Writ		i2 i3
		Acres	 	Dr	¥	Liquid or gr	38
		Report feath	is i	Whole tons		Whole tons	Tenths
	16. Commercial feed lizer used on vegetables,	385		356	I	357	1
	sweet com, at melinis	4	1	10	10		10

Page 7

Section 22 - Were any NURSERY or GREENHOUSE	PRODUCTS grown for sale on	this place in 1969?	(See Leaflet, section 22.)
Yes - Complete this section			tred used in 1969

Yes - Comp	plete this section	,	Атеа	used in 1969			of sales, 1 approxima	
□ No - Go to			Square feet under glass or other protection	Acres in the o		CENTS I	amount NOT REQU ars	IRED Cents
Section 23	1. Nursery products-trees, shrubs, vin	es, etc.		370	10	371 \$		
	2. Sod			372	10	373	1	
				975		376		·
	3. Bulbs		<u> </u>	378	(10	379		·
	bedding, or other florist plants		400	401	10	\$ 402		1
	5. Flower seeds, vegetable seeds, and vegetable plants	l			10	s	i	1
			403			404		I
	6. Mushrooms	ner protection:	405	-		406		:
	a. Tomatoes		407	- 4////////////////////////////////////		Ş 408		
	b. Cucumbers					s		i
	c. Lettuce		409			410 S	;	
	d. Other vegetables		411			412		1
		413	414	<u>uuuuu</u> '10				
	8. Area irrigated - Include items 1 thr	ο ug π γ	****	<u> </u>	, 10			
			Area fe	ertifized		Fertili: Dry	ter used	r gas
		•	Square feet	Acres Tenths	Who!		Whole tons	Tenths
	9. Commercial fertilizer used		415	416	417		418	
×	on nursery or greenhouse products	· · · · · · · · · · · · · · · · · · ·	,	1)	10		10
	y OTHER CROPS harvested from this place	in 1969? (See Leafle	t, section 23.)	Acres	harveste	ad ,	Acres irriga	ited
Yes - Com	plete this section 1. Root crops for feed			420		1		
□ No − Go to	2. Sorghums for sirup	1		421		1		
Section 24				422		1		
	 Soybeans hogged or grazed or cut fo Other crops - Enter name and No. ft 					1		
	Name		No					
	Name		No			11.		
	Name No.	Name	No. Name		No. I	lame		No.
	Castor beans	Lentils Sesame for seed Soy beans plowed under Sugarcane for: Sugar Sirup Seed	428 Sweet Vetch or mi	ver seed corn for seed pr peas alone ixed r oil	434 435 436	All other c	nuts rops - me above ,	
						Fertili:	Liquid o	
		* .		Acres fertilized	Who	• 1	Whole tons	Tenths
				440	441		442	+
	5. Commercial fertilizer used on these	a igan a Maria a spirit a and a spirit a and a spirit a a	~~~~~~~~~~~~~~~~~~~~~~~~~~~~~~~~~~~~~	1	<u> </u>	1/10	Ļ	10
Section 24 – Were an	y FOREST PRODUCTS sold from this place	n 1969? (See Leafle	t, section 24.)				lue of sales	
Yes — Com	plete this section					1.	NOT REQU	I Cents
□ No - Go to	1. Standing timber or trees		, ženėje Šer	• • • • • • • • • •		\$ 451		!
Section 25	2. Firewood and fuelwood			******	 	8		1
	3. Sawlogs and veneer logs	• • • • • • • • • • • • • • • • • • •		ولاميا ويأميهم والا	;•;·•	. S		1
	· · · · ·		a varatik ja ja ja valta ja Karanataini			\$ 454		<u> </u>
	5. Other forest products (bark, bolts, C stores, fence posts, maple products	hrtstmas trees, gum	oc Deval	د معامده معامله از این از این از این از این از این از این از این از این از این از این از این از این از این از معامله این این این از این از این از این از این از این از این از این از این از این از این از این از این از این		. 8		<u> </u>

FORM 69-A1 (34) (6-9-70)

or were	or anyone else have any CHICKENS, TURKEYS, or OTHER POULTRY on this place on Decamy sold from this place in 1969? (See Leaflet, section 25.)	ember 31, 1969,	Total number
or teore	any going from this place in 2005; sace Doubles, become not	Number	sold in 1969 Include poultry fee
Yes - Com	plete this section	on this place	on a contract basi
		December 31, 1969	and taken from this place
□No - Go to	1. Chickens 3 months old or older:	455	456
Section 26	u. Hens and pullets of laying age (Exclude started pullets being raised for sale)	457	458
,	b. Pullets 3 months old or older not yet of laying age - Include started pullets being raised for sale or sold		
	c. Any other chickens 3 months old or older not	459	460
-	included above-roosters, capons, etc		
	2. Broilers and other meat-type chickens less than 3 months old	461	462
,	3. Turkeys of all ages:	463	464
	a. Turkey heas kept for breeding		
*	b. Other turkeys - Include fryers	465	466
-	o. Other thickeys - include figers	467	468
_	4. Ducks		
	5. Geese	469	470
1	6. Other poultry - Include game birds	471	472
	raised in captivity - Specify		
ction 26 - Did you	or anyone else have any CATTLE or CALVES on this place on December 31, 1969, or were a	ny sold from this place	in 1969?
isee L	eaflet, section 26.)		
Yes - Com	plete this section		Number on this place December 31, 1969
	1. Cattle and calves of all ages	48	30
□No. → Go to	(Total of a, b, and c)	44	a
Section 27	a. Cows - Include dry cows and heifers that had calved	[
	b. Heifers and heifer calves (Do not include heifers that had calved)	46	92
	c. Bulls, bull calves, steers, and steer calves	46	13
	,	1	Number of milk cows
			on this place December 31, 1969
	2. Milk cows - Of the total cows reported in item 1a, how many were milk cows?	46	
	Include dry milk cows and milk heifers that had calved	1	
		46	
	3. Was any whole milk sold to plants or dealers in 1969?		1 Yes 2 N
*			Number fattened on grain or concentrates
	To	tal number sold	30 days or more and sold for slaughter
	4. Cattle and calves sold from this place in 1969 - Include those		(See Leaflet)
	fed on this place on contract or custom basis. 486 Calves sold	48	37
	488	46	19
· · · · · · · · · · · · · · · · · · ·	b. Cattle other than calves sold		
etion 27 Did voi			
	or anyone else have any HOGS or PIGS on this place on December 31, 1969, or were any sold	from this place in 196	9?
(See Le	aflet, section 27.)	from this place in 196	
(See Le			Number on this place December 31, 1969
(See Le	nlete this section 1. Hogs and pigs of all ages	from this place in 196	Number on this place December 31, 1969
(See Le ☐ Yes - Com ☐ No - Go to	allet, section 27.) 1. Hogs and pigs of all ages (Total of a and b)		Number on this place December 31, 1969
(See Le	nlete this section 1. Hogs and pigs of all ages	45	Number on this place December 31, 1969
(See Le	allet, section 27.) 1. Hogs and pigs of all ages (Total of a and b)	45	Number on this place December 31, 1969
(See Le ☐ Yes - Com ☐ No - Go to	allet, section 1. Hogs and pigs of all ages (Total of a and b) c. Hogs and pigs used or to be used for breeding b. Other hogs and pigs	45	Number on this place December 31, 1969
(See Le	allet, section 1. Hogs and pigs of all ages (Total of a and b) c. Hogs and pigs used or to be used for breeding b. Other hogs and pigs 2. Litters farrowed on this place between —	45 45	Number on this place December 31, 1969
(See Le	allet, section 1. Hogs and pigs of all ages (Total of a and b) c. Hogs and pigs used or to be used for breeding b. Other hogs and pigs	45 45	Number on this place December 31, 1969 10 11 102 Number of litters
(See Le	allet, section 1. Hogs and pigs of all ages (Total of a and b) c. Hogs and pigs used or to be used for breeding b. Other hogs and pigs 2. Litters farrowed on this place between —	45 45	Number on this place December 31, 1969 10 11 102 Number of litters
(See Le	allet, section 1. Hogs and pigs of all ages (Total of a and b) a. Hogs and pigs used or to be used for breeding b. Other hogs and pigs 2. Litters farrowed on this place between — a. December 1, 1968, and May 31, 1969 b. June 1, 1969, and November 30, 1969	45 45	Number on this place December 31, 1969 10 11 122 Number of litters
(See Le ☐ Yes - Com ☐ No - Go to	allet, section 1. Hogs and pigs of all ages (Total of a and b) a. Hogs and pigs used or to be used for breeding b. Other hogs and pigs 2. Litters farrowed on this place between — a. December 1, 1968, and May 31, 1969 b. June 1, 1969, and November 30, 1969	45 45 tal number sold	Number on this place December 31, 1969 10 11 12 12 13 14 14 15 16 17 18 18 19 19 19 19 19 19 19 19 19 19 19 19 19
(See Le	allet, section 1. Hogs and pigs of all ages (Total of a and b) a. Hogs and pigs used or to be used for breeding b. Other hogs and pigs 2. Litters farrowed on this place between — a. December 1, 1968, and May 31, 1969 b. June 1, 1969, and November 30, 1969	45 45 tal number sold	Number on this place December 31, 1969 10 11 12 Number of litters 13
See Le	allet, section 27.) 1. Hogs and pigs of all ages (Total of a and b) 2. Hogs and pigs used or to be used for breeding 3. Litters farrowed on this place between — 4. December 1, 1968, and May 31, 1969 4. June 1, 1969, and November 30, 1969 To 495 3. Hogs and pigs sold from this place in 1969.	45 45 tal number sold 45	Number on this place December 31, 1969 10 10 10 10 10 10 10 10 10 10 10 10 10
See Le Yes - Com No - Go to Section 28	allet, section 1. Hogs and pigs of all ages (Total of a and b) a. Hogs and pigs used or to be used for breeding b. Other hogs and pigs 2. Litters farrowed on this place between — a. December 1, 1968, and May 31, 1969 b. June 1, 1969, and November 30, 1969 To 3. Hogs and pigs sold from this place in 1969 or anyone else have any SHEEP or LAMBS on this place on December 31, 1969, or were any	45 45 45 45 45 45 45 45 45 45 45 45 45 4	Number on this place December 31, 1969 10 11 12 Number of litters 13 14 Number sold as feeder 1969?
See Le Yes - Com No - Go to Section 28	allet, section 27.) alete this section 1. Hogs and pigs of all ages (Total of a and b) a. Hogs and pigs used or to be used for breeding b. Other hogs and pigs 2. Litters farrowed on this place between — a. December 1, 1968, and May 31, 1969 b. June 1, 1969, and November 30, 1969 To 3. Hogs and pigs sold from this place in 1969 or anyone else have any SHEEP or LAMBS on this place on December 31, 1969, or were any Shete this section	as tal number sold 4s sold from this place in ber on this place cember 31, 1969	Number on this place December 31, 1969 10 11 12 Number of litters 13 14 Number sold as feedening for further feeding 1969? Number sold in 1969
See Le Yes - Com No - Go to Section 28 section 28 - Did you Yes - Com	allet, section 1. Hogs and pigs of all ages (Total of a and b) a. Hogs and pigs used or to be used for breeding b. Other hogs and pigs 2. Litters farrowed on this place between — a. December 1, 1968, and May 31, 1969 b. June 1, 1969, and November 30, 1969 To 3. Hogs and pigs sold from this place in 1969 or anyone else have any SHEEP or LAMBS on this place on December 31, 1969, or were any olete this section Num December 30, 1969	45 45 45 46 47 48 48 49 49 49 49 40 40 40 40 40 40 40 40 40 40 40 40 40	Number on this place December 31, 1969 10 11 12 Number of litters 13 14 Number sold as feedening for further feeding 1969? Number sold in 1969
See Le Yes - Com No - Go to Section 28 ection 28 - Did you Yes - Com No - Go to	allet, section 27.) alete this section 1. Hogs and pigs of all ages (Total of a and b) a. Hogs and pigs used or to be used for breeding b. Other hogs and pigs 2. Litters farrowed on this place between — a. December 1, 1968, and May 31, 1969 b. June 1, 1969, and November 30, 1969 To 3. Hogs and pigs sold from this place in 1969 or anyone else have any SHEEP or LAMBS on this place on December 31, 1969, or were any solete this section Num De 1. Sheep and lambs of all ages Total of a, b, and c)	as tal number sold 4s sold from this place in ber on this place cember 31, 1969	Number on this place December 31, 1969 10 11 12 Number of litters 13 14 Number sold as feedening for further feeding 1969? Number sold in 1969
(See Let Yes - Com) No - Go to Section 28 ection 28 - Did you Yes - Com)	adjet, section 27.) alete this section 1. Hogs and pigs of all ages (Total of a and b) a. Hogs and pigs used or to be used for breeding b. Other hogs and pigs 2. Litters farrowed on this place between — a. December 1, 1968, and May 31, 1969 b. June 1, 1969, and November 30, 1969 To 3. Hogs and pigs sold from this place in 1969. or anyone else have any SHEEP or LAMBS on this place on December 31, 1969, or were any clete this section 1. Sheep and lambs of all ages (Total of a, b, and c) a. Lambs under 1 year old	as tal number sold 4s sold from this place in ber on this place cember 31, 1969	Number on this place December 31, 1969 10 11 12 12 13 14 14 15 16 17 18 19 19 19 19 19 19 19 19 19 19 19 19 19
See Le Yes - Com No - Go to Section 28 - Did you Yes - Com No - Go to	allet, section 27.) alete this section 1. Hogs and pigs of all ages (Total of a and b) a. Hogs and pigs used or to be used for breeding b. Other hogs and pigs 2. Litters farrowed on this place between — a. December 1, 1968, and May 31, 1969 b. June 1, 1969, and November 30, 1969 To 3. Hogs and pigs sold from this place in 1969 or anyone else have any SHEEP or LAMBS on this place on December 31, 1969, or were any olete this section 1. Sheep and lambs of all ages (Total of a, b, and c) a. Lambs under 1 year old b. Ewes 1 year old or older	as tal number sold 4s sold from this place in ber on this place cember 31, 1969	Number on this place December 31, 1969 10 11 12 12 13 14 14 15 16 17 18 19 19 19 19 19 19 19 19 19 19 19 19 19
See Le Yes - Com No - Go to Section 28 ection 28 - Did you Yes - Com No - Go to	allet, section 27.) alete this section 1. Hogs and pigs of all ages (Total of a and b) a. Hogs and pigs used or to be used for breeding b. Other hogs and pigs 2. Litters farrowed on this place between — a. December 1, 1968, and May 31, 1969 b. June 1, 1969, and November 30, 1969 To 3. Hogs and pigs sold from this place in 1969 or anyone else have any SHEEP or LAMBS on this place on December 31, 1969, or were any plete this section 1. Sheep and lambs of all ages (Total of a, b, and c) a. Lambs under 1 year old 502	as tal number sold 4s sold from this place in ber on this place cember 31, 1969	Number on this place December 31, 1969 10 11 12 12 13 14 14 15 16 17 18 19 19 19 19 19 19 19 19 19 19 19 19 19

Yes - Com	or anyone else have any OTHER LIVESTOCK on plete this section		3					Ţ,		N	umb	r on	this	plac			46		n 1969	
1	1. Horses of all ages (Do not include ponies	. 1	اران از از	i Sk. s	· .	`\			1. W	510			V 17			511				
□ No - Go to	2. Ponies of all ages	r) > 1	4.4		و و و. د د د	7.) (**) 	512	-					513		<u>`</u>		
Section 30	3. Mules, burros, and donkeys of all ages	• • •	1 4 40	*. *. *				***		514						515		- i-		
			. 1							51£						517				
	4. Angora goats	*,*		** * .*			* * * * * * * * * * * * * * * * * * *	****** *****		SIB	- ,				-	519				
	5. Milk goars	•	, • ,	• • •	*`* *	****	• • •	y **		\$20	_				*****	521				
*	6. Other goars	• • ;	• • •		*.*			* \$5.	9	522					15	523			ounds	
	7. Hives of bees on this place and honey so	ld .				*:•		· . · • • .		524								6	honey.	
	8. Mink						/ * ***	ا کی۔ د و فی	· .	924						525			ink ná polts	
	9. Rabbits	·						` 	٤.	526				-		527			abbits	
		•••		x v v.	• • •	,,,,		• • •		52B					····	529		C	hinchillas	
	10. Chinchillas	• • •	٠.	• ,>,•	* * •		F.8	•		530						531		a	nd pelts	
	11. All other livestock - Specify								•		٠.				:					
						.,				580	p				,- ,	531		····	******	
							-	-,		ـــــــ					-	<u> </u>				
	a have any CONTRACT or BINDING AGREEMENT eaflet, section 30.)	to p	rodu	çe ar	mar	ket a	ny fa	arm (produ	ctș I	(OM)	this	place	in.	969	?				
	splete this section	_	, .		Mo	ricoti	ng .		Ì.		41.	`.,.`				ļ				
	For each group of products, mark (X) the column which best describes the purpose	001	duct	t or	COL	trac	t or	-		ark () as a	pply	for a	ach	item	1.		Amou	ñt rec	alvad	
□ No - Go to	of the contract or agreement and the type	43	reem			1000	4161		70	rnish		Z TO	con	105	er T	1		conti	actor	
Section 31	I manufactured you may be and any imman and any		25.50		Marketing association				.		prinerin		,		Bed Ped			<i>,</i> -		
	production. Also mark the irems furnished and report the amount received.	800	Proce	Other	Spor	Sob	Osher		Cred	abor	Equipme	Seed	Feed	Officer	Nothing	CE	N ZTV NoO	-	EQUIRED Centi	
ļ	540			3	4	5	6	541	1	229.4	3	4	5	6	7	542	\$		1	
	1. Poultry and eggs	1	2	3	4	5	6	544	1	2	3	4	5	6	7	545			!	
:	2. Dairy products	 	2	3	4	5	6	547	1	2	3	4	5	6	7	548	\$		- i -	
	3. Cattle	1	2	3	4	5	è.	550	1	2	3	4	5	6	7	351	<u>s</u>			
	4. Hogs and other livestock	1	2	3	4	5	6	553	1	2	3	4	5	6	7	554	\$			
	5. Vegetables - melons, etc	-	2	3	4	5	6	556	1	2	3	4	5	6	7	557	\$			
	6. Fruits, citrus, nuts, or berries	1	2	3	4	5	6	559	1.	2	3	4	5	6	7	560	\$		1	
,	7. Other crops - sugar beets, peanuts, etc.	<u> </u>	1	L	<u> </u>	L	L	١,	<u> </u>	L		L,,	L	<u> </u>		<u> </u>	8	·		
	8. For each product for which you								-						Wri	ten	Or	o-l	Both	
	had a contract or agreement, write the name of the product	0											1	561	. 1	\Box	2		s [_]	
	and indicate whether the con- tract was written, oral, or both.		!• :										E	62	. 1	$\dot{\Box}$	2		3	
	Gatt was written, orns, or point	Į,	٠										15	63	. 1		2		3	
lion 31 - MACHI	NERY and EQUIPMENT on this place on December	r 31	196	9. (In	ıc lu	le oi	rly e	equi	pmer	it	*****							-		
used i	n 1968 or 1969. See Leaflet, section 31.)							•				4, - 4	<u> </u>				mufac			
	Selected machinery and equipment on this pl	*		cem	ber .	31, 1	969						370	COKI	gr ł	Q-T-RF	571		r earlier	
	1. Automobiles			1 7, 1	5.	•.•		• •	* * *.	• • •		••	572				573	-	-	
	2. Motortrucks - Include pickups			٠,٠	*;*			• •	· · ·	. x •	, • •		574				575	}	******	
	3. Wheel tractors other than garden tractors	and	mor	or ti	ilers		* * •	* .*	• : •	• • •	• • •		576	<u> </u>			577			
•	4. Crawler tractors	• •		مريزير		•	* * *	• •	• • •		**;	**	578	· ·			579		-	
	5. Riding garden tractors, 7 hp. and over	4.8		• >	ِ ؞ 'و ْ		·, · ·	٠.	• • •	• • •	٠,٠	إعداد	580				581			
	6. Grain and bean combines, self-propelled	only			· \$ \$ -		• • •	• •			• . • · · ·	3°•	582							
	7. Com heads for combines.	1.0		, .	eneral es		•	• •	,	· · ý		•••	584				583			
	8. Other compickers and picker-shellers	, *1 ,* *1			A' ⊈# € ! Yur	, k &	í de	٠.								<u>.</u>	1			
	The state of the s	• .•			* ¥		• a *	•		* * *	• • ;•		586	-			587			
	9. Pickup balers			owar	con	ditio	ner	s).			· • •		588			,	509	, ,		
•	9. Pickup belets	c Lud	e mo	,									590				591			
,						Cejsk		1.1						<u>.</u>	·	<u> </u>				
,	10. Windrowers - pull and self-propelled (Exc					` . •,*	• • •	•		•••				· · ·		CE	NTS N	OT R	EQUIRED	
,	10. Windrowers - pull and self-propelled (Exc 11. Field forage harvesters, whear bar only .	••	e e s	, e.,	**					· · ·	• .a •			<u>.</u>		CE	NTS N	OT R	EQUIRED (Cents	
•	10. Windrowers - pull and self-propelled (Exc	and	egui	pme	pt u	suali any	ly ke	ept o	on th	ia pi nery	ace and	and equ	use	d ent.	**		NTS N	OT R		
ing 32 Ware e	10. Windrowers - pull and self-propelled (Exc. 11. Field forage harvesters, shear bar only . 12. Estimated market value of all machinery stor the farm business. Include the terms on the pull of the farm of the story and the story story with the story story.	and liste	equi	pme bove	ot u	any e in	otn 1969	er m ? (C	o no	nery t inc	ana lud	e e qu	use ipme	d ent.	***		NTS N	OT R		
employ	10. Windrowers - pull and self-propelled (Exc. 11. Field forage harvesters, shear bar only . 12. Estimated market value of all machinery stor the farm business. Include the items by HIRED WORKERS employed to do farm or ranch yees of labor contractors who performed outstores	and liste	equi	pme bove	ot u	any e in	otn 1969	er m ? (C	o no	nery t inc	ana lud	e e qu	use ipm	d ent.	* 34		NTS N	OT R		
employ	10. Windrowers - pull and self-propelled (Exc. 11. Field forage harvesters, shear bar only . 12. Estimated market value of all machinery stor the farm business. Include the terms on the pull of the farm of the story and the story story with the story story.	and liste	equi	pme bove	ot u	any e in	otn 1969	er m ? (C	o no	nery t inc	ana lud	e e qu	use	d ent.	* 34		NTS N Doll	OT R		

Page 10

FORM 69-A1(34) (5-9-6 9)

Section 19 - IMMECTICIDES, HERBICIDES, FUNGICIDES, OTHER PESTICIDES, LIME and OTHER CHEMICALS used on this place in 1969.

include any of		Tons used	Acres on which used	Estimated cost (Do not include cost of applying) CENTS NOT REQUIRE Dollars : Ce
these materials paid for by your landlord and by		510	611	612
	1. Line (Do not include land planter or gypsum orline for sanitation.			
Custom operators. For each item	2. Sprays, dusts, fumigants, etc. to control -		813	614
tisted, report	e. Insects on hay crops		615	5
but report cost of	b. Insects on other ctops (com, comes, tobacco, poistors, tores,	vines, etc.)	615 617	5
used on these scres in 1969. (See Leaflet,	c, Nematodes in crops	,	819	5.00
section 33.)	d. Diseases in crops and orchards (blights, smuts, rosts, etc.) .		621	622
	s. Veeds or grass in crops - include both pre-energence and post		623	624
!	f. Weeds or brush in pasture		625	626
	3. Chemicals for defoliation or for growth control of crops or thinning	-	L	627
	4. Expenditures for insect control on livestock and poultry			š
Section S4 - Product	Hao EXPENSES for this place is 1969.			
	ı			CENTS NOT REQUIR
				Dollars Cor
Include your beet	l. Livestock and poultry purchased - cettle, ceives, bogs, pigs, st lambs, gosts, horses, buby chicks, poults, statted poliets, etc.	neep.		J*~
estimate of expenses paid by	lambs, gosta, horses, buby chicks, poults, statted pollets, etc.	• • • • • • • • • • • •		. 5
others - your landlord, con- tractors, buyers,	2. Total feed purchased for livestock and poultry - grain, bay, sila, feeds, concentrates, etc. (Total of soliars for a, b, c, and d)	ge, mixed		i
ecc for crops.	i	Tons Taoths	Dollers Cent	
livestock or Livestock products	e. Commercially mixed formula feeds purchased - complete,		633	`~~~~
produced on this	supplement, concentration (to not traches negocities perchased separately such as soybean ment, cottonseed			
place. (See Leaflet.	#### Mar Asea.)	10	§ 435	
section 34.)	h. Ingredients purchased — such as soybean mani, cetten- seed mani, urea, etc., millieges or other milling hypoducta. (On not include unbut grains.)	16		
	w. Whole engine purchased - such as com, outs, barley.		637	
	grain surghum, wheat, eye, etc., include cracked grain. (Do not include millipeds or other militure byproducts, or green chop.)	16		
	!	110	439	
	d. Hay, green chop, silage, etc.	Te	s	- Albanianiania
	3. Seeds, builts, plants, and trees purchased			BAT S
	4. Commercial fertilizer purchased - all ferms, including rock phase 5. Tatal gasoline and other petroleum fuel and oil purchased for the			EEE .
		them business -	Diesel	
	fusi, LP gan, butane, propune, piped gan, kerosene, fuel oil, mo (Folkl of a, b, c, and d)	tor oil, grease, et	te.	
	Red, LP ges, butann, propane, piped gan, kerosene, fuel off, no (Folks of d, 8, c, and d)	tor oil, grasse, et	Dollars Cont	
	fuel, LP gas, butter, propune, piped gas, kerosene, fuel oil, no (Fuel of a, b, c, and d) s. Gasoline for the farm business	tor oil, groase, et	te.	
	had, LP ges, butane, propune, piped gas, kerosene, fuel oil, no (Forkl af 6, 8, c, and d)	tor oil, granse, et	te.	
	(red, LP gen, butter, propane, piped gen, betoerne, fuel oil, no (Folk) of d, b, c, and d) m. Capoline for the farm business	tor oil, granse, et	te.	
	Nat. 1, 2 per, homes, propell gas, brocerns, feet oil, no front of a, b, c, and d'. n. Gasoline for the form businesses b. Dirend fies! for the ferm bosses b. The gas, homes, and people for the ferm business 6. Motor oil, green, just gas, brocerns, and final all for the four business.	tor oil, grasse, et	te.	
	Not. 1. By an bonnes, propelly gas, becomes, feet oil, no front of a, b, c, and d). n. Casoline for the furn business b. Direcal first for the furn business 6. Direcal first for the furn business 6. Motor oil, greace, pipel gas, becomes, and for live for large first for large first form business 6. Motor oil, greace, pipel gas, because n, and for large first form business 6. Milecal form laws — Packed all sources port on one for from tobor.	out oil, groase, et	te.	4 4
	that, I get, bonner, propages, piped gas, brocerens, feet oil, no /Pebble of 6, p. en dd /. N. Cascoline for the form business b. Diread fast for the form business c. I.D gas, bonnes, and peppare for the form business d. Motor oil, grease, piped gas, brocerens, and form oils first bloom from the form oils of the day bonn from the form oils for the form form oils of the day of the form oils of the day of the form oils of the day of the form oils of the day of the form oils of the day of the form oils or the day of the form oils of the day of the form oils of the day of the form oils of the day of the form oils oils oils oils oils oils oils oils	or oil, grease, et	te.	
3	had, I get, bonner, propen, piped gas, broceren, feel oil, no phosite of to, to, an dy- no. Cascoline for the form business. b. Direct face for the form business. c. J. gas, binner, and prepare for the form business. d. Bread of the form business of the form business. d. Bread of the form business of the form business. d. Bread of the form business of the form business. d. Bread of the form business of the form business. d. Bread of the form business of the form business. d. Bread of the form business of the form business. d. Bread of the form business of the form business of the form business of the form business. d. Bread of the form business of the form busine	tor oil, grease, et oil oil oil oil oil oil oil oil oil oil	Dollars Comb	4 4
	had, 1, 2 per, homes, propel gas, increases, feet oil, no fromit of 6, 10, and d. n. Casoline for the form business n. Diread feet for the form business s. Diread feet for the form business s. Lip gas, better, and propage for the form business d. Notes oil, greate, pipel gas, increases, and form oil of the form business d. Notes oil, greate, pipel gas, increases, and form the form business d. Missed from internet and an unsupport to cash for from internet gashanks on format feet for the form business d. Missed from internet, and content onesh, but the state of the format feet for the format feet for the format feet for the feet format feet for the feet feet feet feet feet feet feet	tor oil, grease, et oil of the oil of the oil oil oil oil oil oil oil oil oil oil	Dollars (Cook	e e e e e e e e e e e e e e e e e e e
	had, I. gas, bonnes, propelle gas, becomens, feet oil, no /Peoble of to, on and / N. Cascoline for the form business b. Direct fast for the form business c. D. gas, lemmes, and peopure for the form business d. Motor oil, greate, pipel gas, becames, and for form business d. Motor oil, greate, pipel gas, becames, and for the form business d. Motor oil, greate, pipel gas, becames, and for form the form business descriptions of postsyl features, and or form the form businesses, controlled and property of the form of the fo	tor oil, grease, et oil, grease, et oil, grease, et oil, grease, et oil, grease, greas	Dellers (Cont.	647 1 0 0 0 0 0 0 0 0 0 0 0 0 0 0 0 0 0 0 0
	had, 1, 2 per, homes, propel gas, increases, feet oil, no fromit of 6, 10, and d. n. Casoline for the form business n. Diread feet for the form business s. Diread feet for the form business s. Lip gas, better, and propage for the form business d. Notes oil, greate, pipel gas, increases, and form oil of the form business d. Notes oil, greate, pipel gas, increases, and form the form business d. Missed from internet and an unsupport to cash for from internet gashanks on format feet for the form business d. Missed from internet, and content onesh, but the state of the format feet for the format feet for the format feet for the feet format feet for the feet feet feet feet feet feet feet	tor oil, grease, et oil, grease, et oil, grease, et oil, grease, et oil, grease, greas	Dellers (Cont.	1 41 4 4 4 4 4 4 4 4 4 4 4 4 4 4 4 4 4
	had, I. gas, bonnes, propell gas, becomens, feet oil, no problet of a. b. an ed No Casoline for the form business b. Diread feet for the form business c. I.P. gas, bonnes, and propage for the form business d. bloom oil, grean, pipel gas, becames, and form oils free from business d. bloom oil, grean, pipel gas, becames, and form oils feet from frontients de feet oils feet from frontients for list feet from frontients de final side from the form frontients de final side from the form frontients de final side from frontients for final, specification, and from granders such, for later, so the form for final specification, and for final specification, seenant, and provinced on a continuent of final specification, seenant, and provinced on a continuent of final specification, seenant, and provinced on a continuent of final specification of final speci	in all, grasse, et all grasse, et all grasse, et all grasse de la company de la constitución de la constituc	net. Dellars Conn	1 41 4 4 4 4 4 4 4 4 4 4 4 4 4 4 4 4 4

Section 35 - MARKET VALUE, before taxes and expenses, of agricultural products sold from this place in 1969 - crops, livestock, livestock products, etc.

		CENTS NOT REC	QUIRED
		Dollars	Cents
Include market value of	1. Grains - corn for grain, small grains, soybeans for beans, grain sorghums, cowpeas for peas, dry beans, and dry peas	660 S	1
landlord's and contractor's share.		661	!
(See Leaflet,	2. Tobacco	\$	
section 35.)	3. Cotton and cottonseed	662 \$	1
	4. Field seeds, hay, forage, and silage	663 \$	ŀ
	5. Other field crops - peanuts, Irish potatoes, sweet-	664	1
	potatoes, sugar beets, sugarcane, pineapples,		I.
	popcotn, mint for oil, hops, etc Specify 6. Vegetables; sweet corn, and melons (Do not include Irish potatoes	8 665	1
	and sweetpotatoes.)	8	
	7. Fruits, nuts, and berries - apples, berries, citrus, grapes, peaches, pecans, pears, etc.	566 S	1
	8. Poultry and poultry products - broilers, other chickens, eggs,	667	
	ducks, turkeys, etc	\$	<u> </u>
	9. Dairy products - milk, cream, etc. (Report goat dairy products in item 13.)	668 \$:
	10. Dairy cattle and calves	669 \$	1
	11. Other cattle and calves	670	1
	The Other Cattle and Carves	671	
	12. Hogs, sheep, and goats - Include pigs, lambs, wool, and mohair.	s	!
	13. Other livestock and livestock products -	672	i
	horses, mules, fur-bearing animals, bees, honey, goat dairy products, etc. — Specify	s	i
		673	1
	14. Nursery and greenhouse products sold - Add dollars reported in section 22 and enter total here.	674	
	15. Forest products sold - Add dollars reported in section 24 and enter total here	\$!
	16. Total market value of all agricultural products sold, before taxes	675	1
0	and expenses - Add dollars for items 1 through 15 and enter total here	13	
Section 36 - FARM-	RELATED INCOME received in 1969	CENTS NOT RE	QUIRED
		Dollars	1 Cents
Report amount	1. Customwork and other agricultural services provided for others - plowing, planting,	680	1
received before taxes and	spraying, harvesting, preparation of products for market, etc	S 681	1
expenses.	boarding and lodging, or other recreational facilities on this place	3	1
	3. Payments you received for participation in Government farm programs (Do not include redeemable loans. See Leaslet, section 36.)	682 \$	1
Section 37 - Type o	FORGANIZATION		
	1. Mark (X) the box which best describes this operation.		
	Corporation, including family 5 Other - S	pecify	
	690 (Do not include co-ops.)		
	1 Individual or family farm, 3 10 or fewer shareholders excluding partnership	la. Farra	12.31
	and corporation reservation	le: Estate or trust n, prison farm, graz	ing
	2 Partnership, 4 More than 10 shareholders dissociation including family	n, co-operative, et	с.
Section 38 - FARM	OPERATOR CHARACTERISTICS		
OCCION SO - I AINM			
	ranch operations – live on this place?	2 [] No	
	and the second s	еаг	
	3. Operator's age	ears old	
	4. Race - Mark (X) the appropriate box 1 White 2 Negro or black 3 India	ın (Amer.) 4 🗌	Other
	5. Number of days operator worked off this place in 1969 — Include work at a nonfarm job, business profession, or on someone else's farm. (Do not include exchange work.) — Mark (X) the appropria	or zte box.	
	695 1 None 2 1-49 days 3 50-99 days 4 100-199 days 5 200	days or more	
Section 39 - SIGNA	TURE of person filling this report - Please check your answers, then sign below.	Telephone	
	700 701	code Number	
Name	Date		

Remarks - Attach separate sheet, if needed.

FORM 69-A1:341 1 5-9-691

Short Report Form

The state of the s	ULTURE - 1969	
lease mention the Census File Number (the te f the address label) if you write to us about th	n-digit number in the upper left corner is report.	Response to this inquiry is required by law (Title 13, U.S. Code). By the same law you report to the Census Bureau is confidential. It may be seen only by sworn Census employees and may be used only for statistical purposes.
		CENSUS USE ONLY
		801 802
		,
	·	803 804
(0)	and address (naturaliza 71P code)	
Please read	Section 1 - AGRICULTURAL ACTIV	TY in 1969
This form is being used in all parts of the	Section 1 - Addition 1 of the	
Inited States. Please answer the ques-	1. At any time during 1969, did you	have or produce any: Yes No
ions that apply to your operations and eturn this form in the enclosed envelope.	a. Livestock, poultry, or their pro	ducts?
Please put your answers in the unshaded	b. Corn, sorghums, small grains,	
nswer spaces. Explanations and com- nents may be written in the shaded areas	soybeans, peanuts, potatoes, o	
o the left of the answer spaces or in the 'Remarks' space on page 4.	e. Vegetables, sweet corn, melon	
f you do not have exact figures, please	d. A combined total of 20 or more citrus), nut trees, and grapevin	
ive your best estimate. You may mark he answer "est." (for estimate), if you	e. Nursery or greenhouse products	and a company
vish.	f. Any other crops?	
o not include fractions in your answers	g. Other agricultural products - he	
except in section 4, items 11 through 16.	animals, bees, honey, maple pr Christmas trees or timber for s	roducts, naval stores,
For dollar items, cents are not required. f you prefer to report both dollars and ents, please write the cents in the 'Cents' column.	What products?	
'None,' please leave the answer space blank, unless a small answer box is crovided, as in section 1. Please mark answers of "Yes,!" "No," or "None" by placing an X in the small answer box.	2. At any time in 1969, did you own used by someone else for agricult if you answered "No" to ALL please skip to page 4, complete se	of the guestions above,
Section 2 - ACREAGE in 1969 and OWNER	RSHIP	Acres
1.7 1		None 810
	ciude land worked on shares or share- ate, and railroad land; and land used rer ver-head basis under a grazing permit.).	None 811
3. Land rented or leased to others - Inch on shares or share-cropped by others.	ude land subleased and land worked	None 812
4. Total acres - Please ADD acres o		
These are the ACRES in "THIS PI	(item 3), and enter your answer in this	then space. >
These are the ACRES in "THIS PI 5. How many acres in THIS PLACE were Federal programs such as those for fee	(item 3), and enter your answer in this LACE" for this census report. diverted under soil bank or other No	space.
These are the ACRES in "THIS PI 5. How many acres in THIS PLACE were Federal programs such as those for fee 6. Were there any real estate mortgages, contracts on any part of the land and b	(item 3), and enter your answer in this LACE" for this census report. diverted under soil bank or other Nord grains, wheat, etc.?	space.
These are the ACRES in "THIS PLACE were Federal programs such as those for fee 6. Were there any real estate mortgages, contracts on any part of the land and b 7. How many persons rented or leased lar those working land on shares,	(item 3), and enter your answer in this LACE" for this census report. diverted under soil bank or other No ed grains, wheat, etc.?	ne 815 Acres 816
These are the ACRES in "THIS PLACE were Federal programs such as those for fee 6. Were there any real estate mortgages, contracts on any part of the land and by 7. How many persons rented or leased lat those working land on shares	diverted under soil bank or other No diverted under soil bank or other No degrains, wheat, etc.?	### Acres ### ### ############################
These are the ACRES in "THIS PLACE were Federal programs such as those for fee 6. Were there any real estate mortgages, contracts on any part of the land and be 7. How many persons rented or leased lat those working land on shares. 8. How many acres of the land you rented you subrent or sublease to others? — I which was worked on shares by others Please If you reported an acreage in item.	(item 3), and enter your answer in this LACE" for this census report. diverted under soil bank or other No ed grains, wheat, etc.?	Acres 816 1 Yes 2 No one 817 Persons one 818 Acres at land in 1969 or if the answe
These are the ACRES in "THIS PLACE were Federal programs such as those for fee 6. Were there any real estate mortgages, contracts on any part of the land and b 7. How many persons rented or leased lat those working land on shares. 8. How many acres of the land you rented you subrent or sublease to others? — I which was worked on shares by others	(item 3), and enter your answer in this LACE" for this census report. diverted under soil bank or other No ed grains, wheat, etc.?	Acres 1 Yes 2 No 1 Yes 2 No 1 Persons 1 Acres Acres 1 Acres

Short Report Form-Continued

Section 4 - CROPS harvested for any purpose from this place in 1969 - Report all crops harvested. Include crops grown under contract. Be used to include lendiord's share.

grown under contract. Be sure to include landlord's sha	26.	
	Acres harvested	Quantity
	harveeted Mrs	harvested
3 70 11	ļ.,	Bushels
 Field com for grain - Report quantity on a shelled basts and in one unit only - sither bushels or hundredweight 	1	
•	i	#32 Hundred weight
	621	
 Field com for silage, cut for green or dry fodder, hogged or grazed (Do not include acres already reported in item 1) 	i .	
Brace (no not morate devel an early /charten at seem 1) 1 1 1		
3. Sorghums for grain or seed - Report quantity harvested in	ļ - "	Boshela
one unit only - either bushels or pounds	!	1
	i	Pounds
4. Sorghums for silege, cut for dry forage or hay, or hogged or	B27	
grazed (Do not include here acres already reported in item 3.)	Į.	
	411	
5. Wheat for grain		Bushels
	130	
6. Other small grains for grain - oats, barley, rye, rice, etc	i	
	\$31	697
7. Soybeana for beans	}	Bushels
9 May all hinds arrang another hay (If the or more cuttions	601	694
 Hay - all kinds except sorghum bay (If two or more outlings were made from the same land, REPORT ACRES ONLY ONCE 		Tons,
but report total tons of all cuttings.)	L	dry
	491	131
9. Cottos	L	Boles
	110	636
10. Peanute for outs	<u></u>	Pounda
	1	l
NOTE: For items 11 through 16, report whole scres and tenths		[
		846
11. Tobacco-all types	+10	Pounds
78. ** \$		
12. Izish potatoes and sweetpotatoes	10	
13. Vegembles, sweet com, or melons for sale	1 .	
13. regembles, sweet com, or mesons for seas	110	
14. Berties for sale	116	
16 Tand in Carrier and analysis for any probably pictures when	144	
groves, vineyards, and not trees of all ages - include land on which the fruit crop failed. (Do not include abundoned plantings.)	1	
which the fruit crop fatted. (Do not menus aconsoned passings.)		
16. All other crops - Include field seeds, sugar crops, garden, nursery and treenhouse products, sod, etc.	EAX	
nursery and greenzouse products, son, etc.,	i10	
		·
17. If any greenhouse products were sold, how many square feet were under glass or other protection?		Square feet
Section 5 - Lond USE in 1969 - The purpose of this section is to di among items 1 through 5.	stribute all agree in i	his place
 Cropland harvested ~ Include all land from which grops were it was cut, and all land in orchards, citrus proves, plumards, an 	difference and	261
was cut, and all land in orchards, citrus groups, visusories an greenhouse moducie. (If two crops were harvested from the sa	ms land in 1900.	.38
report the acres only once.)		Aores .
A Control and other transmission and the		I''''
2. Ceopland used only for pasture or getting		Ae/ez
 All other cropland - Include cropland used for soliding coveres fatture, cultivated summer fattor, and title cropland; 	t trops, stap	
Arriero Carinorida amunda larifono, man anua atabicando ?		Acres Acres
4. Woodland - Include woodland parture	أبحبيب أبيثوني	Sales
5. All other lead Include minimalized other third condition that is	codined editions.	
 All other land — Include pastural and other Mint only and and and in annual law, bars late, profile intelligence. 	delade, ato,	Aire
6. Total ucres in this plane - Plane and the acres reported in the through 5 and outer the total in this	30000	Total
(This total should be the same at the title) in esotion 3, item (··	nether .
7. How much of the total lead reported in item 6 was helpoint in	1809	<i>γ</i> = :*.
1. tina meer at tre mart tens talenteer er men a gag tallimis er	.,.,	AUSE.

Short Report Form-Continued

Section 6 - LIVESTOCK and PQULTRY - Be sure to report all livestock and poultry on this place on December 31, 1969, no matter who owned them. - Include as sold all livestock and poultry jed on a contract or custom basis and taken from this place in 1969.

	Number on this place December 31, 1969	Number sold in 1969
	870	871
1. Cattle and calves of all ages		
and a second and a second as it is not a name	872	V
a. Cows - Include dry cows and heiters that had calved	879	
(1) Of the total cows reported in item 1a, how many were kept for milk production? — Include dry milk cows and milk heifers that had calved		
2. Hogs and pigs of all ages	874	675
a. Of the total sold, how many were sold as feeder pigs for further feeding?		876
intimer recutings	877	878
3. Sheep and lambs of all ages	1	
	879	880
4. Horses and ponies of all ages		
5. Hens and pullets of laying age (Exclude started pullets being raised for sale.)	861	882
6. Any other chickens 3 months old or older (roosters, capons, started pullets)	883	884
	885	886
7. Broilers and other mear-type chickens less than 3 months old		
 Other livestock and poultry - goats, mules, fur-bearing animals, turkeys, ducks, geese, hives of bees, etc. 	887	868
What kind?		
	887	668
`	L	L
A Times of size forested to this place harmon		Number of litters
9. Litters of pigs farrowed on this place between — u. December 1, 1968, and May 31, 1969		889
h. r. v. r.		890
b. June 1, 1969, and November 30, 1969		<u> </u>

Section 7 - Production EXPENSES for this place in 1969 - Report expenses paid by you and by others - your landlord, contractors, buyers, etc.—for crops, livestock, or livestock products produced on this place. Use estimates if exact figures are not available.

				QUIRED
		- 1	Dollars	Cents
	ep,]	900 S	
ain, hay, silage	:, 		901 \$	
		Cents		
- !	1	:		
				!
			905	
			\$;
	- 1		906	
ne for samuato	n.,			-
k, and poultry o	n this			
	· · · · · · · · · · · · · · · · · · ·			
piped gas, kero				
for farm labor i by taxes. (Do n	ot include		909	
				!
ew leader, a co	operative, et	c.,		
perating expens ince, repairs, e	es.		911	
			\$	
1 through 10			912 \$	
	Tons purchased Tons purchased ding me for sanitation sticides, growth k, and poultry of for by your lan rchased for the piped gas, kero for farm labor i ty taxes. (Do n culude expendite ew leader, a co onwork.	ding me for sanitation.) sticides, growth control k, and poultry on this d for by your landlord rechased for the farm piped gas, kerosene, for farm labor including the taxes. (Do not include the lader, a cooperative, et comwork. sticide expenditures for labor ew leader, a cooperative, et comwork. the taxes of the farm piped gas, kerosene, the taxes of the farm piped gas, kerosene, the for farm labor including the taxes of the labor ew leader, a cooperative, et comwork.	pullets, etc. ain, hay, silage, Tons purchased solutions purchased solutions solutions sticides, growth control k, and poultry on this story your landlord solutions stream piped gas, kerosene, for farm labor including the taxes. (Do not include suclude expenditures for labor ew leader, a cooperative, etc., the solution of the solution of the solution of the solutions solutions solutions are composed.	nogs, pigs, sheep, pullets, etc. ain, hay, silage. Tons purchased s Dollars Cents 12 10 S Journal Jou

Short Report Form-Continued

Section 8 — MARKET VALUE, before taxes and expenses, of agricultural products so crops, livestock, livestock products, etc. — Include market value of land	ld from	this pl	ace in 19	69
siepe, ittesteen, ittesteen products, alet - Mounte namines outage of suite	iona a		NOT REQ	
			llars	Cents
		920		1
1. Livestock, poultry, and their products	* • • • •	\$		<u> </u>
2. Crops including nursery products and hay sold		921 \$		i
3. Forest products - firewood, fuelwood, fenceposts, sawlogs, Christmas trees,		922		
gum for naval stores, standing timber or trees, maple products, etc.		923		
4. Total market value of all agricultural products sold, before raxes and expenses - Add dollars for items 1 through 3 and enter total here		923 g		-
Santian O EARLY RELATED INCOME				_
Section 9 - FARM-RELATED INCOME received in 1969 - Report amount received by	ejore ta			
			NOT REQ	Cents
1 Customwork and other assignment assistant manifest for allege allege	ì	930		1
 Customwork and other agricultural services provided for others - plowing, planting, spraying, harvesting, preparation of products for market, etc. 	,	\$		
2. Recreational services - providing hunting, fishing, picnicking, camping,		931		!
boarding and lodging, or other recreational facilities on this place	• • • •	8		-l
3. Payments you received for participation in government farm programs (Do not include redeemable loans.)		932		1
		1 3		1
Section 10 MACHINERY and EQUIPMENT on this place on December 31, 1969, who others - Include only equipment used in 1968 or 1969.				
			factured in	
Selected machinery and equipment on this place December 31, 1969		or later.	1964 or	earlier
1. Automobiles	940		941	
Tradomobiles Transfer to the t	942		943	
2. Motortrucks - Include pickups	342		3-13	
	944		945	
3. Tractors other than garden tractors and motor tillers	<u></u>			
4. Riding garden tractors 7 hp. and over	946		947	
The state of the s	948		949	
5. Grain and bean combines - self-propelled only				
	950		95/1	
6. Compickers and picker-shellers, including com heads for combines	952		953	
* P. L. L. L.	952		953	
7. Pickup balers	L		L	
•		CENT	NOT RE	QUIRED
8. Estimated market value of all machinery and equipment usually kept on		D	ollars	Cents
this place and used for the farm business - Include the items listed above		954		1
and any other machinery and equipment		s		1
Section 11 - VALUE of land and BUILDINGS on this place		05::	MOTOC	
Section 11 - TALUE of land and BUILDINGS on this place			NOT REG	Cents
1. Please enter your estimate of the current market value of			onurs	Cents
the acres you operated (owned and rented acres in section 2,		960		
item 4) and the buildings on them		\$		i
Section 12 - FARM OPERATOR CHARACTERISTICS	, ,			
SECTION 12 - PARM OFERATOR CHARACTERISTICS				`
1. Does the operator - the person in charge of the farm or ranch operations - live on this place?] Yes		2 [] No	
971	,			
2. Year operator began to operate any part of this place		Year		
3. Operatoria e a				
3. Operator's age		Year	s old	
	Ind	ían (Ám	er.) 4 [Othe
5. Number of days operator worked off this place in 1969 - Include work at a nonfa or on someone else's farm. (Do not include exchange work.) Mark (X) the approximation of the contract of th			ss or proj	ession,
974 1 None 2 11-49 days 3 50-99 days 4 100-199 days			ys or mo	re
	T	***************************************		
Section 13 - SIGNATURE of person filling this report - Please check your answers, then sign below.	Area c		ber ber	
Name Date				

Remarks - Attach separate sheet, if needed.

AN IMPORTANT LETTER



U.S. DEPARTMENT OF COMMERCE Bureau of the Census Washington, D.C. 20233

January 1970

It is time for the 1909 Census of Agriculture, and your help in completing Dear Sir:

this vital record of America's farms and ranches is very much needed. Nationwide censuses of agriculture, taken periodically since 18-0, have

Nationwide censuses of agriculture, taken periodically since 16-0, have provided a continuing flow of statistical information, increasingly needed by government, business, and equiation.

And the rapid changes going on in agriculture today make the 1969 Census

Great changes are taking place in the use of farm macnines, chemicals, fertilizers, and new plant varieties, and in the management of farms and ranches. These changes are having an enormous impact on farm people, rurname all the way from the varieties and amounts of crops and livestock you and your neighbors are producing, to the planning of Federal programs for

Agriculture and its problems must be understood if our agricultural people age to prosper. Decisions that will lead to improved programs and more ere to prosper. Decisions that will lead to improved programs and more responsible action must be based on reliable facts. Our farms and ranches responsible action mas be based on reliable lacts. Our larms and rancies nearly 3 million independent businesses—are scattered all across the land mearly) million independent outsinesses—are scattered all across one land of America. A nationwide census of all farms and ranches in the orly means of obtaining an dr-to-date and accurate inventory of our agricultural

Please fill out the enclosed form and mail it back to us as soon as you can, riease : Ill out the enclosed form and mail to back to us as soon as you ce preferably not later than February 15th. Use the enclosed envelope which

Your report will be neld in complete confidence. It can be seen only by Census employees and may be used only for statistical purposes. The law (Title 13, U.S. Code) provides that it cannot be shown to or used by anyone outside the Bureau for any purpose whatsoever.

Your help in completing this important census is most appreciated.

Sincerely,

J. Thomas Breen, Chief

Agriculture Division

NOTE: If you write to us, please use the Census File Number shown on the address label,

THIS IS YOUR LEAFLET GUIDE Through the 1969 Census of Agriculture **Need Help?** Use These Leaflet Notes

Leaflet Introduction

FIRST, SOME GENERAL INFORMATION

- The enclosed Census report form is being used by farms and ranches throughout the entire United States. Because it is meant for use in all parts of the country, it may contain sections and inquiries which do not apply to you. Where this is the case, you can simply mark the "No" box and go on to the next section.
- If a section contains inquiries that apply to you, it may be helpful to read all the items in the section before you start to supply the information. A look at the section as a whole will show what is to be reported and where it should be written.
- You will also find that there are items within sections you may not need to read. beyond noting the subject with which they deal. For instance, item 9 in section 1 asks several questions about landlords. If you did not rent any land from others, you can skip all of the detail in item 9 and go to item 10.
- There is a possibility that you may receive more than one envelope containing a census report form for this place (a duplicate, or in your wife's name, your partner's name, etc.). If this should happen, please fill out one form only. Mark the extra form or forms with the Census File Number of the form you complete (for example, "Extra-See No. 86312 09812") and return the extras in the envelope with the completed report. There is a "File Copy" enclosed in each envelope; this is for your use and should not be returned to the Bureau of the Census.

If your wife, or a partner, runs a separate agriculture operation of her or his own, it should be reported on a separate form.

HOW TO MARK YOUR ANSWERS

- Please put your answers only in the unshaded answer spaces. Write any explanations and comments in the shaded areas to the left of the answer spaces or in the "Remarks" space on page 12 or on a separate sheet.
- If your answer to an item is "No" or "None," please leave the answer spaces blank; except for the few places where a small answer box is provided, as for "None" in section 1. Please mark an answer of "Yes," "No," or "None" with an X in the box.
- If you do not have exact figures available, please report your best estimate. You may mark the answer "est." (for "estimated") if you wish.
- For all dollar items, we need only whole dollars, although a "cents" column is provided for those who wish to use it. If you prefer to report both dollars and cents. be sure to write the cents in the "cents" column to avoid the risk that they be mistaken for dollars. For example \$1714.45 should be reported as I CENTS NOT REQUIRED

Dellare (Cente 1 1714;

1714 45

but not as

KENTS NOT REQUIRED Dellars Cente \$1714.45

Do **not** include fractions in your answers except where called for. Where fractions are called for, report the fraction in tenths of the whole number, and enter the fraction in the "tenths" part of the answer space. Some common fractions which you can report in "tenths" are:

Report 1/8 as 1/10 3/8 as 4/10 5/8 as 6/10 1/6 as 2/10 5/6 as 8/10 1/4 as 2/10 3/4 as 8/10 1/3 as 3/10 2/3 as 7/10

If you prefer, report to the nearest whole number; fractions are not required.

HOW TO USE THIS LEAFLET

Example for 3½ tons of fertilizer

This leaflet is for your use; do not return it with your Census of Agriculture report. It gives answers to the questions that come up most often when the report is being prepared.

Like the form, this leaflet is being used in all parts of the United States, and it contains much information that will not apply to your place. For example, section 4 of this leaflet gives additional information about reporting irrigation water in section 4 of the report. If you did not irrigate in 1969, you should answer the first two questions and you'll not need to read the corresponding page of this leaflet.

The rest of this leaflet is information to help you, organized by sections to correspond with the sections of the census report form.

Now you will want to start filling out the report form. As you answer the items in each section, you will find substantial help in the corresponding section of this leaflet

SECTION 1 ACREAGE IN 1969, OWNERSHIP, AND LAND VALUE

Use items 1, 2, and 3 to arrive at the acres of land for which you should complete the Census report form. Include all agricultural land with which you were associated in 1969, regardless of where the land was located. Do not include holdings of residential or commercial properties not associated with agricultural operations. Report all land in whole acres; if you had less than one acre report it as one acre.

Places no longer operated on December 31, 1969 - If you had agricultural operations at any time during 1969, complete the report, giving information on the land you operated and your 1969 crop and livestock production and sales from that land. Normally you would not be expected to report inventories of poultry, livestock, machinery, or equipment. Please explain in the "Remarks" section on page 12 or on a separate sheet that you quit farming or ranching during 1969 and give the approximate date.

Other changes in land operated during 1969 - If part of the land you used during 1969 was no longer in your possession on December 31, 1969, include that land and your 1969 crop and livestock operations on that land in your report. If you acquired land during 1969 for your own use but did not use it for crops or livestock that year, do not include that land in your report.

Please explain the change in acres during 1969 by making a notation in the "Remarks" section on page 12, or on a separate sheet. Statements such as the following can be used:

My report includes______acres I used in 1969 but which I did not have on December 31, 1969.

or

My report does not include______acres acquired before January 1, 1970, but not used by me in 1969.

- Item 1 Land owned Include all land associated with agricultural operations in 1969, whether held under title, purchase contract or mortgage, homestead law, or as heir or trustee of an undivided estate by you and/or your spouse, or by the partnerships or organizations for which you are reporting. This acreage is considered in figuring the size of "This Place" (item 4, section 1).
- Land rented or leased from others If you rented land from others or worked land on a share basis in 1969, you should report this land as rented by you even though the landlord may have supplied equipment, fertilizer or other materials, and some supervision of your work. Include Federal lands rented or leased by the acre in this item, but not land used on a per-head or animal-unit basis (see "Grazing permit" on page 6).

Item 3 Land rented or leased to others

Include in item 3:

- Owned land rented to others for cash or a share of the crops or livestock.
- Land which you rented from others and then subleased to others in 1969.
- Land rented out for residential or other nonfarm purposes (if it was included in item 1 or 2).
- Land worked for you by someone else on a share-of-the-crop basis.

Do not include in item 3:

 Land on which you yourself had any crops or livestock during 1969, even though it was rented to others for part of the year.

In the remaining sections of the questionnaire, do **not** report any crops or livestock on land reported in item 3 as rented or leased to others.

Item 4 Acres in this place - This is the sum of the land you owned in 1969 plus the land you rented from others, minus the land you rented to others. It is very important that you report this figure correctly since the remainder of the form applies only to the resulting net figure - the "Acres in this place." That is, your report should cover only the operations on "Acres in this place," as reported in item 4.

Item 10

Grazing permit - In some States, government lands are used for grazing livestock under permit or special license, payment being made on a per-head or animal-unit basis. This land should not be included as part of item 2, "Land rented or leased," or item 4, "Acres in this place." Report it only in item 10. But if any of your livestock were located on such land in 1969, they should be included in your report.

SECTION 1 SHOULD YOU COMPLETE THE REST OF THIS FORM?

PART C YES, if at any time during 1969 there were on this place:

- Any livestock or poultry or their products.
- Any corn, sorghums, small grains, hay, cotton, tobacco, soybeans, peanuts, potatoes, or sugar crops,
- Any vegetables, melons, or berries grown for sale.
- · A combined total of 20 or more fruit trees (including citrus), nut trees, and grapevines.
- Any nursery or greenhouse products, mushrooms, or sod.
- Any other agricultural products horses, fur-bearing animals in captivity, bees, honey, maple products, naval stores, Christmas trees or timber for sale, etc.

NO, if -

- You reported an acreage in section 1, item 4, but had no agricultural operations in 1969, on that land, or
- All your land was operated by a renter or sharecropper and hence the entry in section 1, item 4 is "0."

In either case, you should:

- 1. Skip to page 12 and complete section 39.
- 2. Explain briefly in the "Remarks" space. For example, "All land rented out;" "Sold farm in 1968;" "House lot only-no crops or livestock."
- 3. Mail the form in the return envelope provided.

SECTION 2 For item 2 of this section we need the name of the geographic area or political subdivision (within the county or parish) where your principal agricultural operations are located. Some examples of the type of area or subdivision we mean are shown on the report form; some other term may be used in your State such as:

> Borough City Civil district Civil township Election precinct Grant

Indian reservation Judicial township Justice precinct

Location

Magisterial district -6-

Militia district National park Patent Plantation Purchase School district Surplus Town

Tract

Unorganized township

SECTION LAND USE IN 1969 3

These land-use items apply only to the land you reported as "Acres in this place" in section 1, item 4. If part of your land was used for more than one purpose in 1969, report such land only on the line for the first item which fits one of the purposes, and not on the line for the second purpose. For example, if you harvested a grain crop and later let cattle graze on the stubble, report the land as harvested cropland, but not as cropland used only for pasture or grazing. Please report in whole acres.

Item 1a Cropland harvested - This includes acreage from which you cut either wild or tame hay, land in greenhouses, nurseries, or sod, and land in orchards, groves, and vineyards (both bearing and nonbearing) unless the trees or plantings have been

Item 1h

Pastureland - Cropland from which you did not take a crop or cut hay in 1969, but which you used for pasture is to be reported in item 1b. Woodland in which livestock were allowed to graze in 1969 is to be reported as woodland pastured in

Report in item 3 land (other than cropland or woodland) that could be used as pastureland or rangeland, whether or not livestock actually grazed on it in 1969.

Crop failure - If all of a crop failed (except fruit or nuts in an orchard, grove, or Item 1d vineyard being maintained for production) and you did not harvest any other crop

from this land, and did not pasture or graze it, report the acres in item 1d "crop failure." If only part of the acreage of a crop was harvested, be sure to report only the harvested acreage in item 1a of section 3 and for the appropriate crop in sections

8 through 23.

Item 1e Cultivated summer fallow - Report as fallow all cropland that was plowed and cultivated or on which the growth of weeds was controlled through the use of herbicides, but which was left unseeded for 1969 harvest for the purpose of conserving moisture. Include such cropland as cultivated summer fallow even if during 1969 it was planted to wheat for harvest in 1970.

SECTION 4 IRRIGATION

Item 4

Source of water in 1969 - Most irrigators will have received water from only one source. If this is true in your case, enter 100 percent on the proper line, If you obtained water from two of the three sources, an approximate figure for each source is acceptable, for example, 30 percent, 70 percent, etc. One way of making such an estimate is to figure your acreage irrigated from each source as a percent. For example, 20% of the cropland harvested irrigated from your own well; 80% of the cropland harvested irrigated with water from a water supply organization.

Estimated quantity of water used in 1969 - If you can estimate the total quantity of Item 5 irrigation water used by any one of the methods shown, report only by that method - in item a, b, or c. If it is easier for you to estimate part of the water used by one method and part by another, use the lines which apply.

> Acre-feet - Many irrigation districts measure water in acre-feet and the amount used is shown in acre-feet on their bills. Where you are not billed for water in this manner, you may prefer to give the depth applied in inches during the full season and the acres covered, as called for in item 5c. We will compute the acre-feet from this information. (Item 5 discussion continued on next page.)

Gallons - Estimates in gallons must usually be figured if you have your own pump. If you know the rate of flow through your pump, use that. Otherwise, use the manufacturer's rated capacity for the pump. This is given in gallons per minute.

To make an estimate of gallons for the season, you can substitute in the following example, the rated capacity of your pump, the approximate number of hours you pumped per day, and the estimated number of days the pump operated during the

EXAMPLE

Step 1. Compute gallons per hour -

100 gallons per minute times 60= 6,000 gallons per hour

Step 2. Compute gallons per day -

20 hours pumped times 6,000=

120,000 gallons per day

Step 3. Compute gallons per season - 96 days pump operated times 120,000=

11,520,000 gallons per year

Step 4. Enter 11,520,000 for item 5b.

When a sprinkler system is used, it may be simpler to estimate depth of water applied during the season in inches and report acres covered.

Other methods of reporting total quantity - In some areas miners inches are used to measure water use. In other areas cubic feet per second (second feet) are a common measure of flow. If you use either of these measures, please report this information in the "Remarks" section at the end of the form, or on a separate sheet, rather than in item 5. If you report in either miners inches or cubic feet per second, please don't forget to report also how many hours or days water was delivered at the given rate.

If you are not able to report the actual amount or an estimate of the water quantity, please give as many facts as you can in the "Remarks" section (page 12) or on an attached sheet of paper. Following are examples of helpful items: number of wells, their depth, diameter and measured rate of flow; allowable diversion rate from streams; capacity of pump or diameter of pump outlet; days operated per season or number of times irrigated; whether land is irrigated before planting; and so on.

SECTION 5 ARTIFICIAL DRAINAGE

Acreages reported in this section should be your estimate of the amount of land on this place in 1969 which was benefited to some extent by artificial drainage facilities. Even though your whole place may be in a drainage district, report only that part which is artificially drained. Acres drained by more than one system should be reported only once, for the most important one. However, if different parts of this place had different types of drainage systems, you will have entries in more than one item.

SECTIONS **CROPS HARVESTED IN 1969-GENERAL INFORMATION** 8-23

How and where to report - You will find it easier to report your crops if you glance through pages 3 to 8 of the reporting form and read the paragraphs on pages 9 to 11 of this leaflet, before you begin to fill in your answers.

CROPS. Continued

Report in each section only the crops called for there. For example, field corn is to GENERAL- be reported in section 8, wheat in section 10, Irish potatoes in section 13, and vegetables for sale in section 21. Section 23 is the place to report any crop not asked for in sections 8-22

> Do not include in your report any crops on land that in 1969 was rented or leased to others or worked on shares by others. Your report should cover only the crops on the "acres in this place." as reported in item 4 of section 1. The next 6 pages of this leaflet contain general information about the reporting of crops, and a discussion of some special crop reporting problems. Table 1, at the end of this leaflet provides a listing of conversion factors for the crops most commonly grown.

. HOW TO REPORT CROPS HARVESTED - AN EXAMPLE

A farmer planted 100 acres of field corn. He irrigated 20 acres and cut them for silage; he estimated the production at 200 tons. Using a corn head on his combine, he harvested 80 acres, getting 7,000 bushels of shelled corn. He turned his cattle into the 100 acres after the harvest and let them graze. All 100 acres were fertilized, using 7 8/10 tons of dry fertilizer.

His entries on the Census report are shown in the following illustration.

Section 8 - Was any FIELD CORN harvested for any purpose from this place in 1969? Yes - Complete this section 7,000 Bushels . Field corn for grain - Report quantity harrested in one unit only - either bushels or hundreducigh of shelled corn 80 2.00 200 . Field corn for silage Field corn cut for green or dry fodder, hogged or grazed (Do not triciade here acres already reported in item 1 or 2) . Commercial fertilizer used on field corn

- a. Item 1 calls for grain or seed, so he entered 80 in the "Acres harvested" column and 7,000 in the bushels space in the "Quantity harvested" column. The 80 acres for grain were not irrigated so he made no entry in the "Acres irrigated" column.
- b. For item 2, Corn for silage, he entered 20 acres harvested, 200 tons quantity harvested, and 20 acres irrigated.
- c. Since letting the cattle graze was a secondary use of land already harvested, he did not make any entry in item 3.
- d. In item 4, he entered 100 for "Acres fertilized," entered 7 for whole tons, and 8 for tenths in the "Dry" space.

CROPS, GENERAL Continued

• COMMERCIAL FERTILIZER

For each crop, report the number of acres fertilized in 1969, and report the total tons and tenths of tons used in all applications. Report the total weight of the fertilizer, including filler. Report anhydrous ammonia in the "Liquid or gas" column.

If you bought fertilizer on an analysis basis and do not know the total tons used, the following example will show you how to estimate the total tons of fertilizer.

Example 1: A farmer fertilized 70 acres of corn at the rate of 100 pounds of N (nitrogen) per acre and used an analysis of 33-0-0, as recommended by the fertilizer dealer.

To find the total tons of fertilizer used including filler:

- Divide the 100 pounds of nitrogen by the percent of nitrogen in the analysis, in this case 33, to get the total pounds of fertilizer per acre.
- Multiply the pounds per acre (obtained in step 1) by 70 acres to get total pounds of fertilizer used.
- 3. Convert pounds to tons by dividing by 2,000.
- (1) $\frac{100}{.33}$ (pounds of N) = $\frac{10,000}{.33}$ = 303 (lbs. per acre)
- (2) 303 x 70 (acres) = 21,210 pounds.
- (3) $21,210 \pm 2,000 = 106/10$ tons.

If you don't know the percent analysis of nitrogen, but do know the phosphorus (P_2O_5) or potash (K_2O) , work the estimate in the same way as when nitrogen is the known factor.

If you know how much fertilizer was applied per acre, but don't know the total tons, use the method in this example.

Example 2: Sixty-five acres of corn were fertilized with 150 pounds of fertilizer per acre.

To find the total tons of fertilizer used, multiply the 65 acres fertilized times the 150 pounds of fertilizer used per acre. This gives the total pounds of fertilizer used. Then divide by 2,000 to get the total tons.

- a. Multiply 65 acres fertilized by 150 pounds of fertilizer per acre to get 9,750.
- b. Divide 9.750 total pounds of fertilizer by 2,000 to get 4.875.
- c. Enter 4 9/10 tons.

• TWO OR MORE CROPS HARVESTED FROM THE SAME LAND

Example 1. A farmer had a 20-acre field:

- a. He harvested oats from the 20 acres in 1969.
- b. He then planted the 20 acres in soybeans and harvested them during the same year.

He should report:

- 1. The 20 acres of oats in section 10, item 4.
- 2. The 20 acres of soybeans in section 11, item 1.

- 10 -

CROPS, GENERAL— Continued

In such a case the acres of crops harvested may be greater than the acres of land reported in item 1a of section 3 (land use).

Example 2: A 10-acre field of red clover was cut for hay in 1969.

The same 10 acres was later harvested for seed.

- 1. Ten acres for hay should be reported in section 14, item 2.
- 2. Ten acres for seed should be reported in section 15, item 1.

• INTERPLANTED CROPS AND "SKIP-ROW" PLANTING

If you grew two crops in alternate strips in the same field at the same time, report for each crop the part of the field used for that crop.

Example 1: If a 40-acre tract of land was planted in cotton and soybeans, with two rows of cotton followed by an area of the same width planted in soybeans for beans, 20 acres should be reported for beans in section 11, item 1, and 20 acres should be reported for cotton in section 12, item 1.

Example 2: If you planted "skip" rows in soil-improvement crops, report the harvested portion of the field in the proper crop item and in section 3, item 1a, and the soil-improvement acreage in section 3, item 1c.

Example 3: If you left "skip" rows idle, report the harvested portion of the acres in the proper crop item and in section 3, item 1a, and the idle acres in section 3, item 1f

CROPS HARVESTED IN ORCHARDS

If approximately 4 acres of tomatoes were grown among the trees in a 10-acre apple orchard, you'd still report all 10 acres as orchard acres in section 16, item 1, and also as apple acreage in section 17, item 1. Report the 4 acres of tomatoes in section 21, item 1.

• REPORTING UNIT FOR QUANTITY HARVESTED

The units of measure given on the report form for quantity of each crop harvested are, in general, those most commonly used throughout the country. For corn, grain sorghums, rice, grapes, prunes, and figs, a choice of two or more units is provided.

If you happen to use in your records a unit different from what is printed on the form, please convert your figure on quantity harvested, to the unit shown. For your convenience, we have printed table 1 at the end of this leaflet, showing approximate weight per unit for the crops most frequently reported. Use these if you do not have more accurate information available.

Now you will want to start filling out the crops sections of the report form, referring to this leaflet, if necessary.

SECTION 14

HAY AND SILAGE HARVESTED FROM THE SAME LAND

If you made one cutting of alfalfa for hay and another cutting for green feed, report the acres for the alfalfa cut for hay in item 1 of section 14, and report the acres again for hay crops cut and fed green in item 9 of the same section.

- 11 -

SECTION 15

FIELD SEEDS

The acres of land harvested for field seeds often will have been reported in section 14 because hay also was cut from the same land. If you fertilized the fields for the general purpose of getting better production of both hay and seed, report the "acres fertilized" and the quantity of fertilizer used only in section 14, item 10. But if you applied fertilizer especially for the benefit of the seed crop, report in item 9 of section 15 the "acres fertilized" and the weight (in tons) of fertilizer applied for the

SECTIONS 16-19, GENERAL

Item 9

ORCHARDS - FRUIT TREES, NUT TREES, AND GRAPEVINES

In counting the combined total of trees and vines, include those for home use as well as those maintained for sale of the production.

Include land in trees that, because of weather damage, did not bear in 1969. Also include orchard and grove acreage from which the crop was not harvested because of unsatisfactory prices, labor shortage, etc. Do **not** include acres in trees or vines that have been abandoned.

If fruit and nut trees were planted in borders or were interplanted among other crops, estimate the orchard acreage by dividing the total number of such trees by the usual number of such trees per acre in your locality.

When you need to estimate the acres in fruit and nut trees, first find the planting distance between trees, then divide the total number of trees by the number per acre that corresponds with the planting distance, as given in the following table. The result represents the approximate acreage. For example, 700 trees planted 25 feet x 25 feet apart, (70 trees per acre) would represent 10 acres.

Nur	Number of fruit and nut trees per acre				
Planting distance (feet)	Number per acre	Planting distance (feet)	Number per acre		
8 x 8	680	22 x 24	82		
8 x 10	545	24 x 24	75		
8 x 12	454	25 x 25	70		
9 x 9	538	26 x 26	64		
10 x 10	436	27 x 27	60		
10 x 12	363	28 x 28	56		
12 x 12	302	28 x 30	52		
12 x 14	259	30 x 30	48		
14 x 14	222	32 x 32	43		
15 x 15	194	35 x 35	35		
16 x 16	170	36 x 36	34		
18 x 18	134	40 x 40	27		
18 x 20	121	40 x 45	24		
18 x 22	110	45 x 45	22		
20 x 20	109	45 x 50	19		
20 x 22	99	50 x 50	17		
20 x 24	91	55 x 50	16		
22 x 22	90	60 x 60	12		

SECTION NO

NONCITRUS FRUIT TREES OR GRAPEVINES

17 Item 8

Avocados - In California, report the quantity harvested between October 1, 1968, and September 30, 1969. In Florida, report the quantity harvested or to be harvested between July 1, 1969, and February 28, 1970.

Items 10 and 11

Grapes - Report raisin grapes on either a fresh-weight or dry-weight basis, according to how you sold them. If you sold raisin grapes by both methods, please convert to one basis. One pound of raisins usually equals about 4 3/10 pounds of fresh grapes. Report all other grapes on a fresh-weight basis.

Please separate the European-type grapes among items 11a, 11b, and 11c of section 17 on the basis of variety and **not** on the basis of use. Some of the common varieties are as follows:

- 11a. Raisin varieties Black Corinth, Muscat, Sultana, and Thompson Seedless.
- 11b. Table varieties Emperor, Malaga, Red Malaga, Ribier, and Tokay.
- 11c. Wine varieties Alicante Bouschet, Carignane, Grenache, Mission, Palomino, Petite Sirah, and Zinfandel.
- Item 15 Olives In California and Arizona, report the quantity harvested or to be harvested from the bloom of 1969 for the 1969-70 harvest season September 15, 1969, to about February 28, 1970. In all other States report the total 1969 crop.

SECTION

NUT TREES

19

tem 4 Pecans - Improved pecans refer to pecan trees that have been budded, grafted or top worked. Consider all other pecan trees as wild or seedling, whether grown in orchards, pastures, etc.

Item 6 For quantity of tung nuts harvested, report pounds in the husk. For all other tree nuts, report quantity in the shell.

Item 7 Report planted black walnuts in item 7. Do not report wild black walnuts.

SECTION 21

VEGETABLES, SWEET CORN, OR MELONS

Report vegetable crops harvested in the calendar year 1969 for all States except Florida. For Florida, report any vegetable crops that were harvested between October 1, 1968, and September 30, 1969.

Report the entire acreage of each vegetable crop harvested. For example, if you harvested three acres of radishes from a field in 1969, then replanted the field to radishes and harvested the three acres again, report 6 acres harvested in section 21, item 15, No. 350. (If crops are grown, such as radishes, which are included in the "Other vegetable crops" list, below item 15 in section 21, write the name of the crop and the code number (Radishes....350) in the spaces provided in item 15.) If each crop of radishes was fertilized, report only 3 acres fertilized but report the total tons of all fertilizer used.

Leaflet Guide -- Continued

SECTION

NURSERY OR GREENHOUSE PRODUCTS GROWN FOR SALE

22 Item 6

Mushrooms - Report the square feet of bed space used in 1969, multiplied by the number of times it was harvested. Do not report the total floor space of the building or other area where the mushrooms were grown. For example, if you harvested two crops of mushrooms from an area of 20,000 square feet of bed space, report 40,000 square feet of area used.

SECTION 23

OTHER CROPS

In addition to the crops named in this section, also use section 23 to report any crops harvested that have not been accounted for in sections 8-22.

Sugarcane - The sugarcane growing season differs in each of the three growing areas in the United States. Report acres harvested (or to be harvested) during the current cutting season, as follows:

In Florida, November 1969 through April 1970. In Louisiana, October 1969 through December 1969. In Hawaii, October 1, 1968, through September 30, 1969.

In Florida and Louisiana, report acres of sugarcane planted for harvest later than the current cutting season, as cropland idle, in section 3, item 1f. For Hawaii, special provision is made on the form for reporting sugarcane planted for future harvest.

SECTION 24

FOREST PRODUCTS SOLD

Report here, all forest products sold from this place in 1969, regardless of who made the sales. For example, sales made by the landlord should be included.

SECTIONS 25-29, GENERAL

POULTRY, CATTLE, HOGS, SHEEP, OTHER LIVESTOCK

These items deal with the livestock and poultry on this place or sold from this place in 1969, regardless of ownership. If livestock or poultry were fed on this place on a contract or on a custom basis, report them as sold if they were taken from this place in 1969. Animals or poultry owned by you that were not on this place at any time in 1969 because they were fed for you by someone else, such as in a feedlot or poultryhouse, are **not** to be included in this report; they should be accounted for on the agriculture census report for the feedlot, poultryhouse, etc.

Count as being on this place, animals that were owned by you or kept by you for others, but which on December 31, 1969, were on land used on a permit basis (national forestland; grazing district land; or rangeland administered by the Bureau of Land Management). See "Grazing permit," page 6 of this leaflet.

Do not include in your report any livestock or poultry on land that in 1969 was rented or leased to others. Your report should cover only the livestock and poultry on the "Acres in This Place" as reported in item 4 of section 1.

SECTION

CHICKENS, TURKEYS, OTHER POULTRY

25

For each item, report the number on this place December 31, 1969, no matter who owned them, and the number of poultry sold from this place, or taken from this place during 1969, including those raised or fed under a contract. Do not include any sales of baby chicks or poults.

- 14 -

Item 1a Hens and pullets of laying age - Include hens in molt with the other hens and pullets of laying age. In the "sold" column include any old or cull hens sold during 1969.

Item 3b Other turkeys - In the "sold" column, report turkeys sold for slaughter and those that were brooded and then moved to another place for further feeding.

SECTION

CATTLE AND CALVES

26 Item 2

Milk cows - Include cows of any breed milked for home use or for sale.

Item 4

In the "Total number sold" answer spaces, include the cattle and calves sold for a landlord or given to a landlord or others in trade or in payment for goods and services. Include animals fed on this place under contract or on a custom basis if they were taken from this place in 1969. Do not include animals bought and resold within 30 days. Such transactions are considered to be "dealer" purchases and sales.

In the "Number fattened ..." answer spaces, report the number of head that were sold for slaughter after being fattened in the manner described, provided they were expected to produce carcasses that would grade "USDA Good" or better. Do not report in this column veal calves which were fattened primarily on milk, or dairy cows fed only the usual dairy ration before being sold; do not include cattle or calves that have been fed grain or concentrates and sold for further feeding.

SECTION 27 Item 1a

Hogs and pigs used or to be used for breeding - Include bred sows and bred gilts, other sows and gilts intended for breeding, and boars and young males to be used for breeding.

Item 3

Hogs and pigs sold from this place in 1969 - Include all pigs born on this place that were sold for slaughter or taken from this place for further feeding.

SECTION

CONTRACT OR BINDING AGREEMENT

Many farm products are produced under a contract or binding agreement made between the producer and the person who buys or uses the farm product. These contracts or agreements usually specify the kind and amount of the farm product to be produced, where or to whom it is to be delivered, what price the producer is to be paid or how the price is to be determined. The contracts may specify the variety of crop or breed of animal or poultry to be produced, and may provide for services such as spraying, dusting, fertilizing, harvesting, packing, and selling. The contractor may supply seed, fertilizer, or feed. He may also provide financing and a field man to give advice and to inspect the product while it is being produced. Include contracts for the growing of heifers for dairy farms, contracts involving cow pools, milking pools, and cow-leasing agreements.

In this section, include under the "Co-op" item, production contracts with a cooperative processor. Do not include contracts made by you to have someone else provide a service to you or grow or produce something for you.

Report sales contracts or agreements providing just for the marketing or sale of a product, such as milk, as "Marketing or sales contracts or agreements." Also report under this same heading, marketing contracts and agreements with marketing associations and cooperatives. Usually very few or no services or supplies are provided by the buyer of the farm product under a sales contract or agreement.

If the sales contract or agreement provides also for supplying or furnishing feed, seed, labor or equipment, report it as a production contract.

Do not report contracts or agreements which do not provide specifically for the production or marketing of agricultural products. Some *examples* of agreements or contracts not to be reported here are:

Rental of land

Hauling

Purchase of feed, fertilizer or other farm supplies

Labor wage agreements and financing of farm operations

Government program agreements

Agricultural services

Customwork

Farm machinery rentals

SECTION 31

MACHINERY AND FOURMENT

The items in this section refer to machinery and equipment kept on this place and used for the farm business in 1968 or 1969, regardless of ownership.

Item 12

Item 12 refers to the market value of all machinery and equipment, not just the items listed on the report form. The value you report should be your estimate of how much the machinery and equipment would sell for in its present condition - not the replacement cost or the depreciated value.

SECTION

HIRED WORKERS

Do **not** include workers who did only contruction work or other work not related to the production of crops or livestock. Do **not** include employees of a labor contractor, cooperative, processor, or dealer who performed contract work on this place. Report all other hired workers, including members of your family if they were paid wages, who did farm or ranch work on this place. Report each person only once even though he may have worked several different times during the year.

SECTION 33

INSECTICIDES, HERBICIDES, FUNGICIDES, OTHER PESTICIDES, LIME AND OTHER CHEMICALS

For each item report only once the total acres treated, but give the total cost of materials used in all treatments. If you used a dual purpose chemical, report the total acres treated for each item (insect, disease, etc.), and divide the cost of materials between the items. If the same acreage was treated separately for two purposes, give acres and cost of materials for each item. For example, if cotton was treated for insects and then treated for defoliation, the acres and material cost for insect treatment would be reported under item 2b and the acres and material cost for defoliation would be reported in item 3.

Do not include the cost of chemically treated seed or the cost of chemicals used by you to treat seed prior to planting.

-16 -

SECTION 34

PRODUCTION EXPENSES

Include expenses paid by you and by anyone else for the production of crops, poultry, livestock, and other agricultural products on this place. Please give estimates if you do not know the exact figures. For example, if you grew broilers or fed cattle for others, include in the production expenses, item 1, your best estimate of the value of the baby chicks or cattle at the time they were brought to this place. Also include, in item 2, the value and amount of all feed purchased by you or someone else for use on this place.

Do not include expenses (or sales) related to nonfarm activities (trading and speculation, or livestock dealer activities).

ltem

Livestock and poultry - Report the total amount spent by you and by your landlord or by others for all livestock and poultry bought during 1969 for production, including feeding, on this place. For livestock or poultry grown under contract or fed on a custom basis on this place, include your estimate of their value at the time they came on this place.

Do not include the purchase cost of livestock or poultry bought and then resold within 30 days.

Item 2

Feed - Report the cost of all feed for livestock and poultry during 1969. When feed was supplied by others, as in broiler contracts, estimate the cost of the feed used on this place. Do not include the cost of feed for livestock fed off this place, but do include the cost of feed fed to cattle or sheep while they are on "permit" grazing land (see "Grazing permit," on page 6 of this leaflet).

Item 2a

Commercially mixed formula feeds - Include all complete feeds, concentrates, feed additive supplements, base mixes and premixes fed in 1969. Include your best estimate of tons and value of feed furnished by others for livestock and poultry that were grown or fed on this place for others under contract.

Item 10 All other production expenses

Include-

Purchase of irrigation water
Costs of operating and maintaining irrigation systems
Farm electricity
Veterinary services and medicine
Hauling and other marketing charges
Farm supplies
Farm taxes
Interest on farm debts
All other farm-related expenditures

Do not include-

Value of the landlord's share of crops or livestock produced on this place Purchase of long-term assets, such as tractors and machinery, land, or new buildings

Expenditures for construction of major improvements, such as drainage canals, irrigation systems, etc.

Income taxes

Interest on nonfarm loans

SECTION 35

MARKET VALUE OF AGRICULTURAL PRODUCTS SOLD

These questions are asked to obtain a measure of the agricultural productivity of your county, State, and the entire United States. Information given in this report will be combined with that for other farms in your county and only totals will be published. By Federal law, the information you give in this report is confidential. Your report is to be used for statistical purposes only, and cannot be revealed to anyone who is not a Census employee. Census employees are under oath (with penalty for violation) not to reveal such information.

Report the total gross value of all crops sold from this place in 1969, regardless of the year they were produced; and the value of all poultry, livestock, and their products sold from this place any time in 1969. Do not report your net income. Do not report value of sales from land which you rented to others. If you rent land from others or work land on shares for others, include the value of the landlord's share of any products removed from this place. If you operate as a partnership, include the total value of all products sold from this place for all partners. Include the value of crops you have placed under government loan or seal in 1969 along with the value of all crops sold.

Sales from nonfarm-related activities (such as trading and speculation, or livestock dealer activities) should not be included.

Value of products harvested by others - If crops were harvested by cooperatives or by others, and you received for your product a price which did not include the cost of harvesting, hauling, etc., please report the gross value which includes these costs before they were deducted. If your records do not show such figures separately, please estimate the cost of such services and include these with the value of the product. Also be sure that the cost of these services has been included in the proper production expense items in section 34.

Livestock or crops under contract - For livestock or crops, including vegetables and fruits, produced by you under contract, report the gross value before deductions for any feed, seeds, plants, fertilizer, sprays, dusts, and labor or equipment furnished by the contractor. For example, if you received \$1,000 cash and you estimate that the contractor furnished \$500 in seeds, production and harvesting costs, report \$1,500 as the gross sales value of the crops grown under contract. The value of materials furnished or paid for by others also should be included in the proper items in section 34.

- Poultry and poultry products Report the value of all eggs, broilers, hens and roosters, started pullets, ducks, turkeys, and other poultry and their eggs sold or moved from this place during 1969. If the sale price is not known, please give your best estimate of their market value when they left this place. For exemple, if you produced 10,000 pounds of poultry on a contract basis and you estimate the market price at 20 cents per pound, then you should report \$2,000 as the market value.
- Item 9 Dairy products Include the gross value of all milk and cream sold from this place.

 Report the total value before hauling costs and Co-op dues are subtracted.
- Item 10 Dairy cattle and calves Report the total value of sales of all dairy cattle and calves (including heifers, bulls, and bull calves) sold from this place.

 18 —

Item 11

Other cattle and calves - Report the value of sales of all cattle and calves other than dairy animals sold from this place in 1969. Be sure to include the total value of sales without deducting cost of feed, cost of livestock purchased, or cost of hauling and selling, etc. If the sales price is not known, please give your best estimate of their market value when they left this place. The value of sales of cattle and calves bought and kept on this place less than 30 days before removal should not be included.

Do not report the value of sales of livestock owned by you but held on and sold, from someone else's place. For example, do not report cattle purchased elsewhere, fed in, and sold from a feedlot not part of this place. For cattle moved from your place to a feedlot for further feeding, give your best estimate of their market value when they left this place.

item 12

Hogs, sheep, and goats - Include the value of all hogs and pigs, sheep, lambs, wool, goats, and mohair sold or taken from this place during 1969. Report the value (or give your best estimate) of animals of all ages without regard to ownership or who shared the receipts. Include animals fed under contract or on a custom basis on this place if the animals were sold or taken from this place during 1969.

SECTION

FARM RELATED INCOME RECEIVED IN 1969

36 Item 3

Report all government payments received by you from any of the following direct-payment programs:

- Feed grain diversion and price support
- Wheat diversion and marketing certificate
- Upland cotton diversion and price support
- Agricultural conservation
- Emergency conservation
- Cropland adjustment
- Conservation reserve (soil bank)
- Appalachian Land Stabilization and Conservation
- Sugar
- Wool and mohair

This total amount may have been furnished to you recently in a "Report of Payment to Producer" (notice sent to you by the Agricultural Stablization and Conservation Service). If so, you may copy this figure on your Census report.

- 19 -

Table 1 - Approximate Net Weight Per Unit

Sec- tion No.	Item No.	` Crop	Unit	Pounds
8	1	· · · · · · · · · · · · · · · · · · ·	Bushel	56
9	1	Sorghums for grain or seed (1-ton heads = 25 bu. grain)	Bushel	56
10	1-3	Wheat	Bushel	60
10	4	Oats	Bushel	32
10	5	Barley	Bushel	48
10	6	Rye	Bushel	56
10	8	Flaxseed	Bushel	56
10	9	Buckwheat	Bushel	· 48
10	10	Proso millet	Bushel	50
10	11	Emmer and spelt	Bushel	40
10	13	Safflower	Bushel	40
10	14	Mustard seed	Bushel	60
11	1	Soybeans for beans	Bushel	60
11	2			
		Virginia type	Bushel	17
		Runners, S.E	Bushel	21
	_	Spanish	Bushel	25
11	3	Dry field and seed beans	Bushel	60
11	4	Dry lima beans	Bushel	56
11	5	Dry field and seed peas	Bushel	60
11	6	Cowpeas for dry peas		60
11	7	Velvetbeans for beans (hulled)	Bushel	60
11	8.	Mungbeans for beans	Bushel	60
12	1	00110111		
			Bale	500
		Net (lint cotton)	Bale	480
		(1,500 lb. seed cotton = 1 bale)		
12	4	Popcorn:		1
			Bushel	70
		Shelled	Bushel	56
		(70 lb. ear corn, husked = 1 bu.		
	_	shelled corn)	l	
12		Broomcorn		333
13	1	Irish potatoes		60
		(1 bag = 1 hundredweight = 100 lb.)	Barrel	165
12		S	Bag	100
13	2	Sweetpotatoes		55 50
	I	1	Crate	j 20

Table 1 · Approximate Net Weight Per Unit-Continued

Sec- tion No.	Item No.	Сгор	Unit	Pounds
14	1-7	Hay (3 tons green = 1 ton dry)		
15	1	Red clover seed	Bushel	60 60
15	2	Alfalfa seed	Bushel	30
15	3	Lespedeza seed	Bushel	45
15	4	Timothy seed	Bushel	14
15	5	Bromegrass seed	Bushel	14
15	6	Orchardgrass seed	Bushel	60
15	7	Sweetclover seed	busnei	00
17	1	Apples	Bushel	45 44
- 1			Northwest box	44
- 1			Fibreboard box, cell pack	40
1		0	Bushel	48
17	2-3	Peaches	Lug box	20
- 1			California	20
			fruit box	18
17	4-5	Pears:		48
		California	Bushel	48 50
		Other	Bushel	46
		Western	Box	20
17	6-7	Cherries	Lug	16
	8	Aussadas	Lug	13
17 17	10	Avocados	4-guart climax	,,,
''	10	Grapes, American type	basket	6
- 1			12-quart basket	20
17	11a	Grapes, European type-raisin varieties (1 lb. dried = 4 3/10 lb. fresh)	·	
17	11b	Grapes, European type-table varieties	Lug	28
.	,		4-basket crate .	20
17	12-13	Plums and prunes:		
- 1		California	4-basket crate .	30 28
		Other	½-bushel basket	28
17	13			
		(California: 1 lb. dried = 2 7/10 lb. fresh)		
- 1		(Other: 1 lb. dried = 3 to 4 lb. fresh)		
17	14	Apricots	Lug	
1			(Brentwood) .	24
_		a	4-basket crate .	26
17	15	Olives	Lug	28
17	16	Figs, fresh	Box, single-	6
			layer	ь
ا 17	16	Eine		
17	16	Figs (California: 1 lb. dried = 3 lb. fresh)		

Sec- tion No.	Item No.	Сгор	Unit	Pounds
18	1	Valencia oranges:		j
		California and Arizona	Field box	55
J		Florida and Texas	Field box	90
18	2	Navel oranges	Field box	52
18	3	Temple oranges	Field box	90
18	4	Other oranges:	İ	1
- 1		California and Arizona		52
l		Florida, Texas, and Louisiana	Field box	90
18	5			
ľ		California and Arizona	Field box	75
		Florida	Field box	90
		Texas	Field box	100
18	6	Tangelos	Field box	90
18	7	Grapefruit:		
		California, desert valleys	Field box	50
		Other California	Field box	52
- 1		Florida and Texas	Field box	80
18	8	Lemons:		
ĺ		California and Arizona	Field box	52
		Florida and Texas	Field box	90
18	9	Limes	Bushel	55
		•*		
19	1	Walnuts	Bushel	50
20	1	Strawberries	Quart	11/2
20	2-3		Quart	11/2
20	4	Cranberries	1/4-barrel box	25
20	5]	Other berries	Quart	11/2

Index

Page	Page
Acres in this place	Land not operated on December 31, 1969 4
Artificial drainage	Land owned
Avocados	Land rented or lessed from others 5
Black walnuts	Land rented or lessed to others
Cettle and calves	Land use
Cattle and calves fattened for slaughter	Land value 4
Cents not required	Lime
Changes in operation of land	Livestock-cattle, hogs, sheep, other livestock14, 15, 17, 18
Chemicals	Livestock or crops under contract
Chickens	Location of agricultural activity 6
Citrus fruit and trees	
Commercial feeds	Machinery and equipment
Commercial fertilizer	Market value of agricultural products sold 18
Contracts or agreements	Meions
Cropland harvested	Milk cows
Crop failure	Miscellaneous crops
Crops hervested 8-14	Mushrooms
Crops in orchards	Noncitrus fruit and fruit trees 12, 13, 21
Crops, miscellaneous	Nonfarm activities
Crops not listed on the report form	Nursery products
Crops or fivestock under contract	Nuts and trees
Cultivated summer fallow	NUS and trees
Dairy cattle and calves	Olives
Dairy products	Orchards
Drainage, artificial	Other crops
	Ownership of land
Equipment and machinery	Pastureland
Expenses paid by others	Pecans
Expenses, production	Pesticides
Extra report forms	Pigs
Fallow land	Poultry
Feed	Production expenses
Field seeds	Pullets
Fertilizer	1 011000 1 1 1 1 1 1 1 1 1 1 1 1 1 1 1
Forest products	Reporting unit for quantity hervested
Fruit and trees	Sheep
Fungicides	Skip-row planting
General information	Sugercane
Goets	Summer fallow
Government farm programs	Sweet corn
Grapes	Swine
Grazing permit land 6	
	"This Place"
Hay and silege from same land	Township, district, etc 6
Hens	Trees and forest products
Herbicides	Turkeys
Hired workers	Two or more crops from same land
Hogs and pigs	•
How to mark your enswers	Value of land and buildings
How to use this leaflet 4	Value of machinery and equipment
Income, farm related	Value of products hervested by others
Insecticides	Value of products sold
Interplanted crops	Vegetables
Irrigation	Weter used in irrigation