
# 1997 Census of Agriculture County Profile

**United States Department of Agriculture Kentucky Agricultural Statistics Service** 



# ALLEN KENTUCKY

Land in farms

Increased 2 percent from 156,590 acres in 1992 to 159,149 acres in 1997.

Average size of farms

Increased 10 percent from 132 acres in 1992 to 145 acres in 1997.

Full time farms

Decreased 13 percent from 501 farms in 1992 to 438 farms in 1997.

Market value of agricultural products sold

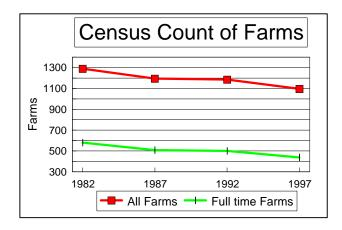
Increased 43 percent to \$35,124,000 in 1997.

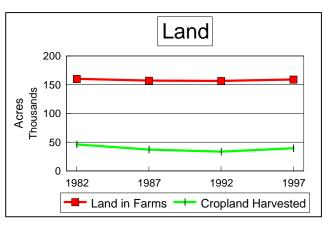
Crop sales accounted for 23 percent of the market value.

Livestock sales accounted for 77 percent of the market value.

Market value of agricultural products sold, average per farm

Increased 55 percent from \$20,677 in 1992 to \$32,019 in 1997.





# 1997 Census of Agriculture

## County Profile

United States Department of Agriculture, Kentucky Agricultural Statistics Service

#### ALLEN

#### KENTUCKY

Ranked Items Within State and U.S., 1997

|  |          | State |           | U.S.  |           |
|--|----------|-------|-----------|-------|-----------|
| Item   | Quantity | Rank  | Universe* | Rank  | Universe* |
| MARKET VALUE OF AGRICULTURAL PRODUCTS SOLD (\$1,000) |          |       |           |       |           |
| Total value of agricultural products sold            | 35,124   | 29    | 120       | 1,566 | 3,076     |
| Value of livestock and poultry                       | 27,143   | 12    | 120       | 962   | 3,069     |
| Value of crops including nursery                     | 7,981    | 74    | 120       | 1,891 | 3,070     |
| TOP FIVE ALL COMMODITIES - VALUE OF SALES (\$1,000)  |          |       |           |       |           |
| Cattle and calves                                    | 15,061   | 5     | 120       | 592   | 3,063     |
| Hogs and pigs  | 10,420   | 1     | 116       | 319   | 2,976     |
| Tobacco  | 5,907    | 56    | 116       | 144   | 580       |
| Dairy products                                       | 1,353    | 39    | 107       | 1,260 | 2,563     |
| Hay, silage, field seeds, grass seeds                | 666      | 34    | 119       | 1,340 | 3,043     |
| TOP FIVE COMMODITIES - LIVESTOCK SOLD (number)       |          |       |           |       |           |
| Hogs and pigs sold                                   | 114,997  | 1     | 116       | 296   | 2,976     |
| Cattle and calves sold                               | 39,732   | 5     | 120       | 425   | 3,063     |
| Sheep and lambs sold                                 | 473      | 7     | 106       | 1,283 | 2,765     |
| Horses and ponies sold                               | 148      | 22    | 116       | 572   | 3,015     |
| All goats sold                                       | 131      | 9     | 110       | 748   | 2,686     |
| TOP FIVE COMMODITIES - LIVESTOCK INVENTORY (number)  |          |       |           |       |           |
| Cattle and calves inventory                          | 50,027   | 7     | 120       | 607   | 3,064     |
| Hogs and pigs inventory                              | 36,191   | 2     | 118       | 403   | 3,005     |
| Layers 20 weeks and older inventory                  | 903      | 24    | 119       | 1,256 | 3,002     |
| Horse and pony inventory                             | 878      | 25    | 119       | 884   | 3,066     |
| Sheep and lamb inventory                             | 557      | 13    | 109       | 1,350 | 2,864     |
| TOP FIVE COMMODITIES - CROP AREA                     |          |       |           |       |           |
| Hay crops-acres                                      | 32,712   | 20    | 120       | 600   | 3,061     |
| Corn for grain-acres                                 | 3,278    | 56    | 118       | 1,484 | 2,691     |
| Tobacco-acres  | 1,937    | 56    | 116       | 133   | 583       |
| Soybeans for beans-acres                             | 1,282    | 62    | 98        | 1,524 | 2,144     |
| Wheat-acres  | 445      | 57    | 97        | 1,941 | 2,612     |

Some counties do not have five commodities in a group.

### Other County Summary Highlights

|   |        |        | Percent |  |
|---|--------|--------|---------|--|
| Item                                    | 1997   | 1992   | Change  |  |
| Farms by value of sales:                |        |        |         |  |
| Less than \$10,000                      | 664    | 755    | -12     |  |
| \$10,000 or more                        | 433    | 431    |         |  |
| Total farm production expenses\$1,000   | 30,356 | 18,042 | 68      |  |
| Average per farmdollars                 | 27,647 | 15,212 | 82      |  |
| Net cash return from agricultural sales |        |        |         |  |
| for the farm unit\$1,000                | 4,847  | 5,851  | -17     |  |
| Average per farmdollars                 | 4,414  | 4,933  | -11     |  |
| Farms by type of organization:          |        |        |         |  |
| Individual or family                    | 989    | 1,050  | -6      |  |
| Partnership or corporation              | 107    | 133    | -20     |  |
| Other                                   | 1      | 3      | -67     |  |
| OPERATOR CHARACTERISTICS                |        |        |         |  |
| Operators by principal occupation:      |        |        |         |  |
| Farming                                 | 438    | 501    | -13     |  |
| Other                                   | 659    | 685    | -4      |  |
| Operators by sex:                       |        |        |         |  |
| Male                                    | 1,014  | 1,114  | -9      |  |
| Female                                  | 83     | 72     | 15      |  |
| Operators by race:                      |        |        |         |  |
| White                                   | 1,094  | 1,179  | -7      |  |
| Black and other races                   | 3      | 7      | -57     |  |
| Average age of operator                 | 54.5   | 54.2   | 1       |  |

<sup>(</sup>D) Cannot be disclosed. See "Census of Agriculture Volume 1 Geographic Area Series" for complete footnotes.

<sup>\*</sup> Universe is number of counties in state or U.S. with item.