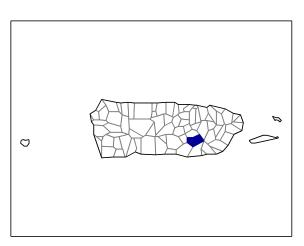


# 2002 Census of Agriculture Municipio Profile

## **Cayey, Puerto Rico**



## Number of farms

144 farms in 2002, 135 farms in 1998, up 7 percent.

#### Land in farms

5,580 cuerdas in 2002, 6,640 cuerdas in 1998, down 16 percent.

#### Average size of farm

39 cuerdas in 2002, 49 cuerdas in 1998, down 20 percent.

#### **Market Value of Production**

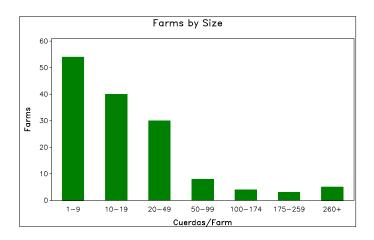
\$7,379,758 in 2002, \$8,771,205 in 1998, down 16 percent. Crop sales accounted for \$881,987 of the total value in 2002. Livestock sales accounted for \$6,497,771 of the total value in 2002.

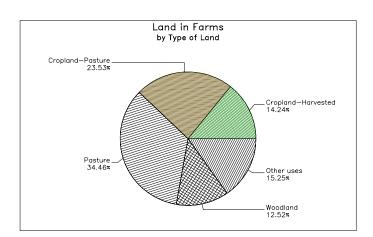
## Market Value of Production, average per farm

\$51,248 in 2002, \$64,972 in 1998, down 21 percent.

## **Government Payments**

\$355,575 in 2002, \$232,208 in 1998, up 53 percent.





#### **Cayey, Puerto Rico**

#### Ranked items among the 78 Puerto Rico municipios

Item	Quantity	Rank	Universe <sup>1</sup>
MARKET VALUE OF AGRICULTURAL PRODUCTS SOLD (\$)			
Total value of agricultural products sold Value of crops including nursery and greenhouse Value of livestock, poultry, and their products	7,379,758 881,987 6,497,771	24 60 14	76 76 76
VALUE OF SALES BY COMMODITY GROUP (\$)			
Horticulture specialities Plantains Coffee Vegetables or melons Fruit Bananas Root crops or tubers Grains Grasses and other crops Poultry and eggs Cattle and calves Milk products Hogs and pigs Sheep and goats	581,120 168,824 38,133 16,333 30,277 15,991 25,757 (D) (D) (D) (D) 303,278 (D) 60,750 13,200	26 51 32 51 45 41 36 (D) (D) (D) (D) 34 (D) 35 17	64 74 63 71 71 71 70 62 66 66 66 75 38 73 61
Other livestock and other livestock products	94,020	16	66
TOP LIVESTOCK INVENTORY ITEMS (number)			
Poultry Cattle and calves Rabbits Hogs and pigs Sheep	640,868 2,480 1,621 691 321	5 31 9 37 18	72 75 59 73 69
TOP CROP ITEMS (cuerdas)			
Grasses or other crops Plantains Coffee Bananas Oranges	468 152 110 28 26	47 45 31 44 30	74 74 64 72 68

#### **Other Municipio Highlights**

Economic Characteristics	Quantity	<b>Operator Characteristics</b>	Quantity
Farms by value of sales		Principal operators by primary occupation:	
\$60,000 or more	23	Farming	79
\$40,000 to \$59,999	2	Other	52
\$20,000 to \$39,999	1		
\$10,000 to \$19,999	11	Principal operators by sex:	
\$7,500 to \$9,999	24	Male	123
\$5,000 to \$7,499	5	Female	21
\$2,500 to \$4,999	26		
\$1,000 to \$2,499	22	All operators by highest level of school attended:	
Less than \$1,000	30	None	6
		Elementary	54
Farm production expenses (\$)		Secondary	56
Wages and salaries	775,338	College	8
Contract labor	30,620	Graduate	13

(D) Cannot be disclosed. (Z) Less than half of the unit shown. See "Census of Agriculture, Volume 1, Geographic Area Series" for complete footnotes. <sup>1</sup> Universe is number of municipios in Puerto Rico with item.