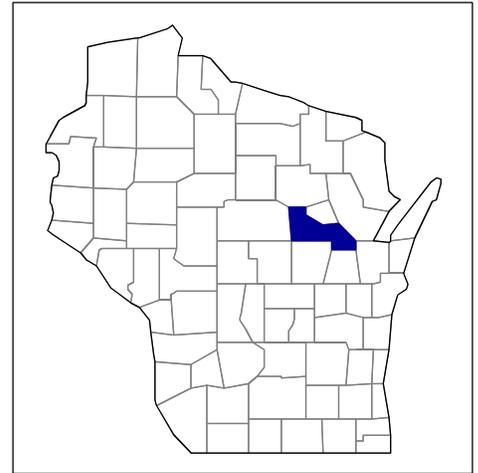


2002 Census of Agriculture County Profile

Shawano, Wisconsin



Number of farms

1,465 farms in 2002, 1,604 farms in 1997, down 9 percent.

Land in farms

270,534 acres in 2002, 297,840 acres in 1997, down 9 percent.

Average size of farm

185 acres in 2002, 186 acres in 1997, down 1 percent.

Market Value of Production

\$130,115,000 in 2002, \$130,226,000 in 1997, down slightly.

Crop sales accounted for \$13,081,000 of the total value in 2002.

Livestock sales accounted for \$117,034,000 of the total value in 2002.

Market Value of Production, average per farm

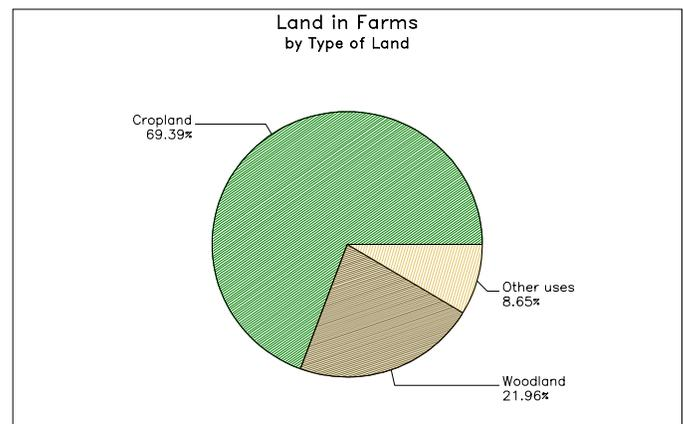
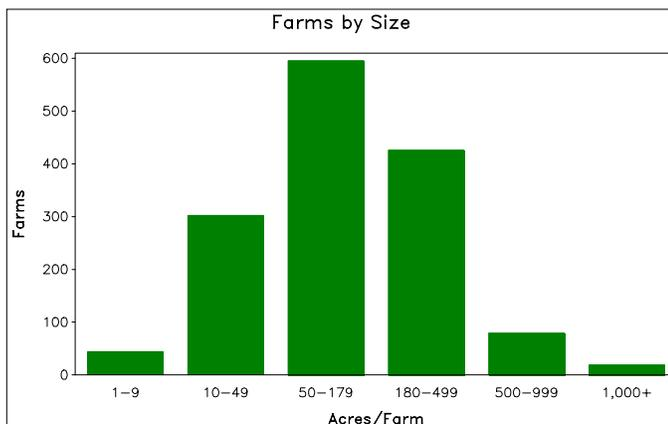
\$88,816 in 2002, \$81,188 in 1997, up 9 percent.

Government Payments

\$5,198,000 in 2002, \$2,105,000 in 1997, up 147 percent.

Government Payments, average per farm receiving payments

\$6,996 in 2002, \$2,560 in 1997, up 173 percent.



**2002 Census of Agriculture
County Profile
United States Department of Agriculture, Wisconsin Agricultural Statistics Service**

Shawano, Wisconsin

Ranked items among the 72 state counties and 3,078 U.S. counties, 2002

Item	Quantity	State Rank	Universe ¹	U.S. Rank	Universe ¹
MARKET VALUE OF AGRICULTURAL PRODUCTS SOLD (\$1,000)					
Total value of agricultural products sold	130,115	14	72	318	3,075
Value of crops including nursery and greenhouse	13,081	51	72	1,484	3,070
Value of livestock, poultry, and their products	117,034	10	72	164	3,070
VALUE OF SALES BY COMMODITY GROUP (\$1,000)					
Grains, oilseeds, dry beans, and dry peas	8,854	39	72	1,040	2,871
Tobacco	-	-	13	-	560
Cotton and cottonseed	-	-	-	-	656
Vegetables, melons, potatoes, and sweet potatoes	1,139	39	71	719	2,747
Fruits, tree nuts, and berries	110	55	71	1,197	2,638
Nursery, greenhouse, floriculture, and sod	135	65	70	1,981	2,708
Cut Christmas trees and short rotation woody crops	632	6	68	81	1,774
Other crops and hay	2,211	19	72	568	3,046
Poultry and eggs	137	36	71	1,254	2,918
Cattle and calves	(D)	(D)	72	(D)	3,053
Milk and other dairy products from cows	83,761	9	69	36	2,493
Hogs and pigs	531	30	71	1,025	2,919
Sheep, goats, and their products	178	18	70	485	2,997
Horses, ponies, mules, burros, and donkeys	888	1	69	157	3,014
Aquaculture	(D)	(D)	56	(D)	1,520
Other animals and other animal products	(D)	(D)	68	(D)	2,727
TOP LIVESTOCK INVENTORY ITEMS (number)					
Cattle and calves	91,699	9	72	167	3,059
Quail	(D)	2	40	(D)	1,412
Layers 20 weeks old and older	4,021	24	72	820	2,983
Deer	1,809	1	58	16	1,080
Mink ³	(D)	(D)	25	(D)	117
TOP CROP ITEMS (acres)					
Forage - land used for all hay and haylage, grass silage, and greenchop	76,332	8	72	92	3,059
Corn for grain	40,937	28	69	566	2,592
Corn for silage	24,112	6	71	35	2,307
Soybeans	12,818	43	67	969	2,076
Oats	6,010	14	71	59	2,215

Other County Highlights

Economic Characteristics	Quantity	Operator Characteristics	Quantity
Farms by value of sales		Principal operators by primary occupation:	
Less than \$1,000	343	Farming	1,008
\$1,000 to \$2,499	96	Other	457
\$2,500 to \$4,999	112	Principal operators by sex:	
\$5,000 to \$9,999	120	Male	1,381
\$10,000 to \$19,999	129	Female	84
\$20,000 to \$24,999	36	Average age of principal operator (years)	51.5
\$25,000 to \$39,999	74	All operators ² by race:	
\$40,000 to \$49,999	45	White	2,229
\$50,000 to \$99,999	179	Black or African American	-
\$100,000 to \$249,999	234	American Indian or Alaska Native	1
\$250,000 to \$499,999	62	Native Hawaiian or Other Pacific Islander	-
\$500,000 or more	35	Asian	-
Total farm production expenses (\$1,000)	106,475	More than one race	3
Average per farm (\$)	72,829	All operators ² of Spanish, Hispanic, or Latino Origin	10
Net cash farm income of operation (\$1,000)	38,969		
Average per farm (\$)	26,654		

(D) Cannot be disclosed. (Z) Less than half of the unit shown. See "Census of Agriculture, Volume 1, Geographic Area Series" for complete footnotes.

¹ Universe is number of counties in state or U.S. with item.

² Data were collected for a maximum of three operators per farm.

³ Items with a rank that cannot be disclosed are separated by a blank line, position in table does not indicate rank.